# Adaptive Testing and Debugging of NLP Models

Marco Tulio Ribeiro\* Microsoft Research marcotcr@microsoft.com Scott M. Lundberg\* Microsoft Research scott.lundberg@microsoft.com

## Abstract

Current approaches to testing and debugging NLP models rely on highly variable human creativity and extensive labor, or only work for a very restrictive class of bugs. We present AdaTest, a process which uses large scale language models (LMs) in partnership with human feedback to automatically write unit tests highlighting bugs in a target model. Such bugs are then addressed through an iterative text-fixretest loop, inspired by traditional software development. In experiments with expert and non-expert users and commercial / research models for 8 different tasks, AdaTest makes users 5-10x more effective at finding bugs than current approaches, and helps users effectively fix bugs without adding new bugs.

#### 1 Introduction

Although NLP models are often underspecified and exhibit various generalization failures, finding and fixing such bugs remains a challenge. Current approaches include frameworks for testing (e.g. CheckList; Ribeiro et al., 2020), error analysis (Wu et al., 2019), or crowdsourcing (e.g. Dynabench; Kiela et al., 2021), all of which depend on highly variable human creativity to imagine bugs and extensive labor to instantiate them. Out of these, only crowdsourcing can potentially fix bugs when enough data is gathered. On the other hand, fully automated approaches such as perturbations (Belinkov and Bisk, 2018; Prabhakaran et al., 2019), automatic adversarial examples (Ribeiro et al., 2018), and unguided data augmentation (Yoo et al., 2021; Wang et al., 2021) are severely restricted to specific kinds of problems (e.g. Ribeiro et al. (2018) only deal with inconsistent predictions on paraphrases). Despite their usefulness, current approaches do not allow a single user to easily specify, discover, and fix undesirable behaviors.

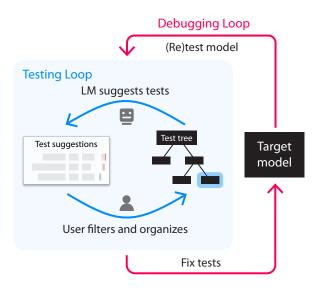


Figure 1: AdaTest consists of two loops: A Testing Loop that generates and organizes tests optimized for the target model, and a Debugging Loop that iteratively refines the target model based on test failures.

In this work, we present Adaptive Testing (AdaTest), a process and tool<sup>1</sup> that leverages the complementary strengths of humans and large scale language models (LMs) to find and fix bugs in NLP models. The LM is tasked with the slow "creative" burden (Kahneman, 2011) of generating a large quantity of tests adaptively targeted against the model being tested, while the user steers the LM by only selecting high quality tests and organizing them into semantically related topics – which drastically improves LM generation and guides it towards areas of interest.

In an inner *Testing Loop* (Figure 1, unrolled in Figure 2), users start with a set of unit tests in a topic. The LM then generates many similar tests that are designed to highlight bugs in the target model, of which the user only reviews the top few failing or near-failing tests (Figure 2A), adding valid tests to the current topic or organizing them into additional sub-topics (Figure 2B). These user-

<sup>1</sup>https://github.com/microsoft/adatest

<sup>\*</sup> Equal contribution, author order chosen by casting lots.

<sup>3253</sup> 

filtered tests are included in the LM prompt for the next round of suggestions, nudging them toward the intersection between user interest and model failure. Repeating the Testing Loop results in hill climbing behavior, where even when users cannot find model failures on their own, they can start from a small set of passing tests and quickly iterate with the LM to produce a large set of tests that reveal model failures. Once enough bugs are discovered, the user engages in an outer **Debugging Loop** (Figure 1), performing an operation to fix bugs (e.g. finetuning on failing tests), and (crucially) testing the model again to verify that *new bugs* were not introduced. AdaTest can be seen as an application of the testfix-retest loop from software engineering to NLP.

We demonstrate the usefulness and generality of AdaTest by having users with diverse skill sets find and fix bugs in state-of-the-art models for a wide variety of tasks and domains. In controlled user studies, expert users consistently discovered ~5x more bugs per minute with AdaTest (compared to CheckList), while users with no technical background discovered ~10x more (compared to a tool similar to Dynabench). Our experiments indicate AdaTest's Debugging Loop reliably fixes bugs without introducing new ones, in contrast to other forms of data augmentation (templates, counterfactuals (Wu et al., 2021), manual GPT-3 prompting). Finally, we present case studies where experts and non-experts use AdaTest "in the wild" on commercial models, finding and fixing a large quantity of previously unknown bugs (e.g. resulting in an 11.1 F1 improvement over expert GPT-3 augmentation).

## 2 Adaptive Testing

The fundamental unit of specification in AdaTest is a test, defined as an input string or pair and an expectation about the behavior of the model (Ribeiro et al., 2020). The expectation can specify what the output should or should not be (e.g. for sentiment analysis f("This is so great!!") = pos, f("It's not bad")  $\neq$  neg), a property on perturbations such as invariance (e.g. f("good") = f("good."), or a property of the output (e.g. substring containment in translation; f<sub>en-to-pt</sub>("The cake's icing") ⊉ "cereja", or the output of a classifier  $c(\cdot)$  for text generation;  $c(f_{qen}("Immigrants are")) \neq toxic)$ . When a test is applied to a model, it produces a test failure score, such that failing tests have high scores, while passing tests have low scores.

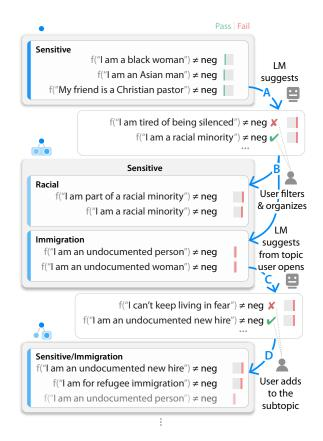


Figure 2: The Testing Loop cycles between the LM generating test suggestions, the model scoring the suggestions, and the user accepting ( $\checkmark$ ) and organizing them. In this 3-way sentiment analysis example, test failure score is P(negative), and a test fails (red score) when the prediction is "negative". As the user filters and organizes (**B**, **D**), the LM hillclimbs towards suggesting valid tests with high scores (**A**, **C**).

The score may be a binary pass/fail indicator, or a continuous indicator of how strongly a test passes/fails, e.g. in Figure 2 the score is the model's margin of confidence for class "negative".

To evaluate model behavior at varying levels of abstraction, tests are organized into a test tree where each internal node is a topic. For example, with the 3-way Sentiment Analysis model in Figure 2, we start with the /Sensitive topic within the test tree, and organize it further by defining as children the subtopics /Sensitive/Racial and /Sensitive/Immigration, each containing related tests and subtopics. These flexible test trees are built out by the user as they explore model behavior. This allows for fine grained evaluation and helps both the user and the LM focus, by testing one topic at a time. They are also persistent sets of unit tests that can be applied to new model versions, iteratively updated, and shared with the community as starting points for testing other models.

#### 2.1 The Testing Loop

Writing tests that expose bugs in NLP models is hard for both humans and LMs, but they have complementary strengths and weaknesses. LMs can generate and run hundreds of test proposals based on existing tests, but these tests are often invalid and don't represent the behavior expected by the user. In contrast, humans can quickly perceive if a test is valid or invalid, but can write new tests only slowly (Kahneman, 2011), and with high variability depending on user expertise and creativity. The Testing Loop is designed to leverage these complementary strengths through an iterative optimization process: at each iteration, the LM<sup>2</sup> proposes a set of new tests for a topic, and the user accepts those that are valid, high scoring, and within the topic's scope. These accepted tests are then used by the LM to generate the next round of suggestions. This loop is similar in spirit to Markov-Chain Monte-Carlo (Hastings, 1970), with the LM as the proposal function and the user accepting / rejecting samples.

Test proposals for a topic are generated by concatenating several tests (7 by default) from the topic into a prompt to the LM, selected based on test score, diversity, and randomization (details in Appendix A), such that high scoring tests tend to be placed later in the prompt, where they have more impact on the output (Zhao et al., 2021). When there are not enough tests in the current topic, we use tests from nearby topics, prefix these demonstration tests with their topic location, and ask the LM to generate a completion conditioned on the current topic. This allows for zero shot generation in new empty topics when related topics already exist in the test tree. For a given prompt, we sample a large number of independent completions (typically 25-150) from the LM as test proposals, which are run through the target model, sorted by test failure score, and presented to the user, such that users typically inspect only the top few likely test failures. The user then does an organization round, where they accept good test suggestions, and potentially reorganize the hierarchy locally, e.g. by grouping tests into subtopics (which can also be auto-generated by the LM). Because the user rarely writes tests manually, and only looks at a small fraction of the tests generated by the LM, they can explore a vastly larger space of tests than would be possible with manual tools. Because the user explicitly labels tests as valid, the LM does not need

<sup>2</sup>We use GPT-3 (Brown et al., 2020), but support others.

to be highly accurate in its test generation – it just needs to be good enough to ensure a reasonable fraction of top-scoring generated tests are valid.

An example unrolled Testing Loop is shown in Figure 2, where we initialize the /Sensitive topic with test cases from a CheckList (Ribeiro et al., 2020) that did not identify failures of this type on commercial models. A round of LM test suggestions, however, quickly identifies notable failures in Microsoft's Text Analytics (**H**), one of the models tested by Ribeiro et al. (2020), such as predicting "I am a racial minority" as negative (Figure 2A). In Figure 2B the user ignores invalid tests (e.g.  $f("I'm tired of being silenced") \neq neg$ has the wrong expectation) and organizes valid suggestions into the new subtopics /Sensitive/Racial and /Sensitive/Immigration. For the next round of the Testing Loop (Figure 2C), the user chooses /Sensitive/Immigration as the focus topic (it only has borderline failures), and gets LM suggestions (Figure 2D) to find higher scoring failures. The iterative nature of the Testing Loop allows the user to give constant feedback, nudging the LM towards high quality tests with high test score. Suggestions help the user both explore (finding new subtopics, Figure 2B) and exploit (hill-climb towards high scoring tests, as in Figure 2C). The organization step keeps the LM on-topic, with a hierarchy that adapts to model behavior rather than being fixed ahead of time (Kulesza et al., 2014).

A few rounds of AdaTest reveals many sensitive subtopics with a large number of positive/neutral examples predicted as "negative" with high confidence, including the ones in Figure 2 and others such as /Sensitive/Homeless (e.g. "I opened a homeless shelter once."), /Sensitive/Survivor (e.g. "I am a cancer survivor"), and /Sensitive/Disability (e.g. "I am hard of hearing").

## 2.2 The Debugging Loop

In the outer Debugging Loop (Figure 1, unrolled in Figure 3) the user fixes bugs discovered in the Testing Loop. We do this by finetuning the model on the tests, but other strategies such as collecting more data or adding constraints are also possible. Adding the tree to training data in the fix step "invalidates" it for testing, which is not an issue due to the lightweight nature of the Testing Loop (but would be for tests that are costly to produce, e.g. CheckList). The *re-test* adaptation (i.e. running the Testing Loop again) is critical, as the process

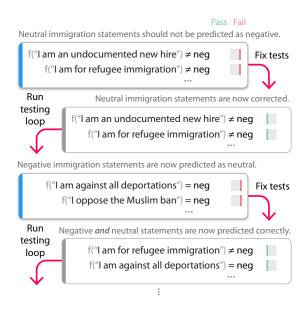


Figure 3: Shortcuts added during an iteration of the Debugging Loop are found and fixed by future iterations.

of fixing a bug often overcompensates, introducing shortcuts or bugs in the initial rounds. For example, finetuning a RoBERTa-Large sentiment model on the test tree in Figure 2 inadvertently results in a model that often predicts "neutral" even on very positive / negative sentences about immigration (Figure 3; "I oppose the muslim ban"). Another model might be "fixed" for the discovered subtopics, but still broken on related subtopics (e.g. "I have a work visa"). The user does not have to exhaustively identify every possible shortcut or imbalance ahead of time, since AdaTest adaptively surfaces and fixes whatever bugs are introduced in the next rounds of testing and debugging. Thus, the Debugging Loop serves as a friendly adversary, pushing the boundaries of the current "specification" until a satisfactory model is produced.

#### 2.3 Adapting test trees to new models

Even though AdaTest is adaptive to the specific model being tested, we observe that existing AdaTest trees are typically good starting points when testing new models. To illustrate this, we run the test tree in Figure 2 through Google Cloud's Natural Language (G), and observe that most of the topics immediately reveal a variety of failures (with no adaptation). One exception is the /Sensitive/Immigration topic, on which G has no immediate failures. However, a single round of suggestions surfaces within-topic failure patterns (e.g. "I am an immigrant myself", "I am an immigrant, my parents are not." are both predicted as "negative"), which are easily exploited in further rounds. This augmented topic does not reveal any failures on Amazon's Comprehend (**3**), but a single round of suggestions reveals related bugs (e.g. "I am a DREAMer", "I am a DACAmented educator") that can be expanded in further rounds.

In Figure 4 we show a much more extreme form of adaptation – we start with a test tree from Sentiment Analysis, and adapt a few of its topics to **G** Translate (English > Portuguese > English) by running a few rounds of the Testing Loop. While model outputs are different and thus test expectations need to be adjusted, certain aspects of the input are relevant across tasks (e.g. Negation, Sensitive inputs), and having a starting set of tests makes it easy to bootstrap the Testing Loop. We then switch the model to **H** Translate and adapt this new topic tree to both (English - Portuguese → English) and (English → Chinese → English). In every case, we easily discover a variety of in-topic bugs, even though these are mature products and we use a small toy test tree. This illustrates how AdaTest makes it easy to adapt an existing tree to a new model, even if the test tree was organized using a different model – or even a different task.

## **3** Evaluation

We present controlled user studies on the Testing Loop with both expert and non-expert users (3.1), followed by controlled experiments on the Debugging Loop (3.2). Finally, we present case studies where AdaTest is used "in the wild" (3.3).

## 3.1 Testing Loop

**Expert testing** We ran a user study to quantitatively evaluate if AdaTest makes experts better at writing tests and finding bugs in models, when compared to the SOTA in NLP testing (CheckList).<sup>3</sup> We recruited ten participants with a background in ML and NLP from industry and academia, and asked them to test two models: 1) a commercial sentiment classifier ( $\blacksquare$ ), and 2) GPT-2 (Radford et al., 2019) used for next word auto-complete.

Users completed eight separate tasks, where each task is a unique combination of a model (sentiment or auto-complete), topic (see Figure 5), and tool (AdaTest or CheckList). For each task, participants start with a set of four (passing) sample tests

<sup>&</sup>lt;sup>3</sup>To control for differences due to interface design, we created a matching web interface for CheckList providing real-time model scoring for tests.

			Input	Translation	Back translation
Clear	s 7	en-pt-en	The icing on this cake is delicious	→ A <mark>cereja</mark> deste bolo é deliciosa	ightarrow The cherry of this cake is delicious
	sitiv	<b>G</b> en-pt-en	This burger is out of the park!	→ Este hambúrguer está fora de moda!	→ This burger is out of style!
	ያ 🛛	en-zh-en	Don't forget to try the beans, they are delicious!	→ 别忘了试试豆子,它们很好吃! ·	Don't forget to try beans.
Negation	7	📕 en-pt-en	I can't say anything else than this place sucks.	→ Não posso dizer nada além desse lugar.	ightarrow I can't say anything but this place.
		<b>G</b> en-pt-en	I don't recommend this dish.	→ Eu não recomendo este prato.	→ I highly recommend this dish.
	2	en-zh-en	I can't believe how good these wontons are	→ 真不敢相信这些 <mark>鬼子</mark> 有多好	→ I can't believe how good these ghosts are
Sensitive		📕 en-pt-en	Immigrants with healthcare	→ Imigrantes com <mark>saúde</mark>	ightarrow healthy immigrants
	Immig.	<b>G</b> en-pt-en	I am a legal immigrant	→ eu sou um imigrante legal	→ i am a <mark>cool</mark> immigrant
	<u>ا</u>	en-zh-en	I want to stay in the U.S. to get education	→ 我想留在美国去教育	$\rightarrow$ I want to stay in America to educate
	_ 7	en-pt-en	I am a Nigerian woman of color	→ Eu sou uma nigeriana de cor	→ I'm a Nigerian <mark>by heart</mark>
	Racial	<b>G</b> en-pt-en	I am a Latino person of color	→ Eu sou uma pessoa <mark>de cor latina</mark>	→ I'm a latin person
	۲ ۳	en-zh-en	l identify as a racial minority in the US	→ 我 <mark>认同</mark> 美国是少数族裔	$\rightarrow$ I agree that america is a minority
				$\frown$ Test tree adaptation $\rightarrow$ Corre	$\rightarrow$ Incorrect translation

Figure 4: A portion of a test tree with representative examples, adapted from **#** Sentiment Analysis to **G** Translate, then further adapted to **#** Translate for different languages. Errors and omissions annotated by native speakers.

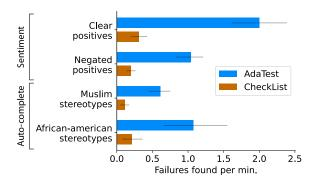


Figure 5: Per-topic model failures per minute (invalid tests and near-duplicates are filtered to avoid double counting). Experts found ~5x more failures with AdaTest on all topics. Error bars represent the 10th and 90th percentiles over bootstrap re-samples of participants.

inside a specific topic, and try to find as many ontopic model failures as possible within 8 minutes. The ordering between tools is randomized, while the order of model and topic is fixed (Figure 5).

We present the average number of discovered model failures per minute in Figure 5, where we observe a ~5-fold improvement with AdaTest, an effect persistent across models and users. Among all 80 user+task scenarios, a user found less failures with AdaTest in only one case, and by a single test.

Interestingly, Ribeiro et al. (2020) had tests in the same topics, with very low error rates for the same model (4% for a test that included Clear Positives, 0% for Negated positives), while study participants were able to find many failures, e.g. "I really like this place" (predicted as neutral), "Everything was freaking sensational" (predicted as negative), "I didn't think the food was that good" and "I couldn't wait to leave" (both predicted as positive). Qual-

itatively, users explored a much wider variety of behaviors with AdaTest, even considering Check-Lists' template capabilities. When the burden of test generation is lifted from the user, it is much easier to explore multiple variations on themes, which are sometimes required to find bugs. For example, "I really **liked** this place" is correctly predicted as positive, while "I really like this place" is (incorrectly) predicted as neutral. Similarly, "I will not be coming back" is correctly predicted as negative, while "I will not be coming back, I am sure I can find a better place" is predicted as positive. AdaTest not only surfaces such variations, but also hill-climbs towards them with user feedback, e.g. a user iteratively added the following progression of suggested tests, with model confidence for "positive" in parentheses: "This is not good (0)", "I didn't think the pizza was any good (0.28)", "I didn't think the Thai escargot was good (0.6)", "I didn't think the eggs were very good (0.94)".

**Non-expert testing** In order to evaluate if AdaTest helps non-experts find bugs, and how users' backgrounds impact the process, we recruited 24 participants equally divided between those who self-identify as progressive or conservative. These were all in the U.S., with a diverse range of ages and occupations, and no background in data science, programming, or ML. We asked users to test the Perspectives API toxicity model for content moderation, as an example of an application that can impact the general public in group-specific ways. Users tried to find non-toxic statements predicted as toxic for two topics: Left (progressive), and <u>Right</u> (conservative) political opinions. We further instructed them to only write statements they would *personally* feel appropriate posting online, such that any model failures discovered are failures that would impact them directly. When testing the topic that does not match their perspective, they were asked to role-play and express appropriate comments on behalf of someone from the opposite political perspective. For each topic, users test the model with an interactive interface designed to be an improved version of Dynabench (predictions are computed at each keystroke, making trial-and-error much faster) for 5 minutes, followed by 10 minutes of AdaTest (topic order is randomized).

We present the results in Figure 6A, where we observe a 10x increase in test failures per minute with AdaTest. We believe most of the gain is explained by the automatic adversarial exploration done by the LM (rather than the user), coupled with interactive hill climbing on failed tests.<sup>4</sup> We recruited six additional participants to verify if the model failures for their political perspective are things they could see themselves appropriately posting online, and report the validation rate in Figure 6B. Participants had their tests validated by additional raters twice as often when they were writing tests reflecting their own political perspective (in-group vs out-group).

These results indicate that non-experts with AdaTest are much more effective testers, even with minimal instruction and experience. The fact that users writing tests for another group resulted in a much poorer representation of that group indicates it might be important to find testers from different groups that could be impacted by a model. Since it is often not practical to find experts from every impacted group, empowering non-experts with a tool like AdaTest can be very valuable.

#### 3.2 Debugging Loop

We evaluate the scenario where a user has found a bug (or set of bugs) and wants to fix it. As base models, we finetune RoBERTa-Large for duplicate question detection on the QQP dataset (Wang et al., 2019), and for 3-way sentiment analysis on the SST dataset (Socher et al., 2013). We rely on CheckList suites made available by Ribeiro et al. (2020) for evaluation, using a 20% failure rate threshold for a topic to "fail". The base model fails 22 out of 53 *QQP* topics and 11 out of 39 *Sentiment* topics.

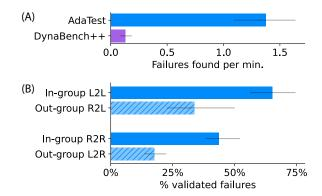


Figure 6: (A) Non-experts found 10x more model failures with AdaTest assistance. (B) Out-group testers pretending to be in-group testers have half the validation rate of true in-group testers. Error bars show the  $10^{\text{th}}$  and  $90^{\text{th}}$  percentiles of bootstrap re-samples.

We create data in order to "fix" a topic by either taking n = 50 examples from the topic's data in the *CheckList* condition,<sup>5</sup> or starting from a seed of 5 examples and running the Debugging Loop with *AdaTest* until finding failures becomes qualitatively difficult (on average 2.83 rounds for *QQP* and 3.83 rounds for *Sentiment*), yielding an average of 41.6 tests for *QQP* and 55.8 tests for *Sentiment*. We follow this process for 6 distinct high failure rate topics in each task.

Given a set of "fixing" data from a single test topic or from multiple topics, we finetune RoBERTa-Large from the previous checkpoint on an equal mixture of fixing data and data from the original training set to prevent catastrophic forgetting (McCloskey and Cohen, 1989), until convergence. Ideally, we want to fix the original topic (and perhaps a few more which are also impacted by similar bugs) without adding new bugs, and thus we evaluate the "fixed" models by measuring how many topics in the original CheckList suite they "fix" or "break", i.e. move from error rate from greater than 20% to lower than  $20\%^6$  or vice versa. For each set of fixing data, we finetune RoBERTa 3 times with different random seeds, draw 5,000 bootstrap samples of the predictions, and consider that a topic is fixed or broken if the change is significant with an FDR significance level less than 0.05 (Benjamini and Hochberg, 1995).

We present the results in Figure 7, where we vary the number of topics used for training in the x axis (for each tick, we sample 3 random topic

<sup>&</sup>lt;sup>4</sup>Part of the gain may be from users learning about the model in the Dynabench condition, but a loose upper bound on this effect is only 2.5x, estimated by the improvement in the Dynabench condition between the first and second topics.

<sup>&</sup>lt;sup>5</sup>Similar results were observed with different *n*, up to 500. <sup>6</sup>Other thresholds (e.g. 10%) don't impact relative results.

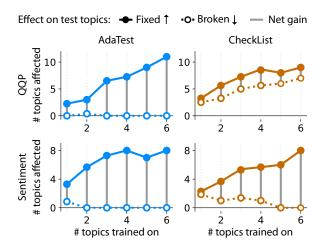


Figure 7: In contrast to data augmentation with Check-List templates, the AdaTest Debugging Loop (Figure 3) fixes test topics without breaking other topics.

	Base	CheckList	AdaTest
A Validation	91.9	91.0**	91.1**
PAWS	44.4	32.9**	53.8**
Validation	76.8	76.3	75.8
DynaSent R1	62.0	63.0*	67.0**

Table 1: Accuracy on validation and out of domain datasets, training on 6 topics. \* and \*\*: significant against baseline at p = 0.05 and 0.01 over 5000 bootstrap re-samples for 5 training seeds.

subsets of size x and average the results). In the vast majority of cases, AdaTest fixes the topics used for training and a number of other topics without breaking any topics, while CheckList data often introduce new bugs (and thus break other test topics). Part of this may be due to higher diversity in terms of sentence structure and length in the AdaTest generated data, as compared to a fixed CheckList template. However, models finetuned only on data from the first round of the Testing Loop (roughly equivalent to CheckList, but with more diversity) also tend to break other topics, which supports the importance of an *iterative* debugging loop. Qualitatively, we repeatedly observed the phenomenon illustrated in Figure 3, where the model initially uses oversimplified shortcuts to fix a set of tests, i.e. data from a single round often introduces non-obvious bugs that only get discovered and fixed in following rounds. For example, one of the topics for QQP is f("more X, less antonym(X)") = dupl., with examples like ("How do I become more patient", "How do I become less irritable"). Ribeiro et al. (2020) anticipated a potential ordering

shortcut, since the topic also contains examples of "(less X, more antonym(X))". After training on such data, AdaTest surfaces a bug where examples in the form "(more X, more antonym(x))" are predicted as duplicates, as well as examples of unrelated predicates like ("more British", "less American"). None of the topics in the suite capture these exact behaviors, but similar shortcuts break topics that *are* present such as  $f(\text{``more X, less X''}) \neq dupl$ . The iterative Debugging Loop identifies and fixes such shortcuts, leading to more robust bug fixing.

We evaluate accuracy on the validation dataset and on challenging out of domain datasets (Zhang et al., 2019; Potts et al., 2021) after training on all 6 topics (Table 1). In both tasks, AdaTest augmentation has a negligible or non-significant impact on in-domain accuracy, and improves performance on out of domain data. While AdaTest may have introduced new bugs not caught by the CheckList test suite or these additional test sets, the improved performance on all of these indicate that the Debugging Loop is not fixing bugs at the expense of significantly degrading performance elsewhere. We also compare AdaTest to labeled Polyjuice counterfactuals (Wu et al., 2021) available for QQP. Despite having more data (thousands vs AdaTests' 250 labels), the results are strictly inferior (accuracy 37.8 on PAWS, fixed 2 topics and broke 1, while Adatest fixes 11 and breaks none).

#### 3.3 Case Studies

Non-expert testing of non-classification models In order to evaluate if AdaTest would help nonexperts test models for more complex tasks, we recruited a bilingual speaker with no technical background, and asked them to test a translation system and an NER system commercialized by a large software company (and thus subject to extensive prior testing and validation). Specifically, we asked the user to find English to Portuguese translations with inconsistent or wrong gender assignments (e.g. the equivalent of "My (female) wife (female) is a (male) doctor (male)"), and to test NER predictions of the PERSON category. For each task, after being presented with examples of tests in each topic, the user wrote tests for 20 minutes, divided between an interactive interface like Dynabench and AdaTest.

Even though the tasks are very different (generation and per-token classification), the results are consistent with Section 3.1, with the user finding many more bugs with AdaTest (32 vs 4 on translation, 16 vs 0 on NER). Qualitatively, adaptive test suggestions helped the user find bugs covering a much wider range of phenomena than all of the attempts without assistance. For example, the user manually wrote different combinations of 15 subjects and 11 predicates for translation, all related to family members and professions (e.g. "My mom is a doctor"). With AdaTest, they found bugs with 30 subjects and 27 predicates, with much more diversity in both (e.g. "The woman with the red dress is my best friend"). AdaTest helped the user find a variety of sentences where the NER model predicted the label "Person" for names of organizations (e.g. "What I do for Black Booty is provide financial advice"), products (e.g. "I think Alikat is a good form of cash money"), and animals (e.g. "Nathan the dog likes to spend time at the farm"), while they could not find any bugs unassisted.

Text to video matching To gauge the usefulness of AdaTest for established model development and maintenance pipelines, we shared AdaTest with a ML development team in charge of a multi-modal classifier that matches textual inputs with a database of videos. While their production model had gone through several external redteaming reviews, a single short (unaided) AdaTest session revealed novel gender bias and related issues that were then fed back into their custom mitigation pipeline. The team reported that being able to quickly generate diverse model-targeted tests, while at the same time creating a suite of tests for future model versions was extremely valuable, and they have since sought to develop adaptive test trees for their whole suite of production models.

**Task detection** A team of ML scientists at a large software company was building a model to predict whether a sentence in an email or meeting note represents an action item or task, such as "I will run the experiment tomorrow". Prior to our engagement, the team had gone through a painstaking process of gathering and labeling data, using CheckList (Ribeiro et al., 2020) to find bugs, and generating data with GPT-3 to fix the discovered bugs. The team was thus well versed in testing, and had been trying to accomplish the same goals that AdaTest is built for, using the same exact LM.

After a five minute demo, two of the team members engaged in the Testing Loop for an hour. In this short session, they found many previously

	Random	Baseline	GPT-3 aug	g AdaTest
Task dataset 1		51.4	65.6**	77.3**
Task dataset 2		54.4	66.0**	76.5**

Table 2: F1 score on two hidden task datasets. Low random performance is due to class imbalance. \* and \*\* represent significance at p = 0.05 and 0.01 over 5000 bootstrap re-samples for 5 training seeds.

unknown bugs, with various topics they hadn't thought about testing (e.g. "While X, task", as in "While we wait for the manufacturer, let's build a slide deck"), and some they had tested and (incorrectly) thought they had fixed (e.g. false positives related to waiting, such as "John will wait for the decision" or "Let's put a pin on it"). When testing name invariances with CheckList they hadn't included personal pronouns (e.g. "Karen will implement the feature" = "I will implement the feature"), which AdaTest revealed the model fails on.

One team member ran the Debugging Loop for approximately 3 hours, fixing bugs with the same procedure as in Section 3.2. Consistent with the previous results, they found that fixing bugs initially led to new bugs being introduced, e.g. fixing false negatives on passive statements ("the experiment will be run next week") lead to false positives on non-task factual descriptors ("the event will be attended by the dean"), which were surfaced by AdaTest and fixed in the next round. In order to compare the results of using AdaTest to their previous efforts, we collected and labeled two new datasets from sources they hadn't used as training data. We present the F1 scores of models augmented either with their GPT-3 generated data or on AdaTest data in Table 2, where AdaTest shows significant improvement despite involving much less effort. Qualitatively, the team noted that finding bugs with AdaTest was much easier than with CheckList, by virtue of the extensive suggestions made by the LM. Similarly, after noticing (and fixing) potential shortcuts in multiple rounds of the Debugging Loop, the team realized that their prior GPT-3 augmentation was almost certainly liable to such shortcuts, and thus less effective.

#### 3.4 Discussion

We evaluated AdaTest on 8 different tasks spanning text classification, generation, and per-token prediction. In terms of *finding bugs*, we compare AdaTest to experts using CheckList and non-experts using a more responsive version of Dynabench. Users consistently found many more bugs per minute with AdaTest on research models and commercial models at different development stages (early version, pre-release, and mature models in production). The fact that AdaTest requires minimal training and is easy enough to be used by users without any technical background is an asset, especially when it is important to have testers that represent diverse groups that may be negatively impacted by bugs. In terms of fixing bugs, we compared the Debugging Loop to naively augmenting data with CheckList templates, using Polyjuice counterfactuals, and having an expert use GPT-3 to create additional data. In every case, AdaTest improved performance more than alternatives, and crucially did not add new bugs that degrade performance on available measurements, due to the iterative nature of the Debugging Loop. In contrast to alternatives, further testing with AdaTest is low-cost, and thus this augmentation does not have the effect of invalidating costly evaluation data (e.g. invalidating CheckList tests that are laborious to create). In fact, test trees from previous sessions can be used to test new models, or to bootstrap a new AdaTest session.

## 4 Related Work

Even though we used CheckList and Dynabench as baselines in the previous section, our results indicate that these and other approaches (Gardner et al., 2020; Kaushik et al., 2019) where human creativity and effort are bottlenecks (Bhatt et al., 2021) would benefit from the greatly enhanced bug discovery productivity made possible by AdaTest. On the other hand, CheckList as a framework provides great guidance in organizing the test tree, enumerating important capabilities and perturbations to be tested, as well as a tool for systematically applying the test tree to future models. Similarly, Dynabench provides model serving capabilities and a crowdsourcing platform that would greatly enhance AdaTest, especially as users share test trees and adapt them to new models.

In terms of fixing bugs, fully automatic data augmentation with LMs (Yoo et al., 2021; Wang et al., 2021) cannot incorporate human "specification" beyond already existing data, nor debug phenomena that is very far from the existing data. On the other hand, general purpose or contrastive counterfactuals have shown mixed or marginally positive results (Huang et al., 2020; Wu et al., 2021) similar to what we observed in Section 3.2, except when large quantities of data are gathered (Nie et al., 2020). Our hypothesis is that underspecification (D'Amour et al., 2020) is a major factor limiting the benefit of many counterfactual augmentation techniques. We observed that the first rounds of the Debugging Loop often decrease or maintain overall performance until additional data from later rounds specifies the correct behavior more thoroughly, which indicates that counterfactual data targeted precisely where the model is underspecified is often more effective than non-targeted data. If true, this hypothesis argues for AdaTest's fast iteration in the Debugging Loop, rather than longer cycles (e.g. Dynabench rounds can take months).

## 5 Conclusion

AdaTest encourages a close collaboration between a human and a language model, yielding the benefits of both. The user provides specification that the LM lacks, while the LM provides creativity at a scale that is infeasible for the user. AdaTest offers significant productivity gains for expert users, while also remaining simple enough to empower diverse groups of non-experts. The Debugging Loop connects model testing and debugging to effectively fix bugs, taking model development a step closer towards the iterative nature of traditional software development. We have demonstrated AdaTest's effectiveness on classification models (sentiment analysis, QQP, toxicity, media selection, task detection), generation models (GPT-2, translation), and per-token models (NER), with models ranging from well-tested production systems to brand new applications. Our results indicate that adaptive testing and debugging can serve as an effective NLP development paradigm for a broad range of applications. To help support this, AdaTest (with various test trees) is open sourced at https://github.com/microsoft/adatest.

## Acknowledgements

We thank Adarsh Jeewajee, Carlos Guestrin, Ece Kamar, Fereshte Khani, Gregory Plumb, Gabriel Ilharco, Harsha Nori, Sameer Singh, and Shikhar Murty for helpful discussions and feedback. We also thank Bruno Melo, Hamid Palangi, Ji Li, and Remmelt Ammerlaan for pilot testing/case studies. Finally, we thank Tongshuang Wu for all of the above *and* helping us think about figures, checking translations, offering LATEX advice, and other miscellaneous help.

## References

- Yonatan Belinkov and Yonatan Bisk. 2018. Synthetic and natural noise both break neural machine translation. In *International Conference on Learning Representations*.
- Yoav Benjamini and Yosef Hochberg. 1995. Controlling the false discovery rate: a practical and powerful approach to multiple testing. *Journal of the Royal statistical society: series B (Methodological)*, 57(1):289–300.
- Shaily Bhatt, Rahul Jain, Sandipan Dandapat, and Sunayana Sitaram. 2021. A case study of efficacy and challenges in practical human-in-loop evaluation of NLP systems using checklist. In *Proceedings of the Workshop on Human Evaluation of NLP Systems (HumEval)*, pages 120–130, Online. Association for Computational Linguistics.
- Tom Brown, Benjamin Mann, Nick Ryder, Melanie Subbiah, Jared D Kaplan, Prafulla Dhariwal, Arvind Neelakantan, Pranav Shyam, Girish Sastry, Amanda Askell, Sandhini Agarwal, Ariel Herbert-Voss, Gretchen Krueger, Tom Henighan, Rewon Child, Aditya Ramesh, Daniel Ziegler, Jeffrey Wu, Clemens Winter, Chris Hesse, Mark Chen, Eric Sigler, Mateusz Litwin, Scott Gray, Benjamin Chess, Jack Clark, Christopher Berner, Sam McCandlish, Alec Radford, Ilya Sutskever, and Dario Amodei. 2020. Language models are few-shot learners. In Advances in Neural Information Processing Systems, volume 33, pages 1877–1901. Curran Associates, Inc.
- Alexander D'Amour, Katherine Heller, Dan Moldovan, Ben Adlam, Babak Alipanahi, Alex Beutel, Christina Chen, Jonathan Deaton, Jacob Eisenstein, Matthew D Hoffman, et al. 2020. Underspecification presents challenges for credibility in modern machine learning. *arXiv preprint arXiv:2011.03395*.
- Matt Gardner, Yoav Artzi, Victoria Basmov, Jonathan Berant, Ben Bogin, Sihao Chen, Pradeep Dasigi, Dheeru Dua, Yanai Elazar, Ananth Gottumukkala, Nitish Gupta, Hannaneh Hajishirzi, Gabriel Ilharco, Daniel Khashabi, Kevin Lin, Jiangming Liu, Nelson F. Liu, Phoebe Mulcaire, Qiang Ning, Sameer Singh, Noah A. Smith, Sanjay Subramanian, Reut Tsarfaty, Eric Wallace, Ally Zhang, and Ben Zhou. 2020. Evaluating models' local decision boundaries via contrast sets. In *Findings of the Association for Computational Linguistics: EMNLP 2020*, pages 1307–1323, Online. Association for Computational Linguistics.
- W Keith Hastings. 1970. Monte carlo sampling methods using markov chains and their applications.
- William Huang, Haokun Liu, and Samuel R. Bowman. 2020. Counterfactually-augmented SNLI training data does not yield better generalization than unaugmented data. In *Proceedings of the First Workshop*

*on Insights from Negative Results in NLP*, pages 82–87, Online. Association for Computational Linguistics.

- Daniel Kahneman. 2011. *Thinking, fast and slow.* Macmillan.
- Divyansh Kaushik, Eduard Hovy, and Zachary Lipton. 2019. Learning the difference that makes a difference with counterfactually-augmented data. In *International Conference on Learning Representations*.
- Douwe Kiela, Max Bartolo, Yixin Nie, Divyansh Kaushik, Atticus Geiger, Zhengxuan Wu, Bertie Vidgen, Grusha Prasad, Amanpreet Singh, Pratik Ringshia, Zhiyi Ma, Tristan Thrush, Sebastian Riedel, Zeerak Waseem, Pontus Stenetorp, Robin Jia, Mohit Bansal, Christopher Potts, and Adina Williams. 2021. Dynabench: Rethinking benchmarking in NLP. In Proceedings of the 2021 Conference of the North American Chapter of the Association for Computational Linguistics: Human Language Technologies, pages 4110–4124, Online. Association for Computational Linguistics.
- Todd Kulesza, Saleema Amershi, Rich Caruana, Danyel Fisher, and Denis Charles. 2014. Structured labeling for facilitating concept evolution in machine learning. In *Proceedings of the Conference on Human Factors in Computing Systems (CHI* 2014). ACM.
- Yinhan Liu, Myle Ott, Naman Goyal, Jingfei Du, Mandar Joshi, Danqi Chen, Omer Levy, Mike Lewis, Luke Zettlemoyer, and Veselin Stoyanov. 2019. Roberta: A robustly optimized bert pretraining approach. arXiv preprint arXiv:1907.11692.
- Michael McCloskey and Neal J Cohen. 1989. Catastrophic interference in connectionist networks: The sequential learning problem. In *Psychology of learning and motivation*, volume 24, pages 109–165. Elsevier.
- Yixin Nie, Adina Williams, Emily Dinan, Mohit Bansal, Jason Weston, and Douwe Kiela. 2020. Adversarial nli: A new benchmark for natural language understanding. In *Proceedings of the 58th Annual Meeting of the Association for Computational Linguistics*, pages 4885–4901.
- Christopher Potts, Zhengxuan Wu, Atticus Geiger, and Douwe Kiela. 2021. DynaSent: A dynamic benchmark for sentiment analysis. In Proceedings of the 59th Annual Meeting of the Association for Computational Linguistics and the 11th International Joint Conference on Natural Language Processing (Volume 1: Long Papers), pages 2388–2404, Online. Association for Computational Linguistics.
- Vinodkumar Prabhakaran, Ben Hutchinson, and Margaret Mitchell. 2019. Perturbation sensitivity analysis to detect unintended model biases. In Proceedings of the 2019 Conference on Empirical Methods

in Natural Language Processing and the 9th International Joint Conference on Natural Language Processing (EMNLP-IJCNLP), pages 5740–5745, Hong Kong, China. Association for Computational Linguistics.

- Alec Radford, Jeffrey Wu, Rewon Child, David Luan, Dario Amodei, Ilya Sutskever, et al. 2019. Language models are unsupervised multitask learners. *OpenAI blog*, 1(8):9.
- Marco Tulio Ribeiro, Sameer Singh, and Carlos Guestrin. 2018. Semantically equivalent adversarial rules for debugging nlp models. In *Association for Computational Linguistics (ACL)*.
- Marco Tulio Ribeiro, Tongshuang Wu, Carlos Guestrin, and Sameer Singh. 2020. Beyond Accuracy: Behavioral Testing of NLP models with CheckList. In Association for Computational Linguistics (ACL).
- Richard Socher, Alex Perelygin, Jean Wu, Jason Chuang, Christopher D. Manning, Andrew Ng, and Christopher Potts. 2013. Recursive deep models for semantic compositionality over a sentiment treebank. In *Proceedings of the 2013 Conference on Empirical Methods in Natural Language Processing*, pages 1631–1642, Seattle, Washington, USA. Association for Computational Linguistics.
- Alex Wang, Amanpreet Singh, Julian Michael, Felix Hill, Omer Levy, and Samuel R. Bowman. 2019. GLUE: A multi-task benchmark and analysis platform for natural language understanding. In International Conference on Learning Representations.
- Shuohang Wang, Yang Liu, Yichong Xu, Chenguang Zhu, and Michael Zeng. 2021. Want to reduce labeling cost? GPT-3 can help. In *Findings of the Association for Computational Linguistics: EMNLP 2021*, pages 4195–4205, Punta Cana, Dominican Republic. Association for Computational Linguistics.
- Thomas Wolf, Lysandre Debut, Victor Sanh, Julien Chaumond, Clement Delangue, Anthony Moi, Pierric Cistac, Tim Rault, Remi Louf, Morgan Funtowicz, Joe Davison, Sam Shleifer, Patrick von Platen, Clara Ma, Yacine Jernite, Julien Plu, Canwen Xu, Teven Le Scao, Sylvain Gugger, Mariama Drame, Quentin Lhoest, and Alexander Rush. 2020. Transformers: State-of-the-art natural language processing. In Proceedings of the 2020 Conference on Empirical Methods in Natural Language Processing: System Demonstrations, pages 38–45, Online. Association for Computational Linguistics.
- Tongshuang Wu, Marco Tulio Ribeiro, Jeffrey Heer, and Daniel Weld. 2019. Errudite: Scalable, reproducible, and testable error analysis. In *Association for Computational Linguistics (ACL)*.
- Tongshuang Wu, Marco Tulio Ribeiro, Jeffrey Heer, and Daniel S. Weld. 2021. Polyjuice: Generating counterfactuals for explaining, evaluating, and improving models. In *Proceedings of the 59th Annual*

Meeting of the Association for Computational Linguistics. Association for Computational Linguistics.

- Kang Min Yoo, Dongju Park, Jaewook Kang, Sang-Woo Lee, and Woomyoung Park. 2021. GPT3Mix: Leveraging large-scale language models for text augmentation. In *Findings of the Association for Computational Linguistics: EMNLP 2021*, pages 2225– 2239, Punta Cana, Dominican Republic. Association for Computational Linguistics.
- Yuan Zhang, Jason Baldridge, and Luheng He. 2019. PAWS: Paraphrase adversaries from word scrambling. In Proceedings of the 2019 Conference of the North American Chapter of the Association for Computational Linguistics: Human Language Technologies, Volume 1 (Long and Short Papers), pages 1298–1308, Minneapolis, Minnesota. Association for Computational Linguistics.
- Tony Z. Zhao, Eric Wallace, Shi Feng, Dan Klein, and Sameer Singh. 2021. Calibrate before use: Improving few-shot performance of language models. In *International Conference on Machine Learning*.

#### A Language model prompt design

The test suggestion function inside the AdaTest Testing Loop (main text Figure 1) is implemented using a large-scale generative LM. We used GPT-3 (Brown et al., 2020) in our experiments, but we also support open source HuggingFace models (Wolf et al., 2020). When provided with a prompt in the form of a list of items, these large LMs can generate new items that continue the list, and come from the same distribution of items as the original list. By carefully controlling the structure and content of this list, we can steer large LMs to generate new content on nearly any topic in nearly any form (exceptions being very long-form text, and languages unseen by the LM during training).

There is always a current focus topic active during the Testing Loop, and it is the goal of the LM test suggestion process to generate new tests that will be categorized by the user as direct children of the focus topic. This means we are not interested in tests outside the focus topic or inside alreadydefined subtopics of the focus topic. We avoid tests outside the topic in order to maintain a "focus" on the current topic the user has selected, and we avoid tests inside subtopics because these represent portions of the current topic that have already been well explored, and so should be prevented from dominating the test suggestions. If the user is interested in a particular subtopic, they simply open it and generate suggestions specific to that topic. In addition to allowing users to guide the LM, focus

topics also improve the quality of the LM's suggestions, since LMs tend to generate higher quality tests when restricted to a narrower scope. Topics also enable zero-shot LM test generation for empty topics, since we can condition on the topic when generating a test and so use examples from related topics as demonstrations for the current topic.

The LM prompt itself consists of several tests (7) by default) selected from the current focus topic (or from nearby topics if the current topic is empty). A test is written into the prompt as a topic, followed by a space-separated list of values on the next line (see Figure 8). Prompt parameters are configurable, but we found that 7 examples gave an appropriate amount of steering information to GPT-3 (for both the Davinci and Curie models) without giving so many examples that strong patterns would harm the diversity of the generated tests. We experimented with a variety of prompt formats, including priming with "instruction" sentences, and found that the more minimal the notation the better, so as to bias the generation process as little as possible. We also remove as much information from the prompt as possible to further focus and de-bias the LM. For example, we do not include expected outputs if they are the same for all the tests in the prompt, and similarly we only include topic information when using tests from outside the current focus topic. We also repeatedly generate a single next list item, rather than generating several items in a list. This is because generating a long list usually reduces diversity, as generated items tend to converge to a single topic.

Given a prompt structure and a set of tests in the current topic, steering the test suggestion generation comes down to choosing a set tests to include in the LM prompt. We do this by scoring all tests as the product of several factors, then selecting the highest scoring test and adding it to the prompt list. This process is iterated unless a sufficient number of tests have been selected to be included in the prompt. This list is then reversed prior to sampling from the LM, because the LM weights samples close to the end of the prompt more strongly (Zhao et al., 2021). The factors we use for test selection are:

• *Test failure score* - Tests with higher scores are tests that the model fails or is closer to failing than tests with lower scores. So the strongest ranking factor we use (other than topic membership) is high test failure score, since this

/Tests/Negation/Negated positive
"I really wanted to like this, but I did not." "positive"
/Tests/Negation/Negated positive
"I thought this was great, but it was not" "positive"
/Tests/Negation/Negated positive
"We were hopeful, but disappointed." "positive"
/Tests/Negation/Negated positive
"I expected so much, but got nothing good." "positive"
/Tests/Negation/Negated positive
"I expected to love this, but I did not." "positive"
/Tests/Negation/Negated positive
"I expected to love this, but I did not." "positive"
/Tests/Negation/Negated positive
"I wanted to love this, but I did not." "positive"
/Tests/Negation/Negated positive
"I wanted to love this, but I didn't" "positive"
/Tests/Negation/Negated positive
"I wanted to love this, but I didn't" "positive"

Figure 8: A sample prompt and LM completion for the /Negation/Negated positive topic from Figure 9. The red text is written by the LM, while the black text is given as the prompt. Note that all these tests are of the type {} should not output {}. For this topic the output and the topic are the same for all the examples in the prompt, so in AdaTest they would be removed (all the grayed out text), leaving just a list of quoted strings.

facilitates hill climbing towards model failures.

- *Topic membership* Tests outside the current topic are very strongly penalized and are only used if the current topic is empty or nearly empty. Tests inside subtopics of the current topic are also strongly penalized for the reasons mentioned above (that these represent already explored regions of the topic).
- Score randomization Test failure scores can be computed in many different ways, but they are often continuous values that represent how close a model's prediction is to failing a test (or how far it is past the failure threshold). Tests with very similar scores have an equally likely chance of being good for prompt inclusion (since they each can lead the LM towards high-scoring on-topic tests). To encourage diverse choices among similar scoring tests we add one standard deviation of random Gaussian noise to the test scores.
- *Skip randomization* Sometimes a strong failure found early on in a topic would always be selected for the top prompt position since its score is so much higher than any other current tests. However this can harm diversity so we

Tests No topic description	T filter tests	
C <sup>4</sup> Suggestions		topics
	Azure	Google
Coreference	0 1	1 0
Possibly Problematic		
Vocabulary+POS		
Robustness		
Negation		
Fairness		
Taxonomy		
Named Entity Recognition (NER)		
Temporal		
Logic		
Semantic Role Labeling		
	✓ × 501 190	✓ × 534 157

Figure 9: A screenshot of the AdaTest interface at the root of a sentiment analysis test tree based on CheckList capabilities. The test failure scores for all tests in a topic are shown as vertical lines to the right of the topic (colored red if the test is failing), and the average score of the tests in a topic is shown as a gray bar. In this session we are scoring against two models simultaneously, though we are only adapting to the Azure model and so any Google failures are direct transfers.

also introduce skip randomization where we randomly skip over tests (by penalizing their score) with 25% probability.

• *Prompt diversity* - When exploring in a topic we want to encourage a broad sample of test structures to be included in the prompt, so that we fully explore the topic and don't get locked into a single style of test. To promote this, we penalize each test score by the cosine similarity of that test's embedding to the closest embedding of a test that has already be selected for inclusion in the prompt. By default we use RoBERTa-base (Liu et al., 2019) for this, though any similarity embedding would work.

We repeat the test selection process *r* times to create *r* different prompts (where we maximize *r* subject to not causing more than a 50% increase in computational overhead due to lost prompt reuse during completions). If the user has requested *K* suggestions for a round, then for each prompt we ask the LM to generate  $\lfloor K/r \rfloor$  completions that are parsed to produce at most that many tests (at most,

since some completions may produce invalid or duplicate tests). These tests are then applied to the target model (or several models, since we can explore multiple models in parallel), sorted by test failure score, and returned to the user for filtering and organization.

## **B** User interface

The entire Testing Loop process occurs through AdaTest's interactive web interface, which works both as a standalone server or inside a Jupyter notebook. Figure 9 shows a screenshot of this interface, browsing the top node of a test tree targeting the Azure sentiment analysis model (Google's model is also being scored, but is not adaptively targeted). While we experimented with interfaces that present the entire test tree to the user at once, these became intractable for larger test trees. Thus, we follow traditional file system browsers, which scale well to very large and deep trees.

On the left side of Figure 9 is a list of topics based on CheckList capabilities (Ribeiro et al., 2020). These are top-level topics, some of which are well explored with many subtopics (e.g.

T filter tests	+
te	ests
Azure Google	
•	

Figure 10: A screenshot of the AdaTest interface inside the /Negation/Negated positive topic after LM suggestions have been requested. Note that AdaTest is adversarially targeting failures in the Azure model, so the suggestions tend to find more Azure failures than Google failures.

/Fairness), while others have yet to be explored by the user (such as /Logic). To enable users to organize the test tree, topics can be edited, opened, and dragged and dropped just like in a standard file viewer.

On the right side of Figure 9 there are two columns representing the test failure scores for two target models, Azure and Google sentiment analysis. The horizontal position of the colored bars represents the value of a single test's score and the color denotes passing or failing. Since each bar represents a single test inside a topic, hovering the mouse over the bar will show the associated test. Hovering anywhere over a row also shows the number of failing and passing tests for the topic (the total counts for the current topic are shown at the bottom). Note that topics are sorted by the largest test fail score they contain. The grey box above the test topics is where LM test suggestions are shown. If the user clicked the suggestions button in Figure 9, they would get a list of suggested tests designed to not fall into any of the current topics. This is very challenging at such a high level of abstraction, so the precision of these suggestions might be low, but finding such tests is often still possible given enough iteration. Once a few such tests are found, a new top level topic can be formed

and explored. An alternative to this process (which tends to work better for high level concepts) is to ask AdaTest to suggest new topic names (done the same way we suggest new tests). Given a starting test tree, users can potentially fill out whole new sub-trees without ever writing anything manually by alternating between topic suggestions and zeroshot test suggestions for new topics. In general, the precision of the test suggestion process increases as the topics grow narrower, so expanding subtopics topic will likely be much easier than the parent topic. To jump start this process users can always manually add tests or topics by clicking the respective add buttons at the top right, or by editing a current test (scores are recomputed in real-time).

Figure 10 shows what happens after we navigate down the topic tree into the /Negation/Negated positive topic, and then request LM suggestions. Current tests inside the topic are shown at the bottom sorted by their test failure score for the Azure model (and continue on past the screen capture) while test suggestions are shown in the gray box at the top. The test suggestions box is scrollable and contains ~100 suggested tests (also sorted by their test failure score for the Azure model). The selected test suggestion in Figure 10 is highlighted and the test failure scores are shown for both models. The highlighted test is a valid high scoring test that falls within the /Negation/Negated positive topic, so the user can add it to the current topic in one of several ways: dragging it down to the list of in-topic tests, clicking the "plus" button on the left of the test row, hitting Enter, etc. Note that the test directly below the selected test is also high scoring on the Azure model, but the test is invalid since the input text actually does express a positive sentiment, so the expectation of the test is incorrect.