Eeny, meeny, miny, moe. How to choose data for morphological inflection

Saliha Muradoğlu $^{\alpha\kappa}$ Mans Hulden $^{\chi}$

^αThe Australian National University (ANU) ^χUniversity of Colorado ^κARC Centre of Excellence for the Dynamics of Language (CoEDL) saliha.muradoglu@anu.edu.au, mans.hulden@colorado.edu

Abstract

Data scarcity is a widespread problem in numerous natural language processing (NLP) tasks for low-resource languages. Within morphology, the labour-intensive work of tagging/glossing data is a serious bottleneck for both NLP and language documentation. Active learning (AL) aims to reduce the cost of data annotation by selecting data that is most informative for improving the model. In this paper, we explore four sampling strategies for the task of morphological inflection using a Transformer model: a pair of oracle experiments where data is chosen based on whether the model already can or cannot inflect the test forms correctly, as well as strategies based on high/low model confidence, entropy, as well as random selection. We investigate the robustness of each strategy across 30 typologically diverse languages. We also perform a more in-depth case study of Natügu. Our results show a clear benefit to selecting data based on model confidence and entropy. Unsurprisingly, the oracle experiment, where only incorrectly handled forms are chosen for further training, which is presented as a proxy for linguist/language consultant feedback, shows the most improvement. This is followed closely by choosing low-confidence and high-entropy predictions. We also show that despite the conventional wisdom of larger data sets yielding better accuracy, introducing more instances of high-confidence or low-entropy forms, or forms that the model can already inflect correctly, can reduce model performance.

1 Introduction

The need for linguistically annotated data sets is a drive that unites many fields within linguistics. Computational linguists often use labelled data sets for developing NLP systems. Theoretical linguists may utilise corpora for constructing statistical argumentation to support hypotheses about language or phenomena. Documentary linguists create interlinear glossed texts (IGTs) to preserve linguistic and cultural examples, which typically aids in generating a grammatical description. With the renewed focus on low-resource languages and diversity in NLP and the urgency propelled by language extinction, there is widespread interest in addressing this bottleneck.

One method for reducing annotation costs is active learning (AL). AL is an iterative process to optimise model performance by choosing the most critical examples to label. It has been successfully employed for various applications through NLP tasks including deep pre-trained models (BERT) (Ein-Dor et al., 2020), semantic role labelling (Myers and Palmer, 2021), named entity recognition (Shen et al., 2017), word sense disambiguation (Zhu and Hovy, 2007), sentiment classification (Dong et al., 2018) and machine translation (Zeng et al., 2019; Zhang et al., 2018). The iterative nature of AL aligns nicely with the language documentation process. It can be tied into the workflow of a field linguist who consults with a language informant or visits a field site in a periodic manner. Prior to a field trip, a linguist typically prepares material/questions (such as elicitation's or picture tasks¹) for language consultants which may focus on elements of the language they are working to describe or for material creation (e.g., pedagogical). We propose AL as a method which can provide a supplementary line of insight into the data collection process, particularly for communities that wish to develop and engage with language technology and/or resource building.

Previous work by Palmer (2009) details the efficiency gains from AL in the context of language documentation for the task of morpheme labelling. With deep learning models leading performance for the task of morphological analysis (Pimentel et al., 2021; Vylomova et al., 2020; McCarthy et al.,

¹Or indeed any materials such as those complied by the Max Planck Institute for Psycholinguistics at http:// fieldmanuals.mpi.nl/

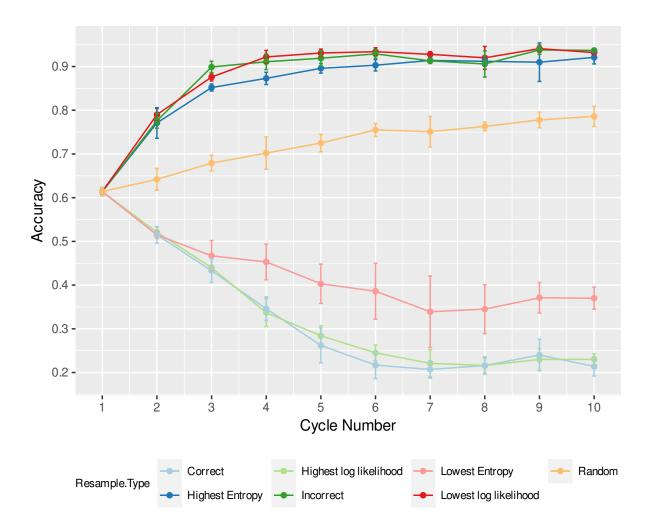


Figure 1: The accuracy for each trained modelled, starting from the baseline (cycle 1). Each cycle 250 instances are re-sampled via the seven sampling methods: correct/incorrect, high/low model confidence, high/low entropy and random (coded with colour). The reported error bars are calculated across 3 separate runs. See Table 1 in Appendix for more detail. After cycle 2, the same sampling strategy is applied to that stream of experiment - e.g. for the lowest log-likelihood strategy, from cycle 2 to 10 the same strategy is used.

2019), AL in the context of neural methods is needed.

This paper addresses the following question: How can we identify the type of data needed to improve model performance? To answer this, we explore the use of AL for the task of morphological inflection using a Transformer model. We run AL simulation experiments with four different sampling strategies: (1) correctness oracle, (2) model confidence, (3) entropy and (4) random selection. These strategies are tested across 30 typologically diverse languages and a 10-cycle iterative experiment using Natügu as a case study.

2 Data

We use data from the UniMorph Project (McCarthy et al., 2020), Interlinear Glossed Texts (IGT) from Moeller et al. (2020) and SIGMORPHON (Vylomova et al., 2020; Pimentel et al., 2021). In addition to the data availability, we consider typological diversity when selecting languages to include. Broadly, we attempt to include types of languages that exhibit varying degrees of complexity for inflection. We also consider morphological characteristics coded in WALS; prefixing vs. suffixing (Dryer, 2013), inflectional synthesis of the verb (Bickel and Nichols, 2013b) and exponence (Bickel and Nichols, 2013a). An additional consideration is the paradigm size for the morphological system modelled.

We note data source type to account for the variation in standard across Wikipedia, IGT field data, glossed examples from grammars and data generated from computational grammars.

3 Experimental Setup

We train the model as if we were addressing an 'inflection' task (Vylomova et al., 2020). The data is in the form of triplets: lexeme, morphosyntactic tags and the desired output inflected form (e.g. $\langle walk, V; PST, walked \rangle$)². Each model is trained with the fairseq Transformer (Ott et al., 2019) and our hyperparameters follow Liu and Hulden (2020).

A baseline model is trained, after which more examples are resampled from the baseline test file using the methods detailed below. The initial baseline model is trained with 3,500 instances, 1,000 test and 500 for development. We resample 250 instances.

3.1 Sampling strategies

Oracle The oracle experiments serve as a proxy for linguist/language expert feedback. 250 examples are sampled based on whether the predicted form is correct/incorrect. The initial filter is supplemented with the following criteria: (1) if there are fewer than 250 incorrect forms, the remaining slots are filled in accordance with examples that exhibit the smallest difference between the first and second output form's log-likelihood, (2) in the case of more than 250 incorrect forms, the incorrect instances are ranked based on the maximum Levenshtein distance between the predicted and target forms. The same selection criteria are applicable for the counterpart correct experiment, with reversed limits (e.g. in the case of less than 250 correct forms, the instances with the largest difference between the first and second log-likelihood are considered).

Model Confidence The instances introduced to the training data are sampled based on the model confidence for each form. In this particular strategy, we only record the log-likelihood for the highest-ranked prediction in the beam.

We further examine the correlation between the log-likelihood (continuous variable) and accuracy (dichotomous variable) of the best prediction generated by the model by calculating the Point-Biserial Correlation Coefficient (PBCC). Across the 30 languages we study, the average PBCC is 0.388. Like all correlation coefficients, the PBCC measures the strength of the correlation, and the reported value

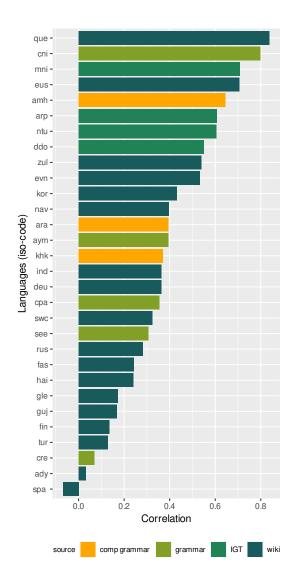


Figure 2: The calculated Point-Biserial Correlation Coefficient (PBCC) between correct prediction and the model loglikelihood, across 30 different languages. The source of the data is also noted with colour.

ranges from -1 to +1, where -1 indicates an inverse association, +1 indicates a positive association, and 0 indicates no association at all.

Entropy Here we expand upon the previous strategy—model confidence. We consider the distribution of the ranked output predictions for a particular input and approximate its entropy $-\sum_i p_i \log(p_i)$, by only considering such predictions where $p_i \ge 0.05$, i.e. we calculate $-\sum p_i \log(p_i)$, for all $p_i \ge 0.05$. The model generated log-likelihoods are converted to probabilities and renormalised across the outputs generated by beam search. $p_i = \frac{p_n}{\sum_{j=1}^{b} p_n}$, b being the number of predictions we retrieve from the beam search.

²Data and code available at https://github.com/ smuradoglu/ALmorphinfl

Random We contrast the previous methods for re-sampling with random data selection. To establish whether the change in accuracy is statistically significant, we report the average across three independent runs and the standard deviation across the measured accuracy.

4 Results and Discussion

To simulate a documentation process, we have chosen Natügu as a case study. The inflection data is from Moeller et al. (2020) and is derived from IGTs—a form that is commonly utilised by field linguists. Our choice of language is further motivated by the morphological complexity exhibited by Natügu. By all accounts Natügu showcases complex morphology (Wurm, 1976; Åshild Næss and Boerger, 2008), particularly on the verb. Historically, this observed complexity led to the language family named as Papuan instead of Austronesian.

Additionally, we observe a positive correlation between prediction correctness and model confidence (0.605). In fact, 4 out of the top 8 correlations (as shown in Figure 2) are languages with IGTs as a data source. For these reasons, we have chosen to examine iterative sampling over 10 cycles.

Figure 1 summarises our results for Natügu. The re-sampling process is iterated over 10 cycles. The first cycle is the baseline/seed run and consists of a 600 instance training set. To account for the impact of random factors affecting the initial training data selection, we have conducted 3 independent seed runs—differing solely on the initial training set. The average accuracy and corresponding standard deviation is reported with the error bars.³

The small starting size is motivated by the parallels with language documentation efforts, which are typically a low-resource setting. In each cycle, 250 forms are sampled via the corresponding sampling strategy. By the last cycle the training data consists of 2,850 instances.

Aside from the 3rd and 10th cycle, the lowest log-likelihood sampling consistently provides the greatest improvement. For these two cycles sampling based on incorrect forms outperforms selection based on low confidence. In general, the top 3 selection methods are ranked as follows: low loglikelihood, incorrect and highest entropy forms. We note the possible interplay between paradigm size (907 unique tag combinations) and training size set (1,100 by cycle 3); unseen morphosyntactic categories will be most informative and presumably beneficial to model performance.

Given the strong correlation between prediction accuracy and model confidence for Natügu, we expect similarity in trajectory across cycle number and accuracy for the oracle and model-confidence based sampling strategies. Figure 1 verifies these forecasts; we see that the sampling based on prediction correctness (in light blue) and the sampling based on the highest log-likelihood (in light green) almost look identical. The same is observable for low log-likelihood (in red) and sampling based on incorrect prediction (green).

The lowest log-likelihood sampling method can be seen as an approximation for the highest entropy selection method, and by extension, the highest log-likelihood as an approximation for the lowest entropy selection. Our results for iterative AL for Natügu show that choosing by approximation is a higher risk endevaour. The choice either works really well or not at all. When we contrast low entropy and high model confidence as a selection strategy we can see that low entropy limits the impact of high model confidence since it accounts for a distribution rather than the single value approximation. We observe similar behaviour between the the high entropy and low confidence selection strategies. Random sampling shows gradual improvement.

Work by Yuan et al. (2020) highlight the issues with uncertainty sampling for deep learning models; noting that neural networks are poorly calibrated (Guo et al., 2017), and that the correlation between high confidence and correctness is not well established. We explore this correlation for our models in Figure 2. We observe a similar uncertainty with an overall slight positive correlation across the 30 languages examined. Despite this, our results show that data selection based on low model confidence yields significant improvement of model accuracy. The work presented here is intended as a preliminary baseline; we leave it to future work to consider calibration methods such as temperature scaling.

Interestingly, despite an increase in training data size, introducing new data that the model already can inflect correctly, or low-entropy or highconfidence forms actually reduces model performance despite the widely-held notion that more data is better. Another recent study by Samir and

³Individual values can be found in Table 1 of the Appendix.

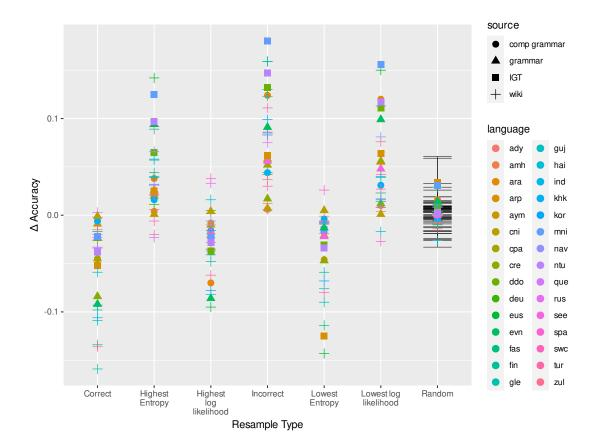


Figure 3: The change in accuracy (from the established baseline) is reported with each sampling strategy, across 30 different languages (coded with colour). The source of data is also noted with tick shapes.

Silfverberg (2022) reports similar behaviour, where data hallucination reduces prediction accuracy for words that exhibited reduplication.

We extend the same sampling strategies to 30 different languages for one round of re-training. The results are summarised in Figure 3. Within the 30 languages we ensure to include languages with large inflection table sizes (ranging from 12 to 700+), different scripts (Latin, Cyrillic, Arabic, Hangul, Ge'ez and Gujarati) and morphological typology (agglutinating, fusional, polysynthetic). We code for the source of the data, and see no particular deviation from the overall observed behaviour. The reported error bars for random sampling correspond to the standard deviation across three independent runs of random sampling.

It is clear that in general, the sampling strategies can be ordered for prediction accuracy improvement in the following manner: incorrect, lowest log-likelihood, highest entropy, random, highest log-likelihood, lowest entropy and finally correct form sampling. While a handful of languages deviate from this pattern (e.g. Swahili or Dido),⁴ it holds true for a majority of the languages considered.

5 Conclusion

In this paper we examine four different sampling strategies within an AL framework for modelling morphological inflection using a Transformer model. We consider correct/incorrect prediction, model confidence, entropy and random selection as sampling strategies. Our results clearly show that AL can significantly improve learning rates for morphological inflection. Unsurprisingly, adding oracle-indicated incorrect forms for training yields the greatest model improvement. In the absence of a language expert, model confidence can be used to prioritise data annotation. This holds true across 30 different languages. We also show that larger datasets do not always yield better results; the diversity of the training set matters.

Future research should extend the analysis to incorporate language-specific factors—such as model performance for each morphosyntactic slot within the morphological paradigm.

⁴see Table.3 in Appendix for more detail.

Limitations

The primary limitation of this study is that the results are not evaluated in a real life documentation scenario. While we have tried to address this gap by noting the source of data, and have enlisted IGT data to serve as a proxy, we acknowledge that fieldwork data is often inconsistent, noisy and requires much more data cleaning. The data used for these experiments is, for the most part, already structured as a paradigm.

In addition, the simple metric of accuracy can be crude and is often prone to some degree of fluctuation. To minimise these effects we have considered the change in accuracy across sampling cycles instead. Lastly, we have tried to collate a diverse set of languages to consider. However, this is largely limited by the availability of data. It is likely that several morphophonological phenomena are not included within the data sets used here.

References

- Balthasar Bickel and Johanna Nichols. 2013a. Exponence of selected inflectional formatives. In Matthew S. Dryer and Martin Haspelmath, editors, *The World Atlas of Language Structures Online*. Max Planck Institute for Evolutionary Anthropology, Leipzig.
- Balthasar Bickel and Johanna Nichols. 2013b. Inflectional synthesis of the verb. In Matthew S. Dryer and Martin Haspelmath, editors, *The World Atlas of Language Structures Online*. Max Planck Institute for Evolutionary Anthropology, Leipzig.
- Li Dong, Chris Quirk, and Mirella Lapata. 2018. Confidence modeling for neural semantic parsing. In *Proceedings of the 56th Annual Meeting of the Association for Computational Linguistics (Volume 1: Long Papers)*, pages 743–753, Melbourne, Australia. Association for Computational Linguistics.
- Matthew S. Dryer. 2013. Prefixing vs. suffixing in inflectional morphology. In Matthew S. Dryer and Martin Haspelmath, editors, *The World Atlas of Language Structures Online*. Max Planck Institute for Evolutionary Anthropology, Leipzig.
- Liat Ein-Dor, Alon Halfon, Ariel Gera, Eyal Shnarch, Lena Dankin, Leshem Choshen, Marina Danilevsky, Ranit Aharonov, Yoav Katz, and Noam Slonim. 2020. Active Learning for BERT: An Empirical Study. In Proceedings of the 2020 Conference on Empirical Methods in Natural Language Processing (EMNLP), pages 7949–7962, Online. Association for Computational Linguistics.
- Chuan Guo, Geoff Pleiss, Yu Sun, and Kilian Q. Weinberger. 2017. On calibration of modern neural net-

works. In Proceedings of the 34th International Conference on Machine Learning, volume 70 of Proceedings of Machine Learning Research, pages 1321– 1330. PMLR.

- Ling Liu and Mans Hulden. 2020. Leveraging principal parts for morphological inflection. In *Proceedings of the 17th SIGMORPHON Workshop on Computational Research in Phonetics, Phonology, and Morphology*, pages 153–161, Online. Association for Computational Linguistics.
- Arya D. McCarthy, Christo Kirov, Matteo Grella, Amrit Nidhi, Patrick Xia, Kyle Gorman, Ekaterina Vylomova, Sabrina J. Mielke, Garrett Nicolai, Miikka Silfverberg, Timofey Arkhangelskiy, Nataly Krizhanovsky, Andrew Krizhanovsky, Elena Klyachko, Alexey Sorokin, John Mansfield, Valts Ernštreits, Yuval Pinter, Cassandra L. Jacobs, Ryan Cotterell, Mans Hulden, and David Yarowsky. 2020. UniMorph 3.0: Universal Morphology. In Proceedings of the 12th Language Resources and Evaluation Conference, pages 3922–3931, Marseille, France. European Language Resources Association.
- Arya D. McCarthy, Ekaterina Vylomova, Shijie Wu, Chaitanya Malaviya, Lawrence Wolf-Sonkin, Garrett Nicolai, Christo Kirov, Miikka Silfverberg, Sabrina J. Mielke, Jeffrey Heinz, Ryan Cotterell, and Mans Hulden. 2019. The SIGMORPHON 2019 shared task: Morphological analysis in context and crosslingual transfer for inflection. In Proceedings of the 16th Workshop on Computational Research in Phonetics, Phonology, and Morphology, pages 229–244, Florence, Italy. Association for Computational Linguistics.
- Sarah Moeller, Ling Liu, Changbing Yang, Katharina Kann, and Mans Hulden. 2020. IGT2P: From interlinear glossed texts to paradigms. In Proceedings of the 2020 Conference on Empirical Methods in Natural Language Processing (EMNLP), pages 5251–5262, Online. Association for Computational Linguistics.
- Skatje Myers and Martha Palmer. 2021. Tuning deep active learning for semantic role labeling. In *Proceedings of the 14th International Conference on Computational Semantics (IWCS)*, pages 212–221, Groningen, The Netherlands (online). Association for Computational Linguistics.
- Myle Ott, Sergey Edunov, Alexei Baevski, Angela Fan, Sam Gross, Nathan Ng, David Grangier, and Michael Auli. 2019. fairseq: A fast, extensible toolkit for sequence modeling. In *Proceedings of the 2019 Conference of the North American Chapter of the Association for Computational Linguistics (Demonstrations)*, pages 48–53, Minneapolis, Minnesota. Association for Computational Linguistics.
- Alexis Mary Palmer. 2009. Semi-automated annotation and active learning for language documentation. Ph.D. thesis.

- Tiago Pimentel, Maria Ryskina, Sabrina J. Mielke, Shijie Wu, Eleanor Chodroff, Brian Leonard, Garrett Nicolai, Yustinus Ghanggo Ate, Salam Khalifa, Nizar Habash, Charbel El-Khaissi, Omer Goldman, Michael Gasser, William Lane, Matt Coler, Arturo Oncevay, Jaime Rafael Montoya Samame, Gema Celeste Silva Villegas, Adam Ek, Jean-Philippe Bernardy, Andrey Shcherbakov, Aziyana Bayyr-ool, Karina Sheifer, Sofya Ganieva, Matvey Plugaryov, Elena Klyachko, Ali Salehi, Andrew Krizhanovsky, Natalia Krizhanovsky, Clara Vania, Sardana Ivanova, Aelita Salchak, Christopher Straughn, Zoey Liu, Jonathan North Washington, Duygu Ataman, Witold Kieraś, Marcin Woliński, Totok Suhardijanto, Niklas Stoehr, Zahroh Nuriah, Shyam Ratan, Francis M. Tyers, Edoardo M. Ponti, Grant Aiton, Richard J. Hatcher, Emily Prud'hommeaux, Ritesh Kumar, Mans Hulden, Botond Barta, Dorina Lakatos, Gábor Szolnok, Judit Ács, Mohit Raj, David Yarowsky, Ryan Cotterell, Ben Ambridge, and Ekaterina Vylomova. 2021. SIGMORPHON 2021 shared task on morphological reinflection: Generalization across languages. In Proceedings of the 18th SIGMOR-PHON Workshop on Computational Research in Phonetics, Phonology, and Morphology, pages 229–259, Online. Association for Computational Linguistics.
- Farhan Samir and Miikka Silfverberg. 2022. One wug, two wug+s: Transformer inflection models hallucinate affixes. In *Proceedings of the Fifth Workshop on the Use of Computational Methods in the Study of Endangered Languages*, pages 31–40, Dublin, Ireland. Association for Computational Linguistics.
- Yanyao Shen, Hyokun Yun, Zachary Lipton, Yakov Kronrod, and Animashree Anandkumar. 2017. Deep active learning for named entity recognition. In Proceedings of the 2nd Workshop on Representation Learning for NLP, pages 252–256, Vancouver, Canada. Association for Computational Linguistics.
- Ekaterina Vylomova, Jennifer White, Elizabeth Salesky, Sabrina J. Mielke, Shijie Wu, Edoardo Maria Ponti, Rowan Hall Maudslay, Ran Zmigrod, Josef Valvoda, Svetlana Toldova, Francis Tyers, Elena Klyachko, Ilya Yegorov, Natalia Krizhanovsky, Paula Czarnowska, Irene Nikkarinen, Andrew Krizhanovsky, Tiago Pimentel, Lucas Torroba Hennigen, Christo Kirov, Garrett Nicolai, Adina Williams, Antonios Anastasopoulos, Hilaria Cruz, Eleanor Chodroff, Ryan Cotterell, Miikka Silfverberg, and Mans Hulden. 2020. SIGMORPHON 2020 shared task 0: Typologically diverse morphological inflection. In Proceedings of the 17th SIGMORPHON Workshop on Computational Research in Phonetics, Phonology, and Morphology, pages 1-39, Online. Association for Computational Linguistics.
- Stephen A. Wurm. 1976. The Reef Islands-Santa Cruz family. In Stephen A. Wurm, editor, New Guinea Area Languages and Language Study Vol 2: Austronesian Languages, volume 39 of Pacific Linguistics: Series C, pages 637–674. Research School of Pacific and Asian Studies, Australian National University, Canberra.

- Michelle Yuan, Hsuan-Tien Lin, and Jordan Boyd-Graber. 2020. Cold-start active learning through selfsupervised language modeling. In *Proceedings of the* 2020 Conference on Empirical Methods in Natural Language Processing (EMNLP), pages 7935–7948, Online. Association for Computational Linguistics.
- Xiangkai Zeng, Sarthak Garg, Rajen Chatterjee, Udhyakumar Nallasamy, and Matthias Paulik. 2019. Empirical evaluation of active learning techniques for neural MT. In Proceedings of the 2nd Workshop on Deep Learning Approaches for Low-Resource NLP (DeepLo 2019), pages 84–93, Hong Kong, China. Association for Computational Linguistics.
- Pei Zhang, Xueying Xu, and Deyi Xiong. 2018. Active learning for neural machine translation. In 2018 International Conference on Asian Language Processing (IALP), pages 153–158.
- Jingbo Zhu and Eduard Hovy. 2007. Active learning for word sense disambiguation with methods for addressing the class imbalance problem. In *Proceedings* of the 2007 Joint Conference on Empirical Methods in Natural Language Processing and Computational Natural Language Learning (EMNLP-CoNLL), pages 783–790, Prague, Czech Republic. Association for Computational Linguistics.
- Åshild Næss and Brenda H. Boerger. 2008. Reefs-Santa Cruz as Oceanic: Evidence from the verb complex. *Oceanic Linguistics*, 47(1):185–212.

A Appendix

		Resample by:															
			Lov	west log	(p_i)			Hig	hest log	(p_i)		Random					
Cycle #	training size	S1	S2	S 3	avg	std	S1	S2	S3	avg	std	S1	S2	S3	avg	std	
1	600	0.618	0.621	0.604	0.614	0.009	0.618	0.621	0.604	0.614	0.009	0.618	0.621	0.604	0.614	0.009	
2	850	0.800	0.795	0.774	0.790	0.014	0.508	0.532	0.522	0.521	0.012	0.617	0.666	0.642	0.642	0.025	
3	1100	0.870	0.872	0.886	0.876	0.009	0.439	0.442	0.439	0.440	0.002	0.679	0.697	0.662	0.679	0.018	
4	1350	0.927	0.933	0.905	0.922	0.015	0.374	0.317	0.321	0.337	0.032	0.723	0.723	0.659	0.702	0.037	
5	1600	0.922	0.939	0.932	0.931	0.009	0.275	0.310	0.267	0.284	0.023	0.727	0.744	0.705	0.725	0.020	
6	1850	0.934	0.925	0.943	0.934	0.009	0.266	0.234	0.236	0.245	0.018	0.741	0.771	0.754	0.755	0.015	
7	2100	0.921	0.929	0.933	0.928	0.006	0.256	0.198	0.208	0.221	0.031	0.735	0.726	0.791	0.751	0.035	
8	2350	0.940	0.890	0.929	0.920	0.026	0.236	0.207	0.206	0.216	0.017	0.756	0.774	0.758	0.763	0.010	
9	2600	0.943	0.932	0.948	0.941	0.008	0.225	0.208	0.258	0.230	0.025	0.758	0.783	0.794	0.778	0.018	
10	2850	0.929	0.927	0.939	0.932	0.006	0.242	0.230	0.217	0.230	0.013	0.760	0.795	0.803	0.786	0.023	

Table.1: Model accuracies for iterative sampling for Natügu, across the lowest and highest low-likelihoods and random sampling strategies. S1, S2, S3 corresponds to seed 1, seed 2 and seed 3 respectively. Avg and std indicate the average value across the three seed runs and the standard deviation. Data used to generate Figure.1.

		Resample by:																			
		Incorrect Correct							Highest Entropy					Lowest Entropy							
Cycle #	training size	S1	S2	S3	avg	std	S1	S2	S3	avg	std	S1	S2	S3	avg	std	S1	S2	S3	avg	std
1	600	0.618	0.621	0.604	0.614	0.009	0.618	0.621	0.604	0.614	0.009	0.618	0.621	0.604	0.614	0.009	0.618	0.621	0.604	0.614	0.009
2	850	0.778	0.791	0.758	0.776	0.017	0.530	0.521	0.493	0.515	0.019	0.792	0.790	0.731	0.771	0.035	0.506	0.520	0.518	0.515	0.008
3	1100	0.896	0.887	0.913	0.899	0.013	0.452	0.446	0.402	0.433	0.027	0.848	0.861	0.848	0.852	0.008	0.507	0.445	0.448	0.467	0.035
4	1350	0.901	0.931	0.900	0.911	0.018	0.373	0.346	0.320	0.346	0.027	0.876	0.857	0.885	0.873	0.014	0.500	0.439	0.421	0.453	0.041
5	1600	0.923	0.934	0.901	0.919	0.017	0.291	0.278	0.216	0.262	0.040	0.892	0.908	0.888	0.896	0.011	0.454	0.386	0.369	0.403	0.045
6	1850	0.935	0.935	0.917	0.929	0.010	0.212	0.189	0.250	0.217	0.031	0.895	0.895	0.918	0.903	0.013	0.460	0.342	0.357	0.386	0.064
7	2100	0.906	0.916	0.916	0.913	0.006	0.189	0.229	0.203	0.207	0.020	0.919	0.916	0.908	0.914	0.006	0.362	0.248	0.408	0.339	0.082
8	2350	0.929	0.872	0.917	0.906	0.030	0.234	0.220	0.194	0.216	0.020	0.919	0.917	0.899	0.912	0.011	0.408	0.301	0.327	0.345	0.056
9	2600	0.928	0.947	0.940	0.938	0.010	0.210	0.229	0.280	0.240	0.036	0.933	0.860	0.938	0.910	0.044	0.365	0.409	0.339	0.371	0.035
10	2850	0.935	0.940	0.937	0.937	0.003	0.229	0.188	0.224	0.214	0.022	0.933	0.904	0.925	0.921	0.015	0.378	0.389	0.342	0.370	0.025

Table.2: Model accuracies for iterative sampling for Natügu, across incorrect, correct, highest and lowest entropy sampling strategies. S1, S2, S3 corresponds to seed 1, seed 2 and seed 3 respectively. Avg and std indicate the average value across the three seed runs and the standard deviation. Data used to generate Figure.1.

Language	Iso-code	PBCC	p-value
Adyghe	ady	0.031	3.29E-01
Amharic	amh	0.643	5.74E-118
Arabic	ara	0.394	1.53E-38
Arapaho	arp	0.607	1.08E-101
Aymara	aym	0.394	1.64E-38
Asháninka	cni	0.799	1.10E-222
Palantla Chinantec	сра	0.355	4.10E-31
Cree	cre	0.069	2.91E-02
Dido	ddo	0.550	4.24E-80
German	deu	0.363	1.60E-32
Basque	eus	0.707	3.67E-152
Evenki	evn	0.532	2.94E-74
Persian	fas	0.242	7.68E-15
Finnish	fin	0.135	1.84E-05
Irish	gle	0.172	4.24E-08
Gujarati	guj	0.168	8.40E-08
Haida	hai	0.240	1.47E-14
Indonesian	ind	0.364	1.05E-32
Halh Mongolian	khk	0.370	8.44E-34
Korean	kor	0.431	1.78E-46
Manipuri	mni	0.709	2.34E-153
Navaho	nav	0.396	7.66E-39
Natügu	ntu	0.605	1.13E-100
Quechua	que	0.838	3.44E-265
Russian	rus	0.282	9.57E-20
Seneca	see	0.306	3.75E-23
Spanish	spa	-0.069	3.02E-02
Swahili	swc	0.324	6.16E-26
Turkish	tur	0.129	4.17E-05
Zulu	zul	0.540	9.23E-77

Table.2: Correct and model log-likelihood correlation based on baseline for each language. The reported value is a Point-Biserial Correlation Coefficient (PBCC) with the respective p-value. Data used to generate Figure.2.

				Resample by:											
Languaga	Source	# Tables	Baseline	Correct	Incorrect	Lowest	Highest	Lowest	Highest	Random ₁	$Random_2$	Random ₃	Dam dama	\pm Std dev	
Language	Source	# Tables	Dasenne	Confect	mcorrect	$log(p_i)$	$log(p_i)$	Entropy	Entropy	Ranaom ₁	nanaom ₂	Kanaom ₃	$Random_{avg}$	\pm Sid dev	
ady	Wiki	430	0.986	0.984	0.998	0.990	0.988	0.985	0.992	0.989	0.990	0.990	0.990	0.001	
amh	c. grammar	285	0.983	0.977	0.989	0.993	0.975	0.965	0.987	0.980	0.977	0.977	0.978	0.002	
ara	c. grammar	83	0.800	0.755	0.924	0.920	0.730	0.754	0.838	0.818	0.805	0.824	0.816	0.010	
aym	grammar	55	0.933	0.924	0.991	0.988	0.923	0.926	0.959	0.939	0.941	0.938	0.939	0.002	
cpa	grammar	490	0.843	0.798	0.895	0.899	0.822	0.822	0.866	0.820	0.857	0.832	0.836	0.019	
cre	grammar	22	0.113	0.029	0.130	0.125	0.096	0.066	0.133	0.110	0.116	0.115	0.114	0.003	
deu	wiki	450	0.937	0.911	0.979	0.945	0.942	0.928	0.948	0.935	0.939	0.920	0.931	0.010	
eus	wiki	12	0.755	0.738	0.914	0.905	0.660	0.612	0.897	0.813	0.754	0.784	0.784	0.030	
fas	wiki	39	0.178	0.044	0.222	0.201	0.143	0.064	0.222	0.186	0.182	0.178	0.182	0.004	
fin	wiki	97	0.587	0.489	0.717	0.601	0.539	0.528	0.676	0.593	0.584	0.590	0.589	0.005	
guj	wiki	280	0.620	0.511	0.743	0.603	0.579	0.544	0.660	0.601	0.587	0.594	0.594	0.007	
ind	wiki	750	0.551	0.445	0.634	0.590	0.469	0.543	0.590	0.556	0.530	0.549	0.545	0.013	
khk	c. grammar	720	0.936	0.930	0.980	0.967	0.920	0.932	0.952	0.944	0.934	0.918	0.932	0.013	
kor	wiki	60	0.597	0.504	0.696	0.710	0.519	0.529	0.629	0.595	0.597	0.606	0.599	0.006	
rus	wiki	320	0.884	0.861	0.959	0.901	0.917	0.878	0.915	0.857	0.889	0.881	0.876	0.017	
see	grammar	135	0.895	0.872	0.951	0.943	0.878	0.873	0.919	0.902	0.884	0.898	0.895	0.009	
spa	wiki	75	0.880	0.847	0.966	0.853	0.918	0.861	0.901	0.884	0.874	0.884	0.881	0.006	
swc	wiki	53	0.931	0.916	0.961	0.973	0.903	0.957	0.925	0.939	0.941	0.937	0.939	0.002	
tur	wiki	35	0.464	0.328	0.575	0.491	0.402	0.384	0.556	0.456	0.462	0.452	0.457	0.005	
zul	wiki	62	0.881	0.861	0.918	0.957	0.844	0.875	0.861	0.876	0.868	0.856	0.867	0.010	
arp	IGT	470	0.290	0.238	0.352	0.354	0.265	0.165	0.315	0.326	0.296	0.349	0.324	0.027	
que	wiki	25	0.982	0.985	0.988	0.990	0.972	0.973	0.959	0.969	0.994	0.982	0.982	0.013	
gle	wiki	350	0.387	0.228	0.472	0.427	0.371	0.297	0.444	0.372	0.375	0.385	0.377	0.007	
ddo	IGT	400	0.793	0.770	0.925	0.904	0.756	0.762	0.858	0.804	0.799	0.806	0.803	0.004	
nav	wiki	280	0.860	0.826	0.943	0.941	0.854	0.852	0.926	0.874	0.862	0.877	0.871	0.008	
mni	IGT	525	0.752	0.730	0.932	0.908	0.729	0.737	0.877	0.784	0.784	0.780	0.783	0.002	
evn	grammar	2250	0.460	0.368	0.551	0.559	0.374	0.447	0.554	0.470	0.473	0.479	0.474	0.005	
cni	grammar	105	0.992	0.991	0.999	0.993	0.996	0.997	0.993	0.993	0.996	0.995	0.995	0.002	
hai	wiki	31	0.715	0.656	0.874	0.731	0.731	0.708	0.773	0.728	0.727	0.717	0.724	0.006	
ntu	IGT	560	0.800	0.762	0.947	0.917	0.772	0.766	0.897	0.811	0.792	0.806	0.803	0.010	

Table.3: Model accuracies for each sampling strategy, across 30 different languages. Data used to generate Figure.3.