Modeling Intensification for Sign Language Generation: A Computational Approach

Mert İnan^{1*}, Yang Zhong^{1*}, Sabit Hassan^{1*}, Lorna Quandt², Malihe Alikhani¹

¹ Computer Science Department, School of Computing and Information, University of Pittsburgh, Pittsburgh, USA

² Educational Neuroscience Program, Gallaudet University, Washington, D.C, USA

{mert.inan, yaz118, sah259, malihe}@pitt.edu, lorna.quandt@gallaudet.edu

Abstract

End-to-end sign language generation models do not accurately represent the prosody in sign language. A lack of temporal and spatial variations leads to poor-quality generated presentations that confuse human interpreters. In this paper, we aim to improve the prosody in generated sign languages by modeling intensification in a data-driven manner. We present different strategies grounded in linguistics of sign language that inform how intensity modifiers can be represented in gloss annotations. To employ our strategies, we first annotate a subset of the benchmark PHOENIX-14T, a German Sign Language dataset, with different levels of intensification. We then use a supervised intensity tagger to extend the annotated dataset and obtain labels for the remaining portion of it. This enhanced dataset is then used to train state-of-the-art transformer models for sign language generation. We find that our efforts in intensification modeling yield better results when evaluated with automatic metrics. Human evaluation also indicates a higher preference of the videos generated using our model.

1 Introduction

Similar to spoken languages, sign language has rich grammar rules and unique linguistic structures (Yin et al., 2021a; Emmorey, 2001). Elements of prosody such as rhythm, stress, or lengthening play important roles in distinguishing meaning and signaling intensification in sign language (Figure 1), similar to spoken languages (Brentari et al., 2018). Thus, it is important for sign language generation (SLG) systems to be able to learn accurately from the data and generate presentations that respect prosody.

Much of the current study on prosodic markers such as intensifiers (Bolinger, 1972; Rett, 2008;




Figure 1: In sign language, modifiers are represented spatially and temporally. Here, two signers from PHOENIX-14T manually sign German "less clouds", and "very cloudy". Both of these signs have the same gloss representation: WOLKE (cloud in German). They are figuratively the same sign, but the duration, repetition, temporal pauses, and continuations determine the exact meaning. This information is lost during sign language translation and evaluation.

Ghesquière and Davidse, 2011) are based on linguistic theories of spoken languages and need to be adapted to signed languages, as prosody is represented in the visual modality (Wennerstrom, 2001). Semantic differences are signaled in the visual modality using spatial and temporal presentations such as iconicity, gesture duration, as well as temporal pauses (Wilbur et al., 2012). Such distinctive properties present challenges in SLG systems to generate presentations with better prosody.

Several SLG systems have been proposed in recent years motivated by their importance to the Deaf and Hard of Hearing (DHH) communities (Stoll et al., 2018; Zelinka and Kanis, 2020; Stoll et al., 2020; Saunders et al., 2021). Transformerbased models (Saunders et al., 2020b) have been shown to outperform other neural models (Stoll

^{*}The first three authors have equal contribution.

et al., 2020) in generating sign language from gloss annotations -a shortened approximation of spoken language that has mappings to signs. One of the key limitations of the state-of-the-art models is that the prosody of the sign videos generated by these models does not change with the semantics of the signs (Duarte et al., 2021). In this paper, we take a step toward the goal of modeling prosody in sign language generation by modeling intensification. We refer to intensification as the presence of intensity modifiers that quantify nouns, adjectives or adverbs in a sentence. The intensity modifiers can either be an amplifier (e.g., lot of rain) or a diminisher (e.g., little rain). Studies in the linguistics of signed languages show that intensity modifiers change the duration and tactile emphasis in the produced sign (Wilbur et al., 2012). Thus, intensification modeling can impact prosody of generated signs. However, this potential of intensification is not realized within current models because they depend on gloss representation. Intensity modifiers are often excluded in gloss representation because they are a sparse approximation of spoken language. As shown in Figure 1, the spatial and temporal properties of signs differ dramatically even when they map to the same gloss. State-ofthe-art models cannot be aware of this temporal and spatial manipulation by modifiers if they are not represented in the gloss training data.

Our initial analysis of the PHOENIX-14T (Camgoz et al., 2018), a German Sign Language dataset, reveals that 23% of the data has at least one adjective or adverb in the text transcript, but none in the gloss representation. Since adjectives and adverbs (e.g., little) often act as intensity modifiers, they are likely to be under-represented in the gloss as well. This observation motivates the need for explicit modeling of intensification in the gloss representation and modifying state-of-the-art models to incorporate this additional information. We hypothesize this to have an overall improvement in the models' performance both quantitatively in terms of automated metrics and qualitatively in terms of human evaluation. To this end, drawing on linguistics and cognitive science studies of sign language, we

- 1. introduce gloss enhancement strategies grounded in linguistics that respect the role of modifiers with various levels of intensity.
- present a supervised tagging model to improve a given gloss dataset with modifier intensity

levels using strategies we have identified.

- 3. make available an enhanced version of the PHOENIX-14T dataset where the glosses are tagged with intensity levels of modifiers.
- 4. incorporate modifier information into the Progressive Transformer (PT) model. We also propose a novel model that can dynamically select the generated poses with different gloss enhancement as input. We make our code and data publicly available.¹

2 Related Work

Prosody of Sign Language Prosodic information in sign language has been studied through the lenses of cognitive sciences and linguistics. Using brain images, Newman et al. (2010) show that prosodic signed information is processed by signers in much the same way as it is by hearing speakers. In (Sandler, 1999), the intertwined nature of prosody is observed in a multifaceted manner for semantics, neurological basis and syntactic understanding of sign languages. Nicodemus et al., (2009) note that prosodic markers play an important role as delimiting units during the production and perception of the signs. These works study the importance of prosodic markers during the producing and processing sign language by humans from a cognitive science perspective. In our work, we model intensification as a prosodic marker computationally.

In linguistics research, studies have focused on the relationship between prosody and syntax in sign language (Sandler, 2010), role of prosody in identifying breakpoints in discourse, and detection of salient events (Ormel and Crasborn, 2012). Sandler et al. (2020) suggest that pragmatic notions related to information structure are a part of prosody in sign language. Although there has been limited work that highlight the importance of intensity modifiers in sign language prosody (Wilbur et al., 2012), our work is the first data-driven empirical study that studies a large dataset, annotates, then quantifies and characterizes data-driven strategies for modeling intensification. Our work is the first that presents a Transformer-based model for intensification as a step toward modeling prosody.

Sign Language Generation Many works have looked at sign language processing, such as coref-

¹https://github.com/Merterm/ Modeling-Intensification-for-SLG

erence resolution (Yin et al., 2021b) or gloss augmentation for translating gloss into text (Moryossef et al., 2021). However, prosody is still understudied in the field of sign language generation and processing.

The primary aim of SLG is generating sign poses from texts. Earlier work has explored methods to generate animated avatars (Cox et al., 2002; Glauert et al., 2006; McDonald et al., 2015) from speech or text inputs, but were restricted by the rule-based systems and the modest size of sign pose libraries. More recently, with the introduction of larger corpora such as PHOENIX-14T (Camgoz et al., 2018), and advanced deep learning model architectures, generating more accurate and expressive human skeletal sequences from spoken language transcripts or annotated glosses has become possible (Stoll et al., 2018, 2020; Zelinka and Kanis, 2020; Saunders et al., 2020a,b, 2021) while also including facial expressions (Viegas et al., 2022). Yet, none of these works attempt at modeling intensification or any other indicator of prosody in hand gestures. Our work is the first that combines linguistic and cognitive findings and proposes a deep learning model that dynamically selects intensification strategies to generate skeletons with variations for different levels of intensifiers based on augmented glosses.

3 Intensification in Sign Language

Gloss annotations in the German Sign Language weather forecast corpus, PHOENIX-14T, are simple German words that often do not capture the subtleties of sign language. For example, "very cloudy" and "slightly cloudy" are both represented by a single gloss "WOLKE" (CLOUD). Our analysis shows that in 23 percent of the data, the gloss representation does not contain any adjectives or adverbs present in the text transcript. Since intensity modifiers are usually adjectives/adverbs that quantify intensity of other words, we expect them to be missing from the gloss representation as well. Hence, in order for the model to represent intensity modifiers in its latent space, it is necessary to include them in the training data.

3.1 Gloss Enhancement Strategies

In a data-driven manner, we analyze the best ways of representing intensity modifiers in gloss annotations based on linguistic theories, cognitive science and neuroscience perspectives of intensities in sign language. We discover that the choice of order for the additional gloss modifier tokens matter. Linguistic analysis of American Sign Language also shows the importance of this.

Wilbur et al. (2012) explain that depending on the degree of the adjective, there is a "sharp movement to a stop" in the final timing of the sign, which is coined as *end-marking*. They also show that the initial time interval of a sign also gets modified with a slight pause in the beginning and a faster continuation of the sign, which is termed as a *delayed*release. Also, there exists other datasets with different annotation schemes, one of which -Public DGS Corpus- uses a gloss annotation convention where the phonemes and synonyms that have different signs contain a number that is added as a suffix to the end of the gloss (Konrad et al., 2020). Finally, as described by (Nicodemus et al., 2014) during the end-marking and elongation phase, a sign might be reiterated to mark the intensification.

Inspired by these previous works in linguistics of signed languages and in analyzing the dataset with sign language researchers, we came up with four strategies to better represent intensity modifiers in glosses. We use these strategies in four alternative ways, as shown in Table 1 and are introduced below:

- End-Marking, where an additional token of <HIGH-INT> or <LOW-INT> is added *after* the intensity-modified gloss to represent the change in the final timing of the sign as shown in (Wilbur et al., 2012).
- **Delayed Release**, where the additional intensity modifier token of <HIGH-INT> or <LOW-INT> is added *before* the original gloss, as described in (Wilbur et al., 2012) to represent the delayed release in the initial timing of the sign.
- **Suffixation**, where an INT suffix is added at the end of the gloss with an additional numerical value (1 or 2) corresponding to the degree of intensification. This is analogous to the Public DGS Corpus annotation (Konrad et al., 2020).
- **Reiteration**, where we repeat the intensitymodified gloss token twice to capture this in the gloss representation as described by (Nicodemus et al., 2014).

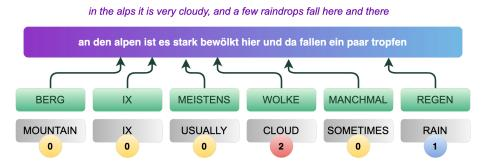


Figure 2: This figure shows an example annotation. German transcript text and gloss are provided as context along with their English translations. Each English gloss in the sentence are tagged with 0, 1, 2, corresponding to the degree of intensification.

Approach	Example
Text	very cloudy
Original Gloss	WOLKE (cloud)
Suffi.	WOLKE-INT2
End-mark.	WOLKE <int2></int2>
Delayrel.	<int2> WOLKE</int2>
Suffixreiter.	WOLKE-INT2 WOLKE-INT2

Table 1: Gloss Enhancement examples.

3.2 Data Annotation

We start by selecting a subset of the publicly available PHOENIX-14T dataset (Camgoz et al., 2018) for the annotations of intensity modification.

Data Sampling. Initial analysis demonstrates that gloss annotations tend to ignore the adjectives/adverbs, which are signals of intensity modification. We hypothesize that for samples where the number of adjectives/adverbs is zero in gloss annotations but more than zero in texts, the intensity information is more likely to be missed. We use Spacy (Honnibal and Montani, 2017) part-ofspeech (POS) tagger to tag the text and gloss pairs, then utilize the hypothesis mentioned above to filter the data. In the end, we acquire 1557 samples in the train set, 132 samples in the development set, and 157 samples in the test set. Afterwards, the gloss sequences are split into individual gloss tokens. These gloss tokens are paired with the full text transcripts, which yields a total of 12.8K gloss token to sentence pairs - 10.8K from the 1557 instances in train, 1K from the 132 instances in dev and 1K from the 157 instances test set.

Annotation Protocol. For each of the gloss token to sentence pair, we ask at least one annotator to assign labels to the gloss token from the following categories: (i) 2 as "high intensity" if there is an intensity modifier such as "high" in the text surrounding the gloss; (ii) 1 as "low intensity" if the intensifier in the text marks a low degree intensity; or (iii) 0 if there is no corresponding modifiers in the text transcripts.² Figure 2 shows an example of the annotation.

Annotator Agreement. Three expert annotators were recruited according to the rules and regulations of our institution's human-subject board. To assess the inter-annotator agreement, we randomly sampled 700 token-sentence pairs and asked all three annotators to annotate. The resulting Fleiss' Kappa (Fleiss, 1974) coefficient is 69.2, which suggests a substantial agreement among the annotators.

3.3 Full Corpus Intensity Enhancement

Utilizing the annotated pairs, we train a battery of classifiers to automatically predict the gloss labels for the remaining data points. Having an automated classifier saves us resources that would otherwise be needed to tag the whole dataset.

Classifiers. We frame the task as a text pair classification problem. Given the original text transcript and a gloss token, the goal is to predict a label from: 0 (no intensity modification), 1 (low degree intensity) and 2 (high degree intensity). We experimented with multiple classification baselines, including fastText (Joulin et al., 2017), Bidirectional LSTM and two versions of fine-tuned BERT (Devlin et al., 2019) models – German BERT (G-BERT) and multilingual BERT (M-BERT). All models are trained on the manually annotated 10.8K training pairs and results are reported on the 1K test subset.

²We translated the German transcriptions and glosses into English using the Google Translate API https://cloud.google.com/translate

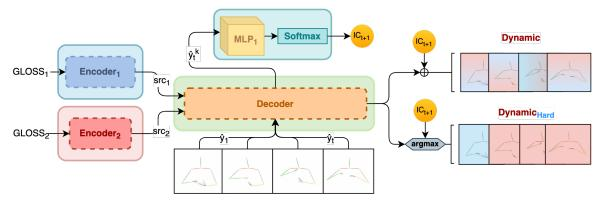


Figure 3: This figure shows the architecture of the Dynamic Selection model. The overall architecture is similar to the Progressive Transformer, except having two Encoders to select between two different types of strategies. MLP layer is the decisive step on selecting the strategy from the encoders. Dynamic model uses a weighted mixture of the decoder outputs (represented with a gradient of blue and red). Dynamic_{hard} uses an argmax to pick a source.

Table 2 shows the experiments with different classifiers. Fine-tuned transformers G-BERT and M-BERT outperform others by a large margin. The performance improvement of M-BERT compared to G-BERT is statistically significant according to a permutation test.

Error Analysis of Gloss Enhancement We manually categorize 100 errors made by our best classifier, M-BERT. The key observations are: i) 30% of the errors are due to ambiguity that annotators may have for hard cases. E.g., "The wind blows weakly to moderately" can be annotated as either low-intensity (weakly) or no-intensity (moderately). ii) aligning gloss tokens with text can be difficult (24%). For example, in "partial snow or freezing rain", the classifier may consider "partial" to be aligned with rain, assigning it the label of "low-intensity" (should be "no-intensity"). Further, presence of negation (e.g., "not much rain") and multiple occurrences of the same word (e.g., "in the Bergland, it snows partly, on the alps it snows for a long time.") can make alignment a difficult task for the classifier, and iii) 12% of the errors can be attributed to noise in original PHOENIX-14T data. E.g., the gloss representation can contain tokens

Model	Features	Prec.	Recall	F1
FastText	embed	60.5	62.0	61.0
BiLSTM	embed	62.1	66.6	64.1
G-BERT	-	74.3	74.2	74.2
M-BERT	-	74.2	76.4	75.3

Table 2: GLOSS intensifier classification results. Embeddings for FastText and BiLSTM are learned during training.

that are not related to the transcript. We could not assign a specific category to 34% of the errors.

Enhancement. We tag all the remaining glosses with the best-performing classifier, M-BERT, in the original PHOENIX-14T dataset. We end up with four versions of enhanced gloss sequences by incorporating the aforementioned strategies in section §3, namely *Suffixation, End-marking, Delayed Release* and *Suffixation with Reiteration*.

4 Model

In this section, we first introduce a baseline model that has been widely adopted for the sign language generation task (section §4.1). To better model the signer's dynamic intensification choices during sign production, we further propose a dynamic selection model (Figure 3) that makes use of inputs with different intensity modification strategies.

4.1 Progressive Transformer Baseline

The main goal of the sign language generation model is to transform a gloss or text sequence into skeletal pose coordinates per each frame of the signing video. Formally, given a gloss sequence $X = [x_1, ...x_N]$, a sign language generation model aims to learn the conditional probability p = (Y|X) where Y represents the corresponding skeletal pose coordinate sequence $Y = [y_1, ...y_T]$. We use the Progressive Transformer (PT) (Saunders et al., 2020b) model as our baseline. The model employs an encoder-decoder architecture to generate a sign language sequence $\hat{Y} = [\hat{y}_1, ..., \hat{y}_T]$ in an auto-regressive manner. The encoder is composed of L transformer layers, each with one Multi-Head Attention (MHA) and a feed-forward layer. The computed representation of the source sequence is fed into a modified transformer decoder, which employs a counter-based decoding mechanism to guide the generation of continuous joint sequences $\hat{y}_{1:T}$ and to decide the end of the generated sequence. This strategy can be formulated as:

$$[\hat{y}_{t+1}, \hat{c}_{t+1}] = PT(\hat{y}_t | \hat{y}_{1:t-1}, x_{1:N})$$
(1)

where \hat{y}_{t+1} and \hat{c}_{t+1} are the generated joint sequence and the counter value for the generated frame t + 1. The model is trained using the mean square error (MSE) loss between the generated sequence $\hat{y}_{1:T}$ and the ground truth $y_{1:T}$:

$$L_{MSE} = \frac{1}{T} \sum_{i=1}^{T} (y_i - \hat{y}_i)^2$$
(2)

It is worth noting that, as stated by (Huang et al., 2021), the proposed decoding mechanism provides weak supervisions with the initial ground-truth frame and guided counter sequences during the inference time.

4.2 Dynamic Selection Generator

The PT baseline can generate sign poses from a single source of gloss end-to-end. However, in different scenarios, the signers may employ diverse intensification strategies to present meanings for the same gloss word (i.e. they may use a gesture with a delayed-release to represent "heavy thunderstorm" and later employ an end-marking to strengthen the intensity of another sign). To model this, we propose a new structure on top of the PT baseline. Given a text sequence, we mix ksources of glosses with different information goals and generate signed languages that dynamically pick the source gloss. In general, we can have multiple encoders, $Encoder_{1...k}$, to encode the glosses separately and obtain the representations $src_{1...k}$. We utilize a single decoder to decode the output representation k times from k sources of encoders, each with a different encoded input representation:

$$src_k = Encoder(x_{1:N}^k)$$
 (3)

$$\hat{y}_{t+1}^k = Decoder(\hat{y}_t^k | \hat{y}_{1:t-1}^k, src_k)$$
 (4)

We employ a multi-layer perceptron (MLP) followed by a softmax activation function to generate selection probability distributions of each source for individual frames, which we call as *importance coefficients*, IC_{t+1} , that are conditioned on the decoded representations $\{\hat{y}_{t+1}^k\}$:

$$IC_{t+1} = \{\alpha_{t+1}^1, \dots, \alpha_{t+1}^k\} = IC(\{\hat{y}_{t+1}^k\})$$
 (5)

This strategy is different from (Saunders et al., 2021) where our decoded representation y_{t+1}^k aims at generating source-dependent sequences, while (Saunders et al., 2021) applies the self-attention on the decoded sequences only. We have two variants while generating the weighted output: Dynamic and Dynamic_{hard}. The final dynamic output is a weighted mixture of the two candidate sequences:

$$\hat{y}_{t+1} = \sum_{i=1}^{K} \alpha_{t+1}^k \hat{y}_{t+1}^k \tag{6}$$

In this specific model we set the k to be 2. For the Dynamic_{hard} variant of the model which picks the most plausible view at each frame as $\hat{y}_{t+1} = \hat{y}_{t+1}^k$ where $k = \arg \max_i \{\alpha_{t+1}^i\}$.

5 Evaluations and Results

Evaluation of sign language generation is challenging due to the lack of an automatic metric to assess the quality of generated signs. The standard practice (Saunders et al., 2020b) is to translate the poses back to the text domain and compare with ground truth text. This is called back-translation. Such automatic evaluation however, cannot accurately capture the quality of the generated signs (Yin et al., 2021b). Thus, to complement our automatic evaluation, we ask sign language experts to evaluate the generated signs. Lastly, we perform a qualitative analysis of the back translated text to i) confirm increased presence of intensity modifiers, ii) identify limitations of our models, and iii) pitfalls of existing metrics.

5.1 Automatic Evaluation

Splits and Metrics. Prior analysis on a subset of the PHOENIX-14T's dev set unveils the imbalanced distribution of data regarding the intensity modification phenomena. Thus, results on the original data split could not faithfully evaluate the model's capability to generate intensificationspecific sentences. To this end, we develop a new data split – we collect data points which have at least one gloss labeled as either low or high intensity to construct the "with intensification" subset, and leave the remaining in a "without intensification" group. We report the BLEU-1, BLEU-4 (Papineni et al., 2002), ROUGE (Lin, 2004) on the back translated texts. We retrain the Sign Language Transformer (Camgoz et al., 2020) (SLT) to translate the sign skeletal sequences back into German

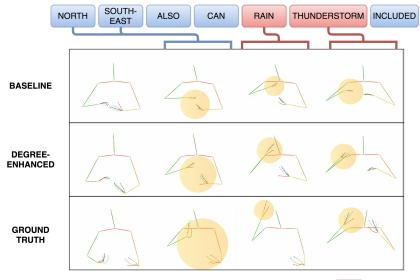
	DEV SET											
	with intensification (248)				without intensification (271)				full			
	B ₁	B_4	RG	BS	B_1	\mathbf{B}_4	RG	BS	B_1	\mathbf{B}_4	RG	BS
Baseline	25.07	6.24	22.61	72.20	35.46	17.98	36.84	77.46	29.92	11.90	30.05	74.95
Suffix.	25.72	6.71	24.03**	72.61	37.73**	19.35**	38.92**	77.88	31.32*	12.81	31.81**	75.36
Delayrel.	27.03**	6.67	24.31**	72.97	37.75**	18.39	38.55**	77.84	32.03**	12.35	31.74**	75.51
End-mark.	27.32**	7.29	24.46^{**}	72.52	36.48	18.08	37.26	77.42	31.59*	12.51	31.15	75.08
Suffreiter.	26.23*	6.74	24.78**	72.78	35.98	17.97	37.92	77.74	30.77	12.20	31.64*	75.37
Dynamic	25.88	6.52	23.82*	72.54	35.65	17.80	37.59	77.86	30.44	11.99	31.01	75.32
Dynamichard	26.01	6.36	24.98**	73.06	36.35	18.25	38.75**	77.87	30.83	12.20	32.17**	75.57
					TEST	SET						
	with in	ntensi	fication (3	314)	without	ut intensi	fication (3	328)		fu	ıll	
	B ₁	B_4	RG	BS	B_1	\mathbf{B}_4	RG	BS	B_1	\mathbf{B}_4	RG	BS
Baseline	25.28	5.92	21.98	72.02	35.17	17.40	35.97	76.85	29.86	11.51	29.13	74.49
Suffix.	26.31	6.54	24.56**	73.10	33.70	17.14	34.60	76.87	29.73	11.71	29.69	75.03
Delayrel.	19.33	3.43	16.29	69.56	36.07	17.53	36.49	77.31	27.08	10.27	26.61	73.52
End-mark.	23.98	6.67	22.38	72.09	34.94	17.28	35.27	76.60	29.05	11.73	28.96	74.39
Suffreiter.	25.04	6.24	23.41*	73.13	34.85	17.63	36.43	77.65	29.58	11.74	30.06	75.44
Dynamic	26.06	6.79	23.89**	72.76	35.42	17.21	36.53	77.42	30.39	11.79	30.34	75.13
Dynamichard	26.51*	6.95	24.68**	73.11	33.63	16.97	34.87	77.17	29.81	11.81	29.90	75.18

Table 3: Gloss to pose (G2P) model performances with different enhanced gloss as input. The original dev/test instances are split based on whether it contains tagged gloss generated by our best tagger in section §3.3. B_1 , B_4 , RG and BS refer to BLEU-1, BLEU-4, ROUGE and BERTScore respectively. The marks * and ** denote that the results are significant comparing to baseline with the significance level p < 0.1 and p < 0.05 respectively. Best performances are shown in bold typeface.

texts. For the more fine-grained settings of *intensi-fication*-focused evaluation, we additionally report the BertScore (Zhang* et al., 2020), an automatic metric for text generation that correlates better with human judgements, to measure the semantic similarities. We report statistical significance with bootstrap resampling on both 90% and 95% confidence levels (Efron and Tibshirani, 1993; Koehn, 2004).

Result. We train a baseline PT model on the original dataset and compare it to others which are trained on the enhanced data. We observe that, as shown in *full* columns of Table 3, the enhanced glosses improve the quality of skeleton generation on the original split of dataset. We can see that our proposed intensification enhancement techniques obtain an average of 0.6 improvement on BLEU-4 score over the dev set, with significant improvement of more than 1.6 on ROUGE. We do not observe a significant difference in the test set evaluations. Our proposed models obtain the highest ROUGE score, with negligible drop of BLEU scores comparing to models based on single source of gloss on dev set. fication" splits, we first observe that there exists a considerable score difference across all three metrics between the two groups. We hypothesize that current sign language generation models are biased towards reconstructing sentences without any intensification modifiers and lack the capability to represent the intensity modification. Over the "with intensification" subset, most enhanced data obtain significant improvements on BLEU-1 and ROGUE score. Meanwhile, Suffixation results in stable performance gain over the "without intensification" subset. This demonstrates the model's capability to distinguish between different intensified texts, such that the difference between rain and shower signs can be obtained while the provided glosses remain the same. The harnessing of repetitions on top of Suffixation glosses bring in minor improvements on "with intensification" dev cases, and major gains are attributed to the "without intensification" test cases. In the end, our proposed Dynamic model obtains the highest test set performance, where the gains are mainly attributed to the improvements over the "with intensification" subgroup.

Regarding the new "with" and "without intensi-



in the north and later also in the south-east there are sometimes heavy showers and thunderstorms

Figure 4: This figure illustrates the comparison between baseline and the intensification-enhanced model. Gloss annotations are linked to their corresponding frames. Here, ground truth skeleton uses wider movements due to the "heavy" modifier, and the intensification-enhanced outputs replicate the phenomena better than baseline.

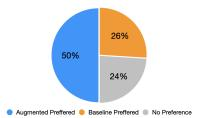


Figure 5: Human evaluation results for the generated skeletons.

5.2 Human Evaluation

We carry out a comparative human evaluation over 50 skeleton videos generated by both the baseline and our best performing model for human annotations. For each paired video, we ask deaf sign language users to identify the video that they found to be better than the other. They are specifically instructed to observe the following qualities and make their decisions: naturalness of the hand movements, alignment of the hand movements (excluding finger movements) with the ground truth, representation of intensity by the hand movements, and overall understandability.

As shown in Figure 5, outputs generated by our model trained on the enhanced glosses were preferred by signers (50% for our model vs. 26% for baseline). This difference is statistically different from chance as shown from a chi-squared test with p = .00017. This further suggests that a qualitative improvement using our enhancement strategies is evident. Aspects that are not fully captured by the metric-based evaluations are more clear in the human evaluations which show that incorporating intensity into the model is crucial. Enhanced glosses can generate more natural videos that depict the intensity of the signs. It should be noted that the solution to the problem at hand needs further improvement as suggested by the considerable number of "no preference" votes.

5.3 Backtranslation Analysis

We hypothesize that due to enhanced glosses, there should be more intensity modifiers in the back translated text. To verify this, we compare the numbers of adjectives/adverbs in back translated text as an approximation of counting intensity modifiers. We observe that more adjectives/adverbs which appear in the original transcript are being generated in the "with intensification" partition by our model (an average of 0.79 per sentence compared to 0.75 of the baseline). As expected, we see less of a difference in the "without intensification" partition (0.87 compared to 0.86). This suggests our model is better at producing adjectives/adverbs that may act as intensity modifiers.

To better understand our model's behavior, we manually inspect 100 instances randomly drawn from the "with intensification" cases for a qualitative analysis. We compare the back translated texts

	Examples (Translated from German)	B ₁	B ₄	RG	BS
Better capt	ture of intensity modifiers			•	
G. Truth	The wind usually blows weakly from different directions.	-	-	-	-
Baseline	The wind blows weak to moderate	47.8	0	55.7	81.9
Enhanced	The wind usually blows weakly from different directions.	100	100	100	100
Model hall	ucinations				
G. Truth	The wind blows weak to moderate at the sea also fresh	-	-	-	-
Baseline	On the Alps and in the south, the wind blows weak to moderate	50	0	46.2	81.7
Enhanced	The wind blows in the south weak otherwise weak to moderately	36.8	0	50.1	81.9
	sometimes fresh to strong gusty from south to West				
Metrics fai	lure				
G. Truth	Tonight there are still a few thunderstorms possible in the south, otherwise	-	-	-	-
	rain only falls here and there, in places fog forms				
Baseline	Tonight, especially in the south and east there are rain or snow or freezing rain	37.9	15.4	39.6	75.4
Enhanced	Tonight, especially in the south and east here and there a few drops or flakes	32	0	36.9	75.6

Table 4: Examples of qualitative analysis over 100 back translated texts from the videos generated by baseline and our intensification enhanced model. **Bold** texts refer to the intensity modifiers that are missing in the gloss, **blue highlight** marks good generations and **red highlight** marks the errors. Our model can better retain the intensity information than the baseline. Meanwhile, as shown in the third example, n-grams based metrics may fail to reward the better intensity modifier representation.

generated by the baseline and *Dynamichard*. We evaluate the presence and correctness of modifiers instead of the overall quality of the back translated text. The key observations are: i) in 30% of the cases, back translated text generated by our model has better representation of intensity modifiers compared to baseline, ii) in 3% of the cases, our model hallucinates and over-generates intensity modifiers, and iii) in 23% of the cases, at least two of the four automatic metrics did not reward *Dynamichard* for having better intensification. Table 4 shows examples of these observations.

6 Discussion and Conclusion

One limitation of our study is the lack of spatial and temporal context in the automatic back-translation evaluation. The lack of a proper evaluation metric is a problem that needs to be addressed by an orchestrated effort from different fields surrounding the sign language research community. The necessity of more research in related fields is further highlighted by the fact that there are very few publicly available resources for sign language with glosses, limiting our choice and scope of datasets to the PHOENIX-14T dataset. Some corpora exists for American Sign Language such as How2sign (Duarte et al., 2021), but without glosses, it renders certain sign language processing infeasible. Another limitation is the cumulative error propagation that dissipates through the intensity classifier, progressive transformer and back-translation, amplifying the total error. There is no dataset or method to do individual error analyses for each

part of this pipeline. Thus, our error analyses were conducted in an incremental fashion as the errors in later stages of the pipeline depend on earlier errors.

Despite these limitations, we show that the strategies of intensification, grounded in the linguistics of signed languages, contribute to the improvement of end-to-end sign language generation systems. This modeling effort is supported by our metricbased and human evaluation results. For future work, we plan to further analyze the effects of these strategies on the perception of sign language understanding. We also plan to expand on the intensity modifier paradigm to further research in modeling prosody in sign language.

Acknowledgement

This project was partly supported by the University of Pittsburgh Momentum fund for research towards reducing language obstacles that Deaf students face when developing scientific competencies. We also acknowledge the Center for Research Computing at the University of Pittsburgh for providing part of the required computational resources. The author affiliated with Gallaudet University was partly supported by NSF Award IIS-2118742. We would also like to thank Sarah Miller and Carly Leannah for their contributions for the human evaluation annotations.

Ethical Considerations

Our work advocates for the need for more thoughtfulness of linguistic phenomena during the generation of sign videos. All models and analyses are built on a publicly available benchmarking dataset. We acknowledge that some modules of our model depend on pre-trained models such as word embeddings. These models are known to reproduce and even magnify societal bias present in their original training data (Li et al., 2021).

References

- Dwight Bolinger. 1972. *Degree Words*. De Gruyter Mouton.
- Diane Brentari, Joshua Falk, Anastasia Giannakidou, Annika Herrmann, Elisabeth Volk, and Markus Steinbach. 2018. Production and comprehension of prosodic markers in sign language imperatives. *Frontiers in Psychology*, 9:770.
- Necati Cihan Camgoz, Simon Hadfield, Oscar Koller, Hermann Ney, and Richard Bowden. 2018. Neural sign language translation. In 2018 IEEE/CVF Conference on Computer Vision and Pattern Recognition, pages 7784–7793.
- Necati Cihan Camgoz, Oscar Koller, Simon Hadfield, and Richard Bowden. 2020. Sign language transformers: Joint end-to-end sign language recognition and translation. In *Proceedings of the IEEE/CVF conference on computer vision and pattern recognition*, pages 10023–10033.
- Stephen Cox, Michael Lincoln, Judy Tryggvason, Melanie Nakisa, Mark Wells, Marcus Tutt, and Sanja Abbott. 2002. Tessa, a system to aid communication with deaf people. Assets '02, page 205–212, New York, NY, USA. Association for Computing Machinery.
- Jacob Devlin, Ming-Wei Chang, Kenton Lee, and Kristina Toutanova. 2019. BERT: Pre-training of deep bidirectional transformers for language understanding. In Proceedings of the 2019 Conference of the North American Chapter of the Association for Computational Linguistics: Human Language Technologies, Volume 1 (Long and Short Papers), pages 4171–4186, Minneapolis, Minnesota. Association for Computational Linguistics.
- Amanda Duarte, Shruti Palaskar, Lucas Ventura, Deepti Ghadiyaram, Kenneth DeHaan, Florian Metze, Jordi Torres, and Xavier Giro i Nieto. 2021. How2sign: A large-scale multimodal dataset for continuous american sign language.
- Bradley Efron and Robert J. Tibshirani. 1993. An Introduction to the Bootstrap. Number 57 in Monographs on Statistics and Applied Probability. Chapman & Hall/CRC, Boca Raton, Florida, USA.
- Karen Emmorey. 2001. Language, Cognition, and the Brain Insights From Sign Language Research. Psycology Press.

- Joseph L. Fleiss. 1974. Statistical methods for rates and proportions.
- Lobke Ghesquière and Kristin Davidse. 2011. The development of intensification scales in nounintensifying uses of adjectives: sources, paths and mechanisms of change. *English Language and Linguistics*, 15(2):251–277.
- John R. W. Glauert, Ralph Elliott, Stephen J. Cox, Judy Tryggvason, and Mary Christine Anne Sheard. 2006. Vanessa - a system for communication between deaf and hearing people. *Technology and Disability*, 18:207–216.
- Xavier Glorot and Yoshua Bengio. 2010. Understanding the difficulty of training deep feedforward neural networks. In *Proceedings of the Thirteenth International Conference on Artificial Intelligence and Statistics*, volume 9 of *Proceedings of Machine Learning Research*, pages 249–256. PMLR.
- Matthew Honnibal and Ines Montani. 2017. spaCy 2: Natural language understanding with Bloom embeddings, convolutional neural networks and incremental parsing. To appear.
- Wencan Huang, Wenwen Pan, Zhou Zhao, and Qi Tian. 2021. Towards Fast and High-Quality Sign Language Production, page 3172–3181. Association for Computing Machinery.
- Armand Joulin, Edouard Grave, Piotr Bojanowski, and Tomas Mikolov. 2017. Bag of tricks for efficient text classification. In *Proceedings of the 15th Conference of the European Chapter of the Association for Computational Linguistics: Volume 2, Short Papers*, pages 427–431. Association for Computational Linguistics.
- Diederik P Kingma and Jimmy Ba. 2015. Adam: a method for stochastic optimization. In *3rd International Conference on Learning Representations*.
- Philipp Koehn. 2004. Statistical significance tests for machine translation evaluation. In Proceedings of the 2004 Conference on Empirical Methods in Natural Language Processing, pages 388–395. Association for Computational Linguistics.
- Reiner Konrad, Thomas Hanke, Gabriele Langer, Susanne König, Lutz König, Rie Nishio, and Anja Regen. 2020. Public DGS Corpus: Annotation Conventions / Öffentliches DGS-Korpus: Annotationskonventionen.
- Luoqiu Li, Xiang Chen, Hongbin Ye, Zhen Bi, Shumin Deng, Ningyu Zhang, and Huajun Chen. 2021. On robustness and bias analysis of bert-based relation extraction. In *Knowledge Graph and Semantic Computing: Knowledge Graph Empowers New Infrastructure Construction*, pages 43–59. Springer Singapore.

- Chin-Yew Lin. 2004. ROUGE: A package for automatic evaluation of summaries. In *Text Summarization Branches Out*, pages 74–81. Association for Computational Linguistics.
- John C. McDonald, Rosalee J. Wolfe, Jerry Schnepp, Julie A. Hochgesang, Diana Gorman Jamrozik, Marie Stumbo, Larwan Berke, Melissa Bialek, and Farah Thomas. 2015. An automated technique for real-time production of lifelike animations of american sign language. Universal Access in the Information Society, 15:551–566.
- Amit Moryossef, Kayo Yin, Graham Neubig, and Yoav Goldberg. 2021. Data augmentation for sign language gloss translation. In Proceedings of the 1st International Workshop on Automatic Translation for Signed and Spoken Languages (AT4SSL), pages 1– 11, Virtual. Association for Machine Translation in the Americas.
- Aaron J. Newman, Ted Supalla, Peter C. Hauser, Elissa L. Newport, and Daphne Bavelier. 2010. Prosodic and narrative processing in american sign language: An fmri study. *NeuroImage*, 52(2):669– 676.
- Brenda Nicodemus. 2009. Prosodic markers and utterance boundaries in American sign language interpretation. Gallaudet University Press.
- Brenda Nicodemus, Laurie Swabey, and Christopher Moreland. 2014. *The Translation amp; Interpreting*, 6(1):1–22.
- Ellen Onno Ormel and Ellen Onno Crasborn. 2012.
 Prosodic correlates of sentences in signed languages:
 A literature review and suggestions for new types of studies. *Sign Language Studies*, 12:279 315.
- Kishore Papineni, Salim Roukos, Todd Ward, and Wei-Jing Zhu. 2002. Bleu: A method for automatic evaluation of machine translation. In *Proceedings of the* 40th Annual Meeting on Association for Computational Linguistics, ACL '02, page 311–318, USA. Association for Computational Linguistics.
- Adam Paszke, Sam Gross, Francisco Massa, Adam Lerer, James Bradbury, Gregory Chanan, Trevor Killeen, Zeming Lin, Natalia Gimelshein, Luca Antiga, et al. 2019. Pytorch: An imperative style, high-performance deep learning library. In Advances in Neural Information Processing Systems, pages 8024–8035.
- J. Rett. 2008. Degree modification in natural language.
- Wendy Sandler. 1999. Prosody in two natural language modalities *. *Language and Speech*, 42(2-3):127–142.
- Wendy Sandler. 2010. Prosody and syntax in sign languages. Transactions of the Philological Society. Philological Society, 108 3:298–328.

- Wendy Sandler, Diane C. Lillo-Martin, Svetlana Dachkovsky, and Ronice Müller de Quadros. 2020. Sign language prosody. *The Oxford Handbook of Language Prosody*.
- Ben Saunders, Necati Cihan Camgöz, and R. Bowden. 2020a. Adversarial training for multi-channel sign language production. ArXiv, abs/2008.12405.
- Ben Saunders, Necati Cihan Camgoz, and Richard Bowden. 2020b. Progressive transformers for endto-end sign language production. In *European Conference on Computer Vision*, pages 687–705. Springer.
- Ben Saunders, Necati Cihan Camgoz, and Richard Bowden. 2021. Mixed signals: Sign language production via a mixture of motion primitives. In Proceedings of the IEEE/CVF International Conference on Computer Vision (ICCV), pages 1919–1929.
- Stephanie Stoll, Necati Camgoz, Simon Hadfield, and Richard Bowden. 2020. Text2sign: Towards sign language production using neural machine translation and generative adversarial networks. *International Journal of Computer Vision*.
- Stephanie Stoll, Necati Cihan Camgöz, Simon Hadfield, and Richard Bowden. 2018. Sign language production using neural machine translation and generative adversarial networks. In 29th British Machine Vision Conference (BMVC 2018).
- Carla Viegas, Mert İnan, Lorna Quandt, and Malihe Alikhani. 2022. Including facial expressions in contextual embeddings for sign language generation.
- Ann Wennerstrom. 2001. The music of everyday speech: Prosody and discourse analysis. Oxford University Press.
- Ronnie B. Wilbur, Evie Malaia, and Robin A. Shay. 2012. Degree modification and intensification in american sign language adjectives. In *Logic, Language and Meaning*, pages 92–101, Berlin, Heidelberg. Springer Berlin Heidelberg.
- Kayo Yin, Kenneth DeHaan, and Malihe Alikhani. 2021a. Signed coreference resolution. In Proceedings of the 2021 Conference on Empirical Methods in Natural Language Processing, pages 4950–4961, Online and Punta Cana, Dominican Republic. Association for Computational Linguistics.
- Kayo Yin, Amit Moryossef, Julie Hochgesang, Yoav Goldberg, and Malihe Alikhani. 2021b. Including signed languages in natural language processing. In Proceedings of the 59th Annual Meeting of the Association for Computational Linguistics and the 11th International Joint Conference on Natural Language Processing (Volume 1: Long Papers), pages 7347–7360, Online. Association for Computational Linguistics.

- Jan Zelinka and Jakub Kanis. 2020. Neural sign language synthesis: Words are our glosses. In 2020 IEEE Winter Conference on Applications of Computer Vision (WACV), pages 3384–3392.
- Tianyi Zhang*, Varsha Kishore*, Felix Wu*, Kilian Q. Weinberger, and Yoav Artzi. 2020. Bertscore: Evaluating text generation with bert. In *International Conference on Learning Representations*.

A Error Analysis of Gloss Enhancement

We manually categorized 100 errors made by our best classifier, M-BERT. The key observations are: i) 30% of the errors are due to ambiguity that annotators may have for hard cases. E.g., "The wind blows weakly to moderately" can be annotated as either low-intensity (weakly) or no-intensity (moderately). ii) aligning gloss tokens with text can be difficult (24%). For example, in "partial snow or freezing rain", the classifier may consider "partial" to be aligned with rain, assigning it label of "low-intensity" (should be "no-intensity"). Further, presence of negation (e.g., "not much rain") and multiple occurrences of same word (e.g., "in the Bergland, it snows partly, on the alps it snows for a long time.") can make alignment a difficult task for the classifier, and iii) 12% of the errors can be attributed to noise in original PHOENIX data. E.g., the gloss representation can contain tokens that are not related to the transcript. We could not assign a specific category to 34% of the errors.

B Gloss Classifier Implementation

SVM Baselines To construct the features for our text pair classification, we first concatenate the gloss token with the german text. Then we use term frequency-inverse document frequency (tf-idf) vectorizer to generate word and character n-gram vectors. These vectors are then used to train linear SVM classifiers. We use scikit-learn ³ implementation with default parameters for training. The SVM models primarily serve as baselines. The SVM results are shown in Table 5.

Model	Features	Prec.	Recall	F1
SVM	W[2-5]	70.0	45.6	50.4
SVM	C[2-5]	63.8	54.0	57.2

Table 5: GLOSS intensifier classification results forSVMs. W and C represent word and character.

FastText In our implementation, we use two separate embedding layers. One for the text and one for the gloss token. The embeddings for the text is averaged using pooling and then concatenated with the embedding of gloss token. This concatenated vector is then passed through a linear layer and sigmoid function to generate the predictions. We

³https://scikit-learn.org/stable/ modules/generated/sklearn.svm.LinearSVC. html

use embedding size of 100 and train for 10 epochs. We cross-entropy loss and ADAM optimizer with default learning rate. We use PyTorch ⁴ for our implementation.

Bidirectional LSTM Similar to FastText, we have two separate embedding layers of size 100 for the text and the gloss token. the difference is that the output of text embedding layers are passed through a 2-layer bidirectional LSTM with hidden size of 300, dropout of 0.3. The output of the LSTM layers are then concatenated with the output of gloss embedding layer. The concatenated output is then passed through ReLU activation function and then passed through a linear layer. Similar to FastText, we train for 10 epochs, use cross-entropy loss and ADAM optimizer with default learning rate. PyTorch is used for implementation.

Fine-Tuned Transformers For our task. we fine-tune bert-base-multilingual (M-BERT) and german-bert-base-uncased (G-BERT) ⁵. M-BERT is pretrained on Wikipedia text from 104 languages (including German). G-BERT is pretrained on Wikipedia dump, EU Bookshop corpus, Open Subtitles, CommonCrawl, ParaCrawl and News Crawl. The architecture of both models consists of 12 transformer blocks, hidden size of 768 and 12 self-attention heads. Since our task is classifying a pairs of texts, we fine-tune the models for sentence-pair classification. We use PyTorch implementation by HuggingFace ⁶ for the fine-tuning. We fine-tune for 5 epochs with learning rate of 5e-05.

Computational resources and running time Given our training data is small, the SVM baselines are very fast to train. They take less than 5 minutes to train. With an NVIDIA 2070 RTX GPU, the fastText and BiLSTM models take less than 10 minutes each. Fine-tuning each pre-trained BERT model with the same GPU but fewer epochs (5) take less than 10 minutes.

C Dataset Statistics

We use the publicly available benchmark, PHOENIX14T (Camgoz et al., 2018) dataset. This dataset comprises a collection of weather forecast videos in German Sign Language (DGS), segmented into sentences and accompanied by Ger-

⁴https://pytorch.org/

man transcripts from the news anchor and signgloss annotations. It contains videos of 9 different signers with 1066 different sign glosses and 2887 different German words. The video resolution is 210 by 260 pixels per frame and 30 frames per second. The dataset is partitioned into training, validation, and test set with 7,096, 519, and 642 sentences, respectively.

D Transformer (Re-)Implementation

We implemented Progressive Transformers models for sign language generation task (§4.1) based on the code ⁷ released by (Saunders et al., 2020b). We used the hyper-parameters from (Saunders et al., 2020b) and aimed at reproducing their reported results. To the best of our knowledge, albeit still slightly below on ROUGE-L F1 scores, our reported results on the baseline model are the nearest to the high value reported in the original paper, which does not have any checkpoint releasing. Both encoder and decoder are built with 2 layers, 4 heads and embedding size of 512. We apply Gaussian noise with a noise rate of 5, as proposed by Saunders et al. (2020b). All parts of the network are trained with Xavier initialisation (Glorot and Bengio, 2010), Adam optimization (Kingma and Ba, 2015) with default parameters and a learning rate of 1e-3. The model takes 5 hours to train on 1 NVIDIA GeForce 1080Ti GPU. For our proposed Dynamic Selection model, to control the model size and make it a fair comparison, we halve the encoder and decoder's embedding size to 256. The Multi-Layer Percetron (MLP) model is composed of two linear layers with dimension of 256 and a ReLU activation. The model takes 8 hours to train on 1 NVIDIA GeForce 1080Ti GPU. We implemented the back-translation model on top of the original SLT code (Camgoz et al., 2020). The transformer models are built with 1 layer, 2 head and embedding size of 128. The feature size is changed to 150, which is the sequence length of generated skeleton joints sequence. The recognition loss weight and translation loss weight are set to 5 and 1 respectively. The model takes around 1 hour for training and evaluation. All models introduced above are implemented with Pytorch (Paszke et al., 2019).

⁵https://huggingface.co/dbmdz/ bert-base-german-uncased

⁶https://github.com/huggingface/transformers

⁷https://github.com/BenSaunders27/ ProgressiveTransformersSLP

Model	Model Parameter
PT model	
Baseline	15.3M
Suffix.	15.4M
Delayrel.	15.4M
End-mark.	15.4M
Suffreiter.	15.5M
Dynamic me	odel
Soft	6.2 M
Hard	6.2 M

Table 6: Models Parameter Comparison.

E Parameter Comparison and Dynamic Model Experiment

The total parameter number of each model is presented in Table 6. For PT-based model, the parameter differs due to the varied size of the vocabulary sizes. Regarding the dynamic model, our early experiments show that duplicating the encoder and keeping other parameters fixed lead to worse results than the baseline model with a single encoder. This could be attributed to the limited size of our training data. We carefully tune the parameters, find that two smaller encoders could result in a stably better performance across multiple runs.

To verify the effects of mixing up two different strategies, we retrain a Dynamic_{hard} model with duplicated suffixation enhanced data. This differs from the original model which combines suffixation and end-marking strategies. As shown in in Table 7, on the "with intensificaiton" split, the original *Dynamic* model performs better than the one with duplicated inputs. In the "without intensification" split, the duplicated split gives comparable results with the baseline which is trained on the original data.

F Retrained SLT model

Given the different versions of degree enhanced dataset (§3.3, besides the baseline which is trained with the original gloss, we further retrain different versions of SLT models on the original text, skeleton joints sequence and the new gloss triples. This can serve as an estimation of the model's back translation quality given the oracle sign sequence. Table 8 shows the results.

DEV SETwith intensification (248)without intensification (271)full												
	B_1	\mathbf{B}_4	RG	BS	B_1	\mathbf{B}_4	RG	BS	\mathbf{B}_1	\mathbf{B}_4	RG	BS
Baseline	25.07	6.24	22.61	72.20	35.46	17.98	36.84	77.46	29.92	11.90	30.05	74.95
Suffix.	25.72	6.71	24.03**	72.61	37.73**	19.35**	38.92**	77.88	31.32*	12.81	31.81**	75.36
Dynamic _{hard} – two suffix.			24.98 ** 24.16	73.06 72.66	36.35 36.87	18.25 18.30	38.75** 38.54	77.87 77.97		12.20 12.56	32.17 ** 31.67	75.57 75.43
	with i	ntensi	ification (314)	TEST without	-	fication (3	328)		f	ull	
	B ₁	B_4	RG	BS	B_1	B_4	RG	BS	B_1	\mathbf{B}_4	RG	BS
Baseline	25.28	5.92	21.98	72.02	35.17	17.40	35.97	76.85	29.86	11.51	29.13	74.49
Suffix.	26.31	6.54	24.56**	73.10	33.70	17.14	34.60	76.87	29.73	11.71	29.69	75.03
Dynamic _{hard} – two suffix.			24.68 ** 24.34**		33.63 34.92	16.97 17.46	34.87 36.25	77.17 77.49	29.81 30.30	11.81 11.94	29.90 30.33	75.18 75.35

Table 7: Gloss to pose (G2P) model performances on different variants of Dynamic Model. The baseline is trained using the original data. The original dev/test instances are split based on whether it contains tagged gloss generated by our best tagger in section §3.3. B₁, B₄, RG and BS refer to BLEU-1, BLEU-4, ROUGE and BERTScore respectively. The marks * and ** denote that the results are significant comparing to baseline with the significance level p < 0.1 and p < 0.05 respectively.

			DEV SET				,	TEST SET		
Gloss Type	BLEU-1	BLEU-2	BLEU-3	BLEU-4	ROUGE	BLEU-1	BLEU-2	BLEU-3	BLEU-4	ROUGE
Baseline	30.50	20.78	15.53	12.33	30.31	30.60	20.59	15.19	12.03	29.52
Suffix. Delayrel. End-mark. Suffix. reiter.	29.02 28.72 29.28 31.15	19.88 19.71 19.99 21.80	14.66 14.79 14.99 16.50	11.66 11.77 12.01 13.14	29.58 29.63 29.88 31.11	29.30 29.31 29.32 29.76	19.88 19.93 20.01 20.77	14.66 14.70 15.01 15.70	11.59 11.62 11.93 12.60	29.28 28.98 29.04 29.15

Table 8: Translation results of the SLT model (Camgoz et al., 2020) used for back-translation. All models are trained and evaluated with ground truth hand and body skeleton joints (manual) and different choices of augmented gloss. The Baseline model is trained on the original gloss with no intensification marker.