# CrossSum: Beyond English-Centric Cross-Lingual Summarization for 1,500+ Language Pairs

Abhik Bhattacharjee<sup>1\*</sup>, Tahmid Hasan<sup>1\*</sup>, Wasi Uddin Ahmad<sup>2</sup>, Yuan-Fang Li<sup>3</sup>, Yong-Bin Kang<sup>4</sup>, Rifat Shahriyar<sup>1</sup>

Bangladesh University of Engineering and Technology (BUET)<sup>1</sup>, University of California, Los Angeles<sup>2</sup>, Monash University<sup>3</sup>, Swinburne University of Technology<sup>4</sup>

{tahmidhasan, rifat}@cse.buet.ac.bd, abhik@ra.cse.buet.ac.bd

## Abstract

We present CrossSum, a large-scale crosslingual summarization dataset comprising 1.68 million article-summary samples in 1,500+ language pairs. We create CrossSum by aligning parallel articles written in different languages via cross-lingual retrieval from a multilingual abstractive summarization dataset and perform a controlled human evaluation to validate its quality. We propose a multistage data sampling algorithm to effectively train a cross-lingual summarization model capable of summarizing an article in any target language. We also introduce LaSE, an embedding-based metric for automatically evaluating model-generated summaries. LaSE is strongly correlated with ROUGE and, unlike ROUGE, can be reliably measured even in the absence of references in the target language. Performance on ROUGE and LaSE indicate that our proposed model consistently outperforms baseline models. To the best of our knowledge, CrossSum is the largest cross-lingual summarization dataset and the first ever that is not centered around English. We are releasing the dataset, training and evaluation scripts, and models to spur future research on cross-lingual summarization. The resources can be found at https: //github.com/csebuetnlp/CrossSum.

## 1 Introduction

Cross-lingual summarization (hereinafter XLS) is the task of generating a summary in a target language given a source text in another language. The task is challenging as it combines summarization and translation in one task, both challenging tasks in their own right. Earlier approaches to XLS thus employed pipeline methods such as translate-thensummarize (Leuski et al., 2003) and summarizethen-translate (Wan et al., 2010). Not only are they computationally expensive, having to use multiple **Input Article:** [...] 新型コロナウイルスに対し、様々な既存の 治療法の効果を試す世界的規模の臨床試験の一貫として、デキ サメタゾンが試された。(Dexamethasone was tested as part of a global clinical trial to test the effectiveness of various existing therapies against the new coronavirus.) [...] その結果、人 工呼吸器を必要とする重症患者の致死率が3割下がり。(As a result, the case fatality rate of critically ill patients who require a ventilator is reduced by 30%.) [...] ボリス・ジョンソン 英首相は「イギリス科学界の素晴らしい成果」を歓迎し。(British Prime Minister Boris Johnson welcomed "the great achievements of the British scientific community".) [...] 「しかもこれ は、世界中で手に入る薬だ」("And this is a medicine available all over the world".) [...] きわめて安いステロイド剤だった (but a very cheap steroid that has been used for a long time.)

Summary: বিজ্ঞানীরা বলছেন ডেক্সামেথাসোন নামে সস্তা ও সহজলভ্য একটি ওষুধ করোনাভাইরাসে গুরুতর অসুস্থ রোগীদের জীবন রক্ষা করতে সাহায্য করবে। (Scientists say a cheap and readily available drug called dexamethasone will help save the lives of critically ill patients with coronavirus.)

Figure 1: A sample article-summary pair from Cross-Sum, the article is written in Japanese, and the summary is in Bengali. We translate the texts to English inside parentheses for better understanding. Words and phrases of the article relevant to the summary are color-coded.

models, but these approaches also suffer from errorpropagation (Zhu et al., 2019) from one model to another, degrading the overall performance.

The success of sequence-to-sequence (seq2seq) models (Cho et al., 2014; Sutskever et al., 2014) and the advances in Transformer-based models (Vaswani et al., 2017) have aided in the emergence of end-to-end methods that can perform XLS with one single model (Zhu et al., 2019; Cao et al., 2020b). The availability of XLS datasets (Ladhak et al., 2020; Perez-Beltrachini and Lapata, 2021) has also helped this task gain popularity in recent times. However, they cover only a few languages, contain a small number of samples for training and evaluation, or use English as the pivot language (i.e., the target language always remains English), thereby limiting their applicability to a great extent.

<sup>\*</sup>These authors contributed equally to this work.

To democratize XLS beyond high-resource languages, in this work, we introduce **CrossSum**, a large-scale XLS dataset containing 1.68 million article-summary samples in 1,500+ language pairs. We align parallel articles<sup>1</sup> written in different languages via cross-lingual retrieval from the multilingual XL-Sum (Hasan et al., 2021) dataset. We introduce and rigorously study the notions '*induced pairs*' and '*implicit leakage*' to increase the coverage of the dataset while at the same time ensuring maximum quality. We also perform a controlled human evaluation of CrossSum spanning nine languages from high- to low-resource and show that the alignments are highly accurate.

We design **MLS**, a multistage language sampling algorithm, for successfully training models that can generate a summary in any target language for an input article in any source language, both from a set of languages present in the training dataset. For the first time, we perform XLS with CrossSum on a broad and diverse set of languages without relying on English as the standalone pivot, consistently outperforming many-to-one and one-to-many models, as well as summarize-then-translate baselines.

We propose **LaSE**, an embedding-based metric for evaluating summaries when reference summaries may not be available in the target language but may be available in another language, potentially opening new doors for evaluating lowresource languages. Furthermore, we demonstrate the reliability of LaSE by its high correlation with ROUGE (Lin, 2004), the de-facto metric for evaluating text summarization systems.

To the best of our knowledge, CrossSum is the largest publicly available abdtractive XLS dataset, both in terms of the number of samples and the number of language pairs. We are releasing the dataset, training and evaluation scripts, and models hoping that these resources will encourage the community to push the boundaries of XLS beyond English and other high-resource languages.

## 2 The CrossSum Dataset

The most straightforward way of curating a highquality XLS dataset is via crowd-sourcing (Nguyen and Daumé III, 2019). However, it may be difficult to find crowd workers having professional command over low-resource languages or distant language pairs. Moreover, scalability issues might arise due to the time and budget constraints for crowd-sourcing. Therefore, synthetic (Zhu et al., 2019) and automatic methods (Ladhak et al., 2020; Perez-Beltrachini and Lapata, 2021) have gained traction over crowd-sourcing.

Automatic curation of an XLS dataset is simply to pair an article A in a source language with the summary of a parallel article B written in a different target language (Figure 1), assuming the availability of a multilingual dataset having identical contents in different languages. Two contemporary works have compiled large-scale multilingual summarization datasets, namely XL-Sum (Hasan et al., 2021) (1.35M samples in 45 languages) and MassiveSumm (Varab and Schluter, 2021) (28.8M samples in 92 languages). Though substantially larger than the other, MassiveSumm is not publicly available. Since public availability is crucial for promoting open research, we opted for XL-Sum, distributed under a non-commercial license. Additionally, all articles of XL-Sum are crawled from a single source, BBC News. We observed that BBC publishes similar news content in different languages and follow similar summarization strategies. Hence adopting XL-Sum would increase the quality and quantity of the article-summary pairs.

Unlike previous automatic methods, there are no explicit links between parallel articles in XL-Sum. Fortunately, language-agnostic sentence representations (Artetxe and Schwenk, 2019a; Feng et al., 2022) have achieved state-of-the-art results in cross-lingual text mining (Artetxe and Schwenk, 2019b), and hence, we use them to search identical contents across languages. For simplicity<sup>2</sup>, we perform the search over summaries only. To ensure maximum quality, we set two conditions for a summary  $S_A$  in language A to be aligned with another summary  $S_B$  in language B:

- 1.  $S_B$  must be the nearest neighbor of  $S_A$  among all summaries in B, and vice-versa.
- 2. The similarity between  $S_A$  and  $S_B$  must be above the threshold,  $\tau$ .

The similarity of a summary pair is measured by the inner product of their Language-agnostic BERT Sentence Embeddings (LaBSE) (Feng et al., 2022) (a unit vector for an input text sequence). We empirically set the similarity threshold as the average over all languages that maximized their respective  $F_1$  score ( $\tau = 0.7437$ ) in the BUCC mining tasks (Zweigenbaum et al., 2017).<sup>3</sup>

<sup>&</sup>lt;sup>2</sup>The entire procedure is described in Appendix A.

<sup>&</sup>lt;sup>3</sup>Around 90%  $F_1$  is achieved using LaBSE in BUCC, hence not all CrossSum alignments will be correct. Therefore,

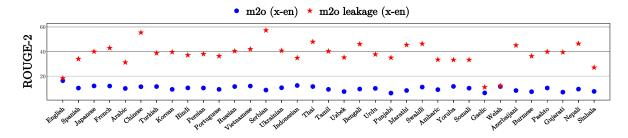


Figure 2: Training on the dataset respecting the original XL-Sum splits causes unusually high ROUGE scores (marked red) in many-to-one models due to implicit data leakage. Therefore, we redid the splits taking the issue into account, and consequently, models trained on the new set (marked blue) do not exhibit any unusual spike.

**Induced Pairs** We observed that many summary pairs, despite being nearest neighbors in their language pairs, were filtered out because of the threshold  $\tau$ . Although interestingly, both were aligned with the same summary in a different language. Moreover, these pairs are prevalent if their languages are distant or low-resource. LaBSE uses contrastive learning (Guo et al., 2018; Yang et al., 2019) to rank parallel sentences over non-parallels. Since parallel pairs are mostly found for high-resource and linguistically close languages, we hypothesize that LaBSE fails to assign high similarity to sentences from languages that are not.

To include these pairs into CrossSum, we introduce the notion '*induced pairs*.' Formally, two summaries  $S_A, S_B$  in languages A, B are induced pairs if they are nearest neighbors of each other in A, B, their similarity score is below  $\tau$ , and both are aligned with  $S_C$  in language C, or through a chain of aligned pairs  $(S_A, S_C), (S_C, S_D), \dots, (S_Y, S_Z), (S_Z, S_B)$  in languages {C, D,  $\dots$ , Y, Z}.

We thus incorporate the induced pairs into Cross-Sum through a simple graph-based algorithm. First, we represent all summaries as vertices in a graph and draw an edge between two vertices if the summaries are aligned. Then we find the connected components in the graph and draw edges (i.e., induced pairs) between all vertices in a component. Again to ensure quality, before computing the induced pairs, we use the max-flow min-cut theorem (Dantzig and Fulkerson, 1955) considering the similarity scores as edge weights to limit the size of each component to 50 vertices (since ideally, a component should have at most 45 vertices, one summary from each language) and set their minimum acceptance threshold to  $\tau' \leftarrow \tau - 0.10$ . We finally assembled the originally aligned pairs and induced pairs to create the CrossSum dataset. Figure 6 (Appendix) shows the article-summary statistics for all language pairs in CrossSum. As evident from the figure, CrossSum is not centered only around the English language but rather distributed across multiple languages.

**Implicit Leakage** We initially made the traindev-test splits respecting the original XL-Sum splits and performed an initial assessment of Cross-Sum by training a many-to-one model (articles written in any source language being summarized into one target language). Upon evaluation, we found very high ROUGE-2 scores (around 40) for many language pairs, even reaching as high as 60 for some (Figure 2). In contrast, Hasan et al. (2021) reported ROUGE-2 in the 10-20 range for the multilingual summarization task.

We inspected the model outputs and found that many summaries were the same as the references. Through closer inspection, we found that their corresponding articles had a parallel counterpart occurring in the training set in some other language. During training, the model was able to align the representations of parallel articles (albeit written in different languages) and generate the same output by memorizing from the training sample. While models should undoubtedly be credited for being able to make these cross-lingual mappings, this is not ideal for benchmarking purposes as this creates unusually high ROUGE scores. We denote this phenomenon as 'implicit leakage' and make a new dataset split to avoid this. Before proceeding, we deduplicate the XL-Sum dataset<sup>4</sup> using semantic similarity, considering two summaries  $S_A, S'_A$ in language A to be duplicates of one another if

in the following section, we further assess the quality of the alignments using human evaluation.

<sup>&</sup>lt;sup>4</sup>XL-Sum has been deduplicated using lexical overlap methods only. But due to the risk of implicit leakage, which is not lexical, we further perform semantic deduplication.

their LaBSE representations have similarity above 0.95. We take advantage of the component graph mentioned previously to address the leakage and assign all article-summary pairs originating from a single component in the training (dev/test) set of CrossSum, creating an 80%-10%-10% split for all language pairs. Since parallel articles no longer appear in the training set of one and the dev/test set of another, the leakage is not observed anymore (Figure 2). We further validated this by inspecting the model outputs and found no exact copies.

## 3 Human Evaluation of CrossSum

To establish the validity of our automatic alignment pipeline, we conducted a human evaluation to study the quality of the cross-lingual alignments.

We selected all possible combinations of language pairs from a list of nine languages ranging from high-resource to low-resource to assess the alignment quality in different pair configurations (e.g., high-high, low-high, low-low) as per the language diversity categorization by Joshi et al. (2020). We chose three high-resource languages, English, Arabic, and (simplified) Chinese (categories 4 and 5); three mid-resource languages, Indonesian, Bengali, and Urdu (category 3); and three low-resource languages, Punjabi, Swahili, and Pashto (categories 1 and 2), as representative languages and randomly sampled fifty cross-lingual summary alignments from each language pair for annotation. As a direct evaluation of these pairs would require bilinguallyproficient annotators for both languages, which are practically intractable for distantly related languages (e.g., Bengali-Swahili), we resorted to a pivoting approach during annotation for language pairs that do not contain English. For a language pair  $(l_1 - l_2)$ , where  $l_1 \neq en$  and  $l_2 \neq en$ , we sampled alignments (x, y) such that  $\exists (x, e) \in (l_1 - en)$ and  $\exists (y, e) \in (l_2 - en)$ , for an English article e. In other words, we ensure that both the articles of the sampled cross-lingual pair have a corresponding cross-lingual pair with an English article. An alignment (x, y) would be deemed correct if both (x, e) and (y, e) are correct. This formulation thus reduced the original problem to annotating samples from language pairs  $(l_1 - en)$  and  $(l_2 - en)$ , where  $l_1$  and  $l_2$  are from the previously selected languages that are not English.

We hired bilingually proficient expert annotators adept in the language of interest and English. Two annotators labeled each language pair where one

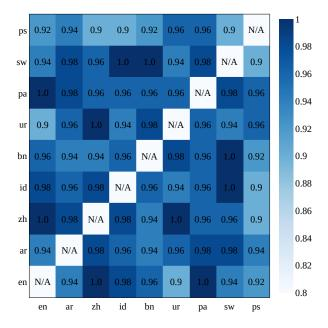


Figure 3: A heatmap showing alignment accuracies of different language pairs obtained by human evaluation.

language is English. We presented them with corresponding summaries of the cross-lingual pairs (and optionally the articles themselves) and elicited yes/no answers to the question:

*"Can the provided sequences be considered summaries for the same article?"*<sup>5</sup>

We deem a sequence pair accurate if both annotators judge it as valid. We show the alignment accuracies of the language pairs in Figure 3.

As evident from the figure, the annotators judge the aligned summaries to be highly accurate, with an average accuracy of 95.67%. We used Cohen's Kappa (Cohen, 1960) to establish the interannotator agreement and show the corresponding statistics in Table 3 in the Appendix.

## 4 Training & Evaluation Methodologies

In this section, we discuss the multistage sampling strategy for training cross-lingual text generation models and our proposed metric for evaluating model-generated summaries.

#### 4.1 Multistage Language Sampling (MLS)

From Figure 6, it can be observed that CrossSum is heavily imbalanced. Thus, training directly without upsampling low-resource languages may result in their degraded performance. Conneau et al. (2020)

<sup>&</sup>lt;sup>5</sup>We do not explicitly evaluate article-summary correctness as this has already been studied in work on XL-Sum. This was also done to reduce annotation costs.

used probability smoothing for upsampling in multilingual pretraining and sampled all examples of a batch from one language. However, extending this technique to the language pairs in CrossSum would result in many batches having repeated samples as many language pairs do not have enough training samples in total compared to the batch sizes used in practice (e.g., Conneau et al. (2020) used a batch size of 256, which exceeds the training set size of nearly 1,000 language pairs in CrossSum). At the same time, many language pairs would not be sampled during training for lack of enough training steps (due to our constraints on computational resources). To address this, we adapt their method to introduce a Multistage Language Sampling algorithm (MLS) to ensure that the target summaries of a batch are sampled from the same language.

Let  $L_1, L_2, \ldots, L_n$  be the languages of a crosslingual source-target dataset, and  $c_{ij}$  be the number of training samples where the target is from  $L_i$  and source from  $L_j$ . We compute the probability  $p_i$  of each target language  $L_i$  by

$$p_i = \frac{\sum_{k=1}^{n} c_{ik}}{\sum_{j=1}^{n} \sum_{k=1}^{n} c_{jk}} \quad \forall i \in \{1, 2, \dots, n\}$$

We then use an exponent smoothing factor  $\alpha$  and normalize the probabilities

$$q_i = \frac{p_i^{\alpha}}{\sum_{j=1}^n p_j^{\alpha}} \quad \forall i \in \{1, 2, \dots, n\}$$

Given the target language  $L_i$ , we now compute the probability of a source language  $L_j$ , represented by  $p_{j|i}$ .

$$p_{j|i} = \frac{c_{ij}}{\sum_{k=1}^{n} c_{ik}} \forall j \in \{1, 2, \dots, n\}$$

We again smooth  $p_{j|i}$  by a factor  $\beta$  and obtain the normalized probabilities

$$q_{j|i} = \frac{p_{j|i}^{\beta}}{\sum_{k=1}^{n} p_{k|i}^{\beta}} \forall j \in \{1, 2, \dots, n\}$$

Using the probabilities, we describe the training process with the MLS algorithm in Algorithm 1.

Note that the proposed algorithm can be applied to any cross-lingual seq2seq task where both the source and target languages are imbalanced.

#### 4.2 Evaluating Summaries Across Languages

A sufficient number of reference samples are essential for the reliable evaluation of model-generated summaries. However, for many CrossSum language pairs, even the training sets are small, let Algorithm 1: Multistage Language Sampling (MLS)

Input: 
$$D_{ij} \forall i, j \in \{1, 2, ..., n\}$$
: training  
data with tgt/src languages  $L_i/L_j$ ;  
 $c_{ij} \leftarrow |D_{ij}| \forall i, j \in \{1, 2, ..., n\}$ ;  
 $m$ : number of mini-batches.1Compute  $q_i, q_{j|i}$  using  $c_{ij}$ 2while (Model Not Converged) do3batch  $\leftarrow \phi$ 4Sample  $L_i \sim q_i$ 5for  $k \leftarrow 1$  to m do6Sample  $L_j \sim q_{j|i}$ 7Create mini-batch mb from  $D_{ij}$ 8Update model parameters using batch

alone the test sets (the median size is only 33). For instance, the Japanese-Bengali language pair has 34 test samples only, which is too few for reliable evaluation. But the size of the in-language<sup>6</sup> test sets of Japanese and Bengali are nearly 1,000. Being able to evaluate against reference summaries written in the source language would thus alleviate this insufficiency problem by leveraging the in-language test set of the source language.

For this purpose, cross-lingual similarity metrics that do not rely on lexical overlap (i.e., unlike ROUGE) are required. Embedding-based similarity metrics (Zhang et al., 2020; Zhao et al., 2019) have recently gained popularity. We draw inspiration from them and design a similarity metric that can effectively measure similarity across languages in a language-independent manner. We consider three essential factors:

1. Meaning Similarity: The generated and reference summaries should convey the same meaning irrespective of their languages. Just like our alignment procedure from Section 2, we use LaBSE to compute the meaning similarity between the generated ( $s_{qen}$ ) and reference summary ( $s_{ref}$ ):

$$MS(s_{gen}, s_{ref}) = emb(s_{gen})^{T}emb(s_{ref})$$

where emb(s) denotes the embedding vector output of LaBSE for input text s.

**2. Language Confidence**: The metric should identify, with high confidence, that the summary is indeed being generated in the target language. As such, we use the *fastText* language-ID classifier

<sup>&</sup>lt;sup>6</sup>Both article and summary belonging to the same language

(Joulin et al., 2017) to obtain the language probability distribution of the generated summary and define the Language Confidence (LC) as:

$$LC(s_{gen}, s_{ref}) = \begin{cases} 1, \text{ if } L_{ref} = \operatorname{argmax} P(L_{gen}) \\ P(L_{gen} = L_{ref}), \text{ otherwise} \end{cases}$$

**3. Length Penalty**: Generated summaries should not be unnecessarily long, and the metric should penalize long summaries. While model-based metrics may indicate how similar a generated summary is to its reference and language, it is unclear how they can be used to determine its brevity. As such, we adapt the BLEU (Papineni et al., 2002) brevity penalty to measure the length penalty:

$$\operatorname{LP}(s_{gen}, s_{ref}) = \begin{cases} 1, \text{ if } |s_{gen}| \leq |s_{ref}| + c\\ \exp(1 - \frac{|s_{gen}|}{|s_{ref}| + c}), \text{ otherwise} \end{cases}$$

 $s_{gen}$  and  $s_{ref}$  may not be of the same language, and parallel texts may vary in length across languages. Hence, we use a length offset c to avoid penalizing generated summaries slightly longer than the references. By examining the standard deviation of mean summary lengths of the languages, we set c = 6.

We finally define our metric, Language-agnostic Summary Evaluation (LaSE) score as follows.

$$\begin{aligned} \text{LaSE}(s_{gen}, s_{ref}) &= \text{MS}(s_{gen}, s_{ref}) \\ & \times \text{LC}(s_{gen}, s_{ref}) \times \text{LP}(s_{gen}, s_{ref}) \end{aligned}$$

## 5 Experiments & Discussions

One model capable of generating summaries in any target language for an input article from any source language is highly desirable. However, it may not be the case that such a 'many-to-many' model (m2m in brief) would outperform many-toone (m2o) or one-to-many (o2m) models<sup>7</sup>, which are widely-used practices for XLS (Ladhak et al., 2020; Perez-Beltrachini and Lapata, 2021). In this section, we establish that the m2m model, trained in the presence of samples from all possible language pairs using the MLS algorithm from Section 4, consistently outperforms m2o, o2m, and summarize-then-translate (s.+t.) baselines given equal training steps.

In addition to the proposed m2m model, we train five different m2o and o2m models using five highly spoken<sup>8</sup> and typologically diverse pivot

(i.e., the 'one' in m2o and o2m) languages: English, Chinese (simplified), Hindi, Arabic, and Russian. As another baseline, we use a summarizethen-translate pipeline. As fine-tuning pretrained language models (Devlin et al., 2019; Xue et al., 2021a) have shown state-of-the-art results on monolingual and multilingual text summarization (Rothe et al., 2020; Hasan et al., 2021), we fine-tune each model using a pretrained mT5 (Xue et al., 2021a) by providing explicit cross-lingual supervision. We show the results on ROUGE-2 F1 and LaSE in Figures 4 and 5<sup>9</sup>. We limit our evaluation only to the languages supported by mT5, fastText, and M2M-100 (the translation model used in s.+t.).

Results indicate that the m2m model consistently outperforms m2o, o2m, and s.+t., with an average ROUGE-2 (LaSE) score of 8.15 (57.15) over all languages tested, 3.12 (9.02) above s.+t. Moreover, compared to the o2m models on language pairs where the pivots are the targets, the m2m model scores 1.80 (5.84) over m2os, and on those where the pivots are the sources, 6.52 (51.80) over o2ms.

Upon inspection of the model outputs, we found the m2o models to be able to generate non-trivial summaries. In contrast, the o2m models completely failed to produce cross-lingual summaries, performing in-language summarization (the language of the summary is the same as that of its input article) for all targets. We hypothesize that varying the target language in a batch hampers the decoder's ability to generate from a specific language, possibly because of the vast diversity of target languages in the batch (discussed further in Appendix E). s.+t. performed well on high-resource languages but poorly on lowresource ones. This was revealed to be a limitation of the translation model used in the pipeline.

#### 5.1 Zero-shot Cross-lingual Transfer

The previous experiments were done in a fully supervised fashion. However, for many low-resource language pairs, samples are not abundantly available. Hence, it is attractive to be able to perform zero-shot cross-lingual generation (Duan et al., 2019) without relying on any labeled examples.

To this end, we fine-tuned mT5 with only the inlanguage samples (i.e., the source and target both have the same language) in a multilingual fashion and, during inference, varied the target language. Unfortunately, the model totally fails at generating

<sup>&</sup>lt;sup>7</sup>Discussed in detail in Appendix C.

<sup>&</sup>lt;sup>8</sup>https://w.wiki/Pss

<sup>&</sup>lt;sup>9</sup>A detailed description of the training procedures and hyperparameter choices are detailed in Appendix D.1.

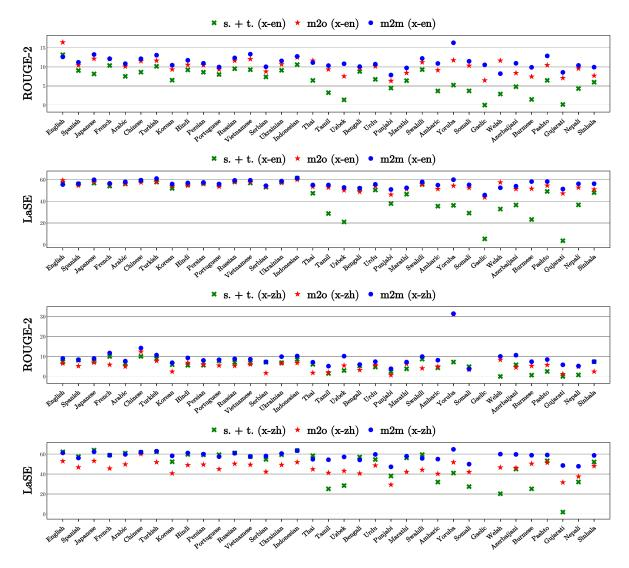


Figure 4: ROUGE-2 and LaSE scores for English and Chinese as target languages as the source languages vary. The m2m model significantly outperforms the m2o models and summarize-then-translate baseline in most languages. The comparisons with other target languages are shown in the Appendix (Figure 8) due to space limitations.

cross-lingual summaries and performs in-language summarization instead.

We also fine-tuned m20 models (with only the in-language samples of the target language) in a monolingual fashion and ran inference in a zeroshot setting with samples from other languages as input. Here, the models are able to generate nontrivial summaries for some language pairs but still lag behind fully supervised models by a significant margin. We have included Figures 10 and 11 in the Appendix to illustrate this.

Furthermore, we ran inference with the m2m model on distant low-resource language pairs that were absent in training. Their LaSE scores were substantially below supervised pairs, meaning zero-shot transfer in supervised multilingual models (Johnson et al., 2017) shows weak performance.

We do not perform few-shot experiments and leave them as potential future directions.

#### 6 Analysis of Results

**Statistical significance** While the scores obtained from the experiments in Section 5 indicate that the proposed m2m model performs better than the others, the differences are very close in many language pairs. Therefore, a statistical significance test is still warranted to support our claim further. As such, for each language pair experimented on, we performed the Bootstrap resampling test (Koehn, 2004) with the m2m model against the best-performing model among the others in a one vs. all manner: if m2m has the best (ROUGE-2/LaSE) score, we compare it with the model with

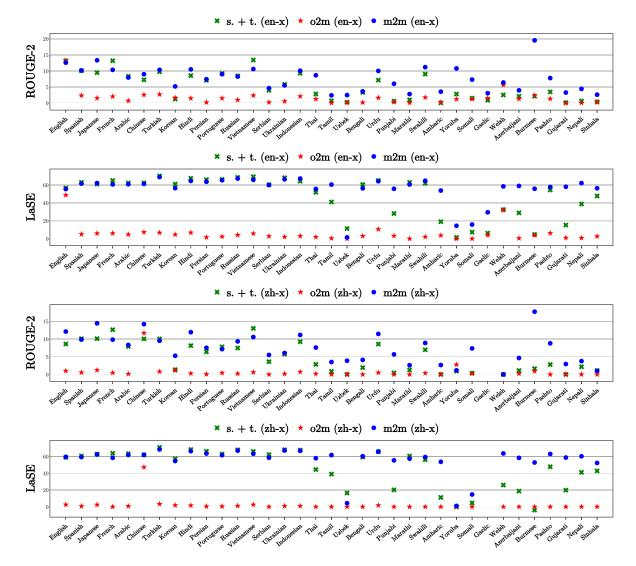


Figure 5: ROUGE-2 and LaSE scores for English and Chinese as source languages as the target languages vary. The m2m model significantly outperforms the o2m models and summarize-then-translate baseline in most languages. The comparisons with other source languages are shown in the Appendix (Figure 9) due to space limitations.

the second-best score, and if m2m is not the best, we compare it with the best.

Pivot	Metric	Better	Worse	Insignificant
x-en	R-2/LaSE	8/18	2/2	25/15
en-x	R-2/LaSE	20/15	3/14	12/6
x-zh	R-2/LaSE	11/13	0/0	23/21
zh-x	R-2/LaSE	17/12	1/2	16/20
x-hi	R-2/LaSE	18/15	1/6	15/13
hi-x	R-2/LaSE	19/15	0/6	15/13
x-ar	R-2/LaSE	6/15	2/3	26/16
ar-x	R-2/LaSE	23/15	1/5	10/14
x-ru	R-2/LaSE	6/11	2/7	26/16
ru-x	R-2/LaSE	19/13	2/7	13/14

Table 1: Significance test on different pivot languages.

Results (p < 0.05) in Table 1 reveal that in more than 42% language pairs tested, m2m is significantly better, and in less than 10% pairs, it is considerably worse.<sup>10</sup> This provides additional evidence in support of our claim that the m2m model performs better than others.

**How reliable is LaSE?** At first, we validated the reliability of LaSE by showing its correlation with ROUGE-2. We took different checkpoints of the in-language summarization model used in s.+t. and computed ROUGE-2 and LaSE for the nine languages in Section 3 for each checkpoint. The correlation coefficients of the calculated scores are shown in the second column of Table 2. For all languages (from high- to low-resource), LaSE has

<sup>&</sup>lt;sup>10</sup>The numbers are even better if compared one vs. one.

a near-perfect correlation with ROUGE-2.

However, the purpose of LaSE is to show that it is language-agnostic and can even be computed in the absence of references in the target language. Therefore, we evaluate the summaries with references in a different language from the target using the m2m model. For each target language, we first compute the standard LaSE for different source languages (denoted as LaSE-in-lang). We again compute LaSE after swapping the reference texts with the references in the language of the input text<sup>11</sup> (denoted as LaSE-out-lang). We then show the correlation between the two variants of LaSE in the third column of Table 2<sup>12</sup> for each target language. Results show a substantial correlation between the two variants of LaSE for all languages.

From these two experiments, we can conclude that LaSE is an ideal metric for the evaluation of summarization systems and can be computed in a language-independent manner.

Target	ROUGE-2 vs.	LaSE-in-lang vs.
Lang.	LaSE-in-lang.	LaSE-out-lang.
	Pearson/Spearman	n Pearson/Spearman
English	0.976/0.939	0.993/1.000
Arabic	0.903/0.987	0.968/0.942
Chinese	0.983/1.000	0.996/1.000
Indonesian	0.992/0.975	0.872/0.828
Bengali	0.947/0.902	0.819/0.771
Urdu	0.997/0.951	0.774/0.828
Punjabi	0.988/0.963	0.881/0.885
Swahili	0.990/0.951	0.979/0.885
Pashto	0.994/0.987	0.883/0.885

Table 2: Correlation analysis of ROUGE-2 and LaSE. We compute both Pearson and Spearman coefficients.

## 7 Related Works

Pipeline-based methods were popular at the beginning stages of XLS research (Leuski et al., 2003; Orasan and Chiorean, 2008; Wan et al., 2010), breaking the task into a sequence of summarization and translation tasks. End-to-end methods that performed XLS with a single model gained popularity with the emergence of neural models. Ayana et al. (2018) used knowledge distillation (Hinton et al., 2015) to train a student XLS model from two summarization and translation teacher models. Using a synthetic dataset, Zhu et al. (2019); Cao et al. (2020a) performed XLS with a dual Transformer (Vaswani et al., 2017) architecture in a multitask framework, while Bai et al. (2021) proposed a single encoder-decoder for better transfer across tasks. Chi et al. (2021) introduced multiple pretraining objectives specifically tailored to cross-lingual tasks that showed improved results on XLS. We refer our readers to Wang et al. (2022) for a more comprehensive literature review.

Until recently, XLS was limited primarily to English-Chinese due to the lack of benchmark datasets. To promote the task beyond this language pair, Ladhak et al. (2020) introduced Wikilingua, a large-scale many-to-one dataset with English as the pivot language, while Perez-Beltrachini and Lapata (2021) introduced XWikis, containing 4 languages in 12 directions.

More recently, Wang et al. (2023) explored zeroshot cross-lingual summarization by prompting (Liu et al., 2023) large language models like Chat-GPT<sup>13</sup>, GPT-4 (OpenAI, 2023), and BLOOMZ (Muennighoff et al., 2022).

## 8 Conclusion & Future Works

In this work, we presented CrossSum, a largescale, non-English-centric XLS dataset containing 1.68 million samples in 1,500+ language pairs. CrossSum provides the first publicly available XLS dataset for many of these pairs. Performing a limited-scale human evaluation of CrossSum, we introduced MLS, a multistage sampling algorithm for general-purpose cross-lingual generation, and LaSE, a language-agnostic metric for evaluating summaries when reference summaries in the target languages may not be available. We demonstrated that training one multilingual model can help towards better XLS than baselines. We also shed light on the potential to perform zero-shot and few-shot XLS with CrossSum. We share our findings and resources in the hopes of making the XLS research community more inclusive and diverse.

In the future, we will investigate the use of Cross-Sum for other summarization tasks, e.g., multidocument (Fabbri et al., 2019) and multi-modal summarization (Zhu et al., 2018). We would also like to explore better techniques for m2m, zeroshot, and few-shot cross-lingual summarization.

<sup>&</sup>lt;sup>11</sup>Our curation method ensures that such summaries always exist in the corresponding test sets.

<sup>&</sup>lt;sup>12</sup>Since many test sets of the language pairs from Section 3 have too few samples for reliable evaluation (e.g., Punjabi-Pashto), for each target language, we use only the top-5 source languages by the number of their test set samples.

<sup>13</sup> https://openai.com/blog/chatgpt

## Limitations

Though we believe that our work has many merits, some of its limitations must be acknowledged. Despite exhaustive human annotation being the most reliable means of ensuring the maximum quality of a dataset, we had to resort to the automatic curation of CrossSum due to the enormous scale of the dataset. As identified in the human evaluation, not all of the alignments made by LaBSE are correct. They are primarily summaries describing similar (i.e., having a substantial degree of syntactic or semantic similarity) but non-identical events. LaBSE also fails to penalize numerical mismatches, especially if the summaries depict the same event.

Consequently, any mistake made by LaBSE in the curation phase may propagate to the models trained using CrossSum. And since LaBSE is a component of the proposed LaSE metric, these biases may remain unidentified by LaSE in the evaluation stage. However, no matter which automatic method we use, there will be such frailties in these extreme cases. Since the objective of this paper is not to scrutinize the pitfalls of LaBSE but rather to use it as a means of curation and evaluation, we deem LaBSE the best choice due to its extensive language coverage and empirical performance in cross-lingual mining among existing alternatives.

## **Ethical Considerations**

**License** CrossSum is a derivative of the XL-Sum dataset. XL-Sum has been released under the Creative Commons Attribution-NonCommercial-ShareAlike 4.0 International License (CC BY-NC-SA 4.0), allowing modifications and distributions for non-commercial research purposes. We are adhering to the terms of the license and releasing CrossSum under the same license.

**Generated Text** All of our models use the mT5 model as the backbone, which is pretrained on a large multilingual text corpus. For a text generation model, even small amounts of offensive or harmful texts in pretraining could lead to dangerous biases in generated text (Luccioni and Viviano, 2021). Therefore, our models can potentially generate offensive or biased content learned during the pretraining phase, which is beyond our control. Text summarization systems have also been shown to generate unfaithful and factually incorrect (albeit fluent) (Maynez et al., 2020) texts. Thus, we suggest carefully examining the potential biases before

considering them in any real-world deployment.

**Human Evaluation** Annotators were hired from the graduates of an institute that provides professional training for many languages, including the ones evaluated in Section 3. Each annotator was given around 200-250 sequence pairs to evaluate. Each annotation took an average of one and a half minutes, with a total of approximately 5-6 hours for annotating the whole set. Annotators were paid hourly per the standard remuneration of bilingual professionals in local currency.

**Environmental Impact** A total of 25 models were trained as part of this work. Each model was trained for about three days on a 4-GPU Tesla P100 server. Assuming 0.08 kg/kWh carbon emission<sup>14</sup>, less than 175kg of carbon was released into the environment in this work, which is orders of magnitude below the most computationally demanding models.

#### Acknowledgements

This work was funded by the Research and Innovation Centre for Science and Engineering (RISE), BUET. The OzSTAR national facility at Swinburne University of Technology was used to conduct the computational experiments. Funding for the OzS-TAR program was provided in part by the Australian Government's Astronomy National Collaborative Research Infrastructure Strategy (NCRIS) allocation.

#### References

- Judit Ács. 2019. Exploring bert's vocabulary. Blog Post.
- Mikel Artetxe and Holger Schwenk. 2019a. Marginbased parallel corpus mining with multilingual sentence embeddings. In *Proceedings of the 57th Annual Meeting of the Association for Computational Linguistics*, pages 3197–3203, Florence, Italy. Association for Computational Linguistics.
- Mikel Artetxe and Holger Schwenk. 2019b. Massively multilingual sentence embeddings for zeroshot cross-lingual transfer and beyond. *Transactions of the Association for Computational Linguistics*, 7:597–610.
- Ayana, Shi-qi Shen, Yun Chen, Cheng Yang, Zhiyuan Liu, and Mao-song Sun. 2018. Zero-shot cross-lingual neural headline generation. *IEEE/ACM*

<sup>&</sup>lt;sup>14</sup>https://blog.google/technology/ai/ minimizing-carbon-footprint/

Transactions on Audio, Speech, and Language Processing, 26(12):2319–2327.

- Yu Bai, Yang Gao, and Heyan Huang. 2021. Crosslingual abstractive summarization with limited parallel resources. In *Proceedings of the 59th Annual Meeting of the Association for Computational Linguistics and the 11th International Joint Conference on Natural Language Processing (Volume 1: Long Papers)*, pages 6910–6924, Online. Association for Computational Linguistics.
- Yue Cao, Hui Liu, and Xiaojun Wan. 2020a. Jointly learning to align and summarize for neural crosslingual summarization. In Proceedings of the 58th Annual Meeting of the Association for Computational Linguistics, pages 6220–6231, Online. Association for Computational Linguistics.
- Yue Cao, Xiaojun Wan, Jinge Yao, and Dian Yu. 2020b. Multisumm: Towards a unified model for multilingual abstractive summarization. In Proceedings of Thirty-Fourth AAAI Conference on Artificial Intelligence, AAAI 2020, pages 11–18. AAAI Press.
- Zewen Chi, Li Dong, Shuming Ma, Shaohan Huang, Saksham Singhal, Xian-Ling Mao, Heyan Huang, Xia Song, and Furu Wei. 2021. mT6: Multilingual pretrained text-to-text transformer with translation pairs. In *Proceedings of the 2021 Conference on Empirical Methods in Natural Language Processing*, pages 1671–1683, Online and Punta Cana, Dominican Republic. Association for Computational Linguistics.
- Kyunghyun Cho, Bart van Merriënboer, Caglar Gulcehre, Dzmitry Bahdanau, Fethi Bougares, Holger Schwenk, and Yoshua Bengio. 2014. Learning phrase representations using RNN encoder-decoder for statistical machine translation. In *Proceedings* of the 2014 Conference on Empirical Methods in Natural Language Processing (EMNLP), pages 1724– 1734, Doha, Qatar. Association for Computational Linguistics.
- Jacob Cohen. 1960. A coefficient of agreement for nominal scales. *Educational and psychological measurement*, 20(1):37–46.
- Alexis Conneau, Kartikay Khandelwal, Naman Goyal, Vishrav Chaudhary, Guillaume Wenzek, Francisco Guzmán, Edouard Grave, Myle Ott, Luke Zettlemoyer, and Veselin Stoyanov. 2020. Unsupervised cross-lingual representation learning at scale. In Proceedings of the 58th Annual Meeting of the Association for Computational Linguistics, pages 8440– 8451, Online. Association for Computational Linguistics.
- George Bernard Dantzig and Delbert Ray Fulkerson. 1955. On the max flow min cut theorem of networks. Technical report, The RAND Corporation, Santa Monica, CA.

- Jacob Devlin, Ming-Wei Chang, Kenton Lee, and Kristina Toutanova. 2019. BERT: Pre-training of deep bidirectional transformers for language understanding. In Proceedings of the 2019 Conference of the North American Chapter of the Association for Computational Linguistics: Human Language Technologies, Volume 1 (Long and Short Papers), pages 4171–4186, Minneapolis, Minnesota, USA. Association for Computational Linguistics.
- Xiangyu Duan, Mingming Yin, Min Zhang, Boxing Chen, and Weihua Luo. 2019. Zero-shot crosslingual abstractive sentence summarization through teaching generation and attention. In *Proceedings of the 57th Annual Meeting of the Association for Computational Linguistics*, pages 3162–3172, Florence, Italy. Association for Computational Linguistics.
- Alexander Fabbri, Irene Li, Tianwei She, Suyi Li, and Dragomir Radev. 2019. Multi-news: A large-scale multi-document summarization dataset and abstractive hierarchical model. In *Proceedings of the 57th Annual Meeting of the Association for Computational Linguistics*, pages 1074–1084, Florence, Italy. Association for Computational Linguistics.
- Angela Fan, Shruti Bhosale, Holger Schwenk, Zhiyi Ma, Ahmed El-Kishky, Siddharth Goyal, Mandeep Baines, Onur Celebi, Guillaume Wenzek, Vishrav Chaudhary, et al. 2021. Beyond english-centric multilingual machine translation. *Journal of Machine Learning Research*, 22(107):1–48.
- Fangxiaoyu Feng, Yinfei Yang, Daniel Cer, Naveen Arivazhagan, and Wei Wang. 2022. Language-agnostic BERT sentence embedding. In Proceedings of the 60th Annual Meeting of the Association for Computational Linguistics (Volume 1: Long Papers), pages 878–891, Dublin, Ireland. Association for Computational Linguistics.
- Mandy Guo, Qinlan Shen, Yinfei Yang, Heming Ge, Daniel Cer, Gustavo Hernandez Abrego, Keith Stevens, Noah Constant, Yun-Hsuan Sung, Brian Strope, and Ray Kurzweil. 2018. Effective parallel corpus mining using bilingual sentence embeddings. In *Proceedings of the Third Conference on Machine Translation: Research Papers*, pages 165–176, Brussels, Belgium. Association for Computational Linguistics.
- Tahmid Hasan, Abhik Bhattacharjee, Md. Saiful Islam, Kazi Mubasshir, Yuan-Fang Li, Yong-Bin Kang, M. Sohel Rahman, and Rifat Shahriyar. 2021. XLsum: Large-scale multilingual abstractive summarization for 44 languages. In *Findings of the Association for Computational Linguistics: ACL-IJCNLP 2021*, pages 4693–4703, Online. Association for Computational Linguistics.
- Geoffrey Hinton, Oriol Vinyals, and Jeffrey Dean. 2015. Distilling the knowledge in a neural network. In *NIPS Deep Learning and Representation Learning Workshop*.

- Melvin Johnson, Mike Schuster, Quoc V Le, Maxim Krikun, Yonghui Wu, Zhifeng Chen, Nikhil Thorat, Fernanda Viégas, Martin Wattenberg, Greg Corrado, et al. 2017. Google's multilingual neural machine translation system: Enabling zero-shot translation. *Transactions of the Association for Computational Linguistics*, 5:339–351.
- Pratik Joshi, Sebastin Santy, Amar Budhiraja, Kalika Bali, and Monojit Choudhury. 2020. The state and fate of linguistic diversity and inclusion in the NLP world. In *Proceedings of the 58th Annual Meeting of the Association for Computational Linguistics*, pages 6282–6293, Online. Association for Computational Linguistics.
- Armand Joulin, Edouard Grave, Piotr Bojanowski, and Tomas Mikolov. 2017. Bag of tricks for efficient text classification. In Proceedings of the 15th Conference of the European Chapter of the Association for Computational Linguistics: Volume 2, Short Papers, pages 427–431, Valencia, Spain. Association for Computational Linguistics.
- Philipp Koehn. 2004. Statistical significance tests for machine translation evaluation. In Proceedings of the 2004 Conference on Empirical Methods in Natural Language Processing, pages 388–395, Barcelona, Spain. Association for Computational Linguistics.
- Faisal Ladhak, Esin Durmus, Claire Cardie, and Kathleen McKeown. 2020. WikiLingua: A new benchmark dataset for cross-lingual abstractive summarization. In *Findings of the Association for Computational Linguistics: EMNLP 2020*, pages 4034–4048, Online. Association for Computational Linguistics.
- Anton Leuski, Chin-Yew Lin, Liang Zhou, Ulrich Germann, Franz Josef Och, and Eduard Hovy. 2003. Cross-lingual c\* st\* rd: English access to hindi information. ACM Transactions on Asian Language Information Processing (TALIP), 2(3):245–269.
- Mike Lewis, Marjan Ghazvininejad, Gargi Ghosh, Armen Aghajanyan, Sida Wang, and Luke Zettlemoyer. 2020. Pre-training via paraphrasing. In Proceedings of the 34th International Conference on Neural Information Processing Systems, NIPS'20, Red Hook, NY, USA. Curran Associates Inc.
- Chin-Yew Lin. 2004. ROUGE: A package for automatic evaluation of summaries. In *Text Summarization Branches Out*, pages 74–81, Barcelona, Spain. Association for Computational Linguistics.
- Pengfei Liu, Weizhe Yuan, Jinlan Fu, Zhengbao Jiang, Hiroaki Hayashi, and Graham Neubig. 2023. Pretrain, prompt, and predict: A systematic survey of prompting methods in natural language processing. ACM Comput. Surv., 55(9).
- Yinhan Liu, Jiatao Gu, Naman Goyal, Xian Li, Sergey Edunov, Marjan Ghazvininejad, Mike Lewis, and Luke Zettlemoyer. 2020. Multilingual denoising pretraining for neural machine translation. *Transactions of the Association for Computational Linguistics*, 8:726–742.

- Alexandra Luccioni and Joseph Viviano. 2021. What's in the box? an analysis of undesirable content in the Common Crawl corpus. In Proceedings of the 59th Annual Meeting of the Association for Computational Linguistics and the 11th International Joint Conference on Natural Language Processing (Volume 2: Short Papers), pages 182–189, Online. Association for Computational Linguistics.
- Joshua Maynez, Shashi Narayan, Bernd Bohnet, and Ryan McDonald. 2020. On faithfulness and factuality in abstractive summarization. In *Proceedings* of the 58th Annual Meeting of the Association for Computational Linguistics, pages 1906–1919, Online. Association for Computational Linguistics.
- Mark F. Medress, Franklin S Cooper, Jim W. Forgie, CC Green, Dennis H. Klatt, Michael H. O'Malley, Edward P Neuburg, Allen Newell, DR Reddy, B Ritea, et al. 1977. Speech understanding systems: Report of a steering committee. *Artificial Intelligence*, 9(3):307–316.
- Niklas Muennighoff, Thomas Wang, Lintang Sutawika, Adam Roberts, Stella Biderman, Teven Le Scao, M Saiful Bari, Sheng Shen, Zheng-Xin Yong, Hailey Schoelkopf, Xiangru Tang, Dragomir Radev, Alham Fikri Aji, Khalid Almubarak, Samuel Albanie, Zaid Alyafeai, Albert Webson, Edward Raff, and Colin Raffel. 2022. Crosslingual generalization through multitask finetuning.
- Khanh Nguyen and Hal Daumé III. 2019. Global Voices: Crossing borders in automatic news summarization. In *Proceedings of the 2nd Workshop on New Frontiers in Summarization*, pages 90–97, Hong Kong, China. Association for Computational Linguistics.

OpenAI. 2023. GPT-4 technical report.

- Constantin Orasan and Oana Andreea Chiorean. 2008. Evaluation of a cross-lingual romanian-english multidocument summariser. In Proceedings of the Sixth International Conference on Language Resources and Evaluation (LREC'08), Marrakech, Morocco. European Language Resources Association (ELRA).
- Kishore Papineni, Salim Roukos, Todd Ward, and Wei-Jing Zhu. 2002. Bleu: a method for automatic evaluation of machine translation. In *Proceedings of the* 40th Annual Meeting of the Association for Computational Linguistics, pages 311–318, Philadelphia, Pennsylvania, USA. Association for Computational Linguistics.
- Laura Perez-Beltrachini and Mirella Lapata. 2021. Models and datasets for cross-lingual summarisation. In *Proceedings of the 2021 Conference on Empirical Methods in Natural Language Processing*, pages 9408–9423, Online and Punta Cana, Dominican Republic. Association for Computational Linguistics.
- Sascha Rothe, Shashi Narayan, and Aliaksei Severyn. 2020. Leveraging pre-trained checkpoints for sequence generation tasks. *Transactions of the Association for Computational Linguistics*, 8:264–280.

- Ilya Sutskever, Oriol Vinyals, and Quoc V Le. 2014. Sequence to sequence learning with neural networks. In Proceedings of the 27th International Conference on Neural Information Processing Systems (NIPS 2014), pages 3104–3112, Montreal, Canada.
- Chau Tran, Yuqing Tang, Xian Li, and Jiatao Gu. 2020. Cross-lingual retrieval for iterative self-supervised training. In *Advances in Neural Information Processing Systems*, volume 33, pages 2207–2219. Curran Associates, Inc.
- Daniel Varab and Natalie Schluter. 2021. MassiveSumm: a very large-scale, very multilingual, news summarisation dataset. In *Proceedings of the* 2021 Conference on Empirical Methods in Natural Language Processing, pages 10150–10161, Online and Punta Cana, Dominican Republic. Association for Computational Linguistics.
- Ashish Vaswani, Noam Shazeer, Niki Parmar, Jakob Uszkoreit, Llion Jones, Aidan N Gomez, Łukasz Kaiser, and Illia Polosukhin. 2017. Attention is all you need. In *Proceedings of the 31st International Conference on Neural Information Processing Systems (NIPS 2017)*, page 6000–6010, Long Beach, California, USA.
- Xiaojun Wan, Huiying Li, and Jianguo Xiao. 2010. Cross-language document summarization based on machine translation quality prediction. In *Proceedings of the 48th Annual Meeting of the Association for Computational Linguistics*, pages 917–926, Uppsala, Sweden. Association for Computational Linguistics.
- Jiaan Wang, Yunlong Liang, Fandong Meng, Beiqi Zou, Zhixu Li, Jianfeng Qu, and Jie Zhou. 2023. Zeroshot cross-lingual summarization via large language models.
- Jiaan Wang, Fandong Meng, Duo Zheng, Yunlong Liang, Zhixu Li, Jianfeng Qu, and Jie Zhou. 2022. A Survey on Cross-Lingual Summarization. *Transactions of the Association for Computational Linguistics*, 10:1304–1323.
- Yonghui Wu, Mike Schuster, Zhifeng Chen, Quoc V Le, Mohammad Norouzi, Wolfgang Macherey, Maxim Krikun, Yuan Cao, Qin Gao, Klaus Macherey, et al. 2016. Google's neural machine translation system: Bridging the gap between human and machine translation. arXiv:1609.08144.
- Linting Xue, Noah Constant, Adam Roberts, Mihir Kale, Rami Al-Rfou, Aditya Siddhant, Aditya Barua, and Colin Raffel. 2021a. mT5: A massively multilingual pre-trained text-to-text transformer. In *Proceedings* of the 2021 Conference of the North American Chapter of the Association for Computational Linguistics: Human Language Technologies, pages 483–498, Online. Association for Computational Linguistics.
- Linting Xue, Noah Constant, Adam Roberts, Mihir Kale, Rami Al-Rfou, Aditya Siddhant, Aditya Barua, and Colin Raffel. 2021b. mT5: A massively multilingual

pre-trained text-to-text transformer. In *Proceedings* of the 2021 Conference of the North American Chapter of the Association for Computational Linguistics: *Human Language Technologies*, pages 483–498, Online. Association for Computational Linguistics.

- Yinfei Yang, Gustavo Hernandez Abrego, Steve Yuan, Mandy Guo, Qinlan Shen, Daniel Cer, Yun-hsuan Sung, Brian Strope, and Ray Kurzweil. 2019. Improving multilingual sentence embedding using bidirectional dual encoder with additive margin softmax. In Proceedings of the Twenty-Eighth International Joint Conference on Artificial Intelligence, IJCAI-19, pages 5370–5378. International Joint Conferences on Artificial Intelligence Organization.
- Tianyi Zhang, Varsha Kishore, Felix Wu, Kilian Q. Weinberger, and Yoav Artzi. 2020. Bertscore: Evaluating text generation with bert. In *International Conference on Learning Representations*.
- Wei Zhao, Maxime Peyrard, Fei Liu, Yang Gao, Christian M. Meyer, and Steffen Eger. 2019. MoverScore: Text generation evaluating with contextualized embeddings and earth mover distance. In Proceedings of the 2019 Conference on Empirical Methods in Natural Language Processing and the 9th International Joint Conference on Natural Language Processing (EMNLP-IJCNLP), pages 563–578, Hong Kong, China. Association for Computational Linguistics.
- Junnan Zhu, Haoran Li, Tianshang Liu, Yu Zhou, Jiajun Zhang, and Chengqing Zong. 2018. Msmo: Multimodal summarization with multimodal output. In Proceedings of the 2018 conference on empirical methods in natural language processing, pages 4154–4164.
- Junnan Zhu, Qian Wang, Yining Wang, Yu Zhou, Jiajun Zhang, Shaonan Wang, and Chengqing Zong. 2019. NCLS: Neural cross-lingual summarization. In Proceedings of the 2019 Conference on Empirical Methods in Natural Language Processing and the 9th International Joint Conference on Natural Language Processing (EMNLP-IJCNLP), pages 3054– 3064, Hong Kong, China. Association for Computational Linguistics.
- Pierre Zweigenbaum, Serge Sharoff, and Reinhard Rapp. 2017. Overview of the second bucc shared task: Spotting parallel sentences in comparable corpora. In *Proceedings of the 10th Workshop on Building and Using Comparable Corpora*, pages 60–67.

## Appendix

## A Aligning Summaries using LaBSE

In Section 2, we curated CrossSum by aligning parallel summaries in different languages. It might be argued why the articles themselves were not used for the alignment process. Initially, we experimented with whole-article embeddings. However, this resulted in many false-negative alignments, where similarity scores between parallel articles across languages were relatively low (verified manually between English and the authors' native languages). This is most likely attributed to the 512-token limit of LaBSE and different sequence lengths of those articles due to different languages having different subword segmentation fertility (Ács, 2019). This would entail that parallel articles in different languages might be truncated at different locations, resulting in discrepancies between their embeddings. As observed in the BUCC evaluation, LaBSE is well-suited for sentence-level retrieval. Since summaries are good representatives of entire articles, we finally chose summaries as our candidates for the alignment.

# **B** Inter-annotator Agreement of Human Evaluation

Language Pair	Cohen's Kappa
Arabic-English	0.82
Chinese-English	0.73
Indonesian-English	0.73
Bengali-English	0.73
Urdu-English	0.76
Punjabi-English	0.71
Swahili-English	0.78
Pashto-English	0.75

Table 3: Language pair-wise kappa scores.

## **C** Modeling Details

## C.1 Choice of Pretrained Model

Many pretrained multilingual text-to-text models are currently available, e.g., mBART (Liu et al., 2020), CRISS (Tran et al., 2020), MARGE (Lewis et al., 2020), and mT5 (Xue et al., 2021b). While mBART and mT5 are pretrained with multilingual objectives, CRISS and MARGE are pretrained with a cross-lingual one, which better suits our use case. However, we choose mT5 for fine-tuning because of its broad coverage of 101 languages with support for 41 of the 45 languages from CrossSum, in contrast to only 15 languages in mBART or CRISS and 26 in MARGE.

## C.2 Summarize-then-translate (s. + t.)

The primary reason for using summarize-thentranslate rather than translate-then-summarize is the computational cost between these two. Available translation models only work for short sequences and are unsuitable for long documents. One solution is to segment the documents into sentences and then translate them. But that increases the compute overhead, and translations suffer from loss of context. We use a multilingual summarization model (Hasan et al., 2021) coupled with the multilingual machine translation model, M2M-100 (Fan et al., 2021), for our pipeline.

## C.2.1 Multilingual Summarization

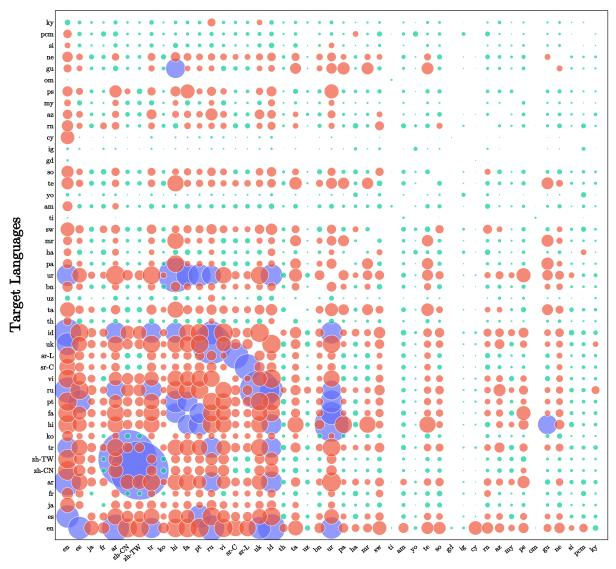
The pipeline first performs in-language summarization. We train our own model for summarization as the model released by Hasan et al. (2021) has been rendered unusable due to the change in the dataset split. We extend our component graphs to curate the in-language dataset splits. We consider articles having no parallel counterpart in any other language as single node components in the component graph. As before, we assign all articles originating from a single component to the training (dev/test) set of the dataset, extending them to the in-language splits too. We then train the multilingual model by fine-tuning mT5 with the in-language splits, sampling each batch of 256 samples from a single language with a sampling factor of  $\alpha = 0.5$ .

## C.2.2 Multilingual Translation

For multilingual translation, we used M2M-100 (Fan et al., 2021) (418M parameters variant), a many-to-many multilingual translation model, with support for 37 languages from CrossSum.

## C.3 Many-to-One (m2o) Model

Many-to-one training is standard for evaluating cross-lingual summarization. In these models, the language of the source text can vary, but the target language remains the same, i.e., as the pivot language. Instead of sampling all samples of a batch from the same language pair, we sample 8 minibatches of 32 samples using a sampling factor of  $\alpha = 0.25$ , the source side of each originating from



## Source Languages

Figure 6: A bubble plot depicting the article-summary frequencies of CrossSum. The radii of the bubbles are proportional to the number of samples for the corresponding language pair (exact numbers are in Table 4). Languages are ordered by the language taxonomy from Joshi et al. (2020). To show better contrast between language pairs, we color a bubble cyan if its frequency is below 500 (1218 pairs), red for 500 to 5000 (688 pairs), and blue for frequencies exceeding 5000 (52 pairs).

a single language while the target language remains fixed. We then merge the mini-batches into a single batch and update the model parameters. This is to ensure that there are not many duplicates in a single batch (if all 256 samples of a batch are sampled from a single language pair, there might be many duplicates as many language pairs do not have 256 training samples) and the model still benefits the advantages of low-resource upsampling.

#### C.4 One-to-many (o2m) Model

o2m models are complementary to m2o models: we train them by keeping the source language fixed and varying the target language. We upsample the low-resource target languages with the same sampling factor of  $\alpha = 0.25$  and merge 8 mini-batches of 32 samples each, analogous to m2o models.

#### C.5 Many-to-many (m2m) Multistage Model

This is the model obtained from the Algorithm 1. In contrast to standard language sampling (Conneau

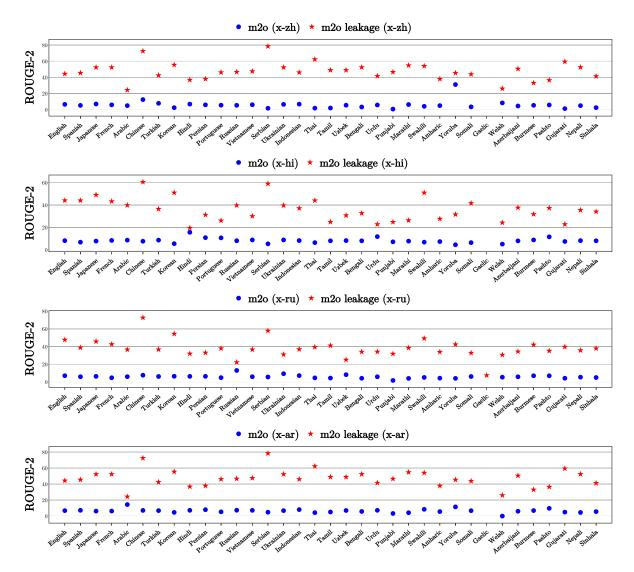


Figure 7: Training on the dataset respecting the original XL-Sum splits causes absurdly high ROUGE scores (marked red) in many-to-one models due to implicit data leakage. Therefore, we split taking the issue into account, and consequently, models trained on the new set (marked blue) do not exhibit any unusual spike in ROUGE-2.

et al., 2020), we sample the target language and then choose the source based on that decision. We use batch size 256, 8 mini-batches with size 32, and  $\alpha = 0.5$ ,  $\beta = 0.75$ .

## C.6 Many-to-many (m2m) Unistage Model

This algorithm is similar to standard language sampling, the difference being that languages are sampled as pairs from all possible combinations. Instead of sampling one language pair at each training step, we sample 8 pairs, one for each mini-batch of size 32. We then merge the mini-batches into a single batch of 256 samples before updating the model parameters. We use a sampling factor of  $\alpha = 0.25$ .

In all models, we discarded a language pair from training if it had fewer than 30 training samples to

prevent too many duplicates in a mini-batch. The training was done together with the in-language samples.

## **D** Experimental Details

## **D.1** Training Setups

Fine-tuning generation models is computeintensive, and due to computational limitations, we fine-tune all pretrained models for 25k steps with an effective batch size of 256, which roughly takes about three days on a 4-GPU NVIDIA P100 server. We use the base variant of mT5, having 250k vocabulary, 768 embedding and dimension size, 12 attention heads, and 2048 FFN size, with 580M parameters. We limit the input to 512 and output to 84 tokens. All models are trained on the respective subsets of the CrossSum training set.

## **D.2** Inference

During inference, we jump-start the decoder with language-specific BOS (beginning of sequence) tokens (Johnson et al., 2017) at the first decoding step for guiding the decoder to generate summaries in the intended target language. We use beam search (Medress et al., 1977) with the beam size 4 and use a length penalty (Wu et al., 2016) of 0.6.

## **E** Ablation Studies

We make several design choices in the multistage sampling algorithm. We break them into two main decisions:

- 1. Making mini-batches and sampling the language pair for each mini-batch.
- 2. Keeping either the source or the target language fixed for each batch.

To verify that these choices indeed affect performance positively, we train five different models for ablation:

- 1. Sampling the language pair in mini-batches in one stage only and then merging them into large batches before updating model parameters: m2m-unistage.
- 2. Sampling the language pair with large batches of 256 samples without mini-batching: m2m-large.
- 3. Multistage sampling keeping only the target language fixed in a batch: m2m-tgt [our proposed model].
- 4. Multistage sampling keeping only the source language fixed in a batch: m2m-src; i.e., the complement of our proposed model.
- 5. Multistage sampling keeping either the source or the target language fixed (with equal probability) for each batch: m2m-src-tgt.

We benchmark on all the language pairs done previously and show the mean ROUGE-2 and LaSE scores in Table 5.

Model	Scores	,	Signifi	cance
WIOdel	R-2/LaSE	Better	Worse	Insignificant
m2m-large	8.31/57.45	122	59	503
m2m-unistage	7.51/55.36	191	149	344
m2m-tgt	8.15/57.15	289	66	329
m2m-src	4.44/26.75	34	477	173
m2m-src-tgt	6.47/42.55	89	297	298

Table 5: ROUGE-2 and LaSE scores for ablation.

As can be seen from the table, m2m-large, the standard m2m model, has the best average ROUGE-2/LaSE scores among all m2m variants. This begs the question of whether our proposed multistage sampling is, after all, needed or not. But the scores of the proposed m2m-tgt model do not fall much below. Therefore, we show statistical significance test results of all m2m models, comparing them against m2o, o2m, and s.+t. in one vs. all manner.

Significance results paint a different picture: m2m-tgt triumphs over all other models, getting significantly better results on 42% language pairs, more than double the m2m-large model. We inspected the results individually and found that the results are notably better on language pairs that are not adequately represented in the training set. m2mtgt performs comparatively worse on high-resource language pairs, which we think is a fair compromise to uplift low-resource ones. As m2m-large can sample a pair only once per batch, it fails to incorporate many language pairs due to them having insufficient participation during training. On the other hand, our proposed multistage sampling algorithm performs well in this regard by sampling in two stages.

While m2m-tgt outperforms all the rest, m2msrc falls behind all other models by a large margin. This phenomenon also has the same trend as the results in Section 5, where o2m models failed at generating cross-lingual summaries. This is also in line with our hypothesis made, as m2m-src and m2mtgt mimic the training settings of the o2m and m2o models, respectively, at the batch level. The m2msrc-tgt is the middle ground between m2m-src and m2m-tgt and, likewise, scores between these two. In our opinion, the performance dynamics between the m2o (m2m-tgt) and o2m (m2m-src) models is an interesting finding and should be studied in depth as a new research direction in future works.

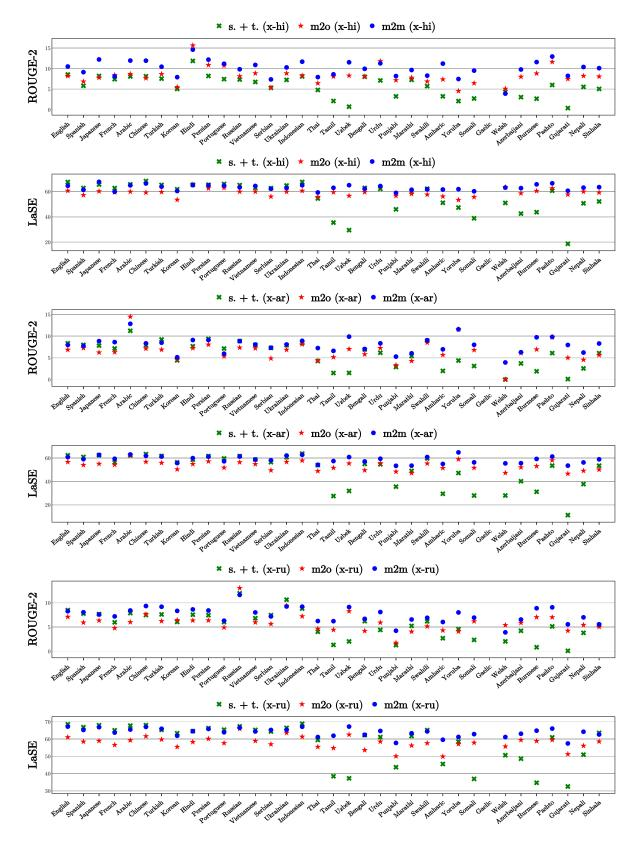


Figure 8: ROUGE-2 and LaSE scores for Hindi, Arabic, and Russian as target pivots as the sources languages vary. Just like Figure 4, the m2m model significantly outperforms the m2o models and s. + t. baseline on most languages.

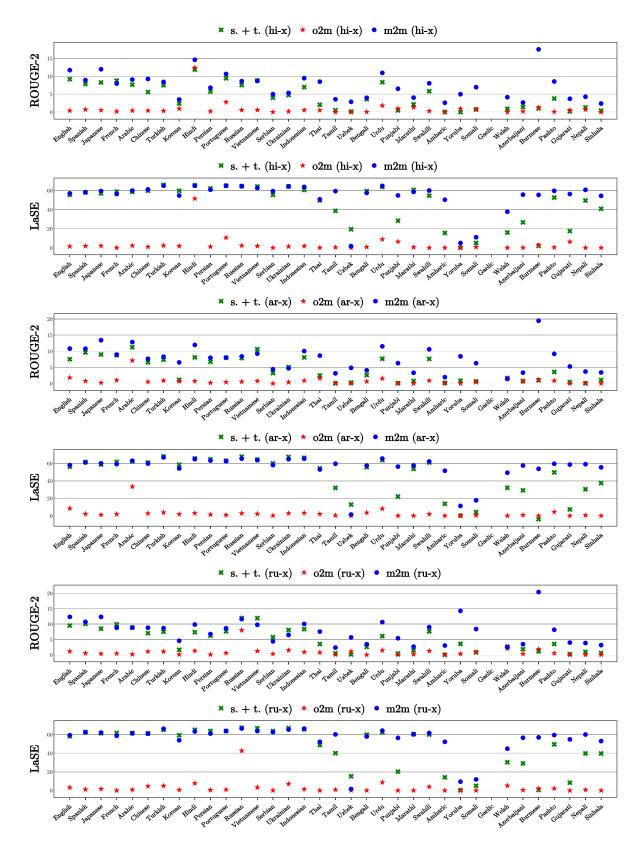


Figure 9: ROUGE-2 and LaSE scores for Hindi, Arabic, and Russian as source pivots as the target languages vary. Just like Figure 5, the m2m model significantly outperforms the o2m models and s. + t. baseline on most languages.

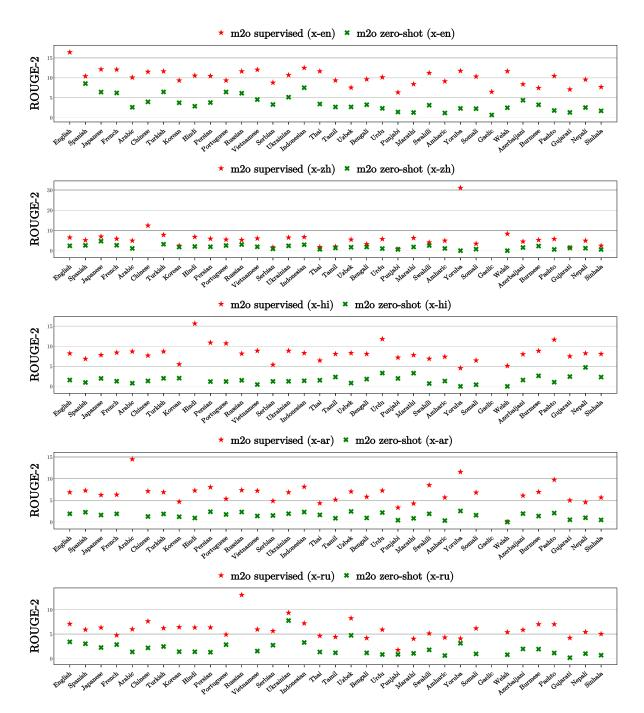


Figure 10: Zero-shot ROUGE-2 scores for the different target languages as the source languages vary. The zero-shot models are trained with only the in-language samples of the pivot. Though their results are clearly behind the fully supervised models, the zero-shot models are able to generate non-trivial summaries for many language pairs.

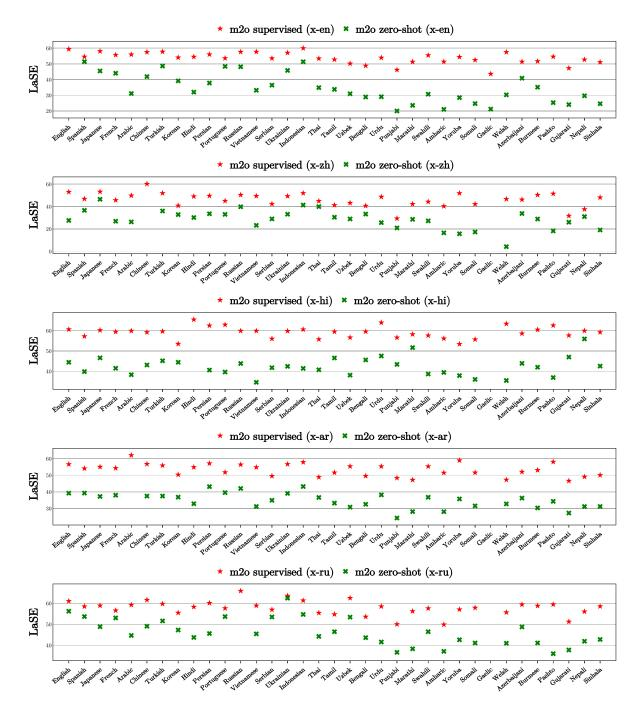


Figure 11: Zero-shot LaSE scores for the different source languages as the target languages vary. The zero-shot models are trained with only the in-language samples of the pivot. Though their results are clearly behind the fully supervised models, the zero-shot models are able to generate non-trivial summaries for many language pairs.

03         03<	95 27 781 79 - 283 - 81 14	5																													
81         300         311         310         311         310         311         310         311         310         311         310         311         310         311         310         311         310         311         310         311         310         311         310         311         311         310         311         310         311		5										19	189				3 0	350										393		787	
		262			-			_		-		6	2148				1 03	1101										4900		2623	
16         30         37         51<		283										6	249				87 3	286										957		726	
$ \begin{array}{cccccccccccccccccccccccccccccccccccc$		I											296				2	559										1381		521	
31.9         - 477         0.10         10.10         11.20         25.2         0.10         11.20         0.10         11.20         0.10         11.20         0.10		145											237					117										580		450	
03         4464         477         -1         893         993         993         964         973         953		308		4									552				96 2	467										1613		1853	
866         477         111         475 <td></td> <td>275</td> <td></td> <td>499</td> <td></td> <td></td> <td></td> <td>1</td> <td>418</td> <td></td> <td></td> <td></td> <td></td> <td></td> <td></td> <td></td> <td></td> <td></td> <td>1420</td> <td></td> <td>1655</td> <td></td>		275											499				1	418										1420		1655	
88         97         96         96         96         96         96         96         96         96         96         96         96         97         97         96         97         96<		545						· -				-	1514		-		30 127	3748			_							6319		4580	_
90         91<		320						•					189				20	553		•		•						767		4	
$ \begin{array}{cccccccccccccccccccccccccccccccccccc$		14											000				1 - 1 C	000										1605		1	
11         11<		100									•		007				 - r	100										C001		144	
$ \begin{array}{cccccccccccccccccccccccccccccccccccc$		72											777				-	748										770		100	
70         33         31         31         31         33         34         32         32         33         34         12         33         34         13         33         34         12         30         35         31         31         33         34         35         31         31         33         34         35         31         34         35         31         34         33         34         35         31         34         33         34         35         31         34         35         31         34         35         31         34         33         34         35         31         34         35<		37									· · ·	_	1504		-	· ·	2	806									_	15502	~ `	3706	
$ \begin{array}{cccccccccccccccccccccccccccccccccccc$		37											6				0	45										99		61	
$ \begin{array}{ c c c c c c c c c c c c c c c c c c c$		5											1450				74 5	1377										6468		4790	
$ \begin{array}{cccccccccccccccccccccccccccccccccccc$		4								-			270				9 2	555										806		901	
		5											LCC					44										614		613	
$ \begin{array}{cccccccccccccccccccccccccccccccccccc$		1 %											140				) -	202										507		524	
$ \begin{array}{cccccccccccccccccccccccccccccccccccc$		34											55					100										200			
$ \begin{array}{cccccccccccccccccccccccccccccccccccc$		15											100					002										202		007	
$ \begin{array}{cccccccccccccccccccccccccccccccccccc$		ŝ											277				- c	775										1961		4 ( 0 7	
$ \begin{array}{cccccccccccccccccccccccccccccccccccc$		8'								-			167				0	74/										1154		/14	
22         333         144         147         155         364         3543         3643         3543         3643         3543         3643         3666         7         7           22         1052         147         110         409         513         352         353         451         100         464         3543         3544         17         156         353         353         164         17         156         353         353         164         17         166         17         1759         350         37         350         356         356         165         17         175         353         353         356         356         356         356         356         356         356         356         356         356         356         357         356         357         356         357         356         357         356         357         356         357         356         357         357         357         356         357         357         356         357         357         357         356         357         357         357         357         357         357         357         357         357         357		0											0				0	4										-		61	
43       144       147       146       147       146       147       146       147       146       147       146       147       146       147       146       147       146       147       146       147       146       147       146       147       146       147       146       147       146       147       146       147       143       147       143       147       143       147       143       147       143       147       143       147       143       147       143       147       143       141       14		8											I				3	220										2812		657	
38 144 124 1076 40 98 158 75 216 45 154 301 54 305 157 710 50 25 191 - 229 106 506 72 34 92 47 30 239 399 126 288 566 356 1651 853 435 47 37 465 183 773 41 00 75 100 981 038 802 550 750 980 025 550 750 131 151 127 2 1 1 2 0 5 0 7 1 30 239 399 126 288 566 356 1651 185 495 116 15 562 1484 68 425 12 39 358 233 37 21 11 2 2 0 5 0 7 1 30 239 131 254 141 567 183 158 2006 505 656 557 599 131 151 152 2 1 1 127 2 1 1 1 2 0 5 1 4 10 50 0 51 55 24 92 550 427 59 7 590 5005 605 656 557 959 131 151 112 11 15 47 148 375 39 393 250 239 126 288 56 55 1667 185 495 154 141 567 665 183 759 131 151 152 2 1 1 127 2 1 1 2 0 5 7 0 1 1 2 2 0 0 1 7 0 7 1 2 4 - 2 3 2 1 3 1 1 1 1 0 6 4 4 3 0 23 951 113 151 112 112 495 751 339 239 256 366 753 951 111 152 2 1 1 2 0 5 2 99 256 386 733 75 131 115 152 496 757 339 239 255 367 739 13 105 74 43 72 73 16 30 2 399 130 674 43 72 73 35 10 87 30 75 139 499 256 386 733 75 131 151 122 496 755 102 999 255 386 739 75 130 388 580 201 127 71 36 14 31 75 133 299 186 357 110 27 14 35 10 46 25 7 32 10 12 7 11 35 129 490 55 861 75 110 27 11 35 129 490 55 861 75 110 27 11 35 129 490 55 861 75 110 27 11 35 129 490 55 861 75 110 27 11 35 109 474 31 127 110 120 4105 7 12 11 12 2 11 3 2 10 346 27 23 11 10 127 113 3 90 1124 731 1125 113 90 120 471 133 110 150 445 75 114 350 124 111 190 446 27 23 12 31 127 111 190 446 27 23 13 123 120 159 346 71 483 72 17 16 30 23 46 11 100 31 247 130 124 111 100 427 23 96 11 10 124 1139 124 141 433 1120 41 41 423 1123 123 450 90 112 411 753 113 91 120 146 25 12 30 111 91 427 12 101 247 113 111 110 44 27 12 111 24 11 31 110 144 110 132 113 200 139 646 11 191 241 110 142 110 14		8						· ·					2788				25 1	101										6694		3167	
223       133       121       133       134       124       135       561       156       561       454       68       373       120       137       125       116       567       146       68       375       125       666       188       666       188       666       188       666       186       68       455       75       144       665       759       131       111       11       17       2       1       1       1       1       0       6       43       37       125       666       878       575       156       849       571       136       131       109       673       759       13       111       11       17       2       1       1       7       2       0       1       0       7       2       1       1       17       2       1 <td></td> <td>13</td> <td></td> <td></td> <td></td> <td></td> <td></td> <td></td> <td></td> <td></td> <td></td> <td>10</td> <td>92</td> <td></td> <td></td> <td></td> <td>9</td> <td>240</td> <td></td> <td></td> <td></td> <td></td> <td></td> <td></td> <td></td> <td></td> <td></td> <td>227</td> <td></td> <td>174</td> <td></td>		13										10	92				9	240										227		174	
86         253         219         1315         237         216         1161         566         366         366         366         356         356         356         356         356         356         356         355         1111         111         111         37         111         11         111         37         111		2										4	591				17 7	1359			·							6654		3732	
528         2396         216         880         880         555         563         312         4123         4124         77         4144         77         774         419         777         110         77         2         4         -         2         3         2         1         1         1         1         0         6         375         151         113         100         6         43         677         376         950         500         503         532         113         10         1         2         4         -         2         3         2         1         1         1         0         6         33         381         123         100         10         17         2         4         3         2         10         0         4         3         2         11         43         345         133         390         143         375         101         300         513         300         513         300         513         301         310         325         113         306         313         306         310         325         111         310         310         1111         110         325		5										m	250				9 2	399										1484		425	
$ \begin{array}{ c c c c c c c c c c c c c c c c c c c$		5						· ·		-		×	1213				4	1427								64		5036		3759	_
117 467 418 3748 553 337 248 806 45 1377 555 442 522 200 425 547 220 1011 247 1343 399 1437 2 000 - 133 381 1255 566 788 853 45 9 123 91 103 109 674 43 75 73 245 101 247 1343 399 1413 2 900 - 133 381 125 566 788 853 45 9 512 9 512 9 510 631 457 73 73 110 5 95 587 106 951 457 73 75 110 5 95 587 106 73 73 9 217 8 14 905 53 138 116 4 0 146 265 30 232 126 534 2 124 133 - 132 59 186 345 172 71 6 302 309 512 39 217 8 14 905 53 134 8 12 9 368 347 9 556 13 81 29 051 857 33 255 134 8 197 365 66 955 367 55 66 758 753 752 9 581 73 75 260 753 959 513 73 269 197 187 440 950 586 07 259 593 68 197 655 30 222 126 53 15 25 124 135 314 405 - 944 955 564 712 77 175 955 874 103 906 537 137 955 134 8 192 355 134 8 192 355 134 8 192 355 134 8 192 355 134 8 137 356 139 766 66 951 511 749 555 134 758 156 166 756 1746 793 366 501 129 475 373 245 197 186 645 3 157 135 248 991 1537 132 173 126 1936 129 412 393 114 1069 53 73 73 253 313 45 71 153 124 136 1294 1239 114 1069 53 73 124 137 520 366 501 112 194 239 114 1069 555 11 379 2566 155 11 379 2202 236 650 122 470 375 66 44 124 1357 1870 156 64 553 173 831 245 217 132 11 12 11 13 11 3 - 9 9 9 5 7 2 4 0 6 6 422 13 134 512 533 745 715 892 536 11350 447 875 469 9 - 4085 801 29 255 1137 920 255 3617 1350 447 875 469 9 - 4085 414 166 955 255 101 141 142 155 1051 944 237 231 133 145 252 233 114 175 180 245 391 244 33 355 13 233 355 13 235 2		~										0	0				I	0										3		4	
120         46         477         3798         570         338         112         6         68         347         570         100         611         457         74           120         466         457         3798         570         338         1123         153         112         173         381         173         112         717         71         505         561         573         723         121         373         381         123         133         133         343         121         753         561         561         507         553         553         553         573         573         573         521         531         343         121         753         561         561         507         553         535         551         564         560         563         507         343         571         531         431         1053         343         710         553         343         710         553         343         710         553         344         1166         73         723         561         573         521         144         106         73         523         514         1065         565         561		5										4	220				2 73	I										1013		674	
88         167         160         525         102         132         242         12         478         112         80         75         511         160         525         102         132         52         163         157         53         729         110           73         301         312         525         162         302         319         302         531         319         306         537         231         319         305         531         319         306         537         321         131         306         537         531         319         306         531         307         518         306         531         307         518         306         517         361         319         306         531         307         518         306         511         307         518         306         151         306         141         337         311         306         337         131         306         337         131         306         337         131         306         337         131         306         337         131         306         337         131         306         337         321         311		56											231				3 3	9006										1009		631	
79         330         302         2139         499         256         386         732         72         1303         388         580         410         6         305         253         381         135         381         132         6         135         131         120         1367         1304         387         251         381         365         551         14         105         561         560         151         135         136         130         1366         1304         135         1394         135         135         13         381         135         13         352         135         141         105         194         105         136         436         156         500         88         17         156         500         88         11         345         11         345         11         345         11         345         140         96         37         355         13         435         140         96         375         148         13         13         355         13         355         13         355         13         355         13         355         13         355         13         355         13		15											146				4	124										512		217	
438         1941         1817         6801         557         2532         315         7071         566         560         557         1258         255         1258         255         1258         255         1258         255         1258         255         1258         255         1531         351         371         351         351         556         566         566         566         566         566         566         566         566         566         566         566         561         567         566         566         566         561         566         566         561         567         566         566         566         566         566         566         566         566         567         566         566         575         557         154         806         557         1546         566         566         573         566         566         573         567         566         566         566         573         566         566         573         567         566         566         573         576         567         576         566         573         576         567         576         566         171         723		÷											305				1 10	375										1005		729	
81 402 372 2701 870 307 566 896 151 1873 426 1183 318 145 327 511 4 314 1002 428 984 356 1557 1 564 560 186 1024 1045 - 934 495 264 11 1350 1294 1239 3114 1069 32 72 1247 359 2131 4237 1728 294 361 57 683 457 123 75 832 174 399 557 11 27 758 357 75 154 800 118 75 835 775 154 800 118 77 88 757 153 87 172 758 357 751 564 560 186 1024 1059 25 557 1 357 458 77 172 758 373 1495 2256 - 306 11 875 832 7743 99 564 20 62 373 141 1050 327 744 12 308 775 154 800 155 576 1 375 758 757 1172 11 12 11 3 - 9 9 5 7 2 4 10 0 5 1 366 25 560 165 11 566 29 560 124 7019 227 2 90 358 8 472 195 557 1 157 480 264 388 306 - 3 469 482 424 33 355 11 22 11 22 11 3 - 9 9 7 5 2 4 0 0 5 4 12 182 11 32 11 3 - 9 9 7 5 2 4 10 0 5 6 131 366 29 550 717 400 920 9345 165 5906 6 175 166 94 151 260 93 9346 124 393 1149 227 2 90 368 84 73 105 1049 80 61 205 3107 144 124 27 2 90 356 199 1438 1539 450 9 5 342 143 320 310 130 194 277 2 90 358 171 350 1467 873 489 264 388 306 - 3 469 482 424 33 355 112 12 11 2 11 3 - 9 9 9 5 2 2 4 0 5 6 5 356 11 343 139 1294 144 832 482 9 488 - 425 424 33 355 112 128 113 3 - 9 9 9 5 7 2 4 10 9 16 13 1360 457 568 307 3181 134 1281 5690 6 173 0945 1155 906 6 173 046 124 329 310 734 124 25 - 391 3707 70 85 563 113 142 25 - 5 91 3707 70 85 565 113 142 25 - 5 91 3707 70 85 565 113 142 25 - 5 91 3707 70 85 565 11 423 25 3181 114 1 2812 6642 276 654 145 3055 3161 1423 2393 124 128 593 746 124 3293 114 292 - 2391 713 246 124 3297 71 28 114 99 33 2 261 438 391 - 2591 118 18 2640 420 1669 611 555 260 199 190 397 123 319 1294 144 252 - 391 3707 70 85 565 402 23 318 104 237 128 564 23 373 142 265 3181 144 281 2664 276 664 476 121 772 931 946 124 3293 174 256 2 391 - 2591 118 18 2664 276 664 970 970 85 706 1479 091 613 554 208 473 765 1772 931 946 1243 2391 743 245 5 414 232 255 566 40 223 316 144 252 - 2391 742 264 388 766 402 243 64 24 24 352 3790 46 124 373 24 55 3790 46 124 373 24 55 3791 46 101 772 223 880 144 455 - 2391 712 81 18 88 746 74 61 1772 92 318 924 124 250 770 85 107 70 85 107 70 85 75 366 40 223 112 14 208 254 264 373		-66			-					-			763				52 3	1225										3046		2318	
180         500         455         313         423         172         205         054         571         153         345         172         153         345         172         153         345         172         105         934         -         226         388         12         467         141         239         114         105         107         688         173         337         345         117         480         264         382         134         353         133         355         133         355         133         355         133         355         133         355         133         355         133         355         133         355         133         355         133         355         133         355         133         355         135         355         135         355         135         366         346         341         105         103         103         364         135         356         133         365         113         135         146         141         233         355         133         365         135         366         346         325         361         355         335         335         335		6											314				57 1	564										1243		928	
$ \begin{array}{cccccccccccccccccccccccccccccccccccc$		91											435				26 1	748										2393		1069	
$ \begin{array}{cccccccccccccccccccccccccccccccccccc$		78											308				9 1	677										1743		634	
4       13       15       58       12       5       8       9       5       11       12       11       12       11       2       11       3       9       5       2       4       0       6         442       1482       1273       5616       511       3667       25       5630       1534       1293       506       6       248       1293       3565       35       3617       153       483       513       5667       25       5630       164       118       818       3544       52       44       10       7       105       104       935       5617       154       1560       308       731191       1291       1294       144       852       50706       4       154       1560       308       74       118       818       344       505       512       506       512       306       512       306       512       306       512       306       512       326       318       114       452       -393       3177       70       55       52       54       1377       70       70       55       52       54       1377       70       55       56       <		4											06				1	337										424		355	
442       1482       123       561       820       66       1248       1239       302       955       5617       1350       1467       875       469       9       -       4085       413       561       235       127       128       1350       1350       1350       1350       1486       575       361       1357       1498       1555       906       6       1248       1239       302       955       131       361       3707       708       859       105       555       127       128       555       127       128       555       127       128       555       131       155       560       6       1248       1550       567       1484       505       512       632       1434       505       512       1307       70       857       567       1367       1484       505       512       639       170       505       514       143       505       512       639       170       505       514       138       1164       905       514       437       510       109       914       1323       241       257       70       18       144       250       105       105       105 </td <td></td> <td>9</td> <td></td> <td></td> <td></td> <td></td> <td></td> <td></td> <td></td> <td></td> <td></td> <td>_</td> <td>2</td> <td></td> <td></td> <td></td> <td>0</td> <td>9</td> <td></td> <td></td> <td></td> <td></td> <td></td> <td></td> <td></td> <td></td> <td></td> <td>ŝ</td> <td></td> <td>4</td> <td></td>		9										_	2				0	9										ŝ		4	
356       1591       1438       5530       717       566       405       3912       74       799       1016       609       611       505       507       744       11       88       3542       284       4374       562       20706       4       1514       1504       1414       852       485       -       4252       438       2929       105       509       744       11       818       3542       284       4374       565       20706       4       1514       1504       1414       852       9485       -       4252       438       2992       105       59       54       1317       505       5046       1243       529       1314       4252       -       39177       70       85         50       101       102       109       109       109       109       109       109       139       73       287       1377       70       85       50       11       188       575       541       181       188       555       561       177       505       306       4377       70       85       556       118       437       71       2675       161       170       70		18								-			1033				90	1248										4314		2953	
580         1613         1420         6319         767         1665         524         544         505         3         1013         1009         511         1005         546         1243         2391         743         424         5         4314         4525         -         913         770         70         85           520         171         162         450         56         54         113         75         81         4         160         306         19         82         65         103         109         512         1099         512         1003         394         1243         54         4         445         2         311         45         84         11         45         2         54         113         75         81         4         160         306         19         82         65         0         09         59         53         261         433         11         8         70         70         85           450         165         453         174         2         57         516         174         255         357         54         73         74         45         25         301		5										=	818				90	1514										4757		2992	
02       171       102       450       73       656       64       651       65       65       65       66       19       109       199       37       287       81       144       99       33       2       66       438       391       -       259       17       18         450       1853       1655       456       160       306       19       182       657       616       174       373       287       81       114       99       33       2       561       438       391       -       259       17       18         450       1853       1655       456       5167       147       3732       425       357       45       454       651       371       259       -       101       78       18       114       199       33       2       201       307       59       -       101       18       77       2453       3707       259       -       101       78       17       18       77       18       77       265       117       173       373       35       423       353       109       050       64       450       50       141		S 8					_	-				-	2812				- e 2 9	101												2015	
02 1/1 102 450 450 45 450 75 05 44 1720 57 47 15 75 167 174 51 57 3167 174 51 57 3167 174 51 57 57 59 4 51 517 729 2318 928 1096 54 355 45 55 392 3707 259 - 101 78 75 155 155 455 45 255 46 23 317 759 2518 55 455 40 23 31 79 251 29 15 9 15 9 15 9 15 17 7 68 7 110 12 131 36 43 45 8 8 21 75 2318 928 1096 64 799 01 73 770 259 - 101 78 72 151 25 255 45 256 40 23 31 729 1729 15 9 15 9 15 9 15 9 15 17 7 68 7 110 12 131 36 43 45 8 12 131 0 127 105 70 11 101 - 8 11 11 40 39 229 163 49 361 77 291 172 31 173 46 26 50 66 5 33 73 462 96 39 115 2 72 74 14 110 134 216 72 62 23 6 128 92 85 18 78 8 -								-					7107								•							100		020	
450 1853 1655 4656 402 473 537 5706 61 4790 90 613 524 208 473 714 2 653 5101 14 5752 452 5739 4 674 651 217 229 2 187 592 2 953 5107 250 2 17 20 12 101 2 12 28 26 2 656 40 23 31 80 6 1470 291 51 5 5 5 3 1 7 68 7 110 12 131 36 4 54 64 651 2 23 20 13 0 127 105 70 11 101 - 8 1 1 40 39 229 163 49 361 17 291 172 31 173 46 25 06 5 33 73 462 96 39 115 2 72 74 14 110 134 216 72 62 23 6 128 92 88 18 78 8 - 1 140 39 229 163 49 361 17 291 172 31 173 46 25 06 65 33 73 462 96 39 115 2 72 74 14 110 134 216 72 62 23 6 128 92 88 18 78 8 - 1 140 39 229 163 49 361 172 31 173 46 25 06 65 33 73 462 96 39 115 2 72 74 14 110 134 216 72 62 23 6 128 92 88 18 78 8 - 1 140 39 229 163 49 361 172 31 173 46 25 06 65 33 73 462 96 39 115 2 72 74 14 110 134 216 72 62 23 6 128 92 88 18 78 8 - 1 140 39 229 163 49 361 172 31 173 46 25 06 65 33 73 462 96 39 115 2 72 74 14 110 134 216 72 62 23 6 128 92 88 18 78 8 - 1 140 39 229 163 49 361 172 31 173 46 25 06 65 33 73 462 96 39 115 2 72 74 14 110 134 216 72 62 23 6 128 92 88 18 78 8 - 1 140 39 229 162 74 14 110 134 216 75 62 23 6 128 92 85 18 78 8 - 1 110 140 39 216 75 62 24 110 134 216 75 62 24 110 134 216 75 65 28 74 18 110 75 65 28 74 18 110 75 65 28 74 18 78 78 78 78 78 78 78 78 78 78 78 78 78		5										4 (																1650		607	
2 28 26 2636 40 23 31 80 6 146 22 19 15 9 15 31 1 7 68 7 110 12 131 36 43 45 8 21 55 35 32 20 13 0 127 105 70 11 101 - 11 40 39 229 163 49 361 77 291 172 31 173 46 26 50 66 5 33 73 462 96 39 115 2 72 74 14 110 134 216 72 62 23 6 128 92 85 18 78 8		22										7	/ 00				4	6/4						200	4			3/0/		I	
11 40 39 229 163 49 361 77 291 172 31 173 46 26 50 66 5 33 73 462 96 39 115 2 72 74 14 110 134 216 72 62 23 6 128 92 85 18 78 8		35										-	2				1 36	43						13	0			70		101	~
		6										S	33				5 2	72						23	6 1			85		78	-



## ACL 2023 Responsible NLP Checklist

## A For every submission:

- A1. Did you describe the limitations of your work?
   In the Limitations section after the Conclusion & Future Works
- A2. Did you discuss any potential risks of your work?
   In the Limitations and Ethical Considerations sections after the Conclusion & Future Works
- A3. Do the abstract and introduction summarize the paper's main claims? *Section 1*
- A4. Have you used AI writing assistants when working on this paper? *Left blank.*

## **B ☑** Did you use or create scientific artifacts?

Section 2

- ☑ B1. Did you cite the creators of artifacts you used? Section 5 and Appendix C
- B2. Did you discuss the license or terms for use and / or distribution of any artifacts? In the Ethical Considerations section after the Conclusion & Future Works
- B3. Did you discuss if your use of existing artifact(s) was consistent with their intended use, provided that it was specified? For the artifacts you create, do you specify intended use and whether that is compatible with the original access conditions (in particular, derivatives of data accessed for research purposes should not be used outside of research contexts)? In the Ethical Considerations section after the Conclusion & Future Works
- B4. Did you discuss the steps taken to check whether the data that was collected / used contains any information that names or uniquely identifies individual people or offensive content, and the steps taken to protect / anonymize it?
  The dataset is a derivative of a previous work that has already addressed the aforementioned issues.

The dataset is a derivative of a previous work that has already addressed the aforementioned issues.

- B5. Did you provide documentation of the artifacts, e.g., coverage of domains, languages, and linguistic phenomena, demographic groups represented, etc.? *Figure 6*
- B6. Did you report relevant statistics like the number of examples, details of train / test / dev splits, etc. for the data that you used / created? Even for commonly-used benchmark datasets, include the number of examples in train / validation / test splits, as these provide necessary context for a reader to understand experimental results. For example, small differences in accuracy on large test sets may be significant, while on small test sets they may not be. *Table 4*

# C ☑ Did you run computational experiments?

Sections 5 and 6

C1. Did you report the number of parameters in the models used, the total computational budget (e.g., GPU hours), and computing infrastructure used?

In the Ethical Considerations section after the Conclusion & Future Works, and Appendix C

The Responsible NLP Checklist used at ACL 2023 is adopted from NAACL 2022, with the addition of a question on AI writing assistance.

- ✓ C2. Did you discuss the experimental setup, including hyperparameter search and best-found hyperparameter values?
   Section 5 and Appendix C
- C3. Did you report descriptive statistics about your results (e.g., error bars around results, summary statistics from sets of experiments), and is it transparent whether you are reporting the max, mean, etc. or just a single run? *Figures 4, 5, 8, 9, 10, and 11*
- C4. If you used existing packages (e.g., for preprocessing, for normalization, or for evaluation), did you report the implementation, model, and parameter settings used (e.g., NLTK, Spacy, ROUGE, etc.)? Section 5

**D D i D id you use human annotators (e.g., crowdworkers) or research with human participants?** *Section 3* 

- ✓ D1. Did you report the full text of instructions given to participants, including e.g., screenshots, disclaimers of any risks to participants or annotators, etc.? Section 3
- D2. Did you report information about how you recruited (e.g., crowdsourcing platform, students) and paid participants, and discuss if such payment is adequate given the participants' demographic (e.g., country of residence)?
   In the Ethical Considerations section after the Conclusion & Future Works
- ☑ D3. Did you discuss whether and how consent was obtained from people whose data you're using/curating? For example, if you collected data via crowdsourcing, did your instructions to crowdworkers explain how the data would be used?

In the Ethical Considerations section after the Conclusion & Future Works

- ☑ D4. Was the data collection protocol approved (or determined exempt) by an ethics review board? *Not applicable.* □
- ✓ D5. Did you report the basic demographic and geographic characteristics of the annotator population that is the source of the data? Section 3