Contextual Distortion Reveals Constituency: Masked Language Models are Implicit Parsers

Jiaxi Li and Wei Lu

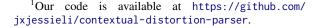
StatNLP Research Group Singapore University of Technology and Design jiaxi_li@mymail.sutd.edu.sg, luwei@sutd.edu.sg

Abstract

Recent advancements in pre-trained language models (PLMs) have demonstrated that these models possess some degree of syntactic awareness. To leverage this knowledge, we propose a novel chart-based method for extracting parse trees from masked language models (LMs) without the need to train separate parsers. Our method computes a score for each span based on the distortion of contextual representations resulting from linguistic perturbations. We design a set of perturbations motivated by the linguistic concept of constituency tests, and use these to score each span by aggregating the distortion scores. To produce a parse tree, we use chart parsing to find the tree with the minimum score. Our method consistently outperforms previous state-of-the-art methods on English with masked LMs, and also demonstrates superior performance in a multilingual setting, outperforming the state of the art in 6 out of 8 languages. Notably, although our method does not involve parameter updates or extensive hyperparameter search, its performance can even surpass some unsupervised parsing methods that require fine-tuning. Our analysis highlights that the distortion of contextual representation resulting from syntactic perturbation can serve as an effective indicator of constituency across languages.¹

1 Introduction

Constituency parsing is a fundamental task in natural language processing (NLP) that involves uncovering the syntactic structure of a sentence by identifying the constituents it is composed of. While supervised constituency parsing methods necessitate the utilization of a labeled dataset containing sentences and their corresponding constituency parses, unsupervised methods for generating syntax trees emerge because manual annotation is labor-intensive and requires specialized linguistic



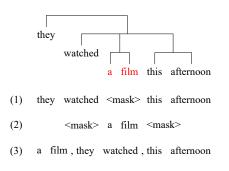


Figure 1: Example sentence and its constituency tree. We list perturbed sentences after substitution (1), decontextualization (2), and movement (3).

knowledge. One line of work for unsupervised constituency parsing involves designing an objective function that enables the model to infer the hierarchical structure of language from the unannotated text (Kim et al., 2019b,a; Drozdov et al., 2019; Yang et al., 2021). An alternative approach, known as Constituency Parse Extraction from Pretrained Language Models (CPE-PLM), involves extracting parse trees from pre-trained language models without fine-tuning in an unsupervised manner (Kim et al., 2020; Wu et al., 2020; Kim et al., 2021). The main motivation for CPE-PLM is the assumption that pre-trained language models contain implicit syntactic knowledge learned during the pre-training stage. This knowledge can then be used to directly predict parse trees, eliminating the need for task-specific fine-tuning. While CPE-PLM systems have been shown to produce parse trees that resemble manually annotated ones, they have also been found to have lower performance than the first line of work.

In this paper, we propose a simple yet effective CPE-PLM approach to bridge the performance gap between these two methods by input perturbations designed based on the intuition of constituency tests. Linguists use constituency tests to determine whether a span of words forms a constituent in a sentence. One common constituency test is the substitution test which replaces the span of words with a single pronoun (such as "it" or "they") and checks if the sentence is still grammatical. For example, in Figure 1, the span "a film" can be replaced with the pronoun "it", resulting in the sentence "they watched it this afternoon," which is still grammatical. This suggests that "a film" is likely a constituent. Our goal in this work is to maximally explore the capabilities of PLMs to induce grammar by themselves. Specifically, we focus on masked LMs and leverage the inherent properties of the mask token prediction pre-training objective. The main idea is to make pre-trained language models think like linguists, such that with constituency tests, span-level scores reflecting the likelihood of a span being a constituent can be obtained.

The evaluation of constituency tests traditionally relies on grammaticality judgments. Cao et al. (2020) trained a classifier that can make grammaticality decisions with external data. In contrast, our approach assesses the degree of alternation in contextual representations resulting from manipulations akin to those used in constituency tests. We hypothesize that, when the context of a span is manipulated, the contextual representations of constituents will exhibit minimal alteration compared to those of distituents (non-constituents). We refer to these manipulations as perturbations, as our method measures the sensitivity of the representations to these changes. We define three perturbations and for each perturbation, we alter the input sentence and compare the representations of the perturbed sentences to that of the original. The three perturbations on an example span are illustrated in Figure 1. By applying perturbations to each span of words within the input sentence, we generate scores indicating the likelihood of each span being a constituent.

To evaluate the effectiveness of our approach, we compare it with existing methods for extracting parse trees from PLMs without fine-tuning (Section 4). Our model improves over the previously published best result by a large margin. In a multilingual setting, our model surpasses the previous state of the art in 6 out of 8 languages. Our model even outperforms some unsupervised parsing methods that require parameter updates, highlighting the effectiveness of our approach.

Our main contributions can be summarized as follows:

- We propose a novel, simple and effective method for extracting constituency trees from masked LMs based on linguistic perturbations.
- We demonstrate that our proposed method achieves new state-of-the-art results under the *no parameter update* setting on the standard English dataset and 6 out of 8 languages from a multilingual dataset with a significantly smaller hyperparameter search space than previous methods.
- Our work identifies the crucial elements that benefit the overall performance gain and highlights the potential of utilizing perturbations on masked LMs for understanding the underlying structure of language.

2 Related Work

Unsupervised Constituency Parsing. Early works on unsupervised constituency parsing focused on building generative models such as probabilistic context-free grammars (PCFGs) (Carroll and Charniak, 1992) and constituent-context model (Klein and Manning, 2002) with expectation-maximization (EM). More recent approaches have shown improvement by parameterizing PCFGs with neural networks and enhancing the model via latent variables (Kim et al., 2019a; Zhu et al., 2020). Instead of a generative model over sentences and trees, Clark (2001) identified constituents based on span statistics. Our method is relevant to the above in that constituents appear in constituent contexts.

Recent works have attempted to induce structural bias by constraining the flow of information in neural networks. Examples include the Parsing-Reading-Predict Network (PRPN) (Shen et al., 2018), the Ordered Neuron (ON) model (Shen et al., 2019), and Tree transformer (Wang et al., 2019). Models with latent tree variables can also be seen as manipulating the information flow. The unsupervised recurrent neural network grammar (URNNG) (Kim et al., 2019b) and the Deep Inside-Outside Recursive Autoencoder (DIORA) (Drozdov et al., 2019) optimized an autoencoder objective through latent tree variables.

On the other hand, Cao et al. (2020) designed an unsupervised parser by specifying a set of transformations inspired by constituency tests and trained a classifier on the external raw text of 5 million sentences from English Gigaword (Graff and Cieri, 2003) to make grammaticality decisions. Our work builds upon this approach by utilizing constituency tests to obtain span scores. However, our method differs in that it is free from parameter updates and does not require the training of a grammaticality model on external data.

Constituency Parse Extraction from Pre-trained Language Models. Inducing the parse tree of an input sentence with pre-trained language models without training is a rising line of research recently. MART (Wu et al., 2020) measured the impact a word has on predicting another word using BERT's hidden states and parsed by finding the best splitting point recursively. Our work is similar to their notion of perturbation and parse, while we adopt stronger prior knowledge with constituency tests and we focus on the span-level constituency.

Kim et al. (2020) calculated syntactic distances of adjacent words using intermediate hidden states and the attention distributions. Li et al. (2020) ranked Transformer attention heads and created an ensemble of them for parsing. Kim et al. (2021) and Kim (2022) further improved over Kim et al. (2020) by a chart-based method and top-K ensemble and extended the approach to different languages by applying multilingual PLMs. Our method has a clear advantage over existing approaches by leveraging the masked LMs pre-training objective implicitly with models like BERT (Devlin et al., 2019) and RoBERTa (Liu et al., 2019). While previous works can be generalized to a wider range of pre-trained models, our method requires minimal hyperparameter search and consistently achieves superior results.

3 Approach

3.1 Perturbations

We specify a set of perturbations that are based on the linguistic concept of constituency tests (de Marcken, 1996). These perturbations involve a set of transformation functions, a masked LM, and a function d for calculating the distortion of the representation of a targeted span. Each transformation function takes in a sentence and a targeted span and outputs a new sentence. The masked LM takes in a sequence of words of length T and outputs representations from the *l*-th layer $\mathbf{H} = [\mathbf{h}_1, ..., \mathbf{h}_T]$, where $\mathbf{h}_t \in \mathbb{R}^d$ is the contextualized representation for word t. The distortion function compares the change in the representation of the targeted span that results from the application of the transformation function. Our distortion function is formalized as $d : (\mathbf{H}, \tilde{\mathbf{H}}) = ||\mathbf{H} - \tilde{\mathbf{H}}||^2/T$, where $|| \cdot ||$ is the matrix 2-norm (i.e., Frobenius norm). Alleman et al. (2021) used the Frobenius norm to measure the distortion of contextual representations and observed the results of different norms to be similar. Our preliminary experiments show that the squared Frobenius norm performs slightly better than the Fronenius norm possibly due to its ability to amplify matrix differences and better distinguish constituents and distituents. We conduct an ablation study comparing these two norms in Section 4.5.

We focus on the sensitivity of a span's representation towards each perturbation because it may give us evidence about whether the span is a constituent. Specifically, we define three perturbations to obtain the overall distortion score for each span in a sentence.

Substitution Substitution is a common type of constituency test that involves replacing the span of words with a single pronoun (such as "*it*" or "*they*"). If the resulting sentence is still grammatically correct while maintaining the meaning, then the span of words forms a constituent. Instead of measuring the grammaticality change, we measure the representational distortion by substitution transformation. Specifically, the transformation function replaces the target span of words $[x_i, ..., x_j]$ with a single mask token. Then we input the perturbed sentence into the pre-trained language model to obtain the representation:

$$\tilde{\mathbf{H}} = \begin{bmatrix} \tilde{\mathbf{h}}_1, ..., \tilde{\mathbf{h}}_{i-1}, \tilde{\mathbf{h}}_{mask}, \tilde{\mathbf{h}}_{j+1}, ... \tilde{\mathbf{h}}_T \end{bmatrix}.$$
(1)

We calculate the representational distortion of the surrounding text of this span:

$$d_{sub} = d(\mathbf{H} \setminus \{\mathbf{h}_i, ..., \mathbf{h}_j\}, \mathbf{H} \setminus \{\mathbf{h}_{mask}\}).$$
(2)

The intuition is that if a span of text constitutes a grammatical unit, then the surrounding text's representation should be relatively independent of the span. We use a single mask token to replace the targeted span as the masked language models (LMs) are pre-trained with the objective to predict the mask token. This way, while there are many choices of the single word that can replace the constituent, we allow the model to decide on the replacement word for the constituent given the context. **Decontextualization** Another way that linguists use to determine constituency is the standalone test, also known as the answer fragment test. It checks if the span of words can appear alone as a sentence fragment in response to a question. Our observations indicate that standalone answers often convey the same meaning as they do in their original sentence. Therefore, we hypothesize that the representation of a constituent without context should resemble its representation in the original sentence. We decontextualize the span by masking its surrounding context instead of directly removing all the surrounding tokens. This allows us to inform the LM that the span is surrounded by an unknown context. As the context surrounding a constituent is usually a structured unit in a sentence, we assume it can be replaced by a single word such that the meaning of the constituent changes little. Formally, for the span $[x_i, ..., x_i]$, we mask the context of it and feed it to the pre-trained model to obtain

$$\tilde{\mathbf{H}} = \left[\mathbf{h}_{\text{mask}_1}, \tilde{\mathbf{h}}_i, ..., \tilde{\mathbf{h}}_j, \mathbf{h}_{\text{mask}_2}\right].$$
 (3)

The distortion score is then

$$d_{dc} = d(\mathbf{H}\left[i:j\right], \tilde{\mathbf{H}} \setminus \{\tilde{\mathbf{h}}_{\text{mask}_1}, \tilde{\mathbf{h}}_{\text{mask}_2}\}).$$
(4)

Movement Movement is yet another common method to determine constituency. It involves moving the span of words to a different location in the sentence and seeing if the resulting sentence is still grammatically correct. Similar to the aforementioned methods, instead of checking if the resulting sentence is grammatical, we measure the representational distortion caused by the movement transformation. We calculate distortion scores for both front movement and end movement. For a targeted span $[x_i, ..., x_j]$, the movement transformation leads to $[x_i, ..., x_j, x_1, ..., x_{i-1}, x_{j+1}, ..., x_T]$ and $[x_1, ..., x_{i-1}, x_{j+1}, ..., x_T, x_i, ..., x_j]$. Then with the pre-trained language model, we obtain

$$\tilde{\mathbf{H}}_{\text{front}} = \left[\tilde{\mathbf{h}}_{i}, ..., \tilde{\mathbf{h}}_{j}, \tilde{\mathbf{h}}_{1}, ..., \tilde{\mathbf{h}}_{i-1}, \tilde{\mathbf{h}}_{j+1}, \tilde{\mathbf{h}}_{T}\right]$$
(5)

$$\mathbf{H}'_{\text{end}} = \begin{bmatrix} \mathbf{h}'_1, ..., \mathbf{h}'_{i-1}, \mathbf{h}'_{j+1}, ..., \mathbf{h}'_T, \mathbf{h}'_i, ..., \mathbf{h}'_j \end{bmatrix}$$
(6)

Each movement splits the sentence into three spans. To make the split more explicit to the pretrained language model, we add a comma between spans to separate them. We calculate the distortion of each movement of the span by summing up the three distortion scores. Therefore, the distortion score is

$$d_{move} = d_{frontmove} + d_{endmove}$$

= $d(\mathbf{H} [1:i-1], \tilde{\mathbf{H}} [1:i-1])$
+ $d(\mathbf{H} [i:j], \tilde{\mathbf{H}} [i:j])$
+ $d(\mathbf{H} [j+1:T], \tilde{\mathbf{H}} [j+1:T])$ (7)
+ $d(\mathbf{H} [1:i-1], \mathbf{H}' [1:i-1])$
+ $d(\mathbf{H} [i:j], \mathbf{H}' [i:j])$
+ $d(\mathbf{H} [j+1:T], \mathbf{H}' [j+1:T]).$

For each span in a sentence, we apply the aforementioned three perturbations and score each span by averaging the span-level contextual distortion yielded from perturbations²

$$d = \frac{1}{L}(d_{sub} + d_{dc} + d_{move}), \qquad (8)$$

where L denotes the number of span-level contextual distortion scores.³ It is worth noting that the decontextualization and movement perturbations align with the intuition of Wu et al. (2020). They suggest that words within a constituent have significant interaction with each other, while words that are syntactically far apart have minimal interaction. In our approach, we assume that the representation of a word is primarily affected by its syntactically local context, i.e., the constituent that it appears in.

3.2 Parsing Algorithm

With the distortion score calculated for each span in a sentence, we describe how to obtain the parse tree in this section. In the supervised setting, Stern et al. (2017) and Kitaev and Klein (2018) showed that independently scoring each span and then choosing the tree with the best total score produced a simple yet very accurate parser. We apply a similar chart parsing approach to obtain the best tree given the span scores.

²Sequentially calculating the attention matrix for a sentence of length n is $O(n^4)$ computational complexity, but GPUs' parallel processing capabilities allow for O(1) sequential operations per tested span (as detailed in Section 4 of Vaswani et al. (2017)). Therefore, the time complexity to obtain the distortion scores for a sentence of length n with parallel attention matrix computation is $O(n^2)$.

³When the span is in the middle of the sentence, the three perturbations produce 8 span-level scores, with the movement perturbation contributing 6 of these scores. In contrast, when spans are not in the middle of the sentence, the movement perturbation yields only 4 scores as each front and end move splits the span by a comma into two. Therefore, averaging the scores mitigate this bias caused by the position of the spans.

We define the score s(T) of a tree T to be the sum of its normalized distortion scores denoted as $\hat{d}(i, j)$ spanning words i to j,

$$s(T) = \sum_{(i,j)\in T} \hat{d}(i,j).$$
(9)

One important step to make chart parsing work with our distortion scores is normalization. Our perturbations invoke inevitable bias towards the length of the span. If the length of the target span is relatively long, the distortion score will generally be small compared to shorter spans regardless of the constituency of the span, while distortion scores of spans of the same length are comparable with each other. Therefore, we normalize the distortion score over span lengths in each sentence such that scores of the same length are scaled individually to the unit norm. For span (i, j), whose distortion score is d(i, j), the normalized distortion score is:

$$\hat{d}(i,j) = \frac{d(i,j)}{\sqrt{\sum_{(i',j') \text{s.t.}j' - i' = j - i} d^2(i',j')}}$$
(10)

Since the distortion score is inversely proportional to the likelihood of a span being a constituent, we need to find the minimum-scoring tree. As with chart parsing with the standard CKY algorithm, the running time of this procedure is $O(n^3)$ for a sentence of length n.

The best score of a tree spanning i to j with k as the splitting point is defined to be the sum of the scores of the two subtrees and the current span's normalized distortion score. The recurrence relation used for finding the tree with the best score s^* spanning i to j is:

$$s^{*}(i,j) = \min_{k} \left[s^{*}(i,k) + s^{*}(k,j) + \hat{d}(i,j) \right]$$
(11)

Based on these optimal scores, we will then be able to use a top-down backtracking process to arrive at the optimal constituency tree, as our output.

4 **Experiments**

4.1 Setup

We conduct experiments on the English Penn Treebank (PTB) dataset (Marcus et al., 1993). To understand how our approach works across different languages, following prior research (Kim et al., 2021; Zhao and Titov, 2021), we also evaluate our approach on 8 different other languages, namely Basque, French, German, Hebrew, Hungarian, Korean, Polish, and Swedish, which are freely released within the SPMRL dataset⁴ (Seddah et al., 2013). The evaluation was performed using the F1 score, which was calculated with respect to the gold trees in the PTB test set (section 23) and the test sets for different languages in SPMRL⁵.

4.2 Implementation Details

For the English PTB dataset, the results of masked language models (BERT and RoBERTa) were reported. For the multilingual SPMRL dataset, the results of a multilingual version of the BERT-base model (M-BERT Devlin et al. (2019))⁶ were reported⁷. Our method uses a single hyperparameter, the layer of representation, and we select the optimal layer for each LM by evaluating parsing performance on the development set.

4.3 Parsing Performance on PTB

Table 1 presents the F1 scores obtained by our method in comparison to existing parsers that use pre-trained masked language models without undergoing parameter updates. It can be observed that our method consistently achieves superior performance compared to state-of-the-art methods under the same condition, with a substantial margin of improvement. It is noteworthy that our method has a significantly reduced search space for hyperparameters, with the layer index being our only hyperparameter. This is in contrast to the approach proposed by Kim et al. (2020), Kim et al. (2021), and Kim (2022) which have a larger number of hyperparameters to optimize including attention heads, layer, and distance metric, etc.

Wu et al. (2020) has the same hyperparameter search space as ours. They use a top-down approach to find the split point iteratively based on the "impact matrix", which captures the impact of inter-word relationships. Our method focuses on the span-level information and thus might be more suitable for constituency parsing, whereas their method may be more suitable for dependency parsing, because the constituency tree is more concerned with the syntactic role of words, by group-

⁴Dataset statistics can be found in Appendix A.1.

⁵Following prior research (Kim et al., 2019a, 2020), punctuation was removed, unary chains were collapsed before evaluation, the F1 score was calculated disregarding trivial spans, and the results reported are based on the unlabeled sentence-level F1.

⁶We use bert-base-multilingual-uncased.

⁷More details can be found in Appendix A.5.

Model	Method	Layer	S-F1	SBAR	NP	VP	РР	ADJP	ADVP
Development	Right-Branching	-	39.8	69	25	72	42	28	38
Baselines	Left-Branching	-	9.0	6	11	1	5	3	8
	Kim et al. (2020) (w/o bias)	9	32.4	28	42	28	31	35	63
	Kim et al. (2020)	9	42.3	45	46	49	43	41	65
DEDT	MART (Wu et al., 2020)	12	42.1	52	45	47	51	48	57
BERT _{base}	Kim et al. (2021)	-	42.7	-	-	-	-	-	-
	Kim (2022)	-	43.0	-	-	-	-	-	-
	Ours	10	49.0	49	65	39	74	46	64
	Kim et al. (2020) (w/o bias)	17	34.2	34	43	27	39	37	57
	Kim et al. (2020)	17	44.4	55	48	48	52	41	62
DEDT	MART (Wu et al., 2020)	16	42.9	50	47	49	50	46	57
$BERT_{large}$	Kim et al. (2021)	-	44.6	-	-	-	-	-	-
	Kim (2022)	-	45.0	-	-	-	-	-	-
	Ours	15	48.2	50	62	42	69	46	64
	Kim et al. (2020) (w/o bias)	9	33.8	40	38	33	43	42	57
	Kim et al. (2020)	8	42.1	51	44	44	55	40	66
D DEDT.	MART (Wu et al., 2020)	12	42.2	52	44	50	51	46	56
RoBERTa _{base}	Kim et al. (2021)	-	45.0	-	-	-	-	-	-
	Kim (2022)	-	45.4	-	-	-	-	-	-
	Ours	11	46.7	52	58	41	63	47	58
	Kim et al. (2020) (w/o bias)	14	34.1	29	46	30	37	28	40
	Kim et al. (2020)	12	42.3	40	50	43	44	48	56
D DEDT.	MART (Wu et al., 2020)	24	41.3	49	43	47	50	44	58
$RoBERTa_{large}$	Kim et al. (2021)	-	42.8	-	-	-	-	-	-
	Kim (2022)	-	47.2	-	-	-	-	-	-
	Ours	21	48.8	55	61	43	71	49	59
	PRPN (tuned) (Shen et al., 2018)	-	47.3	50	59	47	57	44	33
Od	ON (tuned) (Shen et al., 2019)	-	48.1	51	65	41	54	38	32
Other models with	N-PCFG (Kim et al., 2019a)	-	50.8	53	71	34	59	33	46
parameter update	C-PCFG (Kim et al., 2019a)	-	55.2	56	75	42	69	40	53
	CT (w/o self-training) (Cao et al., 2020)	-	48.2	23	60	33	57	66	62

Table 1: Parsing performance (S-F1) and label recall on English PTB with four masked LMs. We present results of Kim et al. (2020) with and without the right-branching bias. $BERT_{base}$ results for the MART method are from Wu et al. (2020). We run their code to produce results for other models by changing the masked LM. Kim (2022) proposed 5 variations to their method and we present the one with the best-averaged performance across LMs.

ing them into constituent spans, while the dependency tree is more concerned with the grammatical relationship between words, by connecting them with edges.

Additionally, our method even surpasses some unsupervised constituency parsing methods with parameter-update including PRPN (Shen et al., 2018) and ON (Shen et al., 2019). Our best result is approaching Neural PCFG (N-PCFG) and Compound PCFG (C-PCFG) (Kim et al., 2019a). Notably, our best model even outperforms Cao et al. (2020) without self-training, where they used an external unlabeled large dataset to train a grammar model built on top of RoBERTa-base with additional parameters.⁸

In addition to sentence-level F1 (S-F1), we re-

port label recall scores for six main types, namely SBAR, NP, VP, PP, ADJP, and ADVP. Notice that our model can significantly outperform other models in terms of the label recall of NP, PP, and ADVP as the semantic meaning of these phrases is usually independent of the context and our method is able to capture their representational change. While for other constituent types, we obtain comparable label recalls. This demonstrates that our method is effective in recognizing the main constituency types. In Section 5.2, we conduct a more detailed analysis of perturbations that lead to improvements in performance for different constituency types.

4.4 Parsing Performance on SPMRL

Table 2 shows the F1 scores on 8 languages from the SPMRL dataset. As baselines, we consider N-PCFG and C-PCFG, following prior work (Kim et al., 2021) as they can subsume naive baselines such as right or left-branching⁹. From the table,

⁸When iteratively refining their model using the selftraining strategy involving multiple iterations of parameter updates, they achieved an average S-F1 of 62.8. While our method is not comparable to such an approach, we believe our results can also be further boosted using a similar strategy, especially when a parameter-rich model (e.g., RNNG) is used for this step. We focus on establishing a strong parameterupdate-free approach in this work and leave such a direction to future explorations.

⁹We report the results from Zhao and Titov (2021) where they assume they have access to parses in the PTB development set to select the best hyperparameters following Kim

Method	Basque	French	German	Hebrew	Hungarian	Korean	Polish	Swedish	Average
N-PCFG [‡]	30.2	42.2	37.8	41.0	37.9	25.7	31.7	14.5	32.6
C-PCFG [‡]	27.9	40.5	37.3	39.2	38.3	27.7	32.4	23.7	33.4
Kim et al. (2021)	41.6	45.6	40.3	42.0	40.4	49.8	42.9	39.3	42.7
Kim (2022)	41.2	36.1	37.6	38.0	33.8	49.1	51.4	32.6	40.0
Ours	44.0	48.7	40.8	50.4	39.1	43.7	53.3	46.3	45.8

Table 2: Sentence F1 on the test set of 8 languages from the SPMRL dataset. ‡: results from Zhao and Titov (2021).

it can be observed that our method outperforms the previous state-of-the-art under the setting of no parameter update in 6 out of 8 languages and with significantly fewer hyperparameters¹⁰. Specifically, for Hebrew, Polish and Swedish, our method improves over the previous state-of-the-art by a large margin. Our average performance on 8 languages achieves 45.8 F1, an absolute improvement of 3.1 points over the previous best-published results under the same condition. Results of all languages surpass those of N-PCFG by 13.2 points and C-PCFG by 12.4 points on average. Overall, these results show that our method is robust and effective as compared to previous approaches across languages.

4.5 Ablation Studies

Operations to Combine Scores Distortion scores for each span are computed by summing scores from three distinct perturbations, an approach inspired by Cao et al. (2020). This summation operation assumes that different perturbations may provide complementary information, which could capture a wider range of constituency evidence. Aside from summation, alternative strategies to combine the scores generated by perturbations could be the minimum (assuming a span is a constituent if one test is decisive) or the maximum (assuming a span is not a constituent if at least one test is inconclusive). We conducted further experiments using the minimum and maximum methods to combine perturbation scores. As the scores from different perturbations may be on different scales, we normalized the scores produced by each perturbation before combining them. As shown in

et al. (2019a). This setting is the same as ours.

Model	sum+N	N+sum	N+min	N+max	F-norm
BERT _{base}	49.0	48.9	41.6	40.7	47.6
BERT _{large}	48.2	48.9	43.1	41.7	46.5
RoBERTabase	46.7	46.5	37.0	41.3	46.3
$RoBERTa_{large}$	48.8	46.3	38.6	39.7	47.5

Table 3: Parsing performance with perturbation combinations operations and F-norm as the matrix norm on the PTB test set. sum+N indicates summing the scores first before normalization, while N+sum means normalizing scores from each perturbation and then applying the sum operation.

Language	sum+N	N+sum	N+min	N+max	F-norm
Basque	44.0	41.9	36.8	36.6	45.1
French	48.7	48.7	35.9	42.6	50.3
German	40.8	45.8	35.0	42.4	40.3
Hebrew	50.4	50.4	37.3	43.2	51.1
Hungarian	39.1	41.9	30.6	37.9	38.1
Korean	43.7	44.8	40.6	40.3	41.6
Polish	53.3	52.0	44.9	45.2	53.8
Swedish	46.3	45.8	36.7	39.8	45.8
Average	45.8	46.4	37.2	41.0	45.8

Table 4: Parsing performance with perturbation combinations operations and F-norm as the matrix norm on the SPMRL test set.

Tables 3 and 4, these alternative methods perform less effectively than the summation method. One possible explanation is that the minimum or maximum methods may be overly sensitive to individual perturbations, potentially leading to an underestimation or overestimation of the true constituency score. In contrast, the summation method captures a more comprehensive view of the perturbations, thus reducing the influence of any single perturbation and enhancing overall scoring robustness. Our experiments also showed that whether the scores were normalized after or before the summation process did not significantly affect the results on the PTB dataset, and the latter even slightly improved the results for German, Hungarian, and Korean languages in the SPMRL dataset. These findings suggest that the method of summation, in calculating contextual distortion scores, serves as a robust mechanism for discerning constituents and distituents and that all perturbations contribute to effectively determining a span's constituency.

¹⁰In our case we only have one hyperparameter, while Kim (2022) and Kim et al. (2021) find the best combinations of attention head, layer, distance metric and create an ensemble of attention heads. We present the results from their work where the same pre-trained LM, M-BERT is used. They proposed multiple variations of their method and we present the one with the best-averaged performance. Note that Kim et al. (2021) proposed an ensemble of multiple PLMs to obtain better results and are not comparable with ours.

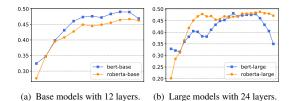


Figure 2: The layer-wise sentence-level F1 scores on the PTB test set.

Matrix Norms We present a comparison between the Frobenius norm and its squared variant for distortion calculation in contextual representations, motivated by superior preliminary results from the squared variant on the PTB dataset. Tables 3 and 4 show that the squared Frobenius norm consistently surpasses the conventional one on the PTB test set, though its efficacy on the SPMRL dataset is more varied. Despite this discrepancy, the inherent property of the squared Frobenius norm – its capacity to amplify the divergence between matrices – could potentially enable more precise identification of subtle yet important distinctions, such as those between constituents and distituents.

5 Analysis

5.1 Performance Comparison by Layer

To gain a better understanding of the relationship between the layers of pre-trained LMs and parsing performance, we plot the layer-wise F1 scores on the PTB test set in Figure 2. We can observe several patterns in the figure. First, the best-performing layers are largely found in the later layers of the LMs, but not necessarily the last layer. In our approach, the representation from LMs is mainly used for the semantic information it contains as we focus on the change of their contextual meaning, and it is likely that the later layers contain richer semantic information. However, we notice there is a performance drop for BERT-large when later layers are considered. We suspect this is because BERTlarge is more prone to be undertrained compared to BERT-base and the deeper layers may contain more noise. The issue is not present in RoBERTa models probably because they are pre-trained on a much larger dataset with carefully designed pretraining strategies. Second, we note that the bestperforming layers on the development set for different languages are relatively consistent¹¹. This suggests that there are specific layers, typically the

Model	w/o sub	w/o dc	w/o move	all
BERT _{base}	47.2	44.2	40.9	49.0
BERT _{large}	45.3	42.0	45.4	48.2
RoBERTa _{base}	43.9	44.4	41.8	46.7
$RoBERTa_{large}$	46.9	46.8	40.2	48.8

Table 5: Parsing performance with perturbation combi-nations on the PTB test set.

later layers in the LMs, which are more sensitive to linguistic perturbations and can reflect the information of constituency with our perturbations.

5.2 Impact of Perturbation Types

Our method aggregates three types of perturbations to obtain improved results. In this section, we analyze the impact of perturbation combinations. Specifically, we first conduct an ablation study to verify that each perturbation helps to improve the overall parsing performance. Then for each perturbation, we examine the constituency types that it can extract effectively. Table 5 illustrates the sentence-level F1 score on the PTB test set when removing one type of perturbation each time¹². For each language model, the layer that generates the best parsing results on the development set is used. From the results presented in Table 5, we observe that each perturbation contributes to the improvement of the results. Additionally, each PLM has a different sensitivity to different perturbations. For example, the performance drops the most when the movement perturbation is not used, except for BERT-large. We find that although BERT-large is effective in extracting constituency trees with our method, the patterns such as layer-wise performance and perturbation combination performances are different from those of other models. We believe that the differences in representation between BERT-large and other masked LMs could be an interesting research question worth exploring further.

Figure 3 illustrates the label recall of 6 main constituency types when one perturbation is applied at a time¹³. It can be observed that the movement perturbation is generally more effective in capturing all types of constituents compared to the other perturbations. We note that each constituent type can be effectively captured by at least one perturbation and each perturbation targets different constituency

Further details of performance comparison by layer on the SPMRL dataset can be found in Appendix A.2.

¹¹With the same multilingual model, the best-performing layers on 8 languages from SPMRL are usually 10 or 11.

¹²Results on other languages can be found in Appendix A.3 ¹³We conduct our analysis on the BERT-base model. The full results can be seen in Appendix A.3.

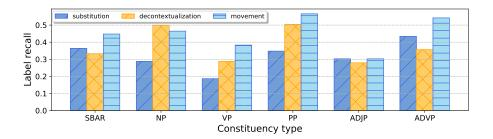


Figure 3: Label recall scores of 6 main constituency types when one perturbation is applied at a time. We use the BERT-base model on the English PTB test set as an illustration.

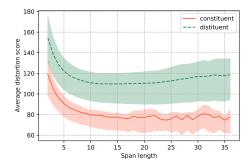


Figure 4: Distortion scores of constituents and distituents with the BERT-base model.

types. For example, with movement perturbation, SBAR, NP, PP, and ADVP have high label recalls. This is likely because when the position of these constituents is changed within a sentence, the meaning of the phrase itself, and the context around it that are reflected in the span representations normally remain unchanged. For NP and PP, decontextualization is effective because the contextual representations of these phrases are primarily determined by themselves. With or without context has a relatively small impact on the contextual representations of these constituents. Substitution works well for SBAR, PP, and ADVP, as these phrases can usually be replaced by a single word without causing the meaning of the surrounding context to be altered.

5.3 Distortion Score Reveals Constituency

We further analyze the correlation between distortion score and constituency. We collect the distortion scores before normalization for each constituent and distituent in the gold sentences in the test set of PTB. Figure 4 illustrates the distortion scores for constituents and distituents of varying span lengths¹⁴. We group the spans by their lengths,

¹⁴To ensure that there is enough data for analysis, we restrict our analysis to spans whose lengths are less than or equal to and for each group of spans, the shaded areas represent the 30th to 70th percentile range of distortion scores for each group. It can be seen that the distortion scores for constituents are normally smaller than those of distituents, which verifies our hypothesis that distortion scores of representations calculated with perturbation reveal the likelihood of a span being a constituent.

As observed in Figure 4, distortion scores for spans of the same lengths are comparable to each other, but not so when the spans are of different lengths. The distortion score indicates the likelihood that one span is a constituent compared to the other when both spans have the same length. However, when the two spans are of different lengths, the longer span is likely to have a lower distortion score, not because it is a constituent, but due to the lesser amount of perturbed information. It is therefore essential to apply normalization over the length of spans as shown in Equation 10.

6 Conclusion

In this work, we proposed a novel method for extracting constituency trees from masked LMs without parameter updates. Based on linguistic perturbations, we use the change in the contextual representation to reveal the constituency property of a span. Through experiments on the English PTB and the multilingual SPMRL dataset, we show that our method is robust and able to achieve state-ofthe-art performance across languages. Notably, our method only requires a single hyperparameter, the layer index within the Transformer architecture. Our results indicate that our method is a simple yet effective approach to obtaining constituency trees, and future research includes exploring its application to broader PLMs beyond masked LMs and the identification of other types of syntactic structures.

^{36,} as PTB does not have enough longer constituents.

Limitations

Our method has some limitations that should be acknowledged and addressed in future research. One of the main limitations is the restriction of the PLM type to masked LMs. While this model type has been widely used in previous studies, it may not be the only option. With the ongoing advancements in pre-trained large language models, it is possible that our method could be applied to a wider range of PLM types. Furthermore, we have only considered three commonly used perturbation types in this study, future studies could investigate a broader range of perturbations and how they interact with each other in determining the constituents. These limitations provide an opportunity to further improve the method and its applicability in the field.

Acknowledgements

We would like to thank the anonymous reviewers, our meta-reviewer, and senior area chairs for their constructive comments. This research/project is supported by the Ministry of Education, Singapore, under its Tier 3 Programme (The Award No.: MOET320200004), and the National Research Foundation Singapore and DSO National Laboratories under the AI Singapore Program (AISG Award No: AISG2-RP-2020-016).

References

- Matteo Alleman, Jonathan Mamou, Miguel A Del Rio, Hanlin Tang, Yoon Kim, and Sue Yeon Chung. 2021. Syntactic perturbations reveal representational correlates of hierarchical phrase structure in pretrained language models. In *Proceedings of the 6th Workshop on Representation Learning for NLP (RepL4NLP-*2021).
- Steven Cao, Nikita Kitaev, and Dan Klein. 2020. Unsupervised parsing via constituency tests. In *Proceedings of EMNLP*.
- Glenn Carroll and Eugene Charniak. 1992. Two experiments on learning probabilistic dependency grammars from corpora. In *Proceedings of AAAI Workshop on Statistically-Based NLP Techniques*.
- Alexander Clark. 2001. Unsupervised induction of stochastic context-free grammars using distributional clustering. In *Proceedings of CONLL*.
- Carl de Marcken. 1996. Linguistic structure as composition and perturbation. In *Proceedings of ACL*.
- Jacob Devlin, Ming-Wei Chang, Kenton Lee, and Kristina Toutanova. 2019. BERT: Pre-training of

deep bidirectional transformers for language understanding. In *Proceedings of NAACL*.

- Andrew Drozdov, Patrick Verga, Mohit Yadav, Mohit Iyyer, and Andrew McCallum. 2019. Unsupervised latent tree induction with deep inside-outside recursive auto-encoders. In *Proceedings of NAACL*.
- David Graff and Christopher Cieri. 2003. English gigaword LDC2003T05. *Linguistic Data Consortium*.
- Taeuk Kim. 2022. Revisiting the practical effectiveness of constituency parse extraction from pre-trained language models. In *Proceedings of COLING*.
- Taeuk Kim, Jihun Choi, Daniel Edmiston, and Sang goo Lee. 2020. Are pre-trained language models aware of phrases? simple but strong baselines for grammar induction. In *Proceedings of ICLR*.
- Taeuk Kim, Bowen Li, and Sang-goo Lee. 2021. Multilingual chart-based constituency parse extraction from pre-trained language models. In *Proceedings of EMNLP*.
- Yoon Kim, Chris Dyer, and Alexander Rush. 2019a. Compound probabilistic context-free grammars for grammar induction. In *Proceedings of ACL*.
- Yoon Kim, Alexander Rush, Lei Yu, Adhiguna Kuncoro, Chris Dyer, and Gábor Melis. 2019b. Unsupervised recurrent neural network grammars. In *Proceedings* of NAACL.
- Nikita Kitaev and Dan Klein. 2018. Constituency parsing with a self-attentive encoder. In *Proceedings of ACL*.
- Dan Klein and Christopher D. Manning. 2002. A generative constituent-context model for improved grammar induction. In *Proceedings of ACL*.
- Bowen Li, Taeuk Kim, Reinald Kim Amplayo, and Frank Keller. 2020. Heads-up! unsupervised constituency parsing via self-attention heads. In *Proceedings of AACL*.
- Yinhan Liu, Myle Ott, Naman Goyal, Jingfei Du, Mandar Joshi, Danqi Chen, Omer Levy, Mike Lewis, Luke Zettlemoyer, and Veselin Stoyanov. 2019. Roberta: A robustly optimized bert pretraining approach. arXiv preprint arXiv:1907.11692.
- Mitchell P. Marcus, Beatrice Santorini, and Mary Ann Marcinkiewicz. 1993. Building a large annotated corpus of English: The Penn Treebank. *Computational Linguistics*.
- Djamé Seddah, Reut Tsarfaty, Sandra Kübler, Marie Candito, Jinho D. Choi, Richárd Farkas, Jennifer Foster, Iakes Goenaga, Koldo Gojenola Galletebeitia, Yoav Goldberg, Spence Green, Nizar Habash, Marco Kuhlmann, Wolfgang Maier, Joakim Nivre, Adam Przepiórkowski, Ryan Roth, Wolfgang Seeker, Yannick Versley, Veronika Vincze, Marcin Woliński,

Alina Wróblewska, and Eric Villemonte de la Clergerie. 2013. Overview of the SPMRL 2013 shared task: A cross-framework evaluation of parsing morphologically rich languages. In *Proceedings* of the Fourth Workshop on Statistical Parsing of Morphologically-Rich Languages.

- Yikang Shen, Zhuohan Lin, Chin-Wei Huang, and Aaron Courville. 2018. Neural language modeling by jointly learning syntax and lexicon. In *Proceedings* of *ICLR*.
- Yikang Shen, Shawn Tan, Alessandro Sordoni, and Aaron Courville. 2019. Ordered neurons: Integrating tree structures into recurrent neural networks. In *Proceedings of ICLR*.
- Mitchell Stern, Jacob Andreas, and Dan Klein. 2017. A minimal span-based neural constituency parser. In *Proceedings of ACL*.
- Ashish Vaswani, Noam Shazeer, Niki Parmar, Jakob Uszkoreit, Llion Jones, Aidan N Gomez, Ł ukasz Kaiser, and Illia Polosukhin. 2017. Attention is all you need. In *Proceedings of NeurIPS*.
- Yaushian Wang, Hung-Yi Lee, and Yun-Nung Chen. 2019. Tree transformer: Integrating tree structures into self-attention. In *Proceedings of EMNLP*-*IJCNLP*.
- Zhiyong Wu, Yun Chen, Ben Kao, and Qun Liu. 2020. Perturbed masking: Parameter-free probing for analyzing and interpreting bert. In *Proceedings of ACL*.
- Songlin Yang, Yanpeng Zhao, and Kewei Tu. 2021. PCFGs can do better: Inducing probabilistic contextfree grammars with many symbols. In *Proceedings* of NAACL.
- Yanpeng Zhao and Ivan Titov. 2021. An empirical study of compound PCFGs. In *Proceedings of the Second Workshop on Domain Adaptation for NLP*.
- Hao Zhu, Yonatan Bisk, and Graham Neubig. 2020. The return of lexical dependencies: Neural lexicalized PCFGs. *Transactions of the Association for Computational Linguistics*.

A Appendix

A.1 Dataset Statistics

Table 6 presents the statistical analysis of the English PTB and the multilingual SPMRL datasets. The table includes the number of sentences, the average sentence length, and the maximum sentence length from the development and test sets for each language. The data presented serves as an overview of the characteristics of the two datasets.

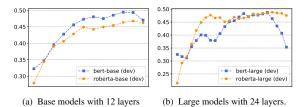


Figure 5: The layer-wise sentence-level F1 scores on the PTB development set.

A.2 Performance Comparison by Layer

This section presents the layer-wise performance of the English PTB and the multilingual SPMRL datasets on the development set. Specifically, for the English PTB, we evaluate the performance of BERT-base, BERT-large, RoBERTa-base, and RoBERTa-large models. For the multilingual SPMRL dataset, we use the M-BERT model. The results of the PTB development set are depicted in Figure 5, and the layer-wise comparison of the SPMRL development set is illustrated in Figure 6.

Our analysis shows that the pattern of performance for different languages is relatively consistent, with our method achieving the best results when using the later layers of the masked language models (LMs), although not necessarily the last layer. The performance over sentence lengths tends to increase until the last few layers. In our approach, the representation from LMs is mainly used for the semantic information it contains, as we focus on the change of contextual meaning due to perturbations on context. Thus, it is likely that the later layers contain richer semantic information.

On the development set of the SPMRL dataset, the best-performing layer for Basque, French, German, and Korean is layer 11, while the bestperforming layer for Hebrew, Hungarian, Polish, and Swedish is layer 10. This suggests that there are specific layers, typically the later few layers in the LMs, which are more sensitive to linguistic perturbations and can reflect the contextual meaning of words. This highlights the importance of considering layer-wise representations when analyzing the performance of PLMs and the effect of context on their output when directly using the PLMs without finetuning.

A.3 Impact of Perturbation Types

In this section, we investigate the effect of various perturbation types on the development set of the SPMRL dataset. Table 7 presents the sentencelevel F1 scores for each language when one per-

Stats	English	Basque	French	German	Hebrew	Hungarian	Korean	Polish	Swedish
Size (development)	1,700	948	1,235	5,000	500	1,051	2,066	821	494
Avg. Length (development)	20	12	27	13	20	25	11	9	17
Max. Length (development)	98	37	98	60	87	76	26	26	101
Size (Test)	2,416	946	2,540	4,999	716	1,009	2,287	822	666
Avg. Length (Test)	20	10	26	16	21	17	11	8	14
Max. Length (Test)	58	31	119	115	70	56	29	32	63

Table 6: Dataset statistics of English PTB and the 8 languages from SPMRL.

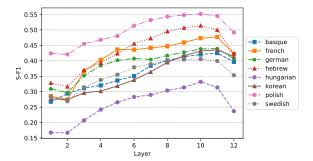


Figure 6: The layer-wise sentence-level F1 scores on the SPMRL development set.

Model	w/o sub	w/o dc	w/o move	all
Basque	42.3	42.6	31.8	42.5
French	46.9	43.2	41.8	47.7
German	42.2	41.0	45.7	43.9
Hebrew	50.1	50.0	42.8	51.4
Hungarian	31.6	31.3	29.5	33.2
Korean	41.5	40.9	41.2	43.2
Polish	55.3	51.8	47.4	55.2
Swedish	39.6	38.3	36.2	40.5
Avg.	43.7	42.4	39.6	44.7

Table 7: Parsing performance with perturbation combi-
nations on the SPMRL development set.

turbation type is removed at a time. Overall, the best performance is obtained when three perturbations are applied. However, for Basque, German, and Polish, the best performance is achieved when two perturbations are combined. This suggests that certain languages may be more sensitive to certain types of perturbation. For example, removing the movement perturbation results in a 1.8 point increase in parsing performance in German. This can be attributed to the fact that word order is crucial in German in order to convey the correct meaning of a sentence, unlike in English where elements can be moved around without changing the overall meaning. Therefore, the movement perturbation may not be as effective in identifying constituents in German as it is in languages with more flexible word order, like English. Despite this, our method with all perturbation types does not significantly degrade the performance. For Basque and Polish, the performance with the combination of three perturbations is comparable to that of the best-performing combination. This demonstrates the robustness of our method across different languages and that all three perturbations generally improve parsing results.

We present the full results of label recall of 6 main constituency types when one perturbation is applied at a time on the English PTB test set, using BERT-base, BERT-large, RoBERTa-base, and RoBERTa-large in Table 8. The table demonstrates

that movement perturbation is generally effective in capturing all 6 types of constituents compared to other perturbations. We note that each constituent type can be effectively captured by at least one perturbation and each perturbation targets different constituency types. The results for different models are consistent with some exceptions for certain constituency types. Further exploration of the differences in representation that lead to performance difference with respect to constituent types is left as future work. It is worth noting that our method with a single movement perturbation achieves comparable results to previous state-of-the-art methods. This highlights the effectiveness of the movement perturbation in detecting constituents. Similar findings can be observed in Table 7 where the performance is the most affected without the movement perturbation.

A.4 Distortion Score Reveals Constituency

We analyze the correlation between the distortion score and constituency on the SPMRL development set. Figure 7 illustrates the distortion scores for constituents and distituents of varying span lengths for each language. To ensure a sufficient number of constituents is considered in each length, we restrict our analysis to spans whose lengths are less than or equal to the average length of all sentences in the development set. The results show that the distortion scores for constituents are typ-

Method	Model	Sent F1	SBAR	NP	VP	РР	ADJP	ADVP
	BERT-base	25.4	36.3	28.7	18.6	34.8	30.3	43.3
Substitution	BERT-large	31.0	46.9	32.7	32.8	48.9	29.0	57.3
Substitution	RoBERTa-base	29.8	42.4	28.5	29.7	42.7	29.5	55.9
	RoBERTa-large	27.7	41.5	26.3	25.9	39.1	24.4	46.2
	BERT-base	37.6	33.2	49.9	28.8	50.3	28.0	35.7
Decontextualization	BERT-large	39.7	29.6	54.6	26.5	55.1	33.6	45.6
Decontextualization	RoBERTa-base	33.8	26.8	44.0	25.8	37.9	26.6	31.8
	RoBERTa-large	32.5	28.8	42.4	26.7	36.7	30.9	24.8
	BERT-base	40.6	44.8	46.5	38.3	56.6	30.3	54.2
Movement	BERT-large	39.1	44.5	44.3	39.1	51.1	27.3	51.7
	RoBERTa-base	43.5	49.4	51.7	39.4	59.3	42.8	55.6
	RoBERTa-large	45.9	52.5	54.6	40.5	66.9	40.9	61.5

Table 8: Sentence-level F1 and label recall on the PTB test set for each individual perturbation.

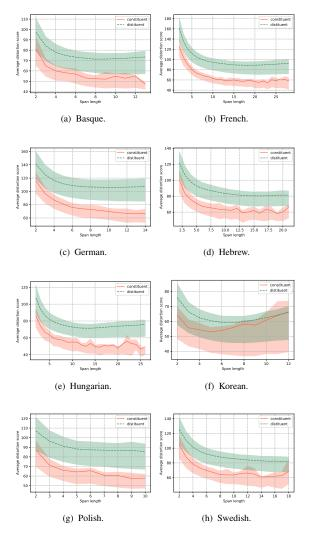


Figure 7: The distortion scores of constituents and distituents for 8 languages in the SPMRL dataset.

ically lower than those for distituents, providing evidence for our hypothesis that distortion scores calculated using our method can reveal the likelihood of a span being a constituent. This further suggests our method is robust across languages.

A.5 Additional Implementation Details

We use the pre-trained LMs from a PyTorch codebase¹⁵.

In instances where a word was split into word pieces, the representation of the word was obtained by averaging the representations of the word pieces.

We implement our method with PyTorch using Quadra RTX 8000 GPU. The estimated running time to parse the development set of English PTB with BERT-base is 1 hour.

¹⁵https://huggingface.co/transformers/v3.3.1/
pretrained_models.html

ACL 2023 Responsible NLP Checklist

A For every submission:

- A1. Did you describe the limitations of your work? *Limitation section.*
- □ A2. Did you discuss any potential risks of your work? *Not applicable. Left blank.*
- A3. Do the abstract and introduction summarize the paper's main claims? *Abstract and Section 1.*
- A4. Have you used AI writing assistants when working on this paper? *Left blank.*

B ☑ Did you use or create scientific artifacts?

Section 3, 4, 5

- B1. Did you cite the creators of artifacts you used? Section 3, 4, 5
- B2. Did you discuss the license or terms for use and / or distribution of any artifacts? Section 3, 4, 5
- \blacksquare B3. Did you discuss if your use of existing artifact(s) was consistent with their intended use, provided that it was specified? For the artifacts you create, do you specify intended use and whether that is compatible with the original access conditions (in particular, derivatives of data accessed for research purposes should not be used outside of research contexts)? *Section 3, 4, 5*
- □ B4. Did you discuss the steps taken to check whether the data that was collected / used contains any information that names or uniquely identifies individual people or offensive content, and the steps taken to protect / anonymize it? *Not applicable. Left blank.*
- B5. Did you provide documentation of the artifacts, e.g., coverage of domains, languages, and linguistic phenomena, demographic groups represented, etc.? Section 3, 4, 5
- B6. Did you report relevant statistics like the number of examples, details of train / test / dev splits, etc. for the data that you used / created? Even for commonly-used benchmark datasets, include the number of examples in train / validation / test splits, as these provide necessary context for a reader to understand experimental results. For example, small differences in accuracy on large test sets may be significant, while on small test sets they may not be. *Appendix A.1*

C ☑ Did you run computational experiments?

Section 4, 5

□ C1. Did you report the number of parameters in the models used, the total computational budget (e.g., GPU hours), and computing infrastructure used? *No response.*

The Responsible NLP Checklist used at ACL 2023 is adopted from NAACL 2022, with the addition of a question on AI writing assistance.

- ✓ C2. Did you discuss the experimental setup, including hyperparameter search and best-found hyperparameter values?
 Section 4, 5. Appendix A.2
- C3. Did you report descriptive statistics about your results (e.g., error bars around results, summary statistics from sets of experiments), and is it transparent whether you are reporting the max, mean, etc. or just a single run? *Section 4, 5.*
- C4. If you used existing packages (e.g., for preprocessing, for normalization, or for evaluation), did you report the implementation, model, and parameter settings used (e.g., NLTK, Spacy, ROUGE, etc.)?
 Section 4, 5.

D Z Did you use human annotators (e.g., crowdworkers) or research with human participants? *Left blank.*

- □ D1. Did you report the full text of instructions given to participants, including e.g., screenshots, disclaimers of any risks to participants or annotators, etc.? *No response.*
- □ D2. Did you report information about how you recruited (e.g., crowdsourcing platform, students) and paid participants, and discuss if such payment is adequate given the participants' demographic (e.g., country of residence)? *No response.*
- □ D3. Did you discuss whether and how consent was obtained from people whose data you're using/curating? For example, if you collected data via crowdsourcing, did your instructions to crowdworkers explain how the data would be used? No response.
- □ D4. Was the data collection protocol approved (or determined exempt) by an ethics review board? *No response.*
- D5. Did you report the basic demographic and geographic characteristics of the annotator population that is the source of the data?
 No response.