Few-Shot Data-to-Text Generation via Unified Representation and Multi-Source Learning

Alexander Hanbo Li, Mingyue Shang, Evangelia Spiliopoulou, Jie Ma Patrick Ng, Zhiguo Wang, Bonan Min, William Wang Kathleen McKeown, Vittorio Castelli, Dan Roth, Bing Xiang

AWS AI Labs

{hanboli, myshang, spilieva, jieman, patricng, zhiguow, bonanmin, wyw}@amazon.com
{mckeownk, vittorca, drot, bxiang}@amazon.com

Abstract

We present a novel approach for structured datato-text generation that addresses the limitations of existing methods that primarily focus on specific types of structured data. Our proposed method aims to improve performance in multitask training, zero-shot and few-shot scenarios by providing a unified representation that can handle various forms of structured data such as tables, knowledge graph triples, and meaning representations. We demonstrate that our proposed approach can effectively adapt to new structured forms, and can improve performance in comparison to current methods. For example, our method resulted in a 66% improvement in zero-shot BLEU scores when transferring models trained on table inputs to a knowledge graph dataset. Our proposed method is an important step towards a more general data-to-text generation framework.¹

1 Introduction

Data-to-text generation is the task of converting structured data into natural language text that can be easily understood by humans. Previous methods for data-to-text generation have been limited to specific structured forms. For example, graph neural networks (GNNs) have been used to encode knowledge graph input (Rik Koncel-Kedziorski and Hajishirzi, 2019; Ribeiro et al., 2020; Guo et al., 2020; Li et al., 2021), while table-specific encoders have been proposed for tables (Liu et al., 2017; Bao et al., 2018; Nema et al., 2018; Jain et al., 2018; Wang et al., 2022). However, these methods are not easily transferable to other structured forms, creating a barrier for scientific development and preventing models from learning across tasks. Recent work has attempted to address the problem of limited structured form applicability by using pretrained language models (PLMs) as a single text-to-text framework for all data structures, by

linearizing the data as text sequences. As shown by Kale and Rastogi (2020); Xie et al. (2022), these methods achieve state-of-the-art performance on a wide range of data-to-text tasks.

Despite the advancements made in the field, there are still unresolved questions regarding the relationship between various structured forms, particularly in the context of zero-shot or few-shot settings, where models are required to rapidly adapt to new structured forms. This is particularly pertinent in cases of data scarcity, when structured forms vary across different domains and there is a limited amount of data available for a specific structured form, but a single model is needed to operate on all of them. Such an example is to adapt a knowledge-graph-to-text model to a new domain with data in table format. Even when there is an abundance of data, developing a universal model that can handle all structured forms remains a challenging task. As seen in Xie et al. (2022), a multi-task trained model may perform worse than a single-task model on table inputs. One important reason for such performance drop is because previous research has not fully examined the impact of various linearization methods on these tasks and their effect on cross-task generalization. Despite the use of text-to-text transformers, linearization methods for various structured forms remain diverse, and even within one structured form, linearization can vary across studies. For example, the linearization of KG triples differs in Nan et al. (2021) and Xie et al. (2022), highlighting the need for further research on the relationship between data formats and data-to-text tasks.

In this paper, we address the unresolved questions surrounding the relationship between various structured forms by introducing a *unified representation* for knowledge graphs, tables, and meaning representations. We demonstrate that our method allows for the conversion of knowledge graph triples and meaning representations into virtual ta-

¹Our code will be open-sourced at anonymous-link.

bles, which can then be linearized in a consistent manner. Through evaluating our approach on five representative data-to-text tasks across the aforementioned formats, we show that our method not only achieves competitive performance compared to other data-specific linearizations for individual tasks, but also leads to significant improvements in transfer learning scenarios across structured forms, particularly in zero-shot or few-shot settings. For example, using the unified representation improves the zero-shot BLEU score by relatively 66% when transferring from ToTTo (Parikh et al., 2020) to DART (Nan et al., 2021). Additionally, our approach results in improved performance when used in multi-task settings compared to models trained with varied linearizations. These results provide a clear indication of the effectiveness of our proposed unified representation in enhancing cross-task generalization.

2 Related Work

Data-Type Specific Knowledge Encoding Research has been conducted to encode structured knowledge using various models and approaches, including Graph Neural Networks (GNNs) (Rik Koncel-Kedziorski and Hajishirzi, 2019; Ribeiro et al., 2020; Guo et al., 2020; Li et al., 2021; Song et al., 2018; Ribeiro et al., 2019; Cai and Lam, 2020; Zhang et al., 2020; Ribeiro et al., 2021b; Schmitt et al., 2021) and neural encoder-decoder models based on Gated Recurrent Units (GRUs) and Transformers (Gehrmann et al., 2018; Ferreira et al., 2019). These models have been used to assist in encoding knowledge graph inputs and meaning representations. Additionally, several models have been proposed for table-to-text generation, including approaches that combine content selection or entity memory in a Long Short-Term Memory (LSTM) model (Puduppully et al., 2018, 2019), and others that focus on table-specific encoders (Liu et al., 2017; Bao et al., 2018; Nema et al., 2018; Jain et al., 2018). More recent studies have utilized the capabilities of pre-trained language models in their designs, but have also incorporated specialized encoder structures or attention mechanisms specifically for table inputs. These include encoder-only models (Arik and Pfister, 2019; Yin et al., 2020; Herzig et al., 2020; Huang et al., 2020; Wang et al., 2021; Iida et al., 2021; Eisenschlos et al., 2021; Yang et al., 2022), as well as encoder-decoder models (Cao, 2020; Andrejczuk et al., 2022; Wang et al.,

2022). However, it should be noted that the encoder structures of these works are specifically tailored for table input and cannot be directly applied to other types of data.

Structured Data Linearization Recent developments in pretrained language models (Devlin et al., 2019; Radford et al., 2019; Lewis et al., 2020; Raffel et al., 2020) have made it possible to use a single text-to-text framework for various types of data by linearizing them as text sequences. Studies have been conducted on finetuning PLMs on table input (Parikh et al., 2020) and knowledge graph input (Kasner and Dušek, 2020; Ribeiro et al., 2021a), single-task and multi-task training on a collection of structured data grounding tasks (Xie et al., 2022), and the effectiveness of pretraining and fine-tuning strategies for data-to-text tasks (Kale and Rastogi, 2020) and table-based question answering tasks (Shi et al., 2022). These studies have consistently found that linearizing structured data as a sequence of tokens without modifying the model structure, is a simple yet effective strategy that outperforms pipelined neural architectures specifically tailored to particular data types.

Zero/Few-Shot Data-to-Text Generation The studies such as Chen et al. (2020b) and Ke et al. (2021) have evaluated the zero and few-shot performance of PLMs on knowledge graph input, highlighting the benefits of a joint pretraining strategy on knowledge graphs and texts for learning better KG representations. Keymanesh et al. (2022) studied the prompt-tuning method for KG-to-text generation and found it to be effective in a fewshot setting. Chen et al. (2020d) combines PLM with a table content selector using a switch policy. Other researchers have also explored methods such as data augmentation (Chang et al., 2021) and retrieval-based input augmentation (Su et al., 2021) to aid in few-shot data-to-text generation. Kasner and Dusek (2022) proposes a pipeline approach involving a sequence of operations, such as ordering and aggregation, and only finetunes the PLMs of these modules to make the pipeline more domainindependent.

3 Unified Representation

In this section, we demonstrate that structured data, such as tables, highlighted cells, knowledge graph triples, and meaning representations, can be linearized in a consistent manner. We begin by show-

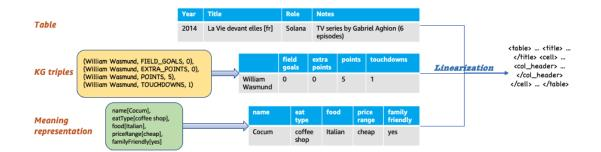


Figure 1: unified representation of three data types: table, KG triples, and meaning representations. The latter two are first converted to virtual tables, and then linearized using the same method as table input.

ing in Section 3.1 how knowledge graph triples and meaning representations can be mapped to a virtual table and subsequently linearized in the same way as tables. Next, in Section 3.2, we demonstrate the process of linearizing a table or highlighted cells. The entire method is illustrated in Figure 1.

3.1 Virtual Table

KG Triple The method for converting triples from a connected sub-graph into a virtual table involves using the tail node of each triple as a cell value and the relation as the column header. Nodes that do not appear as tail nodes are not assigned a column header. An example is provided in Figure 1. "William Wasmund" does not have a column header assigned since it never appears as a tail node. If a set of knowledge graph triples contains multiple connected components, each component is converted into a separate table.

Meaning Representation We focus on textual MRs that appear as a list of comma-separated attribute-value pairs (Dušek et al., 2020). These MRs can be treated as virtual tables by associating each Attribute[Value] with a cell value, represented by the "Value", and the "Attribute" as its corresponding column header. An example of this can be seen in Figure 1.

3.2 Linearization of Tables

After converting both KGs and MRs into virtual tables, we end up with only table inputs that need to be linearized. In this section, we discuss one choice of such a linearization method, motivated by ToTTo linearization (Parikh et al., 2020). Additionally, we will provide a specific example of how to linearize Table 1 in the following sections.

Basic Units The basic units for linearization are presented in Table 2. Each unit is defined by a start

Table Title: Alma Jodorowsky Section Title: Filmography

Section	i inte. Finnography	
Year	Title	Role
2014	La Vie devant elles [fr]	Solana
2016	Kids in Love	Evelyn
2017	The Starry Sky Above Me	Justyna

Table 1: An example table to showcase our linearization.

symbol, <xx>, and an end symbol, </xx>.

Start Symbol	Meaning
	contents in a table
<column></column>	contents in a column
<row></row>	contents in a row
<cell></cell>	content in a cell
<col_header></col_header>	column header name
<row_header></row_header>	row header name
<title></td><td>main title /domain / topic of the input</td></tr><tr><td><sub_title></td><td>sub-title /domain /topic of the input</td></tr></tbody></table></title>	

Table 2: Basic units of our linearization.

Linearization of Highlighted Cells To linearize the highlighted cells, we proceed in a left-to-right, top-to-bottom order. For instance, in Table 1, the linearization of the highlighted cells (in yellow background) appears as follows: ²

```
<title> Alma Jodorowsky </title>
<sub_title> Filmography </sub_title>
<cell> 2016
<col_header> Year </col_header>
</cell>
<cell> Kids in Love
<col_header> Title </col_header>
</cell>
<cell> Evelyn
<col_header> Role </col_header>
</cell>
```

²Indentation is used for clarity in this example, but it is not present in the actual input.

13

2

Linearization of (Sub)Table A row-wise linearization of the entire Table 1 is:

```
1 <title> Alma Jodorowsky </title>
2 <sub\_title> Filmography </sub\_title>
 3
    <row>
      <cell> 2014
        <col_header> Year </col_header>
      </cell>
      <cell> La Vie devant elles [fr]
8
        <col_header> Title </col_header>
0
10
      </cell>
      <cell> Solana
11
        <col_header> Role </col_header>
13
      </cell>
    </row>
14
    ...(other rows)...
15
16
```

Such a linearization method can also be applied to column-wise. An example is provided in the Appendix B.

4 **Experiments**

Datasets We test our method on five data-totext datasets: The ToTTo dataset (Parikh et al., 2020) poses the challenge of generating a onesentence description, given highlighted cells from a Wikipedia table. Our models are evaluated on the validation set, as the annotations for the test set are not publicly available. The **DART** corpus (Nan et al., 2021) is an open-domain structured data-to-text resource, consisting of entity-relation triples. The LogicNLG dataset (Chen et al., 2020a) investigates the ability to generate logical inferences from table contents to implicit insights, as the target sentences. The WebNLG dataset (Gardent et al., 2017) includes triples from 15 DBpedia categories, which are mapped to their verbalization. Results are reported on the Seen (S), Unseen (U), and All (A) subsets of the data. The E2E clean dataset (Dušek et al., 2019) consists of meaning representations (MRs) from the restaurant domain. The task is to generate a sentence that verbalizes the useful information from the MR. Dataset statistics are summarized in Table 7 in the appendix.

Evaluation Metrics We evaluate the quality of generated texts using several widely accepted metrics. *BLEU* (Papineni et al., 2002) measures the similarity between generated text and references in terms of n-gram overlap. *METEOR* (Banerjee and Lavie, 2005) assesses the quality of generated text by comparing unigram matches between the text and references, including exact, stem, synonym, and paraphrase matches. *TER* (Snover et al., 2006) is a measure of the number of edits required to

change the generated text into one of the references. *PARENT* (Dhingra et al., 2019) takes into account the table input when evaluating generated text. *NIST* (Doddington, 2002) is similar to BLEU, but also considers the informativeness of each ngram. *CIDEr* (Vedantam et al., 2015) uses TF-IDF to lower the weights of common n-grams that appear in all references when calculating uni-gram to 4-gram overlaps between generated and reference sentences. We also use the *NLI score* (Chen et al., 2020a) on the LogicNLG dataset to evaluate the logical fidelity, which is a model-based evaluation using the BERT model trained on the TabFact (Chen et al., 2020c) dataset.

Comparing Linearizations We compare our proposed *unified representation* to other linearization methods from previous papers. Specifically, on DART, WebNLG, and E2E datasets, we compare our method to the linearization used in Unified-SKG (Xie et al., 2022).³ On ToTTo and LogicNLG datasets, we use the linearization from their original papers (Parikh et al., 2020; Chen et al., 2020a) for comparison. Examples of their linearization methods can be found in the appendix.

4.1 Zero and Few-Shot Experiments

Our hypothesis is that a model trained on one structured form will transfer better to other forms under zero or few-shot settings when using our unified method of representation. We test this by focusing on transferring from ToTTo data (table input) to other types and from WebNLG (KGs) to ToTTo in this section. Results for other transfers can be found in the appendix.

Setting	Src representation	Tgt representation
Only on tgt	-	Others
Src to tgt, unified	Unified	Unified
Src to tgt, varied	Others	Others

Table 3: Comparison of source and target task representations. "Unified" uses our proposed unified representation, "Others" uses linearizations from other papers for each task.

As shown in Table 3, for each experiment, we compare **three settings**: (i) *Only on tgt* – In few-shot experiments, we only train the model on the target task using the linearization from other papers. In zero-shot experiments, we use the foundational

³The E2E dataset is not studied in the paper, but the linearization is included in their official repository.

model without any training. (ii) *Src to tgt, unified* – First, train the model on the source task and then fine-tune it on k-shot⁴ target-task data, using our unified representation for both. (iii) *Src to tgt, varied* – Similar to (ii), but we use the linearization from other papers for each task, as described in 4. We refer to this as the varied setting because the source and target-task linearizations are different.

During inference, we apply the same linearization method utilized during training to each target task. More implementation details are presented in the appendix.

4.1.1 Zero-Shot Performance

The zero-shot results are summarized in Table 4. We compare our results to recent works GPT2-XL (Keymanesh et al., 2022), KGPT (Chen et al., 2020b), JointGT (Ke et al., 2021) and HTLM (Aghajanyan et al., 2022). Both KGPT and JointGT models are pretrained on large amounts of aligned knowledge graph and text data. HTLM is a hypertext language model pre-trained on a large-scale web crawl. It allows for structured prompting in the HTML format.

From the results, we make several observations. (1) The Only on tgt performance is very low as expected, as the T5-base model has not been trained on any data. However, surprisingly the NLI score on LogicNLG is the highest under this setting. We observe that this NLI score is very unstable and might not be a good metric for judging the entailment of generated text. (2) The performance of Src to tgt, unified consistently and significantly surpasses that of Src to tgt, varied, even though both models are trained using the same source-task data, but with different representations. This demonstrates that representing source and target tasks in the same format is crucial for successful zero-shot transfer, as a common representation facilitates the transfer of knowledge learned on the source data to other structured forms and tasks. (3) The zero-shot performance of the "unified" model is even better than few-shot results of the baseline models. On DART, the "unified" model's BLEU score is 43% higher than that of HTLM. The improvement on WebNLG is particularly noteworthy for unseen categories. Utilizing a unified representation results in a zero-shot BLEU score of 39.82, surpassing the few-shot results of 37.18 by Ke et al. (2021) and 18.5 by Aghajanyan et al. (2022).

4.1.2 Few-Shot Results

Figure 2 shows the few-shot results for sample sizes 8, 16, 32, 64, and 128. We repeat the experiments 5 times for each sample size and report the mean and 95% confidence intervals.

Table \longrightarrow **KG Triples** From Figure 2a, 2b and 2c, we have identified three key observations: (1) Both the models Src to tgt, unified and Src to tgt, varied, which were initially trained on ToTTo, perform significantly better than the model Only on tgt, which was only trained on target tasks. This indicates that these two structured forms share common knowledge and that training the model on tabular input can greatly enhance its understanding of KG triples. (2) Furthermore, Src to tgt, unified (represented by the red curve) outperforms Src to tgt, varied (represented by the blue curve) by a substantial margin. This observation aligns with our previous findings in the zero-shot setting (as seen in Table 4) and highlights the importance of our unified representation approach in transferring knowledge learned from tables to KG triples. (3) Additionally, on the task of WebNLG, the improvement on unseen categories is particularly notable, further reinforcing our zero-shot findings.

Table \longrightarrow **Meaning Representations** Based on Figure 2d, similar observations can be made for the E2E dataset. The improvement in terms of CIDEr is particularly significant when using fewer than 64 samples, indicating that the unified model generates more informative text compared to the varied and vanilla models.

Table Description \longrightarrow Table Insights The LogicNLG task is distinct from the ToTTo task in that it requires the model to generate insights by analyzing the contents of a table, rather than generating surface-form descriptions based on highlighted cells. As shown in Figure 2e, when using only 8 samples, the Src to tgt, varied model performs better than the Src to tgt, unified model. This may be due to the fact that both tasks involve generating text from tables, and that the unified model is more proficient at transferring knowledge learned on the source task to the target task, which may lead to the generation of table descriptions rather than insights when provided with a limited number of samples. However, as the number of samples increases, the performance of the unified model improves, and it surpasses the varied model when k=128. A concrete example is provided in the case study section

 $^{{}^{4}}k = 0$ means no training on target task at all.

Setting	DART (KG)			WebNLG (KG)			E2E clean (MR)			LogicNLG (Table)	
8	BLEU	MET	TER ↓	S	U	Α	BLEU	NIST	CIDEr	BLEU-3	NLI
GPT2-XL	13.3	0.24	0.65	-	-	-	-	-	-	-	-
KGPT	-	-	-	-	-	13.9	-	-	-	-	-
JointGT (0.5%) ^a	-	-	-	-	37.2	-	-	-	-	-	-
HTLM $(1-shot)^a$	22.1	0.12	0.91	28.1	18.5	22.8	-	-	-	-	-
Only on tgt ^b	0.3	0.01	2.82	0.36	0.08	0.23	0.0	0.0	0.0	0.2	85.1
Src to tgt, varied	18.9	0.21	1.00	34.1	28.5	31.3	12.1	2.8	0.3	7.8	70.9
Src to tgt, unified	31.5	0.32	0.56	35.9	39.8	37.7	22.6	4.4	0.9	8.9	81.3

a We compare our results to their few-shot performance, as zero-shot results are not reported in their papers.

^b Under zero-shot, this means directly testing T5-base model on target test set without any training.

Table 4: Zero-shot results. Our foundational model is T5-base (220M). MET stands for METEOR, and lower scores on TER indicate better performance. On WebNLG, BLEU scores are reported for seen (S), unseen (U), and all (A) categories. The NLI-accuracy is calculated using the NLI model provided in LogicNLG official codebase. On papers without zero-shot results, we report their few-shot performance.

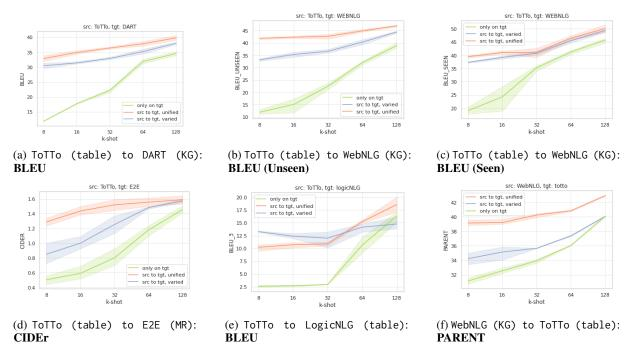


Figure 2: Results of few-shot experiments transferring models between two structured forms. Each figure shows three curves, the green curve "only on tgt" is the performance of the T5-base model fine-tuned directly on the target task, the red curve "src to tgt, unified" is the performance of the model fine-tuned on both tasks using our proposed unified representation, and the blue curve "src to tgt, varied" is the performance of the model fine-tuned on both tasks using linearization from other papers, resulting in varied linearization for source and target tasks. The LogicNLG task differs from ToTTo by requiring the model to generate insights from analyzing a table rather than generating descriptions from highlighted cells.

4.3 to further illustrate our observation.

KG Triples \longrightarrow **Table** The benefits of utilizing unified representation are particularly substantial when transferring models that have been trained on knowledge graphs to table inputs. In Figure 2f, the PARENT gap between unified and varied models is consistently greater than 2 points. In fact, the performance of "varied" and "only on tgt" models converge when utilizing 128 samples, and is only slightly superior to that of the "unified" model when provided with only 8 samples. This suggests that the use of unified representation is highly efficient in terms of sample utilization.

4.2 Full-Set Finetuning Results

In this section, we train the models on full training sets, in either single-task or multi-task settings. Additional experimental results are presented in the appendix.

Model	Linear	T	оТТо	DART	V	VebNL	G	LogicNLG	E	2E
Wodel	Linear	BLEU	PARENT	BLEU	S	U	Α	BLEU-3	BLEU	CIDEr
Single-Task Training										
LATTICE(Wang et al., 2022)	Tab	48.6	-	-	-	-	-	20.1	-	-
UnifiedSKG (base)	0	48.3	-	46.2	-	-	-	-	-	-
UnifiedSKG (3B)	0	49.0	-	46.7	-	-	-	-	-	-
DCVED(Chen et al., 2021)	0	-	-	-	-	-	-	15.3	-	-
HTLM(Aghajanyan et al., 2022)	0	-	-	47.2	65.4	48.4	55.6	-	-	-
T5 have	Uni	49.3	58.9	48.6	65.4	50.1	58.5	24.7	41.8	1.90
T5-base	0	49.2	58.9	49.0	65.9	49.5	58.2	25.2	42.1	1.91
T5 2D	Uni	49.4	58.9	49.6	65.1	52.7	59.5	25.1	42.8	1.92
T5-3B	0	49.6	59.0	49.3	65.3	53.5	60.0	25.3	42.5	1.94
			Multi-Tasi	k Training						
UnifiedSKG (base)	0	45.3	-	-	-	-	-	-	-	-
<i>C-P</i> (large) (Clive et al., 2021)	0	-	-	52.0	67.0	55.6	61.8	-	44.2	-
TF 1	Uni	49.7	59.2	49.8	64.9	50.3	58.3	25.2	42.9	1.94
T5-base	0	48.5	58.7	48.1	64.1	50.2	57.9	24.7	41.7	1.89
T5 2D	Uni	50.8	60.4	50.2	65.4	53.4	60.0	25.4	43.2	1.99
T5-3B	0	50.2	59.5	49.8	65.3	51.9	59.4	25.3	41.8	1.89

Table 5: Single-task and multi-task training results using full training sets. In the "Linear" column, "Uni" represents using unified representation, "O" means using other linearizations from previous papers, and "Tab" mean we use table-specific encoder.

Single-Task Training From the "single-task training" results in Table 5, a key finding is that the proposed unified representation method results in performance comparable to other linearization techniques studied in previous research. This is particularly evident on the DART, WebNLG, and E2E tasks, where the data was first converted into virtual tables, and the results from both methods are similar, indicating that this conversion does not result in a significant loss of information.

Multi-Task Training The performance of multitask models is summarized in Table 5 under the "multi-task training" section, revealing several key findings: (1) Overall, multi-task training using different linearizations for each dataset results in a worse performance compared to single-task training. BLEU scores for T5-base models decrease from 49.2 to 48.5 on ToTTo, from 49.0 to 48.1 on DART, and from 65.9 to 64.1 on seen categories of WebNLG. This confirms the findings of Unified-SKG (Xie et al., 2022), which found that singletask model performance was higher than multitask performance on ToTTo dataset. However, it is unclear if this drop in performance was due to task differences, as their study included other tasks. Our results provide further insight into data-to-text tasks alone and show that multi-task performance can still be inferior if input formats are not unified. (2) In contrast, multi-task trained "unified" models consistently outperform single-task models,

with the only exception of the base model on the WebNLG dataset. This demonstrates that utilizing a unified representation approach helps models learn common knowledge across various tasks without negatively impacting performance. (3) *The "unified" models consistently demonstrate superior performance compared to "varied" models in multitask training*, with a larger margin of improvement observed in base-sized models.

4.3 Qualitative Study

We conduct a qualitative case study to compare the texts generated by the *Src to tgt, unified* and *Src to tgt, varied* models. The results are illustrated in Table 6, which displays the model's generations for different sample sizes.

For the WebNLG example, the input contains 5 KG triples. When k = 8, the "varied" model only covers one KG triple fact, while the "unified" model includes many more nodes and relations from the input. As the sample size increases to 128, the "unified" model's generation covers all facts accurately, while the "varied" model's generation still misses the "funk and disco" origin of pop music.

In the E2E example, the "unified" model output is consistent and accurate with both 8 and 128 samples. In contrast, the "varied" model produces "Sorrento" twice. This serves as additional evidence that using a unified representation enhances the transfer of the generation style learned on table input to meaning representations.

k-shot =	Src to tgt, unifie	d				Src to t	gt, varied	1				
			ToT	To (table)	$\longrightarrow WebN$	VLG (KG)	example					
8	Hip hop music is (born in Fort Can					Allen F	orrest was	s born in l	Fort Camp	bell.		
128	roots in hip hop	Allen Forrest, born in Fort Campbell, is known for his roots in hip hop music.Allen Forrest was born in Fort Campbell and is known for hip hop music. Hip hop music is a derivative of drum and bass.										
Groundtruth	Allen Forrest was was derived into a				a hip hop	musician	. Hip hop	originate	s from <mark>fun</mark>	k and di	<mark>sco</mark> and	
KG triples	Forrest, genre	Hip hop music, stylistic origin, <mark>Disco</mark>) (Allen Forrest, birth place, Fort Campbell) (Allen ⁻ orrest, genre, Hip hop music) (Hip hop music, stylistic origin, <mark>Funk</mark>) (Hip hop music, derivative, Drum and bass)										
			To	TTo (tabl	$e) \longrightarrow E2$	E (MR) e:	xample					
8	Zizzi is a pub nea	r The Sorr	ento.			Zizzi is a gastropub in Sorrento, near The Sorrento.						
128	Zizzi is a pub nea	r The Sorr	ento.			Zizzi is a pub near The Sorrento.						
Groundtruth	There is a pub cal	lled Zizzi l	ocated near	ar The So	rrento.							
MRs	name[Zizzi], e	atType[p	ub], nea	r[The So	orrento]							
			ToTTo	(table) –	$\rightarrow Logic$	NLG (tabl	e) exampl	e				
8	In the world golf 12 individual wim England has 3 in individual winner has 1 individual Japan has 0 indivi ual winner.	hers, Austr dividual v r, Canada l winner, Ita	alia has 3 i vinners, S has 1 indiv ily has 1 i	winners, ca has 1 nner, Fiji l winner,	ers, winners of any country in the world. s 1 Fiji her,					ıl		
128	The United State World Golf Cham		nly natior	to have	won 12	The Un winners		s has the	highest nu	umber of	individua	ıl
	Nation United States	Australia	England	South Africa	Northern Ireland	Germany	Canada	Fiji	Sweden	Italy	Japan	Wales
Input table	Individual 12 winner	3	3	1	1	1	1	1	1	1	0	0

Table 6: Case study: few-shot prediction examples on WebNLG and E2E.

The results of the LogicNLG input generation offer validation for our hypothesis that the "unified" model performs less effectively than the "varied" model when the sample size is small, due to its persistent focus on generating descriptions of the table input, as it has been trained to do on the ToTTo data. Indeed, the descriptions generated by the "unified" model when sample size is 8, are accurate reflections of the table's content. When the sample size is increased to 128, both models generate sentences that are more akin to insights. It is noteworthy that the "unified" model generates "world golf championship" even though it is not present in the table, which pertains to the golf championship. We posit that this information is carried over from the ToTTo data, and the "unified" model is able to retain this information while the "varied" model does not.

5 Conclusion and Future Work

We have introduced a unified representation approach for data-to-text tasks, which effectively converts table contents, knowledge graph triples, and meaning representations into a single representa-

tion. Our experiments demonstrate that this unified representation significantly improves generalization across different structured forms, especially in zero-shot or few-shot settings. Our method is particularly beneficial in situations where data is scarce. Additionally, by using the unified representation, our multi-task-trained models consistently outperform single-task models, which is in contrast to previous findings that mixing different data types can negatively impact overall performance.

One future direction is to apply our method to other tasks that involve heterogeneous inputs, such as question answering over knowledge bases, where knowledge can be stored in both tables and knowledge graphs. It would also be interesting to investigate whether a model pre-trained on large knowledge graphs can more effectively transfer learned commonsense knowledge to table QA tasks, when using our unified representation approach.

Limitations

It is important to note that the unified representation proposed in our study is just one option among many. Other linearization methods may potentially yield better results. For example, research by Yin et al. (2022) and Aghajanyan et al. (2022) has explored using code generation with Jupyter notebooks and a hyper-text language model with structured prompting, respectively. Further research in these areas, such as converting all structured forms to markdown language or hyper-texts, may yield alternative unified representations.

Ethics Statement

We acknowledge the importance of the ACL Ethics Policy and agree with it. This study addresses the problem of data-to-text generation and explores whether a unified representation can enhance cross-task performance on various structured forms. Since our input comes from knowledge bases, a potential concern is that biases or fairness issues may be present in the KB, which could also be reflected in the generated text. Therefore, it is crucial to use the model with caution in practice. We believe this work can contribute to the field of data-to-text generation, particularly in situations where data is scarce.

References

- Armen Aghajanyan, Dmytro Okhonko, Mike Lewis, Mandar Joshi, Hu Xu, Gargi Ghosh, and Luke Zettlemoyer. 2022. HTLM: Hyper-text pre-training and prompting of language models. In *International Conference on Learning Representations*.
- Ewa Andrejczuk, Julian Martin Eisenschlos, Francesco Piccinno, Syrine Krichene, and Yasemin Altun. 2022. Table-to-text generation and pre-training with tabt5. *arXiv preprint arXiv:2210.09162.*
- Sercan Ö. Arik and Tomas Pfister. 2019. Tabnet: Attentive interpretable tabular learning. *ArXiv*, abs/1908.07442.
- Satanjeev Banerjee and Alon Lavie. 2005. METEOR: An automatic metric for MT evaluation with improved correlation with human judgments. In Proceedings of the ACL Workshop on Intrinsic and Extrinsic Evaluation Measures for Machine Translation and/or Summarization, pages 65–72, Ann Arbor, Michigan. Association for Computational Linguistics.
- Junwei Bao, Duyu Tang, Nan Duan, Zhao Yan, Yuanhua Lv, M. Zhou, and Tiejun Zhao. 2018. Table-to-text:

Describing table region with natural language. In *AAAI Conference on Artificial Intelligence*.

- Deng Cai and Wai Lam. 2020. Graph transformer for graph-to-sequence learning. *Proceedings of the AAAI Conference on Artificial Intelligence*, 34(05):7464– 7471.
- Juan Cao. 2020. Generating natural language descriptions from tables. *IEEE Access*, 8:46206–46216.
- Ernie Chang, Xiaoyu Shen, Dawei Zhu, Vera Demberg, and Hui Su. 2021. Neural data-to-text generation with LM-based text augmentation. In *Proceedings of the 16th Conference of the European Chapter of the Association for Computational Linguistics: Main Volume*, pages 758–768, Online. Association for Computational Linguistics.
- Wenhu Chen, Jianshu Chen, Yu Su, Zhiyu Chen, and William Yang Wang. 2020a. Logical natural language generation from open-domain tables. In Proceedings of the 58th Annual Meeting of the Association for Computational Linguistics, pages 7929– 7942, Online. Association for Computational Linguistics.
- Wenhu Chen, Yu Su, Xifeng Yan, and William Yang Wang. 2020b. KGPT: Knowledge-grounded pretraining for data-to-text generation. In Proceedings of the 2020 Conference on Empirical Methods in Natural Language Processing (EMNLP), pages 8635– 8648, Online. Association for Computational Linguistics.
- Wenhu Chen, Hongmin Wang, Jianshu Chen, Yunkai Zhang, Hong Wang, Shiyang Li, Xiyou Zhou, and William Yang Wang. 2020c. Tabfact: A large-scale dataset for table-based fact verification. In *International Conference on Learning Representations*.
- Wenqing Chen, Jidong Tian, Yitian Li, Hao He, and Yaohui Jin. 2021. De-confounded variational encoderdecoder for logical table-to-text generation. In Proceedings of the 59th Annual Meeting of the Association for Computational Linguistics and the 11th International Joint Conference on Natural Language Processing (Volume 1: Long Papers), pages 5532–5542, Online. Association for Computational Linguistics.
- Zhiyu Chen, Harini Eavani, Wenhu Chen, Yinyin Liu, and William Yang Wang. 2020d. Few-shot NLG with pre-trained language model. In *Proceedings* of the 58th Annual Meeting of the Association for Computational Linguistics, pages 183–190, Online. Association for Computational Linguistics.
- Jordan Clive, Kris Cao, and Marek Rei. 2021. Control prefixes for text generation. *CoRR*, abs/2110.08329.
- Jacob Devlin, Ming-Wei Chang, Kenton Lee, and Kristina Toutanova. 2019. BERT: Pre-training of deep bidirectional transformers for language understanding. In *Proceedings of the 2019 Conference of the North American Chapter of the Association for*

Computational Linguistics: Human Language Technologies, Volume 1 (Long and Short Papers), pages 4171–4186, Minneapolis, Minnesota. Association for Computational Linguistics.

- Bhuwan Dhingra, Manaal Faruqui, Ankur Parikh, Ming-Wei Chang, Dipanjan Das, and William Cohen. 2019.
 Handling divergent reference texts when evaluating table-to-text generation. In *Proceedings of the 57th Annual Meeting of the Association for Computational Linguistics*, pages 4884–4895, Florence, Italy. Association for Computational Linguistics.
- George Doddington. 2002. Automatic evaluation of machine translation quality using n-gram co-occurrence statistics. In *Proceedings of the Second International Conference on Human Language Technology Research*, HLT '02, page 138–145, San Francisco, CA, USA. Morgan Kaufmann Publishers Inc.
- Ondřej Dušek, David M. Howcroft, and Verena Rieser. 2019. Semantic noise matters for neural natural language generation. In Proc. of the 12th International Conference on Natural Language Generation, pages 421–426, Tokyo, Japan. Association for Computational Linguistics.
- Ondřej Dušek, Jekaterina Novikova, and Verena Rieser. 2020. Evaluating the State-of-the-Art of End-to-End Natural Language Generation: The E2E NLG Challenge. *Computer Speech & Language*, 59:123–156.
- Julian Eisenschlos, Maharshi Gor, Thomas Müller, and William Cohen. 2021. MATE: Multi-view attention for table transformer efficiency. In *Proceedings of the 2021 Conference on Empirical Methods in Natural Language Processing*, pages 7606–7619, Online and Punta Cana, Dominican Republic. Association for Computational Linguistics.
- Thiago Castro Ferreira, Chris van der Lee, Emiel Van Miltenburg, and Emiel Krahmer. 2019. Neural data-to-text generation: A comparison between pipeline and end-to-end architectures. In Proceedings of the 2019 Conference on Empirical Methods in Natural Language Processing and the 9th International Joint Conference on Natural Language Processing (EMNLP-IJCNLP), pages 552–562.
- Claire Gardent, Anastasia Shimorina, Shashi Narayan, and Laura Perez-Beltrachini. 2017. The WebNLG challenge: Generating text from RDF data. In *Proceedings of the 10th International Conference on Natural Language Generation*, pages 124–133, Santiago de Compostela, Spain. Association for Computational Linguistics.
- Sebastian Gehrmann, Falcon Dai, Henry Elder, and Alexander M Rush. 2018. End-to-end content and plan selection for data-to-text generation. In *Proceedings of the 11th International Conference on Natural Language Generation*, pages 46–56.
- Qipeng Guo, Zhijing Jin, Xipeng Qiu, Weinan Zhang, David Wipf, and Zheng Zhang. 2020. CycleGT: Unsupervised graph-to-text and text-to-graph generation

via cycle training. In *Proceedings of the 3rd International Workshop on Natural Language Generation from the Semantic Web (WebNLG+)*, pages 77–88, Dublin, Ireland (Virtual). Association for Computational Linguistics.

- Jonathan Herzig, Pawel Krzysztof Nowak, Thomas Müller, Francesco Piccinno, and Julian Eisenschlos. 2020. TaPas: Weakly supervised table parsing via pre-training. In Proceedings of the 58th Annual Meeting of the Association for Computational Linguistics, pages 4320–4333, Online. Association for Computational Linguistics.
- Xin Huang, Ashish Khetan, Milan Cvitkovic, and Zohar S. Karnin. 2020. Tabtransformer: Tabular data modeling using contextual embeddings. *ArXiv*, abs/2012.06678.
- Hiroshi Iida, Dung Thai, Varun Manjunatha, and Mohit Iyyer. 2021. TABBIE: Pretrained representations of tabular data. In *Proceedings of the 2021 Conference* of the North American Chapter of the Association for Computational Linguistics: Human Language Technologies, pages 3446–3456, Online. Association for Computational Linguistics.
- Parag Jain, Anirban Laha, Karthik Sankaranarayanan, Preksha Nema, Mitesh M. Khapra, and Shreyas Shetty. 2018. A mixed hierarchical attention based encoder-decoder approach for standard table summarization. In Proceedings of the 2018 Conference of the North American Chapter of the Association for Computational Linguistics: Human Language Technologies, Volume 2 (Short Papers), pages 622–627, New Orleans, Louisiana. Association for Computational Linguistics.
- Mihir Kale and Abhinav Rastogi. 2020. Text-to-text pre-training for data-to-text tasks. In *Proceedings of the 13th International Conference on Natural Language Generation*, pages 97–102, Dublin, Ireland. Association for Computational Linguistics.
- Zdeněk Kasner and Ondřej Dušek. 2020. Train hard, finetune easy: Multilingual denoising for RDF-totext generation. In *Proceedings of the 3rd International Workshop on Natural Language Generation from the Semantic Web (WebNLG+)*, pages 171–176, Dublin, Ireland (Virtual). Association for Computational Linguistics.
- Zdeněk Kasner and Ondrej Dusek. 2022. Neural pipeline for zero-shot data-to-text generation. In *Proceedings of the 60th Annual Meeting of the Association for Computational Linguistics (Volume 1: Long Papers)*, pages 3914–3932, Dublin, Ireland. Association for Computational Linguistics.
- Pei Ke, Haozhe Ji, Yu Ran, Xin Cui, Liwei Wang, Linfeng Song, Xiaoyan Zhu, and Minlie Huang. 2021. JointGT: Graph-text joint representation learning for text generation from knowledge graphs. In *Findings of the Association for Computational Linguistics: ACL-IJCNLP 2021*, pages 2526–2538, Online. Association for Computational Linguistics.

- Moniba Keymanesh, Adrian Benton, and Mark Dredze. 2022. What makes data-to-text generation hard for pretrained language models? *ArXiv*, abs/2205.11505.
- Mike Lewis, Yinhan Liu, Naman Goyal, Marjan Ghazvininejad, Abdelrahman Mohamed, Omer Levy, Veselin Stoyanov, and Luke Zettlemoyer. 2020. BART: Denoising sequence-to-sequence pre-training for natural language generation, translation, and comprehension. In *Proceedings of the 58th Annual Meeting of the Association for Computational Linguistics*, pages 7871–7880, Online. Association for Computational Linguistics.
- Junyi Li, Tianyi Tang, Wayne Xin Zhao, Zhicheng Wei, Nicholas Jing Yuan, and Ji-Rong Wen. 2021. Fewshot knowledge graph-to-text generation with pretrained language models. In *Findings of the Association for Computational Linguistics: ACL-IJCNLP* 2021, pages 1558–1568, Online. Association for Computational Linguistics.
- Tianyu Liu, Kexiang Wang, Lei Sha, Baobao Chang, and Zhifang Sui. 2017. Table-to-text generation by structure-aware seq2seq learning. *arXiv preprint arXiv:1711.09724*.
- Linyong Nan, Dragomir Radev, Rui Zhang, Amrit Rau, Abhinand Sivaprasad, Chiachun Hsieh, Xiangru Tang, Aadit Vyas, Neha Verma, Pranav Krishna, Yangxiaokang Liu, Nadia Irwanto, Jessica Pan, Faiaz Rahman, Ahmad Zaidi, Mutethia Mutuma, Yasin Tarabar, Ankit Gupta, Tao Yu, Yi Chern Tan, Xi Victoria Lin, Caiming Xiong, Richard Socher, and Nazneen Fatema Rajani. 2021. DART: Opendomain structured data record to text generation. In Proceedings of the 2021 Conference of the North American Chapter of the Association for Computational Linguistics: Human Language Technologies, pages 432–447, Online. Association for Computational Linguistics.
- Preksha Nema, Shreyas Shetty, Parag Jain, Anirban Laha, Karthik Sankaranarayanan, and Mitesh M. Khapra. 2018. Generating descriptions from structured data using a bifocal attention mechanism and gated orthogonalization. In Proceedings of the 2018 Conference of the North American Chapter of the Association for Computational Linguistics: Human Language Technologies, Volume 1 (Long Papers), pages 1539–1550, New Orleans, Louisiana. Association for Computational Linguistics.
- Kishore Papineni, Salim Roukos, Todd Ward, and Wei-Jing Zhu. 2002. Bleu: a method for automatic evaluation of machine translation. In *Proceedings of the* 40th Annual Meeting of the Association for Computational Linguistics, pages 311–318, Philadelphia, Pennsylvania, USA. Association for Computational Linguistics.
- Ankur P Parikh, Xuezhi Wang, Sebastian Gehrmann, Manaal Faruqui, Bhuwan Dhingra, Diyi Yang, and Dipanjan Das. 2020. Totto: A controlled table-to-text generation dataset. *arXiv preprint arXiv:2004.14373*.

- Ratish Puduppully, Li Dong, and Mirella Lapata. 2018. Data-to-text generation with content selection and planning. *arXiv e-prints*, pages arXiv–1809.
- Ratish Puduppully, Li Dong, and Mirella Lapata. 2019. Data-to-text generation with entity modeling. In *Proceedings of the 57th Annual Meeting of the Association for Computational Linguistics*, pages 2023–2035.
- Alec Radford, Jeff Wu, Rewon Child, David Luan, Dario Amodei, and Ilya Sutskever. 2019. Language models are unsupervised multitask learners.
- Colin Raffel, Noam Shazeer, Adam Roberts, Katherine Lee, Sharan Narang, Michael Matena, Yanqi Zhou, Wei Li, and Peter J. Liu. 2020. Exploring the limits of transfer learning with a unified text-to-text transformer. *Journal of Machine Learning Research*, 21(140):1–67.
- Leonardo F. R. Ribeiro, Claire Gardent, and Iryna Gurevych. 2019. Enhancing AMR-to-text generation with dual graph representations. In Proceedings of the 2019 Conference on Empirical Methods in Natural Language Processing and the 9th International Joint Conference on Natural Language Processing (EMNLP-IJCNLP), pages 3183–3194, Hong Kong, China. Association for Computational Linguistics.
- Leonardo F. R. Ribeiro, Martin Schmitt, Hinrich Schütze, and Iryna Gurevych. 2021a. Investigating pretrained language models for graph-to-text generation. In *Proceedings of the 3rd Workshop on Natural Language Processing for Conversational AI*, pages 211–227, Online. Association for Computational Linguistics.
- Leonardo F. R. Ribeiro, Yue Zhang, Claire Gardent, and Iryna Gurevych. 2020. Modeling global and local node contexts for text generation from knowledge graphs. *Transactions of the Association for Computational Linguistics*, 8:589–604.
- Leonardo F. R. Ribeiro, Yue Zhang, and Iryna Gurevych. 2021b. Structural adapters in pretrained language models for AMR-to-Text generation. In *Proceedings* of the 2021 Conference on Empirical Methods in Natural Language Processing, pages 4269–4282, Online and Punta Cana, Dominican Republic. Association for Computational Linguistics.
- Yi Luan Mirella Lapata Rik Koncel-Kedziorski, Dhanush Bekal and Hannaneh Hajishirzi. 2019. Text Generation from Knowledge Graphs with Graph Transformers. In *NAACL*.
- Martin Schmitt, Leonardo F. R. Ribeiro, Philipp Dufter, Iryna Gurevych, and Hinrich Schütze. 2021. Modeling graph structure via relative position for text generation from knowledge graphs. In *Proceedings* of the Fifteenth Workshop on Graph-Based Methods for Natural Language Processing (TextGraphs-15), pages 10–21, Mexico City, Mexico. Association for Computational Linguistics.

- Peng Shi, Patrick Ng, Feng Nan, Henghui Zhu, J. Wang, Jia-Jian Jiang, Alexander Hanbo Li, Rishav Chakravarti, Donald Weidner, Bing Xiang, and Zhiguo Wang. 2022. Generation-focused table-based intermediate pre-training for free-form question answering. In AAAI Conference on Artificial Intelligence.
- Matthew Snover, Bonnie Dorr, Rich Schwartz, Linnea Micciulla, and John Makhoul. 2006. A study of translation edit rate with targeted human annotation. In *Proceedings of the 7th Conference of the Association for Machine Translation in the Americas: Technical Papers*, pages 223–231, Cambridge, Massachusetts, USA. Association for Machine Translation in the Americas.
- Linfeng Song, Yue Zhang, Zhiguo Wang, and Daniel Gildea. 2018. A graph-to-sequence model for AMRto-text generation. In *Proceedings of the 56th Annual Meeting of the Association for Computational Linguistics (Volume 1: Long Papers)*, pages 1616–1626, Melbourne, Australia. Association for Computational Linguistics.
- Yixuan Su, Zaiqiao Meng, Simon Baker, and Nigel Collier. 2021. Few-shot table-to-text generation with prototype memory. In *Findings of the Association for Computational Linguistics: EMNLP 2021*, pages 910–917, Punta Cana, Dominican Republic. Association for Computational Linguistics.
- Ramakrishna Vedantam, C Lawrence Zitnick, and Devi Parikh. 2015. Cider: Consensus-based image description evaluation. In *Proceedings of the IEEE conference on computer vision and pattern recogni tion*, pages 4566–4575.
- Fei Wang, Zhewei Xu, Pedro Szekely, and Muhao Chen. 2022. Robust (controlled) table-to-text generation with structure-aware equivariance learning. In Proceedings of the 2022 Conference of the North American Chapter of the Association for Computational Linguistics: Human Language Technologies, pages 5037–5048, Seattle, United States. Association for Computational Linguistics.
- Zhiruo Wang, Haoyu Dong, Ran Jia, Jia Li, Zhiyi Fu, Shi Han, and Dongmei Zhang. 2021. Tuta: Treebased transformers for generally structured table pretraining. In Proceedings of the 27th ACM SIGKDD Conference on Knowledge Discovery amp; Data Mining, KDD '21, page 1780–1790, New York, NY, USA. Association for Computing Machinery.
- Tianbao Xie, Chen Henry Wu, Peng Shi, Ruiqi Zhong, Torsten Scholak, Michihiro Yasunaga, Chien-Sheng Wu, Ming Zhong, Pengcheng Yin, Sida I. Wang, Victor Zhong, Bailin Wang, Chengzu Li, Connor Boyle, Ansong Ni, Ziyu Yao, Dragomir Radev, Caiming Xiong, Lingpeng Kong, Rui Zhang, Noah A. Smith, Luke Zettlemoyer, and Tao Yu. 2022. Unifiedskg: Unifying and multi-tasking structured knowledge grounding with text-to-text language models. *EMNLP*.

- Jingfeng Yang, Aditya Gupta, Shyam Upadhyay, Luheng He, Rahul Goel, and Shachi Paul. 2022. TableFormer: Robust transformer modeling for tabletext encoding. In *Proceedings of the 60th Annual Meeting of the Association for Computational Linguistics (Volume 1: Long Papers)*, pages 528–537, Dublin, Ireland. Association for Computational Linguistics.
- Pengcheng Yin, Wen-Ding Li, Kefan Xiao, A. Eashaan Rao, Yeming Wen, Kensen Shi, Joshua Howland, Paige Bailey, Michele Catasta, Henryk Michalewski, Alex Polozov, and Charles Sutton. 2022. Natural language to code generation in interactive data science notebooks. *ArXiv*, abs/2212.09248.
- Pengcheng Yin, Graham Neubig, Wen-tau Yih, and Sebastian Riedel. 2020. TaBERT: Pretraining for joint understanding of textual and tabular data. In *Proceedings of the 58th Annual Meeting of the Association for Computational Linguistics*, pages 8413–8426, Online. Association for Computational Linguistics.
- Yan Zhang, Zhijiang Guo, Zhiyang Teng, Wei Lu, Shay B. Cohen, Zuozhu Liu, and Lidong Bing. 2020. Lightweight, dynamic graph convolutional networks for AMR-to-text generation. In Proceedings of the 2020 Conference on Empirical Methods in Natural Language Processing (EMNLP), pages 2162–2172, Online. Association for Computational Linguistics.

A Data Statistics

We summarize the input type and number of examples in each dataset.

Dataset	Input	Train	# Examples Validation	Test
ТоТТо	Table	120,761	7,700	7,700
DART	KG	30,526	2,768	6,959
LogicNLG	Table	28,450	4,260	4,305
WebNLG	KG	18,102	872	1,862
E2E clean	MR	33,525	1,484	1,847

Table 7: Data statistics.

B Column-wise Linearization of (Sub)Table

A column-wise linearization of Table 1 is:

```
1 <title> Alma Jodorowsky </title>
2 <sub\_title> Filmography </sub\_title>
3 
4 <column>
5 <col_header> Year </col_header>
6 <cell> 2014 </cell>
7 <cell> 2016 </cell>
8 <cell> 2017 </cell>
9 </column>
10 ... other columns ...
11
```

C Other Linearizations Used in Previous Papers

Table highlights : Our unified representation is motivated by ToTTo linearization, and hence they are very similar. The only difference is ToTTo uses <page_title> instead of <title> and <section_title> instead of <sub_title>.

KG triples : Given a set of triples {(William Wasmund, FIELD_GOALS, 0), (William Wasmund, EXTRA_POINTS, 0)}, an alternative linearization used in UnifiedSKG (Xie et al., 2022) is William Wasmund : field goals : 0 | William Wasmund : extra points : 0

Entire table : The alternative linearization used in LogicNLG (Chen et al., 2020a) for Table 1 is: Given the table title of Alma Jodorowsky, Filmograph. In row 1 , the Year is 2014 , the Title is La ..., the Role is Solana, the Notes is TV ... In row 2 , ...

Mearning representation : The alternative linearization we use for the example in Figure 1 is simply concatenating all the MRs: name[Cocum], eatType[coffee shop], food[Italian], priceRange[cheap], familyFriendly[yes].

D Implementation Details

In the zero- and few-shot experiments, we employ the T5-base model as the base model and train it for 30 epochs for both the source and target tasks. For the source task, we use a learning rate of 5e-5 and a batch size of 32, and for the target task, we use a learning rate of 2e-5 and a batch size of 8.

E More Multi-Task Results

We present more detailed multi-task results on each of the dataset in this section. The results are summarized in Table 8, 9, 10 and 11.

F More Few-shot Results

We present other few-shot results using more metrics in Figure 3, 4 and 5.

G Human Evaluation

We conducted a human evaluation on the fewshot ToTTo to WebNLG transferring experiment. Specifically, we randomly selected 50 WebNLG test data from the unseen schema and compared the performance of the 8-shot *src to tgt, unified* and *src to tgt, varied* models.

For each of the 50 samples, we generated texts using both models and asked three annotators to choose the better option based on factuality, coverage of the triples, and fluency. We received only two annotations for two of the samples as one of the annotators did not respond. For the remaining 48 samples, all three annotators reached a consensus on 21 of them (43.75%). Out of these 21 samples, the "unified" model received unanimous preference from the annotators in 15 cases (71.43%). If we consider the majority vote among the three annotators, then 75% of the results favored the "unified" model. The Fleiss Kappa value, which measures agreement among the three annotators, is around 0.23 (fair agreement).

H More Qualitative Study

We present additional few-shot predictions for models transferred from ToTTo to WebNLG and LogicNLG in Tables 12 and 13, respectively. We also provide error analysis under each example.

Model	Task	Linearization	METEOR	ROUGE-L	CIDEr	NIST	BLEU
CONTROL PREFIX (large)	MT	Alt	39.2	-	-	-	44.2
T5-base	ST	Unified	38.3	56.6	1.90	6.20	41.8
	ST	Alt	38.3	56.4	1.91	6.23	42.1
	MT	Unified	38.6	57.0	1.94	6.31	42.9
	MT	Varied	38.3	56.6	1.89	6.20	41.7
T5-3B	ST	Unified	38.5	56.7	1.92	6.30	42.8
	ST	Alt	38.5	56.5	1.94	6.31	42.5
	MT	Unified	38.7	57.4	1.99	6.34	43.2
	MT	Varied	38.3	56.8	1.89	6.21	41.8

Table 8: Test set performance on E2E clean.

Model	Task	Linearization	O BLEU	verall PARENT	Ov BLEU	verlap PARENT	Non- BLEU	overlap PARENT
LATTICE (T5-base) UnifiedSKG (base)	ST ST	Table-specific Alt	48.6 48.3	-	56.6	-	40.8	-
UnifiedSKG (base)	MT	Varied	45.3	-	-	-	-	-
UnifiedSKG (3B)	ST	Alt	49.0	-	-	-	-	-
Text2Text (3B)	ST	Alt	48.4	57.8	-	-	40.4	53.3
	ST	Unified	49.3	58.9	57.1	62.7	41.9	55.3
T5-base	MT	Unified	49.7	59.2	57.7	63.2	41.9	55.2
	MT	Varied	48.5	58.7	56.2	62.5	41.1	55.0
	ST	Unified	49.4	58.9	57.1	62.7	42.0	55.3
T5-3B	MT	Unified	50.8	60.4	58.5	64.4	43.4	56.5
	MT	Varied	50.2	59.5	57.5	63.2	43.2	55.9

Table 9: Development set performance on ToTTo.

Model	Task	Linearization		DART	WebNLG			
Widdel	Task	Linearization	BLEU (†)	METERO (\uparrow)	TER (\downarrow)	Seen	Unseen	All
UnifiedSKG (base)	ST	Alt	46.2	-	-	-	-	-
UnifiedSKG (3B)	ST	Alt	46.7	-	-	-	-	-
CONTROL PREFIX (large)	MT	Alt	52.0	0.41	0.43	67.0	55.6	61.8
	ST	Unified	48.6	0.40	0.45	65.4	50.1	58.5
T5-base	ST	Alt	49.0	0.40	0.45	65.9	49.5	58.2
15-base	MT	Unified	49.8	0.40	0.44	64.9	50.3	58.3
	MT	Varied	48.1	0.39	0.45	64.1	50.2	57.9
	ST	Unified	49.6	0.40	0.45	65.1	52.7	59.5
T5-3B	ST	Alt	49.3	0.40	0.45	65.3	53.5	60.0
1 <i>3</i> -3D	MT	Unified	50.2	0.40	0.44	65.4	53.4	60.0
	MT	Varied	49.8	0.40	0.44	65.3	51.9	59.4

Table 10: Test set performance on DART and WebNLG.

Model	Task	Linearization	Orientation	Surfa BLEU-1	nce-Level Fi BLEU-2	delity BLEU-3	Logical I NLI-acc	Fidelity SP-acc
GPT-TabGen	ST	Alt	row	48.8	27.1	12.6	68.7	42.1
DCVED	ST	Alt	row	49.5	28.6	15.3	76.9	43.9
	ST	Unified	column	52.8	34.9	24.3	79.6	45.2
	ST	Unified	row	53.3	35.4	24.7	84.7	45.8
T5-base	ST	Alt	row	54.6	36.1	25.2	85.5	45.9
	MT	Unified	column	53.8	35.8	25.1	78.7	47.2
	MT	Unified	row	54.4	36.1	25.2	80.4	46.3
	MT	Varied	row	53.9	35.5	24.7	84.2	46.3
	ST	Unified	column	54.9	36.4	25.4	88.4	49.8
	ST	Unified	row	54.1	35.9	25.1	87.1	47.9
T5-3B	ST	Alt	row	54.4	36.1	25.3	81.1	47.3
	MT	Unified	column	54.8	36.3	25.4	87.0	49.4
	MT	Unified	row	55.1	36.4	25.4	82.9	49.1
	MT	Varied	row	54.4	36.0	25.3	80.7	47.4

Table 11: Test set performance on LogicNLG.

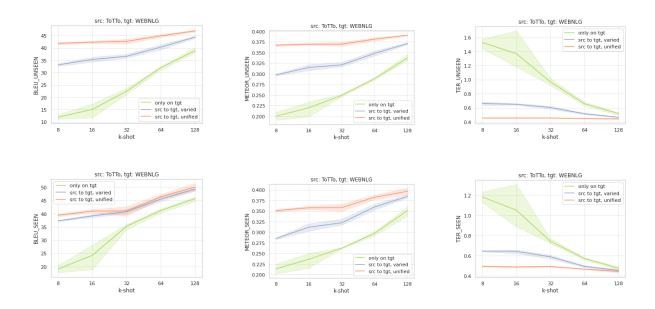


Figure 3: Few-shot experiments of format transferring from ToTTo (table) to WebNLG (KG triples).

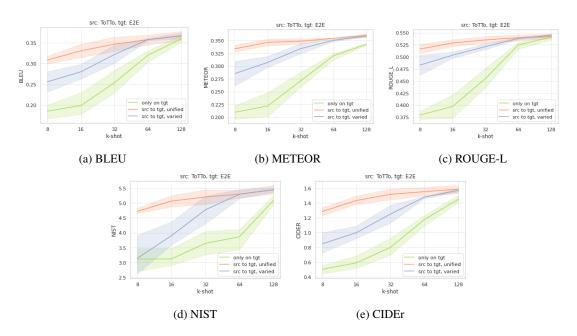


Figure 4: Few-shot experiment results of task transferring from ToTTo (table) to E2E (meaning representation).

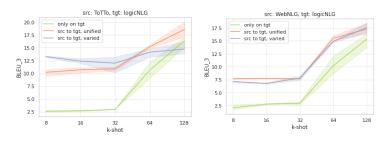


Figure 5: Few-shot experiment results of task transferring from ToTTo (table highlights description) or WebNLG (KG triples) to LogicNLG (logical inference on table).

k-shot =	Src to tgt, unified	Src to tgt, varied							
	$ToTTo (table) \longrightarrow WebNLG ($	(KG) example							
8	Uruguay is led by Ral Fernando Sendic Rodrguez, who died in Montevideo, and by Daniel Martnez, a Spanish politician.	Ral Fernando Sendic Rodrguez died in Montevideo.							
128	The leader of Uruguay is Ral Fernando Sendic Rodrguez who died in Montevideo, where Alfredo Zitarrosa died. The leader is Daniel Martnez who speaks Spanish.	Ral Fernando Sendic Rodrguez was the leader of Uruguay and Alfredo Zitarrosa died in Montevideo. Daniel Martnez was a politician who led the country in Spanish.							
Groundtruth	undtruthAlfredo Zitarrosa died in Montevideo, Uruguay. Daniel Martinez is a political leader in Montevideo, and RaulFernando Sendic Rodriguez is a leader in Uruguay, where Spanish is spoken.								
KG triples	(Uruguay : leader name : Ral Fernando Sendic Rodrguez Alfredo Zitarrosa : death place : Montevideo Montevideo : country : Uruguay Montevideo : leader name : Daniel Martnez (politician) Uruguay : language : Spanish language								
Error anal- ysis	When sample size is 8, the "unified" model generation cor "varied" model output only contains one triple.	When sample size is 8, the "unified" model generation contains almost all nodes except Alfredo Zitarrosa, but the "varied" model output only contains one triple.							
8	Twilight (band) is a black metal band with Aaron Turner, and Old Man Gloom is a death metal band with electric guitar. Twilight is a black metal music fusion genre.								
128	Twilight (band) is associated with black metal, and Old Man Gloom is associated with death metal, where Aaron Turner played electric guitar.Twilight is a genre of black metal music and Aar Turner plays the electric guitar in Old Man Gloom. De metal is a genre of black metal music.								
Groundtruth	Aaron Turner is an electric guitar player who has played Gloom. Death metal is a musical fusion of black metal.	with the black metal band Twilight and with Old Man							
KG triples	(Twilight (band) : genre : Black metal Aaron artist : Twilight (band) Aaron Turner : asso Man Gloom Aaron Turner : instrument : Electr : Death metal	ciated band/associated musical artist : Old							
Error anal- ysis	In "unified" model output, the Twilight is always recognize wrongly predicted as a genre.	ed correctly as a band, but in varied model output, it is							
8	Al Anderson (NRBQ band) played guitar in rock music, country music and blues music, while Bhangra (music) is a genre of music fusion.	Al Anderson is a guitarist with the NRBQ band.							
128	Bhangra is a genre of music fusion, where Al Anderson plays guitar, Country music and Blues.	Al Anderson is an Indian country musician who plays guitar and plays Bhangra (music). Country music is a music fusion genre which is influenced by blues and rock music.							
Groundtruth	Al Anderson plays the guitar for rock band NRBQ. Rock of Bhangra music is a musical fusion of rock music.	comes from country music which originates from blues.							
KG triples	(Rock music : music fusion genre : Bhangra (mu : Guitar Al Anderson (NRBQ band) : genre : A Country music Country music : stylistic orig	Rock music Rock music : stylistic origin :							
Error anal- ysis	This is an negative example for "unified" model. When sample size is 8, the unified model generation covers more nodes compared to "varied" model generation. However, when sample size is 128, the "unified" model wrongly generates Anderson to play guitar, country music and Blue. This is a wrong fact. But "varied" model generation is able to be more aligned with the input triples.								

Table 12: Case study: few-shot prediction examples on WebNLG.

k-shot =	Src to tgt, unified							Src to tgt, varied					
			To	TTo (high	lighted cel	$ls) \longrightarrow L$	ogicNLG (table) exar	nple				
8	Eric Turner, Ed King, James Jones, Pio Sagapolutele, Michael Jackson, Raymond Irvin, Shawn Wiggins, Brian Greenfield, Todd Jones, Todd Jones, and Elijah Austin played in the 1991 cleveland browns season.							In the 1991 cleveland browns season, Eric Turner, Ed King, Pio Sagapolutele and Raymond Irvin were the Defensive Tackle.					
128	Raymond Irvin was the Defensive Back in the 1991 Cleveland Browns season.						Brian Greenfield, Todd Jones and Elijah Austin were the Defensive Tackle in the 1991 Cleveland Browns season.						
8	Eric Turner, Ed King, James Jones, Pio Sagapolutele, Michael Jackson, Raymond Irvin, Shawn Wiggins, Brian Greenfield, Todd Jones, Todd Jones, and Elijah Austin played in the 1991 cleveland browns season.							In the 1991 cleveland browns season, Eric Turner, Ed King, Pio Sagapolutele and Raymond Irvin were the Defensive Tackle.					
128	Raymond Irvin was the Defensive Back in the 1991 Cleveland Browns season.						Brian Greenfield, Todd Jones and Elijah Austin were the Defensive Tackle in the 1991 Cleveland Browns season.						
8	Eric Turner, Ed King, James Jones, Pio Sagapolutele, Michael Jackson, Raymond Irvin, Shawn Wiggins, Brian Greenfield, Todd Jones, Todd Jones, and Elijah Austin played in the 1991 cleveland browns season.						In the 1991 cleveland browns season, Eric Turner, Ed King, Pio Sagapolutele and Raymond Irvin were the Defensive Tackle.						
128	Raymond Irvin was the Defensive Back in the 1991 Cleveland Browns season.							Brian Greenfield, Todd Jones and Elijah Austin were the Defensive Tackle in the 1991 Cleveland Browns season.					
Groundtruths	"Raymond Irvin is the second Defensive Back to get drafted", "Frank Conover is the third Defensive Tackle to get drafted", "Elijah Austin is the last Defensive Tackle to get drafted", "Frank Conover has an Overall that is 56 higher than Michael Jackson", "Shawn Wiggins is the second Wide Receiver to get drafted"												
	player	Eric Turner	Ed King	James Jones	Pio Sagapolute le	Michael Jackson	Frank Conover	Raymond Irvin	Shawn Wiggins	Brian Greenfield	Todd Jones	Elijah Austin	
Input table	position	Defensiv e Back	Guard	Defensiv e Tackle	Defensive Tackle	Wide Receiver	Defensive Tackle	Defensive Back	Wide Receiver	Punter	Offensive Tackle	Defensive Tackle	
Error analysis	8. Again contents.	this is be The "un	cause the	e source ta del transf	ask is ToT fers this lea	Fo, which arned kno	is a task t wledge be	o generate	surface-le ence gene	ion when sa vel descript rates senten	ion of table		

Table 13: Case study: few-shot prediction examples on LogicNLG.

ACL 2023 Responsible NLP Checklist

A For every submission:

- ✓ A1. Did you describe the limitations of your work? In the section "Limitations" after Section 5.
- A2. Did you discuss any potential risks of your work? In the section "Ethics Statement" after Section 5.
- A3. Do the abstract and introduction summarize the paper's main claims? *Section 1.*
- A4. Have you used AI writing assistants when working on this paper? *Left blank.*

B Did you use or create scientific artifacts?

Not applicable. Left blank.

- □ B1. Did you cite the creators of artifacts you used? *Not applicable. Left blank.*
- □ B2. Did you discuss the license or terms for use and / or distribution of any artifacts? *Not applicable. Left blank.*
- □ B3. Did you discuss if your use of existing artifact(s) was consistent with their intended use, provided that it was specified? For the artifacts you create, do you specify intended use and whether that is compatible with the original access conditions (in particular, derivatives of data accessed for research purposes should not be used outside of research contexts)? *Not applicable. Left blank.*
- □ B4. Did you discuss the steps taken to check whether the data that was collected / used contains any information that names or uniquely identifies individual people or offensive content, and the steps taken to protect / anonymize it? *Not applicable. Left blank.*
- B5. Did you provide documentation of the artifacts, e.g., coverage of domains, languages, and linguistic phenomena, demographic groups represented, etc.?
 Not applicable. Left blank.
- □ B6. Did you report relevant statistics like the number of examples, details of train / test / dev splits, etc. for the data that you used / created? Even for commonly-used benchmark datasets, include the number of examples in train / validation / test splits, as these provide necessary context for a reader to understand experimental results. For example, small differences in accuracy on large test sets may be significant, while on small test sets they may not be. *Not applicable. Left blank.*

C ☑ Did you run computational experiments?

In Section 4.

 C1. Did you report the number of parameters in the models used, the total computational budget (e.g., GPU hours), and computing infrastructure used?
 In Section 4 and in Appendix D.

The Responsible NLP Checklist used at ACL 2023 is adopted from NAACL 2022, with the addition of a question on AI writing assistance.

- ✓ C2. Did you discuss the experimental setup, including hyperparameter search and best-found hyperparameter values?
 In Section 4.
- C3. Did you report descriptive statistics about your results (e.g., error bars around results, summary statistics from sets of experiments), and is it transparent whether you are reporting the max, mean, etc. or just a single run? *Section 4.*
- C4. If you used existing packages (e.g., for preprocessing, for normalization, or for evaluation), did you report the implementation, model, and parameter settings used (e.g., NLTK, Spacy, ROUGE, etc.)? Section 4.

D Z Did you use human annotators (e.g., crowdworkers) or research with human participants? *Left blank.*

- □ D1. Did you report the full text of instructions given to participants, including e.g., screenshots, disclaimers of any risks to participants or annotators, etc.? *Not applicable. Left blank.*
- D2. Did you report information about how you recruited (e.g., crowdsourcing platform, students) and paid participants, and discuss if such payment is adequate given the participants' demographic (e.g., country of residence)?
 Not applicable. Left blank.
- □ D3. Did you discuss whether and how consent was obtained from people whose data you're using/curating? For example, if you collected data via crowdsourcing, did your instructions to crowdworkers explain how the data would be used?
 Not applicable. Left blank.
- □ D4. Was the data collection protocol approved (or determined exempt) by an ethics review board? *Not applicable. Left blank.*
- D5. Did you report the basic demographic and geographic characteristics of the annotator population that is the source of the data?
 Not applicable. Left blank.