Universal Self-Adaptive Prompting

Xingchen Wan*1,2, Ruoxi Sun¹, Hootan Nakhost¹, Hanjun Dai¹, Julian Martin Eisenschlos¹, Sercan Ö. Arık¹, Tomas Pfister¹

¹Google ²University of Oxford

{xingchenw,ruoxis,hootan,hadai,eisenjulian,soarik,tpfister}@google.com

Abstract

A hallmark of modern large language models (LLMs) is their impressive general zero-shot and few-shot abilities, often elicited through in-context learning (ICL) via prompting. However, while highly coveted and being the most general, zero-shot performances in LLMs are still typically weaker due to the lack of guidance and the difficulty of applying existing automatic prompt design methods in general tasks when ground-truth labels are unavailable. In this study, we address this by presenting Universal Self-Adaptive Prompting (USP), an automatic prompt design approach specifically tailored for zero-shot learning (while compatible with few-shot). Requiring only a small amount of unlabeled data and an inferenceonly LLM, USP is highly versatile: to achieve universal prompting, USP categorizes a possible NLP task into one of the three possible task types and then uses a corresponding selector to select the most suitable queries and zero-shot model-generated responses as pseudo-demonstrations, thereby generalizing ICL to the zero-shot setup in a fully automated way. We evaluate USP with PaLM and PaLM 2 models and demonstrate performances that are considerably stronger than standard zero-shot baselines and often comparable to or even superior to few-shot baselines across more than 40 natural language understanding, natural language generation, and reasoning tasks.

1 Introduction

The recent advancements in large language models (LLMs) are among the most astonishing breakthroughs in artificial intelligence. The modern, massive attention-based (Vaswani et al., 2017) LLMs not only surpass human and previous models in specific natural language processing tasks, but they have also demonstrated impressive general capabilities (Bubeck et al., 2023). Indeed, thanks to both the scaling of LLM sizes and advances in

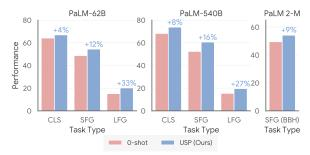


Figure 1: We propose USP, a versatile *zero-shot* prompting method that improves over standard zero-shot prompting across more than 40 Classification (CLS), Short-form Generation (SFG) and Long-form Generation (LFG) tasks (see §3.3 for further explanations in PaLM-62B, PaLM-540B and PaLM 2 models.

training and fine-tuning techniques (Brown et al., 2020; Sanh et al., 2021; Wei et al., 2021), one of the most prominent and impressive abilities of modern LLMs is their *zero-shot* generalizability handling diverse and sophisticated tasks, even if the models have not been explicitly trained on them. Beyond zero-shot abilities, when a few demonstrations are available, the *few-shot* capabilities can take advantage of the information in them with *in-context learning* (ICL) (Brown et al., 2020), leading to further improvements.

Such few-shot capabilities are often observed to improve as the LLMs scale (Brown et al., 2020; Wei et al., 2023). Along with careful prompting, in many cases, LLMs can perform similarly to, or even better than, fine-tuning, even though the latter is both more computationally expensive (due to gradient back-propagation) and more data-intensive. As such, in many scenarios, prompt-based learning has drastically reduced the barrier to the use of even the most massive LLMs.

Notwithstanding the breakthroughs, many open questions remain. While the zero-shot performances of LLMs are highly valued and widely used as a key yardstick of LLM capabilities (Chowdhery et al., 2022; Tay et al., 2022), LLMs still often

^{*}Work done during internship at Google.

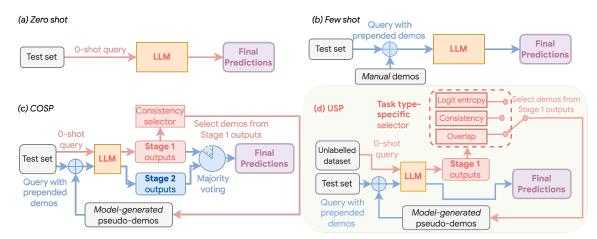


Figure 2: Overview of (a) zero-shot setup, (b) few-shot setup with in-context learning, (c) Consistency-based Self-Adaptive Prompting (Wan et al., 2023) and (d) Universal Self-Adaptive Prompting, or USP, the proposed method in this work. The queries *without demos* with which LLMs are directly prompted (zero-shot, or Stage 1 in COSP and USP) are marked in red arrows, and the queries prepended with either the handcrafted demos (few-shot) or model-generated pseudo-demos (Stage 2 in COSP and USP) are marked in blue arrows.

show weaker performances and/or larger performance fluctuations in the zero-shot setting because of the lack of guidance or readily-available template solutions. While many automatic prompting methods have been proposed (refer to §4 for details), few existing works target the zero-shot setup, and heuristic manual prompt design is still often heavily relied upon (Reynolds and McDonell, 2021; Mishra et al., 2022).

On the other hand, even though the ICL paradigm has reduced the cost of data collection and labeling considerably, given that modern LLMs are typically used for an extremely diverse set of tasks, obtaining even a small number of labeled examples per task can easily become expensive for many tasks. Furthermore, in some tasks, obtaining even a few examples might require a non-trivial amount of human effort (e.g., summarization of long articles, translation of low-resource languages, and/or domain-specific question answering requiring research or expertise), or simply impossible for novel tasks that are only revealed at test time.

To address this, we introduce USP (Universal Self-Adaptive Prompting) that specifically pushes the state-of-the-art with ICL in zero-shot settings (while remaining compatible with fewshot) via pseudo-demonstrations (pseudo-demos) constructed from unlabeled queries and modelgenerated outputs. USP works with fully blackbox, inference-only LLMs, and the use of pseudo-demos ensures that USP may operate entirely in the transductive zero-shot setup (Xian et al., 2017) using only unlabeled data. This makes USP ex-

tremely versatile, as unlabeled data is typically readily available via, e.g., continuous, on-the-fly collections of user queries. Unlike alternative methods often requiring task knowledge beforehand (e.g., class names), USP requires only the task type information to select an appropriate confidencequantifying metric (e.g., natural language understanding (NLU) or generation (NLG) - these need to be known anyway), while still remaining capable of using additional information like class names if they are indeed available (§3.3). This enables USP to work in arbitrary, potentially novel tasks at test time and/or tasks that simply cannot be cast as classification problems (e.g., open-domain QA and other generative tasks). USP is inspired by recent works leveraging confident predictions for model self-improvements on chain-of-thought tasks (Wang et al., 2022; Huang et al., 2022; Wan et al., 2023) but inherits the benefits of these works and generalize them considerably in terms of the scope of applicability. To achieve this, we derive various criteria capable of selecting high-quality pseudo-demos in the absence of any ground-truth labels. To summarize:

- 1) We propose USP, a versatile and *black-box* automatic prompting method that can be *zero-shot* using only unlabelled data.
- **2)** To achieve this, we select *pseudo-demos* from model-generated outputs via 3 carefully designed scoring functions suitable for different task types.
- **3**) As shown in Fig. 1, we show USP realizes large performance gains over more than 40 NLU, NLG and reasoning tasks with PaLM & PaLM 2 models.

2 Preliminaries

In-context Learning (ICL). ICL enables LLMs to perform few-shot learning by processing several labeled, exemplary queries similar to the test queries we are interested in solving as *demonstrations*, or *demos* in the prompts (Brown et al., 2020; Dong et al., 2022; Logan IV et al., 2022) (Fig. 2b). Formally, denoting a test query as x and if we have k pairs of related concatenated queries and labels $s^{(i)} = \text{Concat}(x^{(i)}, y^{(i)}) \, \forall \, i \in \{1, ..., k\}$ serving as demos, we augment the test query by prepending the demos (and instructions, if any) to it:

$$C(x) = \text{Concat}(s^{(1)}, ..., s^{(k)}, x).$$
 (1)

ICL is achieved by obtaining the prediction \hat{y} by querying C(x) instead of just x. In our zero-shot setup, *none* of the ground-truth labels (i.e., the ys) are available, and we propose to use the LLM predictions themselves as pseudo-demos. Thus, our zero-shot ICL instead has the form of:

$$\hat{C}(x) = \text{Concat}(\hat{s}^{(1)}, ..., \hat{s}^{(k)}, x), \tag{2}$$

where $\hat{s}_i = \text{Concat}(x^{(i)}, \hat{y}^{(i)})$, and the ultimate objective of USP is to generate and identify the most suitable set of such pseudo-demos.

Self-consistency. For LLMs, Wang et al. (2022) introduce *self-consistency* (SC) for chain-of-thought (CoT) reasoning tasks (Wei et al., 2022b) as an effective approximation of the model confidence – SC decodes each test query multiple times using a non-zero temperature*) to introduce stochasticity. The *majority* of the predictions are then chosen as the final predictions.

COSP. Inspired by Wang et al. (2022) and entropy minimization (Grandvalet and Bengio, 2004), Wan et al. (2023) propose *Consistency-based Self-Adaptive Prompting* (COSP) to improve zero-shot CoT reasoning. COSP is the most influential prior work to us: as shown in Fig. 2c, COSP uses a two-stage approach. In Stage 1, COSP performs zero-shot inference with multiple decoding paths in a similar manner to SC and then computes the normalized entropy to quantify model confidence via discrepancy in predictions from the same query on different decoding paths. COSP then ranks the Stage 1 outputs based on the entropy (and other metrics such as diversity and repetition) and selects the confident outputs as the pseudo-demos. In

Stage 2, these pseudo-demos are prepended to the test queries in a manner similar to few-shot ICL, and the final predictions are given by the majority vote over outputs in both stages.

3 Universal Self-Adaptive Prompting

3.1 Motivation and Challenges of USP

Inspired by the success of COSP, we argue that the principle of confidence-based prompting should be universally applicable to all tasks, rather than being exclusive to a narrow set of reasoning tasks COSP considered; this forms the motivation and the goal of this paper. However, a number of limitations and challenges prohibit a trivial generalization: first, a universal prompting strategy needs to accommodate numerous, vastly diverse tasks that vary significantly in terms of objective, prompting, evaluation, and, unsurprisingly, confidence/uncertainty quantification. As a result, SC and the techniques developed by Wan et al. (2023) may be sub-optimal or even inapplicable for other task types: for instance, many problems are cast as classification where the output well-calibrated logits are useful for uncertainty quantification, but such information is not used in the original formulation of COSP. Also, the notion of majority voting crucial to COSP and SC may not even exist for creative and generative tasks with many plausible solutions.

3.2 Overview of USP

To address the challenges, we present USP (Fig. 2d and Algorithm 1). USP shares some high-level similarities to the COSP formulation: USP also adopts a two-staged approach where in Stage 1, the LLMs are prompted in a zero-shot manner to generate a collection of candidate responses from which a few *model-generated* pseudo-demos are selected; in Stage 2, USP prepends these pseudo-demos to the test queries in a few-shot manner (Eq. (2)) and prompts the LLM again to obtain the final predictions. However, we highlight a few key design decisions, in particular those differing from COSP, that effectively overcome the aforementioned challenges and enable USP to generalize:

1. Task-specific pseudo-demo selector. The pseudo-demo selector, which selects the most suitable query-response pair from the zero-shot outputs, is central to USP. With reference to Fig. 2c and 2d, whereas COSP only uses the consistency-based selector and hence is only applicable to a limited number of tasks, USP instead uses a *task-type spe-*

^{*}We use a temperature of 0.7 following previous works like Wan et al. (2023) and Wang et al. (2022).

Algorithm 1 USP. Stage 1 steps are marked in red, and Stage 2 steps are marked in blue.

- 1: **Input**: Test set with size N: $\mathcal{T} = \{x^{(i)}\}_{i=1}^{N}$, unlabeled set for demo generation with size N_u : $\mathcal{D} = \{d^{(j)}\}_{j=1}^{N_u}$ (can be same as or a subset of \mathcal{T} , or a different but related set of unlabeled queries), Pool of generated responses $\mathcal{P} \leftarrow \emptyset$, Task type $t \in \{\text{CLS}, \text{SFG}, \text{LFG}\}$ (§3.3).
- 2: **Output**: Predictions $\{\hat{y}^{(i)}\}_{i=1}^{N}$.
- 3: **for** $j \in [1, N_u]$ **do**
- **4:** [Stage 1] Query the LLM with $d^{(j)}$ under the zero-shot setup to obtain a *single* prediction $\hat{z}^{(j)}$ (if t=CLS), or query m times with non-zero temperature to obtain m predictions $\{\hat{z}_k^{(j)}\}_{k=1}^m$ (otherwise).
- 5: Add eligible candidate pseudo-demos $\{p_j\}_{j=1}^{N_u}$ (from concatenating $d^{(j)}$ and $\hat{z}^{(j)}$) to \mathcal{P} .
- 6: end for
- 7: Build the pseudo-demo set $S = \{s_1, ..., s_K\}$ (with |S| = K) from P with one of the selectors in §3.3 depending on t
- 8: for $i \in [1, N]$ do
- 9: [Stage 2] Concatenate the S to $x^{(i)}$ (Eq. 2) and query again (with greedy decoding for generative (SFG/LFG) tasks) to obtain the final LLM prediction $\hat{y}^{(i)}$.

10: **end for**

cific selector that is key for its versatility – we explain this in detail in §3.3.

- **2.** Separating test set and the demo-generating dataset. Instead of expecting the full test set \mathcal{T} in Stage 1, USP expects a general unlabeled dataset \mathcal{D} , which can be the full test set \mathcal{T} , a subset of it, a different unlabelled set, or possibly even a modelgenerated dataset like Schick and Schütze (2021) (although we always use a subset of \mathcal{D} for simplicity in this work). Its sole purpose is to generate the pseudo-demos, enabling USP to work even if \mathcal{T} is not known a-priori in its entirety. Indeed, as we will show in §5, USP is capable of generating high-quality pseudo-demos with only 64 unlabeled samples per dataset. This makes USP more sample efficient, due to the smaller number of unlabeled samples required, and more computationally efficient, as the algorithm only needs to iterate through \mathcal{D} , which can be modestly sized, in Stage 1.
- **3.** Dropping reliance on majority vote. The use of majority vote (as shown in Fig. 2c) is crucial for COSP, but as discussed, the procedure is also computationally expensive and inapplicable when the majority itself is ill-defined. To address this, by default, USP instead only decodes once in Stage 2 with greedy decoding (i.e., temperature = 0) and uses the maximum likelihood estimated (MLE) outputs as the final predictions. It is worth noting that USP remains compatible with majority voting over multiple decoding (if it can be used) for further performance improvements, but no longer depends

on these to function.

3.3 Task-specific Selector

The objective of the selector (Step 7 in Algorithm 1) is 1) to build a pool of candidate pseudo-demos \mathcal{P} , whose elements $p^{(j)}$ are formed concatenating dataset queries $\{d^{(j)}\}_{j=1}^{N_u}$ and their zero-shot LLM predictions $\{\hat{z}^{(j)}\}_{j=1}^{N_u}$ and 2) to select \mathcal{S} , a subset of K pseudo-demos from \mathcal{P} to be prepended to the test queries. We use a function $\mathcal{F}:\mathcal{P}\to\mathbb{R}$ (the design of \mathcal{F} is explained later in this section) to "score" each candidate. We select the first pseudo-demo in \mathcal{S} by finding the maximizer of $\mathcal{F}(\cdot)$ in \mathcal{P} . For each of the subsequent pseudo-demos $k\in\{2,...,K\}$, we instead repeatedly find the maximizer of $\mathcal{F}(\cdot)$ with a diversity-promoting term to penalize candidates that are too similar to any of the pseudo-demos already selected and add to \mathcal{S} :

$$s_k = \underset{p \in \mathcal{P} \setminus \mathcal{S}_{1:k-1}}{\arg \max} \mathcal{F}(p) - \lambda \underset{k'=1}{\overset{k-1}{\max}} \left(S_c(\phi(p), \phi(s_{k'})) \right), \quad (3)$$

where we follow Wan et al. (2023) to set λ , the trade-off parameter, to 0.2 in all experiments without further tuning and use z-score standardization for the two terms in Eq. (3) over \mathcal{P} to ensure they are of a comparable magnitude; $S_c(\cdot,\cdot)$ denotes the cosine similarity and $\phi(\cdot)$ is the sentence-level embedding given by an auxiliary model, as in COSP. The design of $\mathcal{F}(\cdot)$, therefore, encodes our preference on which pseudo-demos should be prepended to the test queries for ICL. To achieve *universal* prompting, we categorize a possible task into one of the three generic types in Table 1. We use this categorization to design task-specific scoring functions $\mathcal{F}(\cdot)$ below, and empirically validate the effectiveness of these designs in §5.

Task	# possible	# correct	Logits	Score
type	responses	responses	required?	fn.
CLS	Few	Single	Yes	Eq. (4)
SFG	Many	Single/few	No	Eq. (7)
LFG	Many	Many	No	Eq. (8)

Table 1: Categorization of the NLP tasks in USP, namely Classification (CLS), Short-form Generation (SFG) and Long-form Generation (LFG).

Classification (CLS). With reference to Table 1, we first consider problems that feature the selection of a single correct answer from a few possible options – we use the descriptor CLS for "classification", as the label space \mathcal{C} in this case is small

and known, and the task is to pick the most probable class \mathcal{C} : $\hat{z}^{(j)} = \arg\max_{c \in \mathcal{C}} \mathbb{P}(c|d^{(j)})$. Since the logits are available in this case, we do *not* need self-consistency to estimate the prediction confidence, although we may still choose to use a self-consistency-based confidence metric if, the model would be poorly calibrated with logits, or self-consistency would be preferable due to other reasons (e.g., when CoT prompting is used and generating diverse reasoning paths via multiple-path decoding is beneficial – see the next paragraph on SFG for details). Instead, for $p^{(j)} = \operatorname{Concat}(d^{(j)}, \hat{z}^{(j)}) \in \mathcal{P}$, we simply query the LLM once and use the negative entropy of the distribution over \mathcal{C} as the function \mathcal{F} for the CLS case:

$$\mathcal{F}_{\mathsf{CLS}}(p^{(j)}|d^{(j)}) := \sum_{c \in \mathcal{C}} \tilde{\mathbb{P}}(c|d^{(j)}) \log \tilde{\mathbb{P}}(c|d^{(j)}), \quad (4)$$

where $\tilde{\mathbb{P}}(c|d^{(j)})$ is the normalized probability with $\sum_{c\in\mathcal{C}}\tilde{\mathbb{P}}(c|d^{(j)})=1$ – it is worth noting that orthogonally, an improved uncertainty metric like the *semantic uncertainty* (Kuhn et al., 2023)) may be used instead, although we do not consider these in the present work. We further use the knowledge of \mathcal{C} to ensure good coverage of the label space, which has been shown to be important for a strong ICL performance (Min et al., 2022). Specifically, to build \mathcal{S} , instead of simply generating K pseudodemos from \mathcal{P} , we generate $K/|\mathcal{C}|$ pseudo-demos for each $c\in\mathcal{C}$ from a subset $\mathcal{P}_c\subset\mathcal{P}$ where:

$$\mathcal{P}_c = \left\{ p^{(j)} \in \mathcal{P} \text{ if } \hat{z}^{(j)} = c \,\forall j \in \{1, ..., N_u\} \right\}.$$
 (5)

This is because LLMs can be more confident in some classes, and simply choosing the most confident predictions overall as pseudo-demos may lead to bias towards these classes; we mitigate this to ensure that the selected pseudo-demos K feature each class approximately uniformly. Note that it is possible that $K < |\mathcal{C}|$ or $mod(K, |\mathcal{C}|) \neq 0$. In these cases, we generate $\lceil \frac{K}{|\mathcal{C}|} \rceil$ pseudo-demos perclass and prepend each test query $x^{(i)} \in \mathcal{T}$ with K randomly sampled pseudo-demos to ensure fairness in expectation over \mathcal{T} . Lastly, it is possible that some classes are never predicted in \mathcal{D} , e.g., an over-confident model may never predict the "not sure" option in inference tasks. As a result, the set \mathcal{P}_c in Eq. (5) is empty for these unpredicted classes. To nevertheless generate the most plausible pseudo-demos for them, for an unpredicted class c_u , we pick the top queries in \mathcal{D} with the

highest model-assigned probability in c_u :

$$\operatorname{Top} \frac{K}{|\mathcal{C}|}_{d^{(j)} \in \mathcal{D}} \Big(\mathbb{P}(c = c_u | d^{(j)}) \Big), \tag{6}$$

noting that the indexing is over the unlabeled dataset \mathcal{D} . These queries are then concatenated with class label c_u to form the pseudo-demos for these unpredicted classes.

Short-form Generation (SFG). We use descriptor SFG (for Short-form Generation) to denote the class of generation problems typically with many possible responses but only one to a few correct responses, and examples include Question Answering. Alternatively, as we discussed in the previous paragraph, we may use the SFG formulation for CLS tasks if we use the text-to-text formulation like T5 (Raffel et al., 2020), have no access or prefer not to rely on logits, or as discussed when self-consistency-style multiple decoding is preferable. Unlike the CLS case, we assume access to only the model outputs $\hat{z}^{(j)}$ but not the logit distribution. This covers the case covered in COSP (problems such as arithmetic reasoning considered in COSP fall into this category), and thus we may use the normalized entropy in Wan et al. (2023) to gauge the model confidence, except that for non-CoT prompted tasks, we skip the rationale generation step and prompt for answers directly. Specifically, for each $d^{(j)} \in \mathcal{D}$, we query the LLM m repetitions, under temperature sampling to obtain m predictions $\{\hat{z}_{\ell}^{(j)}\}_{\ell=1}^{m}$. While only the *majority* predictions of each query are added to $\mathcal{P}:=\left\{ extsf{Maj}ig(\{\hat{z}_\ell^{(j)}\}_{\ell=1}^mig)
ight\}_{j=1}^{N_u},$ we use all m predictions to score the model confidence for each $p^{(j)} \in \mathcal{P}$:

$$\mathcal{F}_{\mathsf{SFG}}(p^{(j)} \big| \{ \hat{z}_{\ell}^{(j)} \}_{\ell=1}^m \big) := -\frac{\sum_{\alpha=1}^{\mu} \tilde{\mathbb{P}}(\hat{z}_{\alpha}^{(j)}) \log \tilde{\mathbb{P}}(\hat{z}_{\alpha}^{(j)})}{\log m},$$
(7)

where $\mu \leq m$ is the number of *unique* answers and $\tilde{\mathbb{P}}(\hat{z}_{\alpha}^{(j)})$ is the empirical frequency of an *unique* answer $\hat{z}_{\alpha}^{(j)}$ in all m predictions for $d^{(j)}$.

Long-form Generation (**LFG**) The final category, LFG for *Long-form Generation*, features NLG tasks with longer responses and many plausible responses with typical examples being summarization and translation. As discussed, Eq. (7) does not effectively approximate confidence/uncertainty in this case, as decoding the same query with temperature sampling m times is unlikely to yield identical responses in terms of surface texts due to the length

of generation, even for the confident predictions. On the other hand, it would also be challenging to apply logit-based modeling in the face of the high-dimensional joint probabilities & the presence of sequential relationships amongst the generated to-kens. To measure confidence in this case, we first follow the SFG case by querying each $d^{(j)} \in \mathcal{D}$ for m repetitions $\{\hat{z}^{(j)}_\ell\}_{\ell=1}^m$. Instead of using Eq. (7), we compute the average pairwise ROUGE score between all pairs of the m responses:

$$\mathcal{F}_{\mathrm{LFG}} \big(p^{(j)} \big| \big\{ \hat{z}_{\ell}^{(j)} \big\}_{\ell=1}^m \big) := \frac{2 \sum_{\ell=1,\ell'=1}^m \mathrm{ROUGE}(\hat{z}_{\ell}^{(j)}, \hat{z}_{\ell'}^{(j)})}{m(m-1)}, \tag{8}$$

where another overlap metric, such as the pairwise BLEU (Shen et al., 2019) or the sentence-level embedding cosine similarity from an auxiliary model, may be used instead. Another challenge for LFG tasks is that unlike SFG where \mathcal{P} can be simply built from majority predictions for each query $d^{(j)} \in \mathcal{D}$, "majority" is no longer well-defined. We thus use $\mathcal{F}_{\mathsf{LFG}}$ to rank the confidence of the queries in \mathcal{D} & determine which *queries* to be used in S *only*. For the response part of the pseudo-demos, we decode the LLM again with argmax decoding to obtain the MLE predictions on the selected queries to build S. Lastly, given that zero-shot text generation is purely driven by prompting and instructions, we observe that the LLMs sometimes generate extremely confident text completions instead of actually completing the instructed tasks (e.g., summarization); selecting these outputs as pseudodemos, as we investigate in §5, can significantly degrade performance. Given that these outputs often feature an abnormally high $\mathcal{F}_{\mathsf{LFG}}$ score, we apply a simple but canonical outlier filtering technique to remove queries with score > upper quartile + 1.5×interquartile range (IQR) (Tukey et al., 1977).

3.4 Cost Analysis

Computing the USP scores itself is cheap, and the cost is thus bottlenecked by the amount of processing from the LLM side. In particular, the additional costs are:

• Stage 1: with $|\mathcal{D}|$ unlabeled samples, we require $|\mathcal{D}|$ additional model queries for the CLS task and 64m (we use m=6) for SFG and LFG tasks – it is worth noting that we can also use batching to parallelize this step. As seen in Table 5 in App. B, the column $|\mathcal{D}|/|\mathcal{T}|$ represents the fraction of the unlabeled samples to the size of the entire test set, the additional cost is always negligible compared

to the cost we need to incur anyway by iterating over the test set, except for some very small-scale toy tasks with small test tasks.

• *Stage 2*: This stage is completely identical to standard few-shot in-context learning.

Thus, compared to standard zero-shot learning, USP requires the additional Stage 1, which typically only adds a small amount of cost, as discussed above. In Stage 2, the LLM needs to process a longer context due to the use of pseudo-demos for in-context learning. However, this is due to the use of in-context learning and is not an additional cost uniquely attributable to USP – it is true for all other methods relying on ICL. Compared to few-shot learning, the only additional overhead is the use of Stage 1, but crucially, no labeled data is required at any point in time.

4 Related Works

Besides those covered in §2, here we discuss other related works in zero-shot automatic prompting. We include an additional literature review in the App. A.

AutoCoT (Zhang et al., 2022) also uses model-generated output as pseudo-demos but differs in the selection procedure – it computes a sentence embedding of available queries and uses clustering to select the centroid queries as pseudo-demos. This process, unlike USP, is purely based on the query (dis)similarity rather than the output quality, and the quality of the selected pseudo-demos is thus, in expectation, the same as the average model performance – we empirically compare against a generalized version of it in §5, which is originally designed for reasoning tasks only (hence the name).

Another method, Z-ICL (Lyu et al., 2022), generates pseudo-demos with synonyms of random class names. It, however, by assuming label knowledge, is limited to a subset of CLS tasks where it is reasonable to do label synonym replacement. For example, while it is reasonable to replace simple sentiment-describing labels like "good" or "bad", the same may not be possible for factual labels or when labels are beyond single words (e.g., the race{h,m} examples shown in Table 9). Randomly selecting labels also only generates correct demos with a probability of $\frac{1}{|C|}$ – given the recent discovery that modern LLMs genuinely learn from the demos and can be sensitive to their correctness (Wei et al., 2023), providing mostly wrong demos is sub-optimal. To represent this class of methods,

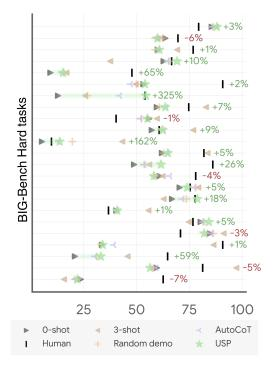
we compare against a *Random demo* baseline in our experiments (see §5 for details).

Setting		Few-shot			
Mada J	0 -14	Auto-	Random	USP	
Method	0-shot	CoT	demo	(Ours)	
winogrande	80.51	83.98	85.56	85.48	80.58
piqa	81.50	83.19	84.28	83.13	83.84
storycloze	82.10	81.40	83.54	85.84	86.26
anlir1	48.60	54.10	53.60	58.50	58.30
anlir2	43.70	52.00	50.70	54.00	53.00
anlir3	46.25	55.58	55.33	59.67	56.67
boolq	87.77	89.66	90.15	90.18	89.08
copa	93.00	95.00	97.00	94.00	96.00
rte	72.56	80.51	81.23	79.78	80.87
wic	57.52	56.90	57.37	57.37	62.70
wsc	88.42	88.42	87.37	89.47	83.51
arc_e	78.77	87.02	85.96	88.16	87.32
arc_c	50.64	60.60	56.39	60.17	61.80
raceh*	45.88	50.20	49.23	50.57	50.00
racem*	65.95	69.78	69.29	70.61	69.29
Average ↑	68.21	72.56	72.47	73.80	73.28
Gain over 0-shot (%)	0.00	6.37	6.24	8.19	7.43
Average $rank \downarrow$	4.53	3.00	2.87	2.00	2.40

Table 2: Accuracy on CLS tasks (Table 1) with PaLM-540B (Chowdhery et al., 2022) (Refer to App. D.1 for results with PaLM-62B). *Methods in the Zero-shot columns do not use ground-truth label guidance* and generate 5 pseudo-demos if applicable, whereas the 5-shot results use 5 human-labeled in-context demos. The top two results for each model are bolded and ranked by color: best and second-best. ↑: larger is better. ↓: smaller is better. *See notes in App. C.1.

5 Experiments

Setup. On PaLM-540B and PaLM-62B (Chowdhery et al., 2022), we consider a wide variety of CLS, SFG and LFG tasks, and the readers are referred to App. B for more details. We also experiment on the state-of-the-art PaLM 2-M (Google et al., 2023) model and test it on BIG-bench Hard (BBH) tasks, a suite of challenging tasks often requiring complicated reasoning, logic, or manipulations where previous models underperform humans (Suzgun et al., 2022). We compare USP against (i) standard zero-shot prompting (except for BBH tasks where we use standard zero-shot-CoT prompting (Kojima et al., 2022) (0-shot); (ii) an adapted version of AutoCoT (Zhang et al., 2022) for general NLP tasks (AutoCoT); (iii) Random demo, where we follow all of the USP procedure except we randomly sample K demos from \mathcal{P} – this serves both as an ablation baseline to USP and as a generalization for methods like Z-ICL described in §4 which only work for CLS tasks, except that Random demo is arguably stronger as it samples from the *model* predictions rather than possible classes, the former of which is more likely to yield correct pseudodemos as long as the LLM is better than random guessing in zero shot; (iv) standard few-shot with golden demonstrations (k-shot where k depends on tasks; see explanation in result tables). For a fair comparison, AutoCoT, $Random\ demo$ and USP all generate k pseudo-demos per sample from 64 randomly sampled, unlabelled test queries per task (i.e., \mathcal{D} in §3.3). We include all other implementation details in App. C.



Setting	Zero-shot				Few-shot
Method	0-shot	Auto- CoT	Random demo	USP (Ours)	3-shot
Average ↑	49.50	52.56	52.01	54.18	60.39
Gain over 0-shot (%)	0.00	6.19	5.07	9.45	21.99
Average $rank \downarrow$	3.79	3.04	3.18	2.50	2.14

Figure 3: **Accuracy** on BIG-Bench Hard tasks with PaLM 2-M (each line represents a task of the suite – refer to App. B for full details). The gain/loss of USP over standard 0-shot is shown in percentages. Note that 3 (pseudo-)demos are generated per query following Google et al. (2023). *Human* refers to average human performance from Suzgun et al. (2022).

Discussion of main results. We show the results of CLS, SFG and LFG tasks with PaLM-540B in Tables 2, 3 and 4, respectively, and BBH results on PaLM 2-M are shown in Fig. 3 (examples of the generated pseudo-demos in representative tasks are shown in Table 12 and 13 in App. D.4 and PaLM-62B results are shown in App. D.1). We find that USP greatly improves upon standard zero-shot prompting without any pseudo-demos, out-

Setting		Zero-shot					
Method	0-shot	Auto- CoT	Random demo	USP (Ours)	5-shot		
lambada ^a	78.71 / -	77.70 / -	76.13 / -	75.01 / -	77.91 / -		
web_questions	10.33 / 23.60	16.04 / 31.76	20.47 / 36.55	25.64 / 43.31	33.61 / 47.92		
natural_questions	20.49 / 31.04	29.31/39.36	29.00 / 39.34	32.19 / 43.56	35.88 / 46.50		
triviaqa_wiki	76.73 / 81.85	78.73 / 84.05	80.52 / 84.89	80.10 / 84.57	73.78 / 79.52		
squad*	75.67 / 80.85	90.93 / 94.37	88.47 / 92.93	90.29 / 94.06	88.83 / 92.39		
Average \(\)	52.39 / 59.21 ^b	58.54 / 65.45 ^b	58.92 / 65.97 ^b	$\overline{60.64} / \overline{68.10}^{5}$	$62.00 / 68.85^{\circ}$		
Gain over 0-shot (%)	0.00 / 0.00 ^b	11.75 / 10.54 ^b	12.47 / 11.41 ^b	$15.76 / 15.02^b$	18.36 / 16.27 ^b		
Average $rank \downarrow^c$	4.00	2.80	3.20	2.60	2.40		

Table 3: **Exact Match (EM) / F1** on **SFG tasks** with PaLM-540B (Refer to App. D.1 for results with PaLM-62B). ^aOnly EM shown as lambada expects a single correct answer. ^bUsed lambada EM for the average F1 score. ^cRanked in terms of EM. *See notes in App. C.1. Refer to Table 2 for further explanations.

Setting		Zero-shot				
Method	0-shot	Auto- CoT	Random demo	USP (Ours)	1-shot	
xsum	18.4 / 14.7 / 0.186	20.5 / 15.3 / 0.347	18.0 / 14.1 / 0.301	19.3 / 14.9 / 0.329	23.6 / 18.6 / 0.337	
wikilingua (en)	20.1 / 16.1 / 0.390	14.1 / 11.6 / 0.399	21.2 / 17.2 / 0.425	30.5 / 24.3 / 0.496	29.7 / 24.0 / 0.488	
Average \(\)	19.3 / 15.4 / 0.288	17.3 / 13.4 / 0.373	19.6 / 15.6 / 0.363	24.9 / 19.6 / 0.412	26.7/21.3/0.413	
Gain over 0-shot (%)	0.0/0.0/0.0	-10.3/-12.6/29.8	1.7/1.8/26.3	29.2 / 27.4 / 43.3	38.3 / 38.5 / 43.4	

Table 4: **ROUGE-1/ROUGE-Lsum/BLEURT** (Sellam et al., 2020) scores on LFG tasks with PaLM-540B (Refer to App. D.1 for results with PaLM-62B). Note that due to the longer context length in LFG problems considered, we generate 1 pseudo-demo under zero-shot setting (if applicable), and use 1 demonstration under few-shot setting (instead of 5 in Tables 2 and 3). Refer to Table 2 for further explanations.

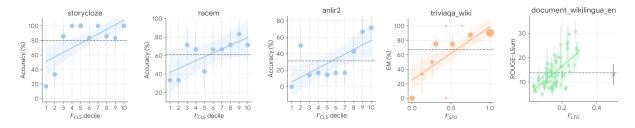


Figure 4: USP picks confident predictions that are more likely better. Ground-truth performance metrics in the Stage 1 unlabelled samples (\mathcal{D}) against USP scores in selected tasks with PaLM-540B: \mathcal{F}_{CLS} against accuracy (CLS), \mathcal{F}_{SFG} against EM (SFG), and \mathcal{F}_{CLS} against ROUGE-LSum (LFG). CLS: single-sample accuracy is binary and we discretize \mathcal{F}_{CLS} into 10 deciles & show the mean acc. \pm 1 SEM in each bin. SFG: Same as CLS, except that \mathcal{F}_{SFG} is already discrete & no further discretization is performed; marker sizes are proportional to numbers of samples of each \mathcal{F}_{SFG} value. LFG: Both the evaluation metric and \mathcal{F}_{LFG} are continuous and we plot all data without aggregation – since we query each $d^{(j)} \in \mathcal{D}$ 6 times, we show the mean \pm SEM ground-truth ROUGE score for each $d^{(j)}$; gray × markers denote outliers. The overall mean performance over \mathcal{D} (gray dashed lines) and linear trend lines & confidence intervals are shown in all plots. More results are provided in the App. D.3.

performs other zero-shot methods using pseudodemos, and is often competitive to or better than few-shot prompting, all achieved with only 64 unlabeled samples per task. Generally, we find the gain margin to be larger in generative tasks and in larger and/or more advanced models. We hypothesize that 1) LLMs benefit more on guidance from the demonstration in generative tasks, which essentially feature unbounded action spaces, whereas in CLS, the LLM only needs to select a response

out of a few; 2) larger models and/or those trained with more advanced techniques (e.g., instruction fine-tuning) have stronger ICL capabilities to take advantage of the demos of better quality.

Few-shot USP. On the BBH tasks on PaLM 2, we also test a *few-shot* variant of USP (termed USPfs) to generate additional pseudo-demos on top of scarce, manual demos. We show the results in Fig. 9 in App. D, and USPfs outperforms both the zero-shot USP reported in Fig. 3 and standard

1-shot, thereby highlighting the generality of USP.

How does USP work? To analyze how the USP procedure (§3.3) improves performance, we plot the USP scores against the ground-truth performance (accuracy, EM or ROUGE) of the queries in unlabeled datasets \mathcal{D} (with $|\mathcal{D}| = 64$) in Fig. 4 (additional results are reported in App. D), and we observe that across task types and difficulty levels (as measured by the average performance marked by the gray dashed lines in Fig. 4), the USP scores are generally well-correlated with the ground-truth performance, which also validates the finding that LLMs "mostly know what they know" (Kadavath et al., 2022). The recent findings that larger LLMs genuinely learn information from incontext examples (instead of simply following a prompt format) and thus benefit more from correct examples (Wei et al., 2023) are consistent with the results of USP, which, as we show, is more likely to generate correct/high-quality pseudo-demos. Interestingly, a concurrent work (Margatina et al., 2023) also shows that even when golden labeled examples are available, better in-context examples still tend to exhibit low uncertainty and diversity.

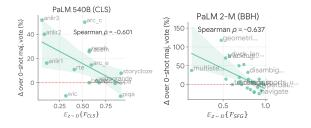


Figure 5: Gain from USP is larger with higher zero-shot uncertainty. Relative gain of Stage 2 over Stage 1 accuracy/EM in PaLM-540B/CLS tasks (left) & PaLM 2-M/BBH tasks (right) against average USP score: $\mathbb{E}_{z\sim\mathcal{D}}[\mathcal{F}_{\mathsf{CLS/SFG}}(z)]$. A higher average USP score denotes lower zero-shot uncertainty. Trend lines and confidence intervals (shades) are shown.

When does USP work better? While USP improves generally, there are cases where USP underperforms standard zero-shot – this seemingly counter-intuitive phenomenon is not unique to USP and is common even for few-shot learning with golden examples from both our results and previous works (Brown et al., 2020; Chowdhery et al., 2022). Nonetheless, understanding when it happens for specific tasks can be crucial for users' decision-making. As shown in Fig. 5, we find the average Stage 1 USP score across D to be a good zero-shot

indicator of the extent of improvement from USP. An intuitive explanation is the average USP score quantifies the general uncertainty the model has about the task (and potentially the task difficulty): with a high average USP score, the model is already confident under zero-shot, and the benefits from ICL are lower (and sometimes may even worsen performance). On the other hand, a low average USP score suggests high model uncertainty and larger potential gains from additional guidance.

6 Conclusion

We propose USP, a versatile, *zero-shot* automatic prompting technique applicable to a wide range of NLU, NLG, and reasoning tasks. We show large improvement over standard zero-shot prompting and other baselines in over 40 tasks with 3 LLMs.

Limitations

We believe that the room for future improvements is ample:

First, the present work specifically targets incontext demonstrations, a sub-component of the overall prompt, and it does not attempt to optimize the other components; a future work would be relaxing this restriction and combining USP with orthogonal techniques (e.g., calibration methods (Zhao et al., 2021; Han et al., 2023; Zhou et al., 2023a) and black-box methods targeting other parts of the overall prompt (Deng et al., 2022; Zhou et al., 2023b)) for improved flexibility.

Second, while our method is general in terms of the tasks, it might be more demanding on the model capabilities: for the USP score to function as intended, we implicitly demand the model to generate well-calibrated outputs in terms of uncertainty, and the ICL formulation also requires strong in-context learning abilities, both of which have been shown to correlate strongly with model sizes (Kadavath et al., 2022; Wei et al., 2022a). Third, the present work only considers tasks with natural language outputs. Given the ever-improving capabilities of LLMs, it would also be interesting to apply the idea in more novel setups, including but not limited to planning (where LLMs act as autonomous, environment-interacting agents) and multi-modal settings beyond pure NLP problems.

Lastly, we note that especially for the generative tasks (SFG and LFG), in many cases USP greatly improves the zero-shot performance but does not always completely close the gap compared to the fewshot baseline using golden examples. There are also cases where USP does not meaningfully improve over zero-shot baselines. While we provide a brief analysis in §5 to investigate when that happens, it would also be helpful to investigate whether there are potential remedies, especially given that, as discussed, such occasional performance deterioration even occurs with few-shot prompting with golden demonstrations. We defer thorough investigations to future work.

References

- Jonathan Berant, Andrew Chou, Roy Frostig, and Percy Liang. 2013. Semantic parsing on Freebase from question-answer pairs. In *Proceedings of the 2013 Conference on Empirical Methods in Natural Language Processing*, pages 1533–1544, Seattle, Washington, USA. Association for Computational Linguistics.
- Tom Brown, Benjamin Mann, Nick Ryder, Melanie Subbiah, Jared D Kaplan, Prafulla Dhariwal, Arvind Neelakantan, Pranav Shyam, Girish Sastry, Amanda Askell, et al. 2020. Language models are few-shot learners. *Advances in neural information processing systems*, 33:1877–1901.
- Sébastien Bubeck, Varun Chandrasekaran, Ronen Eldan, Johannes Gehrke, Eric Horvitz, Ece Kamar, Peter Lee, Yin Tat Lee, Yuanzhi Li, Scott Lundberg, et al. 2023. Sparks of artificial general intelligence: Early experiments with gpt-4. *arXiv preprint arXiv:2303.12712*.
- Aakanksha Chowdhery, Sharan Narang, Jacob Devlin, Maarten Bosma, Gaurav Mishra, Adam Roberts, Paul Barham, Hyung Won Chung, Charles Sutton, Sebastian Gehrmann, et al. 2022. Palm: Scaling language modeling with pathways. *arXiv preprint arXiv:2204.02311*.
- Christopher Clark, Kenton Lee, Ming-Wei Chang, Tom Kwiatkowski, Michael Collins, and Kristina Toutanova. 2019. BoolQ: Exploring the surprising difficulty of natural yes/no questions. In *Proceedings of the 2019 Conference of the North American Chapter of the Association for Computational Linguistics: Human Language Technologies, Volume 1 (Long and Short Papers)*, pages 2924–2936, Minneapolis, Minnesota. Association for Computational Linguistics.
- Peter Clark, Isaac Cowhey, Oren Etzioni, Tushar Khot, Ashish Sabharwal, Carissa Schoenick, and Oyvind Tafjord. 2018. Think you have solved question answering? try arc, the ai2 reasoning challenge. *arXiv* preprint arXiv:1803.05457.
- Mingkai Deng, Jianyu Wang, Cheng-Ping Hsieh, Yihan Wang, Han Guo, Tianmin Shu, Meng Song, Eric Xing, and Zhiting Hu. 2022. RLPrompt: Optimizing discrete text prompts with reinforcement learning.

- In *Proceedings of the 2022 Conference on Empirical Methods in Natural Language Processing*, pages 3369–3391, Abu Dhabi, United Arab Emirates. Association for Computational Linguistics.
- Shizhe Diao, Zhichao Huang, Ruijia Xu, Xuechun Li, Yong Lin, Xiao Zhou, and Tong Zhang. 2022. Blackbox prompt learning for pre-trained language models. *arXiv preprint arXiv:2201.08531*.
- Qingxiu Dong, Lei Li, Damai Dai, Ce Zheng, Zhiyong Wu, Baobao Chang, Xu Sun, Jingjing Xu, and Zhifang Sui. 2022. A survey for in-context learning. arXiv preprint arXiv:2301.00234.
- Google, Rohan Anil, Andrew M. Dai, Orhan Firat, Melvin Johnson, Dmitry Lepikhin, Alexandre Passos, Siamak Shakeri, Emanuel Taropa, Paige Bailey, Zhifeng Chen, Eric Chu, Jonathan H. Clark, Laurent El Shafey, Yanping Huang, Kathy Meier-Hellstern, Gaurav Mishra, Erica Moreira, Mark Omernick, Kevin Robinson, Sebastian Ruder, Yi Tay, Kefan Xiao, Yuanzhong Xu, Yujing Zhang, Gustavo Hernandez Abrego, Junwhan Ahn, Jacob Austin, Paul Barham, Jan Botha, James Bradbury, Siddhartha Brahma, Kevin Brooks, Michele Catasta, Yong Cheng, Colin Cherry, Christopher A. Choquette-Choo, Aakanksha Chowdhery, Clément Crepy, Shachi Dave, Mostafa Dehghani, Sunipa Dev, Jacob Devlin, Mark Díaz, Nan Du, Ethan Dyer, Vlad Feinberg, Fangxiaoyu Feng, Vlad Fienber, Markus Freitag, Xavier Garcia, Sebastian Gehrmann, Lucas Gonzalez, Guy Gur-Ari, Steven Hand, Hadi Hashemi, Le Hou, Joshua Howland, Andrea Hu, Jeffrey Hui, Jeremy Hurwitz, Michael Isard, Abe Ittycheriah, Matthew Jagielski, Wenhao Jia, Kathleen Kenealy, Maxim Krikun, Sneha Kudugunta, Chang Lan, Katherine Lee, Benjamin Lee, Eric Li, Music Li, Wei Li, YaGuang Li, Jian Li, Hyeontaek Lim, Hanzhao Lin, Zhongtao Liu, Frederick Liu, Marcello Maggioni, Aroma Mahendru, Joshua Maynez, Vedant Misra, Maysam Moussalem, Zachary Nado, John Nham, Eric Ni, Andrew Nystrom, Alicia Parrish, Marie Pellat, Martin Polacek, Alex Polozov, Reiner Pope, Siyuan Qiao, Emily Reif, Bryan Richter, Parker Riley, Alex Castro Ros, Aurko Roy, Brennan Saeta, Rajkumar Samuel, Renee Shelby, Ambrose Slone, Daniel Smilkov, David R. So, Daniel Sohn, Simon Tokumine, Dasha Valter, Vijay Vasudevan, Kiran Vodrahalli, Xuezhi Wang, Pidong Wang, Zirui Wang, Tao Wang, John Wieting, Yuhuai Wu, Kelvin Xu, Yunhan Xu, Linting Xue, Pengcheng Yin, Jiahui Yu, Qiao Zhang, Steven Zheng, Ce Zheng, Weikang Zhou, Denny Zhou, Slav Petrov, and Yonghui Wu. 2023. Palm 2 technical report.
- Yves Grandvalet and Yoshua Bengio. 2004. Semisupervised learning by entropy minimization. *Ad*vances in neural information processing systems, 17.
- Zhixiong Han, Yaru Hao, Li Dong, Yutao Sun, and Furu Wei. 2023. Prototypical calibration for few-shot learning of language models. *International Conference on Learning Representations*.

- Or Honovich, Thomas Scialom, Omer Levy, and Timo Schick. 2022. Unnatural instructions: Tuning language models with (almost) no human labor. *arXiv* preprint arXiv:2212.09689.
- Jiaxin Huang, Shixiang Shane Gu, Le Hou, Yuexin Wu, Xuezhi Wang, Hongkun Yu, and Jiawei Han. 2022. Large language models can self-improve. *arXiv* preprint arXiv:2210.11610.
- Mandar Joshi, Eunsol Choi, Daniel Weld, and Luke Zettlemoyer. 2017. TriviaQA: A large scale distantly supervised challenge dataset for reading comprehension. In *Proceedings of the 55th Annual Meeting of the Association for Computational Linguistics (Volume 1: Long Papers)*, pages 1601–1611, Vancouver, Canada. Association for Computational Linguistics.
- Saurav Kadavath, Tom Conerly, Amanda Askell, Tom Henighan, Dawn Drain, Ethan Perez, Nicholas Schiefer, Zac Hatfield Dodds, Nova DasSarma, Eli Tran-Johnson, et al. 2022. Language models (mostly) know what they know. *arXiv preprint arXiv:2207.05221*.
- Takeshi Kojima, Shixiang Shane Gu, Machel Reid, Yutaka Matsuo, and Yusuke Iwasawa. 2022. Large language models are zero-shot reasoners. *arXiv preprint arXiv:2205.11916*.
- Lorenz Kuhn, Yarin Gal, and Sebastian Farquhar. 2023. Semantic uncertainty: Linguistic invariances for uncertainty estimation in natural language generation. *arXiv preprint arXiv:2302.09664*.
- Tom Kwiatkowski, Jennimaria Palomaki, Olivia Redfield, Michael Collins, Ankur Parikh, Chris Alberti, Danielle Epstein, Illia Polosukhin, Jacob Devlin, Kenton Lee, Kristina Toutanova, Llion Jones, Matthew Kelcey, Ming-Wei Chang, Andrew M. Dai, Jakob Uszkoreit, Quoc Le, and Slav Petrov. 2019. Natural questions: A benchmark for question answering research. *Transactions of the Association for Computational Linguistics*, 7:452–466.
- Faisal Ladhak, Esin Durmus, Claire Cardie, and Kathleen McKeown. 2020. WikiLingua: A new benchmark dataset for cross-lingual abstractive summarization. In *Findings of the Association for Computational Linguistics: EMNLP 2020*, pages 4034–4048, Online. Association for Computational Linguistics.
- Guokun Lai, Qizhe Xie, Hanxiao Liu, Yiming Yang, and Eduard Hovy. 2017. RACE: Large-scale ReAding comprehension dataset from examinations. In Proceedings of the 2017 Conference on Empirical Methods in Natural Language Processing, pages 785–794, Copenhagen, Denmark. Association for Computational Linguistics.
- Brian Lester, Rami Al-Rfou, and Noah Constant. 2021. The power of scale for parameter-efficient prompt tuning. In *Proceedings of the 2021 Conference on Empirical Methods in Natural Language Processing*,

- pages 3045–3059, Online and Punta Cana, Dominican Republic. Association for Computational Linguistics.
- Hector Levesque, Ernest Davis, and Leora Morgenstern. 2012. The winograd schema challenge. In *Thirteenth international conference on the principles of knowledge representation and reasoning*.
- Xiang Lisa Li and Percy Liang. 2021. Prefix-tuning: Optimizing continuous prompts for generation. In Proceedings of the 59th Annual Meeting of the Association for Computational Linguistics and the 11th International Joint Conference on Natural Language Processing (Volume 1: Long Papers), pages 4582–4597, Online. Association for Computational Linguistics.
- Jiachang Liu, Dinghan Shen, Yizhe Zhang, Bill Dolan, Lawrence Carin, and Weizhu Chen. 2022. What makes good in-context examples for GPT-3? In Proceedings of Deep Learning Inside Out (DeeLIO 2022): The 3rd Workshop on Knowledge Extraction and Integration for Deep Learning Architectures, pages 100–114, Dublin, Ireland and Online. Association for Computational Linguistics.
- Robert Logan IV, Ivana Balazevic, Eric Wallace, Fabio Petroni, Sameer Singh, and Sebastian Riedel. 2022. Cutting down on prompts and parameters: Simple few-shot learning with language models. In *Findings of the Association for Computational Linguistics: ACL 2022*, pages 2824–2835, Dublin, Ireland. Association for Computational Linguistics.
- Xinxi Lyu, Sewon Min, Iz Beltagy, Luke Zettlemoyer, and Hannaneh Hajishirzi. 2022. Z-icl: Zero-shot incontext learning with pseudo-demonstrations. *arXiv* preprint arXiv:2212.09865.
- Katerina Margatina, Timo Schick, Nikolaos Aletras, and Jane Dwivedi-Yu. 2023. Active learning principles for in-context learning with large language models. *arXiv preprint arXiv:2305.14264*.
- Yu Meng, Yunyi Zhang, Jiaxin Huang, Chenyan Xiong, Heng Ji, Chao Zhang, and Jiawei Han. 2020. Text classification using label names only: A language model self-training approach. In *Proceedings of the 2020 Conference on Empirical Methods in Natural Language Processing (EMNLP)*, pages 9006–9017, Online. Association for Computational Linguistics.
- Sewon Min, Xinxi Lyu, Ari Holtzman, Mikel Artetxe, Mike Lewis, Hannaneh Hajishirzi, and Luke Zettlemoyer. 2022. Rethinking the role of demonstrations: What makes in-context learning work? In *Proceedings of the 2022 Conference on Empirical Methods in Natural Language Processing*, pages 11048–11064, Abu Dhabi, United Arab Emirates. Association for Computational Linguistics.
- Swaroop Mishra, Daniel Khashabi, Chitta Baral, Yejin Choi, and Hannaneh Hajishirzi. 2022. Reframing instructional prompts to GPTk's language. In *Findings of the Association for Computational Linguistics*:

- *ACL* 2022, pages 589–612, Dublin, Ireland. Association for Computational Linguistics.
- Nasrin Mostafazadeh, Michael Roth, Annie Louis, Nathanael Chambers, and James Allen. 2017. Lsdsem 2017 shared task: The story cloze test. In Proceedings of the 2nd Workshop on Linking Models of Lexical, Sentential and Discourse-level Semantics, pages 46–51.
- Shashi Narayan, Shay B. Cohen, and Mirella Lapata. 2018. Don't give me the details, just the summary! topic-aware convolutional neural networks for extreme summarization. In *Proceedings of the 2018 Conference on Empirical Methods in Natural Language Processing*, pages 1797–1807, Brussels, Belgium. Association for Computational Linguistics.
- Jianmo Ni, Gustavo Hernandez Abrego, Noah Constant, Ji Ma, Keith Hall, Daniel Cer, and Yinfei Yang. 2022. Sentence-t5: Scalable sentence encoders from pretrained text-to-text models. In *Findings of the As*sociation for Computational Linguistics: ACL 2022, pages 1864–1874, Dublin, Ireland. Association for Computational Linguistics.
- Yixin Nie, Adina Williams, Emily Dinan, Mohit Bansal, Jason Weston, and Douwe Kiela. 2020. Adversarial NLI: A new benchmark for natural language understanding. In *Proceedings of the 58th Annual Meeting of the Association for Computational Linguistics*, pages 4885–4901, Online. Association for Computational Linguistics.
- Denis Paperno, Germán Kruszewski, Angeliki Lazaridou, Ngoc Quan Pham, Raffaella Bernardi, Sandro Pezzelle, Marco Baroni, Gemma Boleda, and Raquel Fernández. 2016. The LAMBADA dataset: Word prediction requiring a broad discourse context. In *Proceedings of the 54th Annual Meeting of the Association for Computational Linguistics (Volume 1: Long Papers)*, pages 1525–1534, Berlin, Germany. Association for Computational Linguistics.
- Mohammad Taher Pilehvar and Jose Camacho-Collados. 2019. WiC: the word-in-context dataset for evaluating context-sensitive meaning representations. In Proceedings of the 2019 Conference of the North American Chapter of the Association for Computational Linguistics: Human Language Technologies, Volume 1 (Long and Short Papers), pages 1267–1273, Minneapolis, Minnesota. Association for Computational Linguistics.
- Archiki Prasad, Peter Hase, Xiang Zhou, and Mohit Bansal. 2022. Grips: Gradient-free, edit-based instruction search for prompting large language models. *arXiv preprint arXiv:2203.07281*.
- Colin Raffel, Noam Shazeer, Adam Roberts, Katherine Lee, Sharan Narang, Michael Matena, Yanqi Zhou, Wei Li, and Peter J Liu. 2020. Exploring the limits of transfer learning with a unified text-to-text transformer. *The Journal of Machine Learning Research*, 21(1):5485–5551.

- Pranav Rajpurkar, Robin Jia, and Percy Liang. 2018. Know what you don't know: Unanswerable questions for SQuAD. In *Proceedings of the 56th Annual Meeting of the Association for Computational Linguistics (Volume 2: Short Papers)*, pages 784–789, Melbourne, Australia. Association for Computational Linguistics.
- Nils Reimers and Iryna Gurevych. 2019. Sentence-BERT: Sentence embeddings using Siamese BERT-networks. In *Proceedings of the 2019 Conference on Empirical Methods in Natural Language Processing and the 9th International Joint Conference on Natural Language Processing (EMNLP-IJCNLP)*, pages 3982–3992, Hong Kong, China. Association for Computational Linguistics.
- Laria Reynolds and Kyle McDonell. 2021. Prompt programming for large language models: Beyond the few-shot paradigm. In *Extended Abstracts of the 2021 CHI Conference on Human Factors in Computing Systems*, pages 1–7.
- Melissa Roemmele, Cosmin Adrian Bejan, and Andrew S Gordon. 2011. Choice of plausible alternatives: An evaluation of commonsense causal reasoning. In *AAAI spring symposium: logical formalizations of commonsense reasoning*, pages 90–95.
- Ohad Rubin, Jonathan Herzig, and Jonathan Berant. 2022. Learning to retrieve prompts for in-context learning. In *Proceedings of the 2022 Conference of the North American Chapter of the Association for Computational Linguistics: Human Language Technologies*, pages 2655–2671, Seattle, United States. Association for Computational Linguistics.
- Keisuke Sakaguchi, Ronan Le Bras, Chandra Bhagavatula, and Yejin Choi. 2021. Winogrande: An adversarial winograd schema challenge at scale. *Communications of the ACM*, 64(9):99–106.
- Victor Sanh, Albert Webson, Colin Raffel, Stephen H. Bach, Lintang Sutawika, Zaid Alyafeai, Antoine Chaffin, Arnaud Stiegler, Teven Le Scao, Arun Raja, Manan Dey, M Saiful Bari, Canwen Xu, Urmish Thakker, Shanya Sharma Sharma, Eliza Szczechla, Taewoon Kim, Gunjan Chhablani, Nihal Nayak, Debajyoti Datta, Jonathan Chang, Mike Tian-Jian Jiang, Han Wang, Matteo Manica, Sheng Shen, Zheng Xin Yong, Harshit Pandey, Rachel Bawden, Thomas Wang, Trishala Neeraj, Jos Rozen, Abheesht Sharma, Andrea Santilli, Thibault Fevry, Jason Alan Fries, Ryan Teehan, Stella Biderman, Leo Gao, Tali Bers, Thomas Wolf, and Alexander M. Rush. 2021. Multitask prompted training enables zero-shot task generalization.
- Timo Schick and Hinrich Schütze. 2021. Generating datasets with pretrained language models. *arXiv* preprint arXiv:2104.07540.
- Thibault Sellam, Dipanjan Das, and Ankur Parikh. 2020. BLEURT: Learning robust metrics for text generation. In *Proceedings of the 58th Annual Meeting of*

- the Association for Computational Linguistics, pages 7881–7892, Online. Association for Computational Linguistics.
- Tianxiao Shen, Myle Ott, Michael Auli, and Marc'Aurelio Ranzato. 2019. Mixture models for diverse machine translation: Tricks of the trade. In *International conference on machine learning*, pages 5719–5728. PMLR.
- Taylor Shin, Yasaman Razeghi, Robert L. Logan IV, Eric Wallace, and Sameer Singh. 2020. AutoPrompt: Eliciting Knowledge from Language Models with Automatically Generated Prompts. In *Proceedings of the 2020 Conference on Empirical Methods in Natural Language Processing (EMNLP)*, pages 4222–4235, Online. Association for Computational Linguistics.
- Mirac Suzgun, Nathan Scales, Nathanael Schärli, Sebastian Gehrmann, Yi Tay, Hyung Won Chung, Aakanksha Chowdhery, Quoc V Le, Ed H Chi, Denny Zhou, et al. 2022. Challenging big-bench tasks and whether chain-of-thought can solve them. *arXiv* preprint arXiv:2210.09261.
- Yi Tay, Mostafa Dehghani, Vinh Q Tran, Xavier Garcia, Jason Wei, Xuezhi Wang, Hyung Won Chung, Dara Bahri, Tal Schuster, Steven Zheng, et al. 2022. Ul2: Unifying language learning paradigms. In *The Eleventh International Conference on Learning Representations*.
- John W Tukey et al. 1977. *Exploratory data analysis*, volume 2. Reading, MA.
- Ashish Vaswani, Noam Shazeer, Niki Parmar, Jakob Uszkoreit, Llion Jones, Aidan N Gomez, Łukasz Kaiser, and Illia Polosukhin. 2017. Attention is all you need. *Advances in neural information processing systems*, 30.
- Xingchen Wan, Ruoxi Sun, Hanjun Dai, Sercan O Arik, and Tomas Pfister. 2023. Better zero-shot reasoning with self-adaptive prompting. In *Findings of the Association for Computational Linguistics: ACL 2023*, Toronto, Canada. Association for Computational Linguistics.
- Alex Wang, Yada Pruksachatkun, Nikita Nangia, Amanpreet Singh, Julian Michael, Felix Hill, Omer Levy, and Samuel Bowman. 2019. Superglue: A stickier benchmark for general-purpose language understanding systems. *Advances in neural information processing systems*, 32.
- Alex Wang, Amanpreet Singh, Julian Michael, Felix Hill, Omer Levy, and Samuel Bowman. 2018. GLUE: A multi-task benchmark and analysis platform for natural language understanding. In *Proceedings of the 2018 EMNLP Workshop BlackboxNLP: Analyzing and Interpreting Neural Networks for NLP*, pages 353–355, Brussels, Belgium. Association for Computational Linguistics.

- Xuezhi Wang, Jason Wei, Dale Schuurmans, Quoc Le, Ed Chi, and Denny Zhou. 2022. Self-consistency improves chain of thought reasoning in language models. *arXiv preprint arXiv:2203.11171*.
- Jason Wei, Maarten Bosma, Vincent Zhao, Kelvin Guu, Adams Wei Yu, Brian Lester, Nan Du, Andrew M Dai, and Quoc V Le. 2021. Finetuned language models are zero-shot learners. In *International Confer*ence on Learning Representations.
- Jason Wei, Yi Tay, Rishi Bommasani, Colin Raffel, Barret Zoph, Sebastian Borgeaud, Dani Yogatama, Maarten Bosma, Denny Zhou, Donald Metzler, et al. 2022a. Emergent abilities of large language models. arXiv preprint arXiv:2206.07682.
- Jason Wei, Xuezhi Wang, Dale Schuurmans, Maarten Bosma, Ed Chi, Quoc Le, and Denny Zhou. 2022b. Chain of thought prompting elicits reasoning in large language models. *arXiv preprint arXiv:2201.11903*.
- Jerry Wei, Jason Wei, Yi Tay, Dustin Tran, Albert Webson, Yifeng Lu, Xinyun Chen, Hanxiao Liu, Da Huang, Denny Zhou, et al. 2023. Larger language models do in-context learning differently. arXiv preprint arXiv:2303.03846.
- Yuxin Wen, Neel Jain, John Kirchenbauer, Micah Goldblum, Jonas Geiping, and Tom Goldstein. 2023. Hard prompts made easy: Gradient-based discrete optimization for prompt tuning and discovery. *arXiv* preprint arXiv:2302.03668.
- Yongqin Xian, Bernt Schiele, and Zeynep Akata. 2017. Zero-shot learning-the good, the bad and the ugly. In *Proceedings of the IEEE conference on computer vision and pattern recognition*, pages 4582–4591.
- Eric Zelikman, Jesse Mu, Noah D Goodman, and Yuhuai Tony Wu. 2022. Star: Self-taught reasoner bootstrapping reasoning with reasoning.
- Tianjun Zhang, Xuezhi Wang, Denny Zhou, Dale Schuurmans, and Joseph E Gonzalez. 2023. Tempera:
 Test-time prompt editing via reinforcement learning.
 In The Eleventh International Conference on Learning Representations.
- Zhuosheng Zhang, Aston Zhang, Mu Li, and Alex Smola. 2022. Automatic chain of thought prompting in large language models. *arXiv preprint arXiv:2210.03493*.
- Xuandong Zhao, Siqi Ouyang, Zhiguo Yu, Ming Wu, and Lei Li. 2022. Pre-trained language models can be fully zero-shot learners. *arXiv preprint arXiv*:2212.06950.
- Zihao Zhao, Eric Wallace, Shi Feng, Dan Klein, and Sameer Singh. 2021. Calibrate before use: Improving few-shot performance of language models. In *International Conference on Machine Learning*, pages 12697–12706. PMLR.

Han Zhou, Xingchen Wan, Lev Proleev, Diana Mincu, Jilin Chen, Katherine Heller, and Subhrajit Roy. 2023a. Batch calibration: Rethinking calibration for in-context learning and prompt engineering. *arXiv* preprint arXiv:2309.17249.

Han Zhou, Xingchen Wan, Ivan Vulić, and Anna Korhonen. 2023b. Survival of the most influential prompts: Efficient black-box prompt search via clustering and pruning. *arXiv preprint arXiv:2310.12774*.

Yongchao Zhou, Andrei Ioan Muresanu, Ziwen Han, Keiran Paster, Silviu Pitis, Harris Chan, and Jimmy Ba. 2022. Large language models are human-level prompt engineers. *arXiv preprint arXiv:2211.01910*.

A Additional Related Works

In this section, we discuss additional prior works that are related to USP in various aspects.

Bootstrapping LLM knowledge. The promising abilities of LLMs have led to efforts to improve them with their own outputs: Meng et al. (2020) use class names only and self-training to improve text classification; Zelikman et al. (2022) bootstrap reasoning from LLMs, from a few labeled data; Huang et al. (2022) use self-consistency to generate a large number of reasoning traces and fine-tune on them; Zhou et al. (2022) use LLMs themselves to automatically program prompts; Wang et al. (2022); Honovich et al. (2022) use LLMs to generate large instruction datasets for downstream tasks. Collectively, while conceptually related to our work, these previous works deal with a fundamentally different problem, require a more computationally intensive learning procedure (e.g., fine-tuning), or are not fully zero-shot.

Prompt automation & ICL. Numerous methods have been proposed to automate prompt design - USP also endeavors to achieve so by focusing on ICL, a specific component of the prompt. Soft prompting methods optimize the embedding space of the LLMs (Li and Liang, 2021; Lester et al., 2021, inter alia) but require gradient access & propagation through massive LLMs and a considerable amount of training data. Recently, various hard prompting methods, which search for actual discrete tokens using discrete optimization (Shin et al., 2020; Prasad et al., 2022; Wen et al., 2023), reinforcement learning (Deng et al., 2022; Zhang et al., 2023) and gradient estimation (Diao et al., 2022) have been proposed. While the discrete prompts are more interpretable and (in some cases) compatible with black-box, inference-only LLMs, to our knowledge, none works in the zero-shot setup and tasks beyond CLS problems (with our definition in §3.3) are scarcely investigated. Furthermore, unlike USP, these methods also often require hundreds if not thousands of LLM queries before converging to good prompts. As for ICL, most methods focus on retrieving the best in-context examples from a pool of golden examples instead of zero-shot (Rubin et al., 2022; Liu et al., 2022); an exception is AutoCoT which we discuss in §4. Additionally, several other prompting approaches like NPPrompt (Zhao et al., 2022) & Null Prompt (Logan IV et al., 2022) are also proposed, but these

methods again only work for CLS tasks and are orthogonal to USP since they target other aspects of prompting other than the in-context examples.

B Datasets and Models

B.1 Datasets

In this section, we outline the details of the datasets used in this paper.

On PaLM-62B and PaLM-540B, we consider the following datasets. For the CLS tasks, we include commonsense reasoning: boolq (Clark et al., 2019), copa (Roemmele et al., 2011), winogrande (Sakaguchi et al., 2021), ARC easy and challenge (arc_e, arc_c) (Clark et al., 2018), wsc (Levesque et al., 2012); reading comprehension: raceh, racem (Lai et al., 2017); cloze completion: storycloze (Mostafazadeh et al., 2017), natural language inference (NLI): anli-r{1,2,3} (Nie et al., 2020), rte (Wang et al., 2018, 2019), wic (Pilehvar and Camacho-Collados, 2019). For the SFG tasks, we include open-domain QA: web_questions (Berant et al., 2013), natural_questions (Kwiatkowski et al., 2019) and triviaqa_wiki (Joshi et al., 2017); reading comprehension QA: squad (Rajpurkar et al., 2018); word prediction: lambada (Paperno et al., 2016). For the LFG tasks, we include two summarization tasks: xsum (Narayan et al., 2018) and wikilingua (en - English only) (Ladhak et al., 2020). Other details of the datasets used in this study are in Table

On PaLM 2 models, we use the BIG-Bench Hard dataset consisting of 23 sub-tasks (data available at https://github.com/suzgunmirac/BIG-Bench-Hard/). The tasks, in alphabetical order, are (the results presented in Fig. 3 and Fig. 9 in App. D are also in the following order):

- 1. Boolean Expressions
- 2. Causal Judgment
- 3. Date Understanding
- 4. Disambiguation QA
- 5. Dyck Languages
- 6. Formal Fallacies Syllogisms Negation
- 7. Geometric Shapes
- 8. Hyperbaton (Adjective Ordering)
- 9. Logical Deduction
- 10. Movie Recommendation
- 11. Multi-Step Arithmetic
- 12. Navigate
- 13. Object Counting
- 14. Penguins in a Table

- 15. Reasoning about Colored Objects
- 16. Ruin Names
- 17. Salient Translation Error Detection
- 18. Snarks
- 19. Sports Understanding
- 20. Temporal Sequences
- 21. Tracking Shuffled Objects
- 22. Web of Lies
- 23. Word Sorting

The details of these tasks can be accessed at https://github.com/suzgunmirac/BIG-Bench-Hard/tree/main/bbh. All tasks are converted to SFG format, and the test set of each task consists of 250 test queries. The readers are referred to Suzgun et al. (2022) and the aforementioned GitHub repository for details.

Licensing We outline the license of use of the following datasets:

- 1. Apache License 2.0: winogrande (https://github.com/allenai/winogrande/blob/master/LICENSE), natural_questions (https://github.com/google-research-datasets/natural-questions/blob/master/LICENSE), triviaqa (https://github.com/mandarjoshi90/triviaqa/blob/master/LICENSE),
- Academic Free License ("AFL"): piqa (https://yonatanbisk.com/piqa/), BIG Bench datasets (https://github.com/google/BIG-bench/blob/main/LICENSE).
- 3. MIT: wic, wsc (https://github.
 com/thoughtbot/superglue/blob/
 main/LICENSE), xsum (https:
 //github.com/EdinburghNLP/XSum/
 blob/master/LICENSE), BIG-Bench Hard
 (https://github.com/suzgunmirac/
 BIG-Bench-Hard/blob/main/LICENSE)
- 4. CCO: wikilingua (https://github.com/
 esdurmus/Wikilingua/blob/master/
 LICENSE)
- 5. CC-BY 4.0: storycloze (https://github.com/UKPLab/lsdsem2017-story-cloze/blob/master/LICENSE.txt), rte (https://huggingface.co/datasets/glue), web_questions (https://github.com/brmson/dataset-factoid-webquestions),

Dataset	Task type	Objective	Test set size	#classes	$ \mathcal{D} / \mathcal{T} $
	(§3.3)		$ \mathcal{T} $	$ \mathcal{C} $	(%)
winogrande	CLS	commonsense reasoning	1267	2	5.05
piqa	CLS	commonsense reasoning	1838	2	3.48
storycloze	CLS	commonsense reasoning	1871	2	3.42
anlir1	CLS	NLI	1000	3	6.40
anlir2	CLS	NLI	1000	3	6.40
anlir3	CLS	NLI	1200	3	4.53
boolq	CLS	commonsense reasoning	3270	2	1.96
copa	CLS	commonsense reasoning	100	2	64.0
rte	CLS	NLI	277	2	23.1
wic	CLS	context comprehension	638	2	10.0
wsc	CLS	commonsense reasoning	285	2	22.5
arc_e	CLS	commonsense reasoning	2365	4	2.71
arc_c	CLS	commonsense reasoning	1165	4	5.49
raceh	CLS	reading comprehension MCQ	3498	4	1.83
racem	CLS	reading comprehension MCQ	1436	4	4.46
lambada	SFG	word completion cloze	5153	n/a	1.24
web_questions	SFG	open-domain QA	2032	n/a	3.15
natural_questions	SFG	open-domain QA	3610	n/a	1.77
triviaqa_wiki	SFG	open-domain QA	7993	n/a	0.80
squad	SFG	reading comprehension QA	11873	n/a	0.54
xsum	LFG	summarization	1166	n/a	5.49
wikilingua	LFG	summarization	1500^{1}	n/a	4.27

MCQ: multiple choice question. NLI: natural language inference.

Table 5: Details of the datasets used in this work for the PaLM models. Note that *test set* here refers to the split of the dataset on which results of this paper are reported – in some datasets, the test labels are not publicly available, and we instead report performance on the dev/validation set. The final column $(|\mathcal{D}|/|\mathcal{T}|)$ denotes the percentage of the test set that is used as the unlabelled dataset \mathcal{D} for pseudo-demo generation of USP, AutoCoT and Random demos.

- CC-BY-SA 3.0: boolq (https://github. com/google-research-datasets/ boolean-questions,
- 7. CC-BY-SA 4.0: arc_{c,e} (https: //allenai.org/data/arc), lambada https://zenodo.org/record/2630551# .YFJVaWT7S_w, squad (https://rajpurkar.github.io/SQuAD-explorer/),
- 8. CC-BY-NC 4.0: anli-r{1,2,3} (https: //github.com/facebookresearch/anli/ blob/main/LICENSE)
- BSD-2: copa (https://people.ict.usc. edu/~gordon/copa.html),
- 10. Unspecified, but allowed "non-commercial
 research purpose" uses: race_{m,h} (https:
 //www.cs.cmu.edu/~glai1/data/race/)

B.2 Models

We conduct experiments on two PaLM model variants – one with 540 billion parameters (PaLM-540B) and one with 62 billion parameters (PaLM-62B). PaLM is a transformer-based LLM "pretrained on a high-quality corpus of 780 billion tokens that comprise various natural language tasks and use cases. This dataset includes filtered webpages, books, Wikipedia articles, news articles, source code obtained from open source repositories on GitHub, and social media conversations" (Chowdhery et al., 2022). For the pretraining procedure, PaLM was trained over two TPU v4 Pods with 3072 TPU v4 chips (Chowdhery et al., 2022). In all experiments, we use the quantized PaLM checkpoints (in int8 precision) for inference only without further pretraining or finetuning.

We also experiment on PaLM 2-M, a variant of the PaLM 2 models (Google et al., 2023). PaLM 2,

¹Used a random subset of 1500 articles in the validation set.

a Transformer-based model trained on UL2-like objectives (Tay et al., 2022), is the successor of PaLM that features stronger multilingual and reasoning abilities.

C Implementation Details

C.1 Prompt Templates

We largely adopt the prompt format used in GPT-3 (Brown et al., 2020) where possible, and we show the detailed prompt templates in Tables 9, 10 and 11. BBH tasks are formulated as SFG tasks, but they use the CoT prompting templates.

BBH tasks. For experiments using few-shot prompting templates (including few-shot, USP, AutoCoT, and Random demo when the pseudo-demos are acquired), we use following the prompt format to obtain *both* the rationales and the final answers in one prompting step.

// Demos or pseudo-demos

Q: [QUERY].

A: Let's think step by step. [RATIONALE].

So the answer is [ANS].

. . .

// Test query

Q: [QUERY].

A: Let's think step by step.

For zero-shot experiments (including standard zero-shot, USP, AutoCoT, and Random demo in the stage of acquiring pseudo-demos, we use the following prompt format proposed in Kojima et al. (2022) to obtain the rationales and answers in two separate steps:

Q: [QUERY].

A: Let's think step by step.

After the rationales are obtained, the LLM is prompted again to obtain the final answer.

Q: [QUERY].

A: Let's think step by step. [RATIONALE].

So the answer is

Non-BBH Tasks. It is worth noting that some datasets (raceh, racem and squad) are not zero-shot in their strictest sense even when no demonstration is provided – we follow the GPT-3 prompt format (Fig. G.1, G.3 and G.28 respectively for raceh, racem and squad in Brown et al. (2020)). In these datasets, each test query consists of a context article and several reading comprehension questions in relation to that article, and even in the

absence of demonstrations (in the form of one or more other articles and answered questions associated with those articles), some questions (other than the test question itself) and their solutions to the same article are included nevertheless. Therefore, even in the zero-shot setup, the LLM is shown with some demonstration while being "zero-shot" in the sense that the context article itself is novel. Similarly, "K pseudo-demos" in these datasets refer to K (pseudo)-demonstrations, each of which consists of a single article and their associated questions (which can be multiple) – in this sense, (1) there are typically more than K solved questions prepended to the test queries and (2) even for the model-generated demos, there may be parts of the pseudo-demos that are guaranteed to be correct simply due to the prompting format. Another complication of such a prompt format for methods using pseudo-demos (AutoCoT, Random demo, USP) is that since the responses to a subset of test queries are used as demonstrations themselves, it is possible that a small number of solutions to some questions are revealed to the LLMs in the form of solved questions in some demonstrations. However, given that only 5 pseudo-demonstrations are used per question, the impact is insignificant as the test sets of each of these datasets contain thousands to tens of thousands of queries (detailed in Table 5). Furthermore, no method is given more unfair advantage over another one, as all methods, including USP and key baselines we compare against, are subject to the same complication, and thus we report results to these datasets nevertheless but mark the impacted results in Tables 2 and 3 with a special note.

C.2 Additional Experimental Details

USP. USP uses an auxiliary language model for computing the similarity term in Eq. (3). We use Sentence-T5-large (Ni et al., 2022) for all our experiments. We use a maximum decoding step of 128 tokens for all experiments. For summarization tasks, we apply an additional filtering rule to retain answers whose number of words is between 5 and 90 (to prune out overly short and overly long summaries, which are obviously sub-optimal). For all tasks, we use the following stop tokens as marks for truncation (words after any stop tokens, including the stop tokens themselves, are truncated): "Q:, A:, \n\n" and other special tokens used in PaLM to signal the end of the response. Additionally,

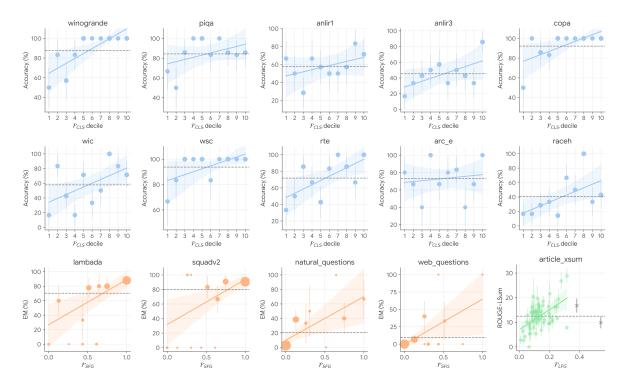


Figure 6: Complementary to Fig. 4, we show the same plot (USP scores vs. ground-truth performance metrics) in additional tasks with PaLM-540B. Refer to Fig. 4 for further explanations.

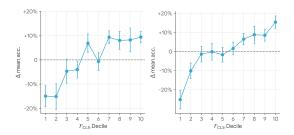


Figure 7: Comparison between the USP score against accuracy averaged across all CLS tasks considered in this paper for PaLM-62B (left) and PaLM-540B (right). Markers and error bars denote mean \pm SEM. It is evident that on expectation, queries with higher USP score tend to be better performing compared to the average model performance (marked by the gray dashed line).

we also apply several additional post-processing steps for the generative tasks, in USP and all other baseline methods:

- 1. lambada: retain the first output word.
- 2. squad: remove punctuation marks, remove article words (a, an, the), and retain the portion of the outputs before any newline (\n).
- 3. web_questions & natural_questions: replace all punctuation marks with a white space, remove article words (a, an, the) and retain the portion of the outputs before any newline (\n)

4. LFG (summarization): since we used the prefix "Article: " at the start of each article to be summarized, we also add "Article: " to the list of stop tokens in addition to the general ones described above.

Baselines. We use the same filtering rule for the baseline methods as USP. As discussed, Random demo baseline uses an identical procedure to USP, with the sole exception that it does not rely on the scoring functions in 3.3 to select the set of pseudo-demos but rather, for each test query $\mathcal{T} = \{x^{(i)}\}_{i=1}^N$, it samples K pseudo-demos randomly from all Stage 1 responses (note that for CLS tasks, it will also follow the procedures described in §3.3 to ensure fair allocation of pseudo-demos across classes). For AutoCoT, we adapt from the official implementation available at https:// github.com/amazon-science/auto-cot with a few key modifications: (i) following COSP, we also replace the SentenceBERT (Reimers and Gurevych, 2019) with SentenceT5, a more powerful sentencelevel Transformer, for fair comparison against USP; (ii) given that AutoCoT is originally designed for chain-of-thought (CoT) tasks only, we also make necessary modifications such that it is compatible with the general setup. The changes are, in fact, minimal – we only replace the original filtering

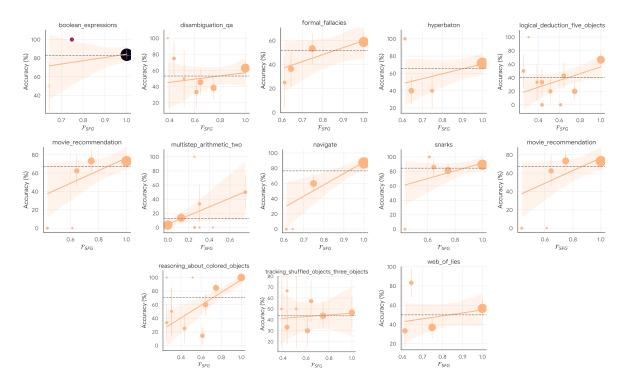


Figure 8: Complementary to Fig. 4, we show the same plot (USP scores vs. ground-truth performance metrics) in additional tasks (BBH tasks with PaLM 2). Refer to Fig. 4 for further explanations.

rules in CoT with the ones we described above for USP. For the few-shot baseline, we closely follow existing works (Brown et al., 2020; Chowdhery et al., 2022) to sample K demonstrations from the training split of each dataset considered, which are prepended to the test queries; we perform sampling for each test query, and thus the choice and order of the demonstrations, in general, differ from one query to another. We use the identical postprocessing rules as USP mentioned in the previous paragraph for the baselines.

D Additional Experiments

D.1 PaLM-62B Results

In this section, we show the PaLM-62B results in Tables 6, 7 and 8.

D.2 Few-shot USP

In this section, we show the results of applying USP in the few-shot setup. We conduct experiments on the BBH datasets with the PaLM 2-M model, as in the main text. Instead of using zero labeled samples (0-shot in Table 3) or 3 labeled samples (3-shot, or few-shot in Fig. 3), we use 1 labeled sample per query, and use USP to generate 2 further pseudo-demos (we name this variant **USPfs** where *fs* stands for "few-shot") – this is to emulate the setup where scarce labeled data are available and

Setting		Few-shot			
Method	0-shot	Auto-	Random	USP	
Method	U-SHOU	CoT	demo	(Ours)	
winogrande	76.95	80.19	80.19	80.98	77.35
piqa	79.87	80.58	80.85	80.74	81.07
storycloze	80.28	82.84	82.68	85.03	84.23
anlir1	37.20	36.80	40.70	41.90	39.30
anlir2	38.10	38.10	39.20	37.00	38.20
anlir3	37.17	39.58	42.58	45.75	40.17
boolq	84.86	82.84	85.44	85.90	83.82
copa	94.00	92.00	93.00	92.00	91.00
rte	67.87	79.42	76.53	76.53	76.53
wic	49.53	55.33	49.53	49.53	58.13
wsc	86.67	87.02	87.02	89.82	83.51
arc_e	76.58	81.61	79.62	82.49	80.72
arc_c	48.24	51.07	49.61	46.95	51.16
raceh*	44.77	46.51	44.65	45.60	45.54
racem*	60.65	64.42	63.44	64.48	63.30
Average ↑	64.18	66.55	66.34	66.98	66.31
Gain over 0-shot (%)	0.00	3.70	3.36	4.36	3.31
Average rank↓	4.07	2.73	2.60	2.20	2.87

Table 6: **Accuracy** on **CLS tasks** (Table 1) with PaLM-62B. *See notes in App. C.1.

it is desirable to use USP to augment the set of golden demonstrations.

We show the results in Fig. 9: we find that while using 3 golden examples is still the best, USPfs outperforms both standard 1-shot and USP without using any labeled example, and it also closes roughly half of the gap between 1-shot and 3-shot – this suggests that USP routine continues to be effective in few-shot setup, and thus can also be suitable for the setups less strict than zero-shot, but where obtaining many human-labeled demonstrations is still expensive or otherwise challenging.

Model	Setting		Zero	-shot		Few-shot
	Method	0-shot	Auto- CoT	Random demo	USP (Ours)	5-shot
PaLM	lambada ^a	75.61 / -	73.74 / -	73.57 / -	74.38 / -	74.17 / -
62B	web_questions	12.30 / 25.98	18.21 / 36.33	17.96 / 33.65	20.37 / 36.62	27.76 / 42.90
	natural_questions	18.45 / 27.29	21.60 / 30.80	20.39 / 29.90	23.85 / 33.69	27.59 / 37.39
	triviaqa_wiki	67.71 / 72.85	69.49 / 74.17	70.43 / 74.84	69.84 / 74.14	62.11 / 67.29
	squad*	69.59 / 75.34	85.11 / 89.14	80.30 / 84.88	83.63 / 87.88	79.85 / 83.96
	Average ↑	48.73 / 55.41b	53.63 / 60.84 ^b	52.53 / 59.37 ^b	54.41 / 61.34 ^b	54.30 / 61.14 ^b
	Gain over 0-shot (%)	0.00 / 0.00 ^b	10.05 / 9.79 ^b	7.79 / 7.13 ^b	$11.66 / 10.70^b$	11.42 / 10.34 ^b
	Average rank \downarrow^c	4.00	2.80	3.40	2.00	2.80

Table 7: **Exact Match (EM) / F1** on **SFG tasks** with PaLM-62B ^aOnly EM shown as lambada expects a single correct answer. ^bUsed lambada EM for the average F1 score. ^cRanked in terms of EM. *See notes in App. C.1. Refer to Table 2 for further explanations.

Model	Setting		Zero-shot			
	Method	0-shot	Auto-	Random	USP	1-shot
	Wethod	o shot	CoT	demo	(Ours)	1 SHOT
PaLM	xsum	17.7 / 14.1 / 0.183	19.8 / 15.5 / 0.338	19.1 / 15.3 / 0.317	21.9 / 17.1 / 0.347	24.3 / 19.1 / 0.337
62B	wikilingua (en)	20.1 / 16.3 / 0.416	10.6 / 9.0 / 0.333	18.3 / 14.6 / 0.396	28.6 / 23.3 / 0.486	27.5 / 22.0 / 0.488
	Average ↑	18.9 / 15.2 / 0.299	15.2 / 12.3 / 0.336	18.7 / 14.9 / 0.357	25.3 / 20.2 / 0.417	25.9 / 20.5 / 0.413
	Gain over 0-shot (%)	0.0/0.0/0.0	-19.5 / -19.1 / 12.0	-1.0/-1.5/19.1	34.0 / 33.0 / 39.1	37.4 / 35.3 / 37.7

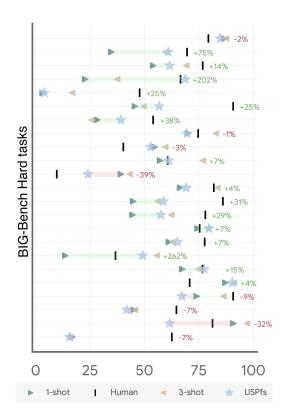
Table 8: **ROUGE-1 / ROUGE-Lsum / BLEURT (Sellam et al., 2020) scores** on **LFG tasks** with PaLM-62B. Refer to Table 2 for further explanations.

D.3 Additional Comparison Between USP Scores and Ground-truth Quality

Complementary to Fig. 4 in §5, we show plots of the same relation for other tasks considered in PaLM-540B in Fig. 6, and the aggregated results (across CLS tasks) in Fig. 7; we also show the comparisons on selected BBH tasks with PaLM 2-M in Fig. 8 These give further evidence that USP heuristic described in §3.3 selects higher quality demonstrations in comparison to the average model performance.

D.4 Examples of Selected Pseudo-demos

We show some examples of the pseudo-demos generated by USP on a variety of representative tasks in Table 12.



Setting	Zero-shot		Few-shot	;
Method	USP (Ours)	1-shot	USPfs (Ours)	3-shot
Average ↑	54.18	51.20	55.80	60.36
Gain over 1-shot (%)	5.82	0.00	9.00	17.89
Average $rank \downarrow$	2.61	3.06	2.44	1.89

Figure 9: Few-shot **accuracy** on BIG-Bench Hard tasks with PaLM 2-M (each line represents a task – refer to App. B for full details). The gain/loss of USP over standard **1-shot** is shown in percentages. USPfs generates 2 pseudo-demos on top of the 1 provided golden demo. Standard zero-shot USP and 3-shot results are reproduced from Fig. 3.

Dataset	Prompt template
winogrande	The woman avoided the hole but easily stepped over the pit over the {hole / pit},
piqa	because the hole was very shallow Q: To pour hot fudge over ice cream before serving,\nA: { pour the hot fudge
piqa	over ice cream that has just been pulled from the freezer and scooped out of it's
	container with an ice cream scoop into a bowl / pour the hot fudge over ice cream
	that has been pulled out of the freezer and softened for fifteen minutes, then
	scooped out of it's container with an ice cream scoop into a bowl. }
storycloze	Neil wanted to see ancient temples and ruins. He decided Asia was a great place
	to start. He flew to Cambodia and went sightseeing. He saw so many old temples in
	the jungles there. {Neil was bored of the trip and went home. / Neil was happy he
anlir{1,2,3}	made the trip.} Lofar is a Telugu film directed by Puri Jagannadh. It features Varun Tej and Disha
ann (1,2,3)	Patani in the lead roles while Revathi and Posani Krishna Murali appear in crucial
	supporting roles. The film was officially launched on 8 July 2015 in Hyderabad.
	Earlier makers revealed the first look posters and trailer of the movie which
	received good response in the social media.\nquestion: Varun Tej had billing over
	Disha Patani in Lofar. Is it true, false, or neither?\nanswer: {true / false /
	neither}
boolq	Evil Queen (Disney) - This version of the fairy tale character has been very well
	received by film critics and the public, and is considered one of Disney's most iconic and menacing villains. Besides in the film, the Evil Queen has made numerous
	appearances in Disney attractions and productions, including not only these directly
	related to the tale of Snow White, such as Fantasmic!, The Kingdom Keepers and
	Kingdom Hearts Birth by Sleep, sometimes appearing in them alongside Maleficent
	from Sleeping Beauty. The film's version of the Queen has also become a popular
	archetype that influenced a number of artists and non-Disney works.\nquestion: are
	maleficent and the evil queen the same\nanswer: {yes / no}
copa	The tree branch landed in the river {so the branch moved downstream. / the river's
rte	<pre>current became stronger.} Tropical Storm Irene on August 11, 2005 at 16:15 UTC. Tropical Storm Irene</pre>
TIC .	will increase in strength over the next several days, possibly developing into
	a hurricane that will hit the east coast of the United States, said the
	National Hurricane Center of Miami, Florida in a report today. Irene was
	located approximately 975 kilometers south-southeast of Bermuda at 16:00 UTC today.
	Forecasters say that the storm is now moving in a west- northwest direction with
	top sustained winds of 40 miles per hour.\nquestion: A storm called Irene is going
	to approach the east coast of the US. Is it true or false?\nanswer: {true / false}
wic	Had unusual longevity in the company.\nHer longevity as a star.\nquestion: is the
	word 'longevity' used in the same way in the two sentences above?\nanswer: {Yes /
	No}
wsc	{The city councilmen refused the demonstrators a permit because The demonstrators /
	The city councilmen refused the demonstrators a permit because The city councilmen}
ore (ca)	feared violence. Q: Which tool should be used to measure the stem length of a plant?\nA: {a balance}
arc_{c,e}	/ a metric ruler / a graduated cylinder / a thermometer}
race{h,m}	'Article: October is getting closer and it also means that the year of 2014 is
(, ,	coming to an end. "Hooray! It's a holiday!" While you are thinking of putting
	textbooks aside and playing video games, let's take a look at what children in
	other continents usually do during their holidays. Children in America don't have
	much homework to do. They keep themselves busy by playing camp games. A parent says,
	"My daughter Shirley usually attends different camps. We don't ask her to spend
	plenty of time on maths problems or spelling tests." Children in Australia take
	partin activities on over twenty different themes . They learn painting, dancing, singing, history, culture and so on. Parents can _ their kids to enjoy the learning
	process and to build a closer relationship with them. These are what African kids
	do: build a boat, have a camel race, make a drum and make a rag football. Don't
	you think it is interesting that kids in other places have no idea how to make a
	drum, but kids in Africa do? Plan your holiday well and try what you want to try.
	Make a good plan and you will have a lot of fun. Q: Where does Shirley come from?
	A: {America, China, Brazil, Australia}

Table 9: Prompt templates (with examples) of the CLS datasets used. Note that the anlir{1,2,3}, race{m,h}, arc_c,e} datasets are grouped together due to similar prompt format. The LLM is asked to output the log-likelihood using each of the options marked in blue as a possible text completion, and the option with the highest predicted probability is selected as the final prediction. Note that the race_{h,m} datasets are not strictly zero-shot as the prompt already contains several answered questions to the context passage leading up to the text query – see App. C.1 for detailed explanations.

Dataset	Prompt template
lambada	Yes, I am absolutely sure you did, Cook. I can see the empty egg boxes like you said, thirteen of them."\nCaptain Porter was used to getting to the bottom of
	these sorts of incidents, especially when it involved some of his boys.\n"Has anyone else been in the kitchen. Cook
web_questions	Q: who were jesus siblings?\nA:{Jude the Apostle / James the Just / Simon (brother of Jesus) / Joses}
natural_questions	Q: how long is the bridge between new brunswick and prince edward island\nA: 2.9-kilometre
triviaqa_wiki	Q: How many medals did the United States win at the 2010 Winter Olympics?\nA:{37 / thirty seven}
squad	Title: Southern_California\n\nBackground: The San Bernardino-Riverside area maintains the business districts of Downtown San Bernardino, Hospitality Business/Financial Centre, University Town which are in San Bernardino and Downtown Riverside.\n\nQ: The Sand Bernardino - Riverside area maintains what kind of district?\n\nA: business\n\nQ: Other than San Bernardino, what is the name of the other city that maintains the districts including University Town?\n\nA: Riverside\n\nQ: Other than Downtown San Bernardino, and University Town, what is the name of another business district in the San Bernardino-Riverside area?\n\nA: Hospitality Business/Financial Centre\n\Q: What business districts does the San Bernardino area maintain?\n\nA: no answer\n\nQ: What business districts does the Riverside area maintain?\n\nA: no answer

Table 10: Prompt templates (with examples) of the SFG datasets used. The expected response(s) are marked in green. Note that the squad dataset is not strictly zero-shot as the prompt already contains several answered questions to the context passage leading up to the text query – see App. C.1 for detailed explanations.

Dataset	Prompt template
xsum	Article: Upsetting events often make the news because they don't happen very often. \nThis section gives you some tips about what to do if you are feeling sad about what you've seen, heard or read.\nYou can rely on Newsround to tell you the important facts about a story - but some things you hear might be a bit scary or make you feel worried.\nRemember that worrying stories are often in the news because they are rare - they don't happen very often.\nIt is incredibly unlikely that what you're reading about or watching might happen near you.\nDiscuss the stories with your parents or friends. You'll feel better that you're not the only one worried. \nYou could also talk to your teacher about it - maybe you could have a class discussion which would help you understand the issue better.\nIf you're having nightmares or trouble sleeping because of something you've heard in the news: \n\ntl;dr: Some stories reported by Newsround can make you feel
wikilingua	sad - but you are not the only one and it's OK to have those feelings. Article: The most commonly used classes of OTC pain medications include Acetaminophen (Tylenol), and a class of drugs called "NSAIDs." NSAIDs stand for "nonsteroidal anti-inflammatory drugs," and include medications such as Ibuprofen (Advil, Motrin), and Naproxen sodium (Aleve). Aspirin is also technically an NSAID, although it more frequently used in the prevention of heart attacks and strokes than it is in easing chronic pain. [Omitted] This can lead to gastrointestinal bleeding and anemia. Special care should be taken with those who drink alcohol. Always read the label of cold and flu medications carefully to see what ingredients are present in the mixture. If you need OTC drugs for more than 10 days, book an appointment with your physician to do a more detailed assessment of your pain, and to look into alternative modes of treatment that may be more effective (and also safer) for you moving forward Also consult your doctor if you have other health concerns, such as ongoing heart disease, kidney disease, or liver disease, prior to using OTC medications for your pain.\n\ntl;dr: Be aware of acceptable doses of OTC pain medications. Understand the risks of overusing OTC drugs. Consult your doctor if you are unable to manage your pain without exceeding the recommended daily dosage of OTC drugs.

Table 11: Prompt templates (with examples) of the LFG datasets used. The reference summaries are marked in orange. We tried various prompts to elicit zero-shot summarization ability in PaLM and found that "\n\nt1;dr:" works the best, likely because it is a common shorthand used online forums where most of the PaLM pretraining data were obtained.

Dataset	Generated pseudo-demos
torycloze	'I love my job more than anything in the world. I work from home as a freelance artist. I work in my sweatpants and get to draw and paint. People pay a lot of money for my art and I am high in demand. I enjoy it so much,
	it doesn't even feel like work. My friend got me a planter as a housewarming gift. It's small and cute and fits in nicely with my decor. But I'm still not sure where to put
	<pre>it. I hope he doesn't get sad. I'm sure I'll figure out a place for it eventually.'</pre>
ınlir3	'Chinese Sally bought a book from the library. She opened it to page 3. She read the words but they didn't make since to her. She looked at the cover. She got a Chinese book by accident. question: Sally was able to read Chinese. Is it true, false, or neither? answer: neither.
	TORONTO, March 7 (Reuters) - The Canadian dollar weakened to a session low against the greenback after data showed the domestic economy unexpectedly shed jobs in February. At the same time, investors were also taking in data south of the border that showed U.S. job growth accelerated last month. The Canadian dollar was at C\$1.1055 to the greenback, or 90.46 U.S. cents, weaker than Thursday's close of C\$1.0992, or 90.98 U.S. cents. The loonie hit a session low of C\$1.1064 shortly after the data was released. question: Toronto is the most populous city in Canada. Is it true, false, or neither? answer: true.
	A Girl Name Reagan br>Tim was asked to show the new student around. He was to wait in the school office for a student named Reagan. Waiting for the student to arrive he wondered what they would be like. Tim assumed the person would be tall like him and a boy. When the person finally arrived it was short girl dressed all in blue. question: Tim assumed the person would be a girl. Is it true, false, or neither? answer: false.'
natural_questions	'Q: when was rosencrantz and guildenstern are dead written A: 1966.
riviaqa_wiki	Q: where was the statue of liberty originally built A: france . Q: In the 2005 remake of the film 'King Kong' who played the part of Ann Darrow, originally played by Fay Wray? A: naomi watts.
	Q: In which contact sport do two rikishi compete inside a dohyo ? A:
vikilingua	'Article: In order to scan a QR code with your iPhone or iPad camera, you must first update your iPhone or iPad to iOS 11 or later. Then open Settings . Tap the grey app with gears on it. You'll typically find this app on the Home Screen. Scroll down and tap Camera. This option is about halfway down the Settings page. Tap the white "Scan QR Codes" switch. It will turn green Doing so will enabled your iPhone's or iPad's camera's QR code scanner. If the "Scan QR Codes" switch is already green, your iPhone or iPad is ready to scan QR codes. Tap the Camera app icon, which resembles a black camera on a grey background. You can also swipe up from the bottom of the screen to open the Control Center and then tap the camera icon there. The QR code should be centered in the middle of the iPhone or iPad screen, with no edges or pieces off-screen. If your camera opens to the front-facing camera, first tap the camera with arrows icon in the bottom-right corner of the screen. Once it does, a grey notification that says something like "Open [website] in Safari" will appear at the top of the screen. If the code contains a website URL,

Table 12: Examples of generated pseudo-demos from USP on representative tasks (PaLM-540B). The response parts of the pseudo-demos are highlighted: correct answers; wrong answers; In LFG problems, there is no single, correct answer. We instead simply highlight the solution in yellow.

Dataset	Generated pseudo-demos
boolean_expressions	Q: False and (False or not False) is
	A: Let's think step by step. not False is True. So the expression is
	False and (False or True). Since False or True is True, the final
-h:44:	answer is False. So the answer is False.
object_counting	Q: I have four carrots, a cabbage, an onion, a head of broccoli, a yam, a stalk of celery, a lettuce head, a potato, and three cauliflowers. How many vegetables do I have?
	A: Let's think step by step. $4 + 1 + 1 + 1 + 1 + 1 + 1 + 1 + 3 = 15$. So the answer is 15
	Authors' note: an example where a final arithmetic error results from a correct reasoning trace.
tracking_shuffled_objects	Q: Alice, Bob, Claire, Dave, and Eve are on the same team in a soccer match. At the start of the match, they are each assigned to a position: Alice is playing left midfielder, Bob is playing goalkeeper, Claire is playing fullback, Dave is playing striker, and Eve is playing left winger. As the game progresses, pairs of players occasionally swap positions.
	First, Eve and Dave trade positions. Then, Dave and Alice trade positions. Then, Bob and Dave trade positions. Then, Claire and Bob trade positions. Finally, Claire and Alice trade positions. At the end of the match, Bob is playing
	Options: (A) left midfielder (B) goalkeeper
	(C) fullback
	(D) striker
	(E) left winger
	A: Let's think step by step. After Eve and Dave trade positions, Eve is
	playing striker and Dave is playing left winger. After Dave and Alice
	trade positions, Dave is playing left midfielder and Alice is playing
	Striker. After Bob and Dave trade positions, Bob is playing striker and Dave is playing fullback. After Claire and Bob trade positions, Claire
	is playing striker and Bob is playing fullback. After Claire and Alice trade positions, Claire is playing left midfielder and Alice is playing
	striker. Therefore, at the end of the match, Bob is playing fullback.
ruin_names	So the answer is (C). Q: Which of the following is a humorous edit of this artist or movie name: 'the girl with all the gifts'?
	Options:
	(A) the girl with all the grifts
	(B) the girl with alf the gifts
	(C) the girl with all the gifts
	(D) the girl with all thke gifts A: Let's think step by step. The girl with all the grifts means the girl
	with all the cons. Grifts means cons. Grifts is a funny word. Thus, the
	answer is (A).
disambiguation_qa	Q: In the following sentences, explain the antecedent of the pronoun (which thing the pronoun refers to), or state that it is ambiguous. Sentence: The pathologist obtained tissue samples from the victim to look at under their microscope.
	Options:
	(A) It was the pathologist's microscope
	(B) It was the victim's microscope (C) Ambiguous
	A: Let's think step by step. Ambiguous because it is unclear if the
	pathologist or the victim owns the microscope.
	So the answer is (C)
	Authors' note: the ground-truth is (A), but we believe that the LLM's rationales & final
	solutions are also reasonable.

movie_review	Q: Find a movie similar to Star Wars Episode V - The Empire Strikes
	Back, The Lord of the Rings The Fellowship of the Ring, American Beauty,
	Forrest Gump:
	Options:
	(A) Upside Down The Creation Records Story
	(B) The Adventures of Sherlock Holmes and Doctor Watson
	(C) Waking Life
	(D) The Lord of the Rings The Two Towers
	A: Let's think step by step. The Lord of the Rings The Two Towers is the
	second part of The Lord of the Rings film trilogy. The Lord of the Rings
	The Fellowship of the Ring is the first part of The Lord of the Rings
	film trilogy. The Lord of the Rings The Two Towers is similar to Star
	Wars Episode V - The Empire Strikes Back. The answer: (D)
snarks	Q: Which statement is sarcastic?
	Options:
	(A) People never foment wars to relinquish territory
	(B) People never foment wars to conquer territory
	A: Let's think step by step. Wars are usually fought to conquer territory.
	The answer is (A)

Table 13: Examples of generated pseudo-demos from USP on representative BBH tasks (PaLM 2-M). The response parts of the pseudo-demos are highlighted: correct answers; wrong answers; partially correct answers, or questionable/irrelevant reasoning in the generated rationales that are not wrong