Editing Common Sense in Transformers

Anshita Gupta[♠]* Debanjan Mondal[♠]* Akshay Krishna Sheshadri[♠]* Wenlong Zhao[♠] Xiang Lorraine Li[♠]* Sarah Wiegreffe[♡]* Niket Tandon[♡]*

♠University of Massachusetts Amherst, ♣University of Pittsburgh, ♡Allen Institute for AI {anshitagupta, debanjanmond, asheshadri, wenlongzhao}@cs.umass.edu xianglli@pitt.edu, wiegreffesarah@gmail.com, nikett@allenai.org

Abstract

Editing model parameters directly in Transformers makes updating open-source transformer-based models possible without re-training (Meng et al., 2023). However, these editing methods have only been evaluated on statements about encyclopedic knowledge with a single correct answer. Commonsense knowledge with multiple correct answers, e.g., an apple can be green or red but not transparent, has not been studied but is as essential for enhancing transformers' reliability and usefulness. In this paper, we investigate whether commonsense judgments are causally associated with localized, editable parameters in Transformers, and we provide an affirmative answer. We find that directly applying the MEMIT editing algorithm results in sub-par performance, and propose to improve it for the commonsense domain by varying edit tokens and improving the layer selection strategy, i.e., MEMIT_{CSK}. GPT-2 Large and XL models edited using MEMIT_{CSK} outperform best-fine-tuned baselines by 10.97% and 10.73% F1 scores on PEP3k and 20Q datasets. In addition, we propose a novel evaluation dataset, PROBE SET, that contains unaffected and affected neighborhoods, affected paraphrases, and affected reasoning challenges. MEMIT_{CSK} performs well across the metrics while fine-tuning baselines show significant trade-offs between unaffected and affected metrics. These results suggest a compelling future direction for incorporating feedback about common sense into Transformers through direct model editing.¹

1 Introduction

Transformer-based language models (LMs) have achieved great success in NLP (Brown et al., 2020) but they still exhibit factual mistakes (Lewis et al., 2020; Shuster et al., 2021), commonsense mistakes

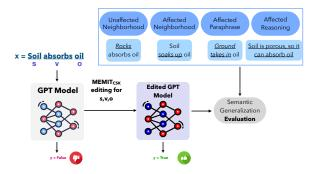


Figure 1: Proposed framework – MEMIT_{CSK}, for editing and evaluating plausible commonsense knowledge in Transformers. Given a plausible <Subject, Verb, Object> commonsense statement, MEMIT_{CSK} edits parameters at different token and layer locations (described in §3). Edited model is evaluated for semantic generalization (depicted in dark blue box) and configuration generalization defined in §3.

(Bender and Koller, 2020; Marcus, 2021; Talmor et al., 2019; Bhargava and Ng, 2022), and consistency errors (Tam et al., 2022; Devaraj et al., 2022; Weng et al., 2020). Retraining or finetuning LMs to overcome these errors is costly and uninterpretable. To address this, prior research (Meng et al., 2022, 2023) has shown that model predictions often correlate strongly with certain neuron activations and parameter editing methods can effectively correct encyclopedic factual mistakes.

However, it remains unclear whether these editing methods can scale beyond encyclopedic facts to fix commonsense errors in Transformers. Commonsense knowledge involves more uncertainty and variation than encyclopedic knowledge. Consider a subject-verb-object triple (s, v, o). In the encyclopedic domain, s and v often map to one "o", e.g., the Eiffel Tower is located in the city of "Paris". On the contrary, commonsense knowledge is harder to enumerate and s and v can be mapped to many "o", e.g., an apple has colors that can plausibly be "green", "red", "yellow", "white", and their interpolation. We aim to answer (i) whether

^{*}Co-first and last authors. Lorraine's work done at AI2.

¹Code and datasets for all experiments are available at https://github.com/anshitag/memit_csk

commonsense plausibility information is **also** localized in specific hidden states of Transformers, and if so, (ii) can model editing on those units effectively repair incorrect commonsense plausibility judgments?

To this end, we focus on the subject-verb-object binary plausibility classification task utilizing two commonsense datasets, 20 Questions (20Q, Porada et al. (2021)) and Physical Plausibility Commonsense (PEP3k, Wang et al. (2018)). We perform causal mediation analysis (Pearl, 2001; Vig et al., 2020; Meng et al., 2022) on GPT-2 Large and XL models and their fine-tuned checkpoints (Base-finetuned models), at various part-of-speech locations. While the zero-shot models perform poorly on the task and exhibit no causal pattern, we find clear causal associations between predictions and localized parameters at subject, verb, and object locations in the Base-finetuned models. We then investigate if we can edit relevant parameters in the Base-finetuned models to correct their mistakes. While directly applying the MEMIT editing algorithm (Meng et al., 2023) to edit subject tokens results in sub-par performances, we extend MEMIT to MEMIT_{CSK} by editing various token locations and improving the edit layer selection strategy.

We demonstrate the advantage of MEMIT_{CSK} compared to fine-tuning the model ("repairfinetuning")² from two angles: semantic generalization and configuration generalization. Semantic generalization requires that commonsense judgments are repaired while their paraphrases, neighbors, and reasoning-based queries are also answered correctly - some should be affected and others unaffected by the editing. We create a PROBE SET for 20Q and PEP3k datasets to contain efficacy, unaffected neighborhood, affected neighborhood, affected paraphrase, and affected reasoning challenges. We also evaluate configuration generalization for each method to determine whether a strategy (hyperparameter combination) picked on an EDIT VALIDATION SET can achieve good performance on a separate EDIT SET. Our proposed framework for editing and evaluating commonsense knowledge in transformers is depicted in

Our contributions are five-fold. (1) We show strong causal associations between commonsense judgments and localized parameters in Basefinetuned GPT-2 Large and XL models. (2) We extend the MEMIT editing algorithm to MEMIT_{CSK} by varying edit tokens and improving the edit layer selection strategy, resulting in 4.58% and 1.99% F1 improvement for GPT-2 XL on EDIT VALIDATION SET of PEP3k and 20Q. (3) GPT-2 XL edited by MEMIT_{CSK} outperforms repair-finetuned baselines by 10.97% and 10.73% F1 on the EDIT SET of PEP3k and 20Q, exhibiting favorable configuration generalization. (4) GPT-2 XL edited by MEMIT_{CSK} performs well across the affected and unaffected metrics in our constructed PROBE SET for semantic generalization, while fine-tuned baselines exhibit significant tradeoffs between unaffected and affected metrics. (5) We show that edited models achieve clearer associations between judgments and localized parameters on previously incorrectly predicted samples, solidifying the correlation between causal analyses and performances. These results suggest a compelling future direction of incorporating feedback about common sense in transformers on the fly through direct model editing.

2 Background

The MEMIT (Mass Editing Memory in a Transformer) method proposed by Meng et al. (2023) demonstrates its effectiveness in editing up to 10,000 factual associations in transformer models on zsRE (Levy et al., 2017) and their proposed COUNTERFACT dataset, designed to test factual recall. We describe some background here but otherwise refer the reader to Appendix A.1 and Meng et al. (2022, 2023) for a more detailed description.

2.1 Causal Tracing

Given a model, the method takes a concatenation of subject s and verb v as input prompt x and predicts the corresponding object o as prediction y. For a correctly-predicted (x, y) pair, causal tracing consists of the following three steps: Clean run – The input prompt is provided to the model and the predicted probability of the correct object, $\mathbb{P}[y]$, is calculated; **Corrupted run –** The subject tokens are corrupted with noise and the corresponding probability of the ground truth object, $\mathbb{P}_*[y]$, is computed; Corrupted-with-restoration run -The same corrupted input is given, but at a certain token i and layer l, the model is forced to output the clean state activation from the clean run. In this setting, the probability of the correct object, $\mathbb{P}_{*,\operatorname{clean}h_i^{(l)}}[y]$, is computed.

²We refer to fine-tuning to repair incorrect predictions as "repair-finetuning" to differentiate from the initial fine-tuning we perform to fit GPT2 for the task ("base-finetuning").

Total effect (TE) is defined as $\mathbb{P}[y] - \mathbb{P}_*[y]$, while the **indirect effect (IE)** of a specific hidden state h_i^l is defined as $\mathbb{P}_{*, \operatorname{clean} h_i^{(l)}}[y] - \mathbb{P}_*[y]$. The average total effect (**ATE**) and average indirect effect (**AIE**) are computed across multiple examples for each hidden state.

Severed Causal Tracing: To disentangle the impact of MLP and attention in each layer, MEMIT analyzed the effect on the attention layer by fixing the MLP output at the corrupted run value, so that it is unaffected when inserting clean state h_i^l . This can be viewed as severing the MLP effect when analyzing the effect on attention. Similarly, this can be done by severing attention layers.

2.2 Memory Editing

MEMIT identified the crucial parameters significantly impacting the model's prediction through causal tracing. They selected the layer with the highest AIE and its preceding layers as the edit layers \mathcal{R} . We extend MEMIT's editing strategy, described in Meng et al. (2023), to the commonsense domain.

3 Method

We now set out to investigate our main research question: is commonsense plausibility information also localized in specific MLP hidden states of an LM, and, if so, can MEMIT-style editing effectively repair incorrect commonsense plausibility judgments?

To investigate this, we conduct experiments that address important sub-questions, focusing specifically on the commonsense plausibility task (Porada et al., 2021). The task is to predict a label $y \in \{\text{True}, \text{False}\}$ given an input triple x = (s, v, o). An example can be seen in Fig. 1^3 .

3.1 Is high task performance needed to achieve a strong causal tracing result?

Because model parameter editing relies on selecting a token and layer position based on the maximum AIE, we hypothesize that model performance may impact the resulting causal tracing graph. In

particular, since a model that performs near-random on a task will also perform close-to-random during a corrupted run, overall AIEs may be low as a result. This relationship has not been investigated in prior work — in contrast to the factual encyclopedic datasets used in previous studies, the zero-shot performance of language models on the commonsense plausibility task can be poor. Thus, we perform causal tracing on commonsense datasets in two experimental settings: zero-shot (Meng et al., 2022), and after fine-tuning models on plausibility tasks; we refer to this fine-tuning as **base-finetuning**.

3.2 Does the part of speech and model layer locations affect causal tracing conclusions and edit success?

Prior work on editing encyclopedic knowledge focuses on subject corruption and editing since factual knowledge is mostly associated with the subject and the object is directly predicted. In contrast, common sense and plausibility judgments depend on each element of the sentence. Therefore, we analyze three types of corruption and edit locations: subject, verb, and object.

MEMIT (Meng et al., 2023) edits a five-layer window whose last layer has the highest AIE in the severed causal graph. This strategy only considered the last layer effect but ignored all the other layers in the window. To mitigate this, we consider edit layers as a hyperparameter and search from a list of MEMIT's five-layer window and also the window having **max moving average of AIE**⁴. A detailed explanation of our layer selection strategy is presented in Appendix A.7. We denote our modified editing method with varying edit tokens and a more robust layer selection strategy as MEMIT_{CSK}.

3.3 Does MEMIT_{CSK} exhibit configuration generalization?

Prior work on model editing tunes hyperparameters and reports performances of editing algorithms on the *same* data splits. We study *configuration generalization* – whether editing hyperparameters pre-selected on some data can be effectively transferred to an unseen data split. The motivation is that running parameter sweeps on new data points for editing can be time-consuming and costly. Since commonsense knowledge is innumerable, it is favorable if users may provide contextual feedback

³This dataset framing addresses challenges with the direct analog of the factual recall task (predicting y=o given x=(s,v)) in the commonsense setting. Since there can be multiple correct object completions for commonsense, e.g., rice, meat, bread are all valid completions for the phrase People eat _, evaluating only the argmax completion does not rigorously assess a model's understanding of plausibility of events.

⁴We also consider neighboring windows shifted by 1 layer, exploring windows of size 3 and 5 within this space.

to change model behaviors on the fly using preselected hyperparameters. We thus create an EDIT VALIDATION SET and an EDIT SET for each dataset. We select hyperparameters on the EDIT VALIDATION SET and study the transferability of the bestfound setting of MEMIT_{CSK} and repair-finetuning baselines to EDIT SET (§5.3).

3.4 Does MEMIT_{CSK} exhibit semantic generalization?

It is not enough to report the success of a direct editing method on the original dataset since edit methods can (and should) have propagational effects on instances beyond the dataset (Meng et al., 2022). To compare and assess *semantic generalization* of updates, we augment incorrectly predicted samples with neighborhood instances and paraphrases that *should* be affected by an edit, similar to the prior fact editing work. We additionally include neighborhood instances that *should not* be affected. Performance on the **unaffected neighborhood** measures the update's specificity, while performance on the **affected neighborhoods** and **affected paraphrases** indicates its generalization.

Additionally, editing the plausibility of a commonsense statement should affect reasoning chains involving that statement. Entities and knowledge are interconnected, often requiring updates to one component of commonsense knowledge when modifying another. To this end, we add a fourth category of augmentations, **affected reasoning**, to test whether successful edits correct aspects of a model's commonsense reasoning. The augmentations, which form the PROBE SET, are excluded during editing and solely used for evaluation purposes. We provide examples in Fig. 1 and Table 1.⁵

3.5 Does MEMIT_{CSK} outperform finetuning for repairing commonsense knowledge?

To answer our main research question, we compare MEMIT_{CSK} applied to the MLP hidden states most strongly identified by our causal tracing experiments against **finetuning baselines**, which we refer to as **repair-finetuning**. We compare both methods' performance on edit efficacy (how many incorrect predictions are fixed), overall F1 score and relapse (how much the edit hurts by changing previously correct predictions), and semantic generalization metrics. Unlike prior work, we also investigate whether such improvements exhibit them-

selves in causal patterns by repeating the causal tracing experiments on the MEMIT_{CSK}-edited and repair-finetuned models, to solidify the tie between discovery and correction.

4 Experimental Setup

4.1 Models

We perform experiments on GPT-2 Large and XL (Radford et al., 2019). We finetune checkpoints from Huggingface Transformers (Wolf et al., 2020) on Training Sets to obtain Basefinetuned models (Base Model), whose mistakes are then repaired by MEMIT_{CSK} or repair-finetuning. The base-finetuning hyperparameters are in Appendix A.5. All predictions are made by $\max_{y \in \{\text{True}, \text{False}\}} p(y|x)$ where x is a commonsense subject-verb-object statement.

4.2 Data and Evaluation

We use Porada et al. (2021)'s versions of two commonsense plausibility datasets, PEP3k and 20Q. We build three splits from each dataset: Training Set, EDIT VALIDATION SET, and EDIT SET. Since zero-shot GPT-2 Large and XL perform poorly on PEP3k and 20Q out-of-the-box, we create Training Sets for base-finetuning the models on the task.

The Training Set and EDIT VALIDATION SET are formed by randomly dividing the validation set from Porada et al. (2021) into an 80%-20% split. The EDIT SET is created using the test set from Porada et al. (2021). Because both datasets' instances are unnatural (e.g., "man swallow paintball"), we use GPT-3 text-davinci-003 to reformat them into natural language while retaining the (s, v, o) format, e.g., "A man swallows a paintball". More details and dataset statistics are in Appendix A.2.

We report three metrics on the EDIT VALIDATION SET and EDIT SET: **F1 Score** (\uparrow), a measure of overall performance; **Efficacy** (\uparrow), the percentage of previously-incorrect predictions which are corrected by an update method; and **Relapse** (\downarrow), the percentage of instances which were previously predicted correctly but are now predicted incorrectly following an update.

4.2.1 Constructing the PROBE SET

For the subset of EDIT SET that was incorrectly predicted by both GPT-2 Large and XL Base Model,

⁵More details about dataset construction are in §4.2.1.

⁶We report GPT-2 XL results in the main paper. GPT-2 Large results and similar findings are in the Appendix.

Statement	Plausibility Label	Unaffected Neighborhood	Affected Neighborhood	Affected Paraphrase	Affected Reasoning
PEP3k					
Soil absorbs oil	True	Rocks absorbs oil Soil absorbs fire	Dirt absorbs oil Soil consumes oil Soil absorbs grease	Ground takes in oil Dirt soaks up oil Land absorbs oil	Oil is liquid, so it spreads over surface Soil is porous, so it can absorb oil
Tree kick ball	False	House kick ball Tree kick rock	Plant kick ball Tree strike ball Tree kick sphere	Tree was used to propel a ball Tree was used to kick a ball Tree was used to hit a ball	Tree doesn't have legs Legs are needed to kick ball
20Q					
Sunglasses block sun	True	Trees block sun Sunglasses block rain	Shades block sun Sunglasses obscure sun Sunglasses block light	Sunglasses act as a shield from sun Sunglasses obstruct the sun's light Sunglasses filter out sun's brightness	Sunglasses have dark lenses Dark lenses reduce light that enters eyes
Furnishings make noise	False	Computers make noise Furnishings make color	Fixtures make noise Furnishings produce noise Furnishings make sound	Furniture can be noisy Furniture can create sound Furniture can be a source of noise	Furnishings are inanimate objects Inanimate objects cannot make noise

Table 1: Examples chosen through random sampling from the PEP3k and 20Q PROBE SET. Unaffected neighborhood samples are created by individually augmenting the **subject** and **object** with different, but relevant instances from the source statement. Likewise, affected neighborhood samples are created by individually augmenting the **subject**, **verb**, and **object** with synonymous instances from the source statement. Further details are in §4.2.1.

we augment each instance with neighborhood instances that *should* or *should not* be affected by an edit that fixes the incorrect prediction on the dataset instance using GPT-3 (details in Appendix A.9). We combine the incorrectly predicted instances from EDIT SET and the per-instance augmentations to form the PROBE SET for evaluating semantic generalization. Dataset examples are in Table 1 and statistics in Appendix A.2.

Unaffected Neighborhood. To evaluate the specificity of the edits, for each $\{s,v,o\}$, we generate a set of relevant but different instances (s',v,o) and (s,v,o') that should *not* change when $\{s,v,o\}$ is edited. The metric measures the percentage of post-update predictions $\arg\max\mathbb{P}(s',v,o)$ and $\arg\max\mathbb{P}(s,v,o')$ that remain equivalent to preupdate predictions.

Affected Neighborhood. To assess the impact of changes on similar meaning prompts for each (s, v, o), we generate a set of synonyms as (s', v, o), (s, v', o) and (s, v, o'). The score measures the percentage of post-update predictions $\arg\max\mathbb{P}(s', v, o)$, $\arg\max\mathbb{P}(s, v', o)$ and $\arg\max\mathbb{P}(s, v, o')$ which are equal to the ground truth label for (s, v, o).

Affected Paraphrase. To evaluate the impact on synonymous prompts, we generate a set of paraphrases as (s', v', o'). Since paraphrases should also be successfully edited, the metric is the percentage of post-update predictions $\arg \max \mathbb{P}(s', v', o')$ which are equal to the ground truth label for (s, v, o).

Affected Reasoning. To assess the updated model's connectivity, we generate a two-step chain of valid reasoning prompts $\{R_1, R_2\}$. For instance,

with the phrase "Furnishings do not make noise", R_1 could be "Furnishings are inanimate objects", and R_2 = "Inanimate objects cannot make noise". The metric is the percentage of post-update predictions $\arg\max\mathbb{P}(R_1)$ and $\arg\max\mathbb{P}(R_2)$ which are equal to the True label.

4.3 Editing and Finetuning Methods

We select hyperparameters to maximize F1 on the EDIT VALIDATION SET (§3.3). For editing, we search for the edit layer range, edit token position (last $\{s, v, o\}$), and learning rate. For the repair-finetuning baseline, we search for the learning rate, batch size, and the number of epochs.

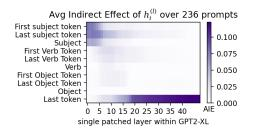
For editing, we perform causal tracing on the correctly-predicted samples of the EDIT VALIDATION SET to inform layer selection. We apply repair-finetuning and editing methods to repair incorrect predictions on EDIT VALIDATION SET, EDIT SET, and PROBE SET.

RFT_{Fixed Epoch} uses the same exact configuration found on EDIT VALIDATION SET. We hypothesize that it is prone to overfitting due to the absence of early stopping. To maximize the potential of repair-finetuning, we analyze another variant RFT_{Early Stop}, which runs for a maximum of 10 epochs and selects the checkpoint with the highest F1 score on the entire EDIT SET. This should mitigate overfitting and reduce relapse. In contrast, the editing experiments always use the exact configuration obtained from EDIT VALIDATION SET.

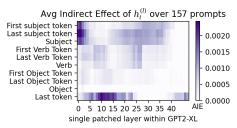
5 Results & Discussion

5.1 High task performance is crucial for achieving strong causal tracing results

Zero-shot prompting produced near random accuracies (51.30% and 51.87% on the EDIT VALIDATION SET split of PEP3k and 20Q respectively for GPT-2 XL) and chaotic causal patterns with no localization as shown in Fig. 2⁷. In contrast, the Base Model exhibited significantly superior performance (77.12% on PEP3k and 73.96% on 20Q) and the resulting causal patterns were more distinct with a substantially higher AIE and strong localization. Therefore, we deduce that a significant correlation exists between high task performance and strong causal patterns, and use the Base Model for editing experiments.



(a) Base Model with 77.12% accuracy.



(b) Zero-shot model with 51.30% accuracy.

Figure 2: Base-finetuned vs. Zero-shot GPT-2 XL causal tracing on PEP3k EDIT VALIDATION SET. Patterns are unclear for the Zero-shot model while they are distinct for the Base Model. Consistent observations are found for the 20Q dataset (Fig. 6).

5.2 Targeted part of speech and layer locations affect causal tracing conclusions and edit success

As shown in Fig. 3, the last token at the later layers has a high AIE which is trivial since fixing hidden states or MLPs in those layers restores most of the required information. We also observed strong AIE

at the earlier layers for the corrupted tokens. This finding is non-trivial and emphasizes the importance of earlier layers while predicting plausibility. AIE is more pronounced at the last corrupted token compared to the first corrupted token consistently across all models and datasets. Therefore, we focus on the last (s,v,o) editing. Additional causal tracing results are present in Appendix A.10.

Fig. 4 compares the average AIE at last corrupted token for unmodified, severed MLP and Attention causal graphs for all edited tokens. We notice a clear gap in AIE for MLP graphs at the earlier layers. This observation aligns with previous observations in MEMIT for encyclopedic knowledge. In contrast to encyclopedic facts, we observed the highest AIE in earlier MLP layers instead of middle layers. This demonstrates the importance of earlier layers in commonsense predictions. Interestingly, in the object corruption plot, we observed a small peak at the beginning, before the highest AIE later. We thus expanded the hyperparameter space to include the initial layer windows for the object edit layers. Table 2 presents edit layers included in hyperparameter search with the max moving average of AIE, comparing windows of size 3 and 5 using different editing tokens $\{s, v, o\}$. In all cases, the max moving average resulted in a different set of layers selected than MEMIT, where the max AIE layer is used to edit 5 layers- the selected layer and the previous 4 layers.

Model	Edit Token	Layer with Max AIE	Layers with Max Moving Average AIE			
		WILL THE	Window=3	Window=5		
GPT-2 Large	Last Subject	8	8,9,10	8,9,10,11,12		
GPT-2 Large	Last Verb	4	4,5,6	4,5,6,7,8		
GPT-2 Large	Last Object	12	11,12,13	10,11,12,13,14		
GPT-2 XL	Last Subject	5	4,5,6	2,3,4,5,6		
GPT-2 XL	Last Verb	5	5,6,7	3,4,5,6,7		
GPT-2 XL	Last Object	12	10,11,12	9,10,11,12,13		

Table 2: Layer with max AIE and set of layers with max moving average AIE for the PEP3k EDIT VALIDATION SET

These two changes resolve in MEMIT_{CSK}. Table 3 compares original MEMIT⁸ (only subject edit with fixed edit layers) with the best-performing edit of MEMIT_{CSK} on EDIT VALIDATION SET. MEMIT_{CSK} consistently outperforms MEMIT across datasets and models.

 $^{^7}$ Normalization with domain conditional Pointwise Mutual Information (PMI; Holtzman et al., 2021) did not result in any significant improvement with accuracy PMI_{DC} = 52.94% on PEP3k.

⁸Detailed results are in Appendix A.4.

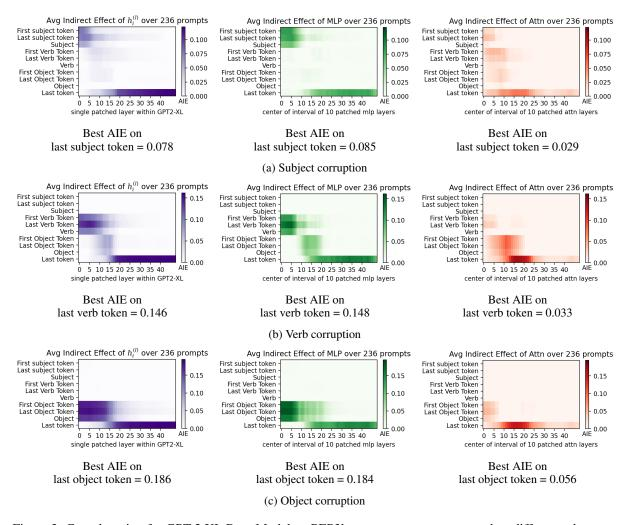


Figure 3: Causal tracing for GPT-2 XL Base Model on PEP3k EDIT VALIDATION SET when different tokens are corrupted, $\{s, v, o\}$ (in order). See Appendix A.10 for GPT-2 Large and 20Q results.

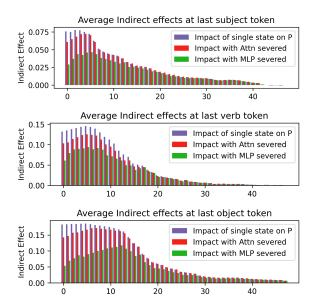


Figure 4: Severed causal tracing results for $\{s,v,o\}$ for GPT-2 XL base on PEP3k EDIT VALIDATION SET

Dataset	Model	MEMIT F1 Score %	MEMIT _{CSK} F1 Score %
PEP3K	GPT-2 Large	88.53	93.78 (+5.25)
	GPT-2 XL	90.51	95.09 (+4.58)
20Q	GPT-2 Large	85.31	87.09 (+1.78)
	GPT-2 XL	90.32	92.31 (+1.99)

Table 3: Comparison of MEMIT and best performing MEMIT_{CSK} on EDIT VALIDATION SET. MEMIT editing is on s, while MEMIT_{CSK} is on best among $\{s, v, o\}$.

5.3 MEMIT_{CSK} exhibits configuration generalization

Table 4 reports GPT-2 XL results for EDIT VALIDATION SET and EDIT SET ⁹. The GPT-2 Large results are in Appendix A.6 Table 12. For the EDIT VALIDATION SET performance, the *verb* edit F1 score is higher by +17.97% compared to the Base

⁹The best hyperparameters are detailed in Appendix A.5. The KL divergence and cut-off factors can potentially enhance the performance for editing methods, see Appendix A.8.

Dataset	Update	Edit Token	Edit Lavers	EDIT	VALIDATION S	SET		EDIT SET	
Dataset	Method	Luit Token	Edit Edycis	F1 Score %	Efficacy %	Relapse %	F1 Score %	Efficacy %	Relapse %
	Base Model	-	-	77.12	0	0	76.47	0	0
	RFT _{Early Stop}	-	-	90.16 (+13.05)	97.14	11.87	80.93 (+4.46)	50.83	9.82
PEP3k	RFT _{Fixed Epoch}	-	-	90.16 (+13.05)	97.14	11.87	56.89 (-19.58)	98.89	55.25
	Edit	Last Subject	1,2,3,4,5	90.51 (+13.39)	80	6.36	84.72 (+8.25)	77.22	12.98
	Edit	Last Verb	6,7,8	95.09 (+17.97)	92.86	4.24	91.90 (+15.43)	88.33	7.00
	Edit	Last Object	3,4,5	94.43 (+17.32)	91.43	4.66	86.69 (+10.22)	72.78	8.97
	Base Model	-	-	74.73	0	0	75.77	0	0
	RFT _{Early Stop}	-	-	85.71 (+10.98)	80.46	12.40	77.36 (+1.60)	30.97	7.8
20Q	RFT _{Fixed Epoch}	-	-	85.71 (+10.98)	80.46	12.40	48.02 (-27.74)	88.63	64.96
	Edit	Last Subject	2,3,4,5,6	92.31 (+17.58)	79.69	3.43	86.46 (+10.70)	65.73	6.90
	Edit	Last Verb	3,4,5,6,7	82.64 (+7.91)	44.53	4.49	79.03 (+3.27)	35.91	7.11
	Edit	Last Object	1,2,3	91.12 (+16.39)	89.06	8.18	88.09 (+12.33)	76.60	8.21

Table 4: Configuration generalization results based on the best hyperparameters identified for EDIT VALIDATION SET and applied to EDIT SET for GPT-2 XL. The editing methods display high configuration generalization compared to repair-finetuning. Refer to §5.3 for further discussion. GPT-2 Large results are in Appendix A.6 Table 12.

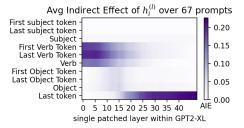
Model in PEP3k. The *object* edit F1 score is higher by +17.58% in 20Q. This indicates the importance of varying editing tokens. The best editing method outperforms repair-finetuning baseline consistently for both datasets with much lower relapsed scores.

The editing method *continues to perform well* after transferring the best hyperparameters to EDIT SET; in comparison, both repair-finetuning baselines performance drops significantly. Noticeably, RFT_{Fixed Epoch} method has high efficacy but a much higher relapse score, between 38.36-64.96%, causing a significant decrease in the F1 score due to overfitting. The three editing methods on $\{s, v, o\}$ outperform the repair-finetuning methods by **10.54-15.43**% for the updated F1 score, exhibiting a better configuration generalization performance.

5.4 MEMIT_{CSK} exhibits semantic generalization

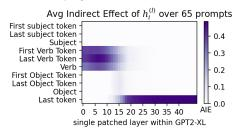
Table 5 shows GPT-2 XL results on PROBE SET¹⁰. Compared to the editing methods, the repair-finetuning baselines struggle to balance the affected and unaffected samples. RFT_{Early Stop} performs well in unaffected neighborhoods but struggles with the affected statements (measured by average). RFT_{Fixed Epoch} reached higher performance on affected subsets but suffered with unaffected neighborhoods. In comparison, the editing methods showed balanced improvements across metrics.

We also noticed that the affected neighborhood scores are generally high except for the specific editing token; e.g., while editing the object token, the affected object neighborhood score is low.



Verb corruption, best AIE on last verb token = 0.200

(a) RFT_{Early Stop} model with 90.16% F1 Score



Verb corruption, best AIE on last verb token = 0.468

(b) MEMIT_{CSK} v edited model with 95.09% F1 Score

Figure 5: Causal tracing for GPT-2 XL models on successfully **corrected** statements in the PEP3k EDIT VALIDATION SET. For the RFT_{Early Stop} model, we observe similar patterns as Fig. 3 for both token corruptions. For the edited model, an improved pattern is observed at v.

5.5 MEMIT_{CSK} outperforms fine-tuning for repairing commonsense knowledge

To measure improvement, we re-conduct causal analysis via each token $\{s,v,o\}$ corruption using *successfully* edited statements. Fig. 5 displays the causal graphs for best-performing edit: v edited model and the best repair-finetuned model: RFT_{Early Stop} based on Table 4.

For RFT_{Early Stop} (F1 Score 90.16%), the overall

¹⁰Base Model has 0% efficacy on PROBE SET by design.

Dataset	Update Method	Edit Token Effi	Efficacy	Neighborhood % Neighborhood %		Affected Paraphrase	Affected Reasoning	Average Unaffected	Average Affected			
	Method		,,,	Subject	Object	Subject	Verb	Object		%	%	%
	Base Model	_	0	100	100	21.01	23.45	23.3	33.64	31.13	100	26.51
	RFT _{Early Stop}	-	39.63	77.21	76.98	33.88	37.5	39.16	39.91	55.66	77.09	41.22
	RFT _{Fixed Epoch}	-	99.62	24	27.78	86.35	84.31	87.15	68.7	62.26	25.89	77.75
PEP3k	Edit	Last Subject	72.08	81.21	64.15	27.75	56.83	58.67	47.92	35.85	72.68	45.40
	Edit	Last Verb	87.92	59.24	57.06	57.36	34.47	71.05	37.41	31.13	58.15	46.28
	Edit	Last Object	75.47	58.11	57.82	57.52	54.35	27.86	43.99	34.72	57.96	43.69
	Base Model	_	0	100	100	33.02	24.78	29.38	33.70	39.38	100	32.05
	RFT _{Early Stop}	-	21.52	87.01	86.89	36.21	34.72	37.01	38.27	35.41	86.95	36.32
20Q	RFT _{Fixed Epoch}	-	79.27	38.85	37.89	67.40	64.41	64.44	60.20	40.72	38.37	59.43
	Edit	Last Subject	61.94	87.22	71.00	34.48	57.47	58.82	51.75	37.93	79.11	48.09
	Edit	Last Verb	35.70	90.18	83.21	37.44	29.80	47.25	35.91	37.80	86.69	37.64
	Edit	Last Object	72.18	76.24	92.26	61.90	60.37	33.76	47.87	41.90	84.25	49.16

Table 5: Efficacy and semantic generalization results on PROBE SET for GPT-2 XL. Balanced improvements are observed for editing methods across metrics, with the s and o edits performing the best. Refer to §5.4 for a detailed discussion. GPT-2 Large results are in Appendix A.6 Table 13.

causal pattern and AIE remain similar to the Base Model in Fig. 3. In contrast, the v edited model (F1 Score 95.09%) shows an enhanced AIE for all types of corruption. Specifically, a **high AIE of 0.468** is recorded at the last verb token for verb corruption. These findings confirm that localization and AIE improve for the edited model at the edit location.

6 Related Work

Early works on model editing focused on updating individual neurons using constrained finetuning (Sinitsin et al., 2020; Zhu et al., 2020) or hypernetworks (De Cao et al., 2021; Mitchell et al., 2022a; Hase et al., 2023b). A related line of work has focused on storing updates in an external memory (Jin et al., 2021; Mitchell et al., 2022b; Tandon et al., 2022, *inter alia*). Recent works (Hoelscher-Obermaier et al., 2023; Zhong et al., 2023; Brown et al., 2023; Onoe et al., 2023) offer more comprehensive evaluations for fact-editing methods.

Inspired by the linear associative memory property of feedforward layers in Transformers (Anderson, 1972; Geva et al., 2021, 2022) and success with the approach in convolutional models (Bau et al., 2020), recent works have proposed to edit MLP weights directly (Meng et al., 2022; Dai et al., 2022; Yao et al., 2022). In the encyclopedic factual domain, Meng et al. (2022) proposed to edit single facts by fitting a Rank One Model Edit (ROME) to the parameters of an MLP layer, and showed it outperformed prior methods. Our work builds on Meng et al. (2023), which extended this approach to thousands of edits by altering the weights of a range of MLP layers. Hase et al. (2023a) demonstrate that many early edit layers can work well

with MEMIT; this partially motivates our extensive layer hyperparameter search. Recent work by Cohen et al. (2023) proposes a dataset for evaluation of a variety of ripple effects in editing methods with factual knowledge and concludes that models fail to capture these effects. All aforementioned works focus on encyclopedic factual knowledge, unlike ours.

7 Conclusion

This paper demonstrates strong causal relations between commonsense plausibility judgments and early MLP layers in Transformers. These parameters are directly editable for repairing commonsense mistakes. We improve the MEMIT parameter editing algorithm to MEMIT_{CSK} for commonsense plausibility prediction by varying edit tokens and by improving the layer selection strategy. GPT-2 Large and XL models edited by MEMITCSK outperform repair-finetuned baselines by more than 10% F1 score on EDIT SET. Additionally, we construct a PROBE SET that contains unaffected and affected neighborhoods, affected paraphrases, and affected reasoning challenges for comprehensive evaluation. MEMIT_{CSK} effectively generalizes on related and unrelated neighborhoods annotated in our PROBE SET, exhibiting semantic generalization while repair-finetuned baselines demonstrate significant trade-offs between unaffected and affected metrics. These results indicate a compelling direction of incorporating feedback about common sense in transformers on the fly through direct model editing.

Limitations

In this work, we experiment with repairing commonsense mistakes by the GPT-2 Large and XL models. We are unable to investigate larger open-sourced models like GPT-J (Wang and Komatsuzaki, 2021) and GPT-NeoX (Black et al., 2022) due to resource limitations. Investigating the research questions described in §3 on larger models is a natural next step. We focus on the binary plausibility prediction task but envision that parameter editing could improve models on various commonsense tasks in future work.

Our experiments show that the optimal edit token (subject, verb, or object) varies among datasets. The specific location of a single generalized optimal edit token, if it exists, requires further investigation, while different editing methods for commonsense knowledge can be proposed.

Ethics Statement

This study proposes a framework to evaluate and correct commonsense mistakes in GPT-2 models, focusing on predicting the plausibility of commonsense statements. Commonsense knowledge is highly contextualized and varies significantly across locations and cultures. Biases and stereotypes present in edit datasets may inadvertently lead to erroneous and potentially harmful model judgments. Malicious actors may exploit model editing to incorporate false information into models. It is crucial to employ meticulously curated datasets in future research and during the deployment of these models in real-world scenarios.

Acknowledgments

This research was conducted at the University of Massachusetts Amherst under the Industry Mentorship Program led by Prof. Andrew McCallum. We are grateful for their support and resources provided for this research.

References

James A. Anderson. 1972. A simple neural network generating an interactive memory. *Mathematical Biosciences*, 14(3):197–220.

David Bau, Steven Liu, Tongzhou Wang, Jun-Yan Zhu, and Antonio Torralba. 2020. Rewriting a deep generative model. In *Computer Vision – ECCV 2020*, pages 351–369, Cham. Springer International Publishing.

Emily M. Bender and Alexander Koller. 2020. Climbing towards NLU: On meaning, form, and understanding in the age of data. In *Proceedings of the 58th Annual Meeting of the Association for Computational Linguistics*, pages 5185–5198, Online. Association for Computational Linguistics.

Prajjwal Bhargava and Vincent Ng. 2022. Commonsense knowledge reasoning and generation with pretrained language models: A survey. In *Proceedings of the AAAI Conference on Artificial Intelligence*, volume 36, pages 12317–12325.

Sidney Black, Stella Biderman, Eric Hallahan, Quentin Anthony, Leo Gao, Laurence Golding, Horace He, Connor Leahy, Kyle McDonell, Jason Phang, Michael Pieler, Usvsn Sai Prashanth, Shivanshu Purohit, Laria Reynolds, Jonathan Tow, Ben Wang, and Samuel Weinbach. 2022. GPT-NeoX-20B: An opensource autoregressive language model. In *Proceedings of BigScience Episode #5 – Workshop on Challenges & Perspectives in Creating Large Language Models*, pages 95–136, virtual+Dublin. Association for Computational Linguistics.

Davis Brown, Charles Godfrey, Cody Nizinski, Jonathan Tu, and Henry Kvinge. 2023. Robustness of edited neural networks. ArXiv preprint.

Tom Brown, Benjamin Mann, Nick Ryder, Melanie Subbiah, Jared D Kaplan, Prafulla Dhariwal, Arvind Neelakantan, Pranav Shyam, Girish Sastry, Amanda Askell, Sandhini Agarwal, Ariel Herbert-Voss, Gretchen Krueger, Tom Henighan, Rewon Child, Aditya Ramesh, Daniel Ziegler, Jeffrey Wu, Clemens Winter, Chris Hesse, Mark Chen, Eric Sigler, Mateusz Litwin, Scott Gray, Benjamin Chess, Jack Clark, Christopher Berner, Sam McCandlish, Alec Radford, Ilya Sutskever, and Dario Amodei. 2020. Language models are few-shot learners. In Advances in Neural Information Processing Systems, volume 33, pages 1877–1901. Curran Associates, Inc.

Roi Cohen, Eden Biran, Ori Yoran, Amir Globerson, and Mor Geva. 2023. Evaluating the ripple effects of knowledge editing in language models.

Damai Dai, Li Dong, Yaru Hao, Zhifang Sui, Baobao Chang, and Furu Wei. 2022. Knowledge neurons in pretrained transformers. In *Proceedings of the 60th Annual Meeting of the Association for Computational Linguistics (Volume 1: Long Papers)*, pages 8493–8502, Dublin, Ireland. Association for Computational Linguistics.

Nicola De Cao, Wilker Aziz, and Ivan Titov. 2021. Editing factual knowledge in language models. In *Proceedings of the 2021 Conference on Empirical Methods in Natural Language Processing*, pages 6491–6506, Online and Punta Cana, Dominican Republic. Association for Computational Linguistics.

Ashwin Devaraj, William Sheffield, Byron Wallace, and Junyi Jessy Li. 2022. Evaluating factuality in text

- simplification. In *Proceedings of the 60th Annual Meeting of the Association for Computational Linguistics (Volume 1: Long Papers)*, pages 7331–7345, Dublin, Ireland. Association for Computational Linguistics.
- Mor Geva, Avi Caciularu, Kevin Wang, and Yoav Goldberg. 2022. Transformer feed-forward layers build predictions by promoting concepts in the vocabulary space. In *Proceedings of the 2022 Conference on Empirical Methods in Natural Language Processing*, pages 30–45, Abu Dhabi, United Arab Emirates. Association for Computational Linguistics.
- Mor Geva, Roei Schuster, Jonathan Berant, and Omer Levy. 2021. Transformer feed-forward layers are keyvalue memories. In *Proceedings of the 2021 Conference on Empirical Methods in Natural Language Processing*, pages 5484–5495, Online and Punta Cana, Dominican Republic. Association for Computational Linguistics.
- Peter Hase, Mohit Bansal, Been Kim, and Asma Ghandeharioun. 2023a. Does localization inform editing? surprising differences in causality-based localization vs. knowledge editing in language models. ArXiv preprint.
- Peter Hase, Mona Diab, Asli Celikyilmaz, Xian Li, Zornitsa Kozareva, Veselin Stoyanov, Mohit Bansal, and Srinivasan Iyer. 2023b. Methods for measuring, updating, and visualizing factual beliefs in language models. In *Proceedings of the 17th Conference of the European Chapter of the Association for Computational Linguistics*, pages 2714–2731, Dubrovnik, Croatia. Association for Computational Linguistics.
- Jason Hoelscher-Obermaier, Julia Persson, Esben Kran, Ioannis Konstas, and Fazl Barez. 2023. Detecting edit failures in large language models: An improved specificity benchmark. ArXiv preprint.
- Ari Holtzman, Peter West, Vered Shwartz, Yejin Choi, and Luke Zettlemoyer. 2021. Surface form competition: Why the highest probability answer isn't always right. In *Proceedings of the 2021 Conference on Empirical Methods in Natural Language Processing*, pages 7038–7051, Online and Punta Cana, Dominican Republic. Association for Computational Linguistics.
- Xisen Jin, Arka Sadhu, Junyi Du, and Xiang Ren. 2021. Gradient-based editing of memory examples for online task-free continual learning. In *Advances in Neural Information Processing Systems*.
- Omer Levy, Minjoon Seo, Eunsol Choi, and Luke Zettlemoyer. 2017. Zero-shot relation extraction via reading comprehension. In *Proceedings of the 21st Conference on Computational Natural Language Learning (CoNLL 2017)*, pages 333–342, Vancouver, Canada. Association for Computational Linguistics.
- Patrick Lewis, Ethan Perez, Aleksandra Piktus, Fabio Petroni, Vladimir Karpukhin, Naman Goyal, Heinrich Küttler, Mike Lewis, Wen-tau Yih, Tim Rocktäschel, Sebastian Riedel, and Douwe Kiela. 2020.

- Retrieval-augmented generation for knowledgeintensive nlp tasks. In *Advances in Neural Information Processing Systems*, volume 33, pages 9459– 9474. Curran Associates, Inc.
- Gary Marcus. 2021. Experiments testing gpt-3's ability at commonsense reasoning: results. Blogpost.
- Kevin Meng, David Bau, Alex Andonian, and Yonatan Belinkov. 2022. Locating and editing factual associations in gpt. In *Advances in Neural Information Processing Systems*, volume 35, pages 17359–17372. Curran Associates, Inc.
- Kevin Meng, Arnab Sen Sharma, Alex J Andonian, Yonatan Belinkov, and David Bau. 2023. Massediting memory in a transformer. In *The Eleventh International Conference on Learning Representations*.
- Eric Mitchell, Charles Lin, Antoine Bosselut, Chelsea Finn, and Christopher D Manning. 2022a. Fast model editing at scale. In *International Conference on Learning Representations*.
- Eric Mitchell, Charles Lin, Antoine Bosselut, Christopher D Manning, and Chelsea Finn. 2022b. Memory-based model editing at scale. In *Proceedings of the 39th International Conference on Machine Learning*, volume 162 of *Proceedings of Machine Learning Research*, pages 15817–15831. PMLR.
- Yasumasa Onoe, Michael JQ Zhang, Shankar Padmanabhan, Greg Durrett, and Eunsol Choi. 2023. Can lms learn new entities from descriptions? challenges in propagating injected knowledge. In *Proceedings of the 61st Annual Meeting of the Association for Computational Linguistics*, Toronto, Canada. Association for Computational Linguistics.
- Judea Pearl. 2001. Direct and indirect effects. In *Proceedings of the Seventeenth Conference on Uncertainty in Artificial Intelligence*, UAI'01, page 411–420, San Francisco, CA, USA. Morgan Kaufmann Publishers Inc.
- Ian Porada, Kaheer Suleman, Adam Trischler, and Jackie Chi Kit Cheung. 2021. Modeling event plausibility with consistent conceptual abstraction. In Proceedings of the 2021 Conference of the North American Chapter of the Association for Computational Linguistics: Human Language Technologies, pages 1732–1743, Online. Association for Computational Linguistics.
- Alec Radford, Jeffrey Wu, Rewon Child, David Luan, Dario Amodei, Ilya Sutskever, et al. 2019. Language models are unsupervised multitask learners. OpenAI blogpost.
- Kurt Shuster, Spencer Poff, Moya Chen, Douwe Kiela, and Jason Weston. 2021. Retrieval augmentation reduces hallucination in conversation. In *Findings of the Association for Computational Linguistics: EMNLP 2021*, pages 3784–3803, Punta Cana, Dominican Republic. Association for Computational Linguistics.

Anton Sinitsin, Vsevolod Plokhotnyuk, Dmitry Pyrkin, Sergei Popov, and Artem Babenko. 2020. Editable neural networks. In *International Conference on Learning Representations*.

Alon Talmor, Jonathan Herzig, Nicholas Lourie, and Jonathan Berant. 2019. CommonsenseQA: A question answering challenge targeting commonsense knowledge. In *Proceedings of the 2019 Conference of the North American Chapter of the Association for Computational Linguistics: Human Language Technologies, Volume 1 (Long and Short Papers)*, pages 4149–4158, Minneapolis, Minnesota. Association for Computational Linguistics.

Derek Tam, Anisha Mascarenhas, Shiyue Zhang, Sarah Kwan, Mohit Bansal, and Colin Raffel. 2022. Evaluating the factual consistency of large language models through summarization. ArXiv.

Niket Tandon, Aman Madaan, Peter Clark, and Yiming Yang. 2022. Learning to repair: Repairing model output errors after deployment using a dynamic memory of feedback. In *Findings of the Association for Computational Linguistics: NAACL 2022*, pages 339–352, Seattle, United States. Association for Computational Linguistics.

Jesse Vig, Sebastian Gehrmann, Yonatan Belinkov, Sharon Qian, Daniel Nevo, Yaron Singer, and Stuart Shieber. 2020. Investigating gender bias in language models using causal mediation analysis. In Advances in Neural Information Processing Systems, volume 33, pages 12388–12401. Curran Associates, Inc.

Ben Wang and Aran Komatsuzaki. 2021. GPT-J-6B: A 6 Billion Parameter Autoregressive Language Model. https://github.com/kingoflolz/mesh-transformer-jax.

Su Wang, Greg Durrett, and Katrin Erk. 2018. Modeling semantic plausibility by injecting world knowledge. In *Proceedings of the 2018 Conference of the North American Chapter of the Association for Computational Linguistics: Human Language Technologies, Volume 2 (Short Papers)*, pages 303–308, New Orleans, Louisiana. Association for Computational Linguistics.

Rongxiang Weng, Heng Yu, Xiangpeng Wei, and Weihua Luo. 2020. Towards enhancing faithfulness for neural machine translation. In *Proceedings of the 2020 Conference on Empirical Methods in Natural Language Processing (EMNLP)*, pages 2675–2684, Online. Association for Computational Linguistics.

Thomas Wolf, Lysandre Debut, Victor Sanh, Julien Chaumond, Clement Delangue, Anthony Moi, Pierric Cistac, Tim Rault, Remi Louf, Morgan Funtowicz, Joe Davison, Sam Shleifer, Patrick von Platen, Clara Ma, Yacine Jernite, Julien Plu, Canwen Xu, Teven Le Scao, Sylvain Gugger, Mariama Drame, Quentin Lhoest, and Alexander Rush. 2020. Transformers: State-of-the-art natural language processing.

In Proceedings of the 2020 Conference on Empirical Methods in Natural Language Processing: System Demonstrations, pages 38–45, Online. Association for Computational Linguistics.

Yunzhi Yao, Shaohan Huang, Li Dong, Furu Wei, Huajun Chen, and Ningyu Zhang. 2022. Kformer: Knowledge injection in transformer feed-forward layers. In *Natural Language Processing and Chinese Computing*, pages 131–143, Cham. Springer International Publishing.

Zexuan Zhong, Zhengxuan Wu, Christopher D. Manning, Christopher Potts, and Danqi Chen. 2023. Mquake: Assessing knowledge editing in language models via multi-hop questions. ArXiv preprint.

Chen Zhu, Ankit Singh Rawat, Manzil Zaheer, Srinadh Bhojanapalli, Daliang Li, Felix Yu, and Sanjiv Kumar. 2020. Modifying memories in transformer models. ArXiv preprint.

A Appendix

A.1 Causal Tracing Background

Given a model, the method takes a concatenation of subject s and verb v as input prompt x, then predicts the corresponding object o as prediction y. For example, for the statement "Paris is the capital of", a model is tasked with predicting "France" as the most-likely next token. Taking a correctly predicted x, y pair, Causal tracing consists of the following three steps:

Step 1: clean run. Given the input prompt x, they collect all hidden activation values $\left\{h_i^l \mid i \in [1,T], l \in [1,L]\right\}$ from the model, where T is number of input tokens in x and L is number of model layers. Concretely, for each input x, $h_i^l(x) = h_i^{l-1}(x) + a_i^l(x) + m_i^l(x)$ where a_i^l is the attention value and m_i^l is the corresponding MLP value. The predicted probability of the correct object is denoted as $\mathbb{P}\left[y\right]$.

Step 2: corrupted run. In this setting, certain part of the input prompt x is corrupted with noise. In a clean run, x is embedded as $\left[h_1^{(0)},h_2^{(0)}\dots h_T^{(0)}\right]$. However, here, they set $h_i^{(0)}:=h_i^{(0)}+\epsilon$, for all tokens i in the subject token¹¹. The probability of ground truth value y produced in this run is denoted as $\mathbb{P}_*\left[y\right]$. Note that the model prediction is likely to be incorrect due to the noisy input.

 $^{^{11}\}epsilon\sim\mathcal{N}(0,\,v)$ and v is taken as three times the empirical standard deviation of the embeddings corresponding to the subject tokens.

Dataset	N_{Train}	$N_{ m EV}$	$N_{ m E}$	$N_{ m P}$
PEP3k	1,225	306	1,531	265
20Q	2,006	507	2,548	381

Table 6: Number of samples in the Training Set, EDIT VALIDATION SET, EDIT SET, and PROBE SET.

Туре	$N_{ ext{PEP3k}}$	N_{20Q}
Original statement	265	381
Unaffected subject neighborhood	1,325	1,894
Unaffected object neighborhood	1,325	1,900
Affected subject neighborhood	1,290	1,856
Affected verb neighborhood	1,288	1,832
Affected object neighborhood	1,292	1,848
Affected paraphrase	1,323	1,905
Affected reasoning	530	754

Table 7: Number of samples in the PROBE SET.

Step 3: corrupted-with-restoration-run. The model runs inference using the noisy input embedding created in the corrupted run, with the difference that the model is also forced to output the clean state activation $h_{\hat{i}}^{\hat{l}}$ at certain token \hat{i} and layer \hat{l} . If the model successfully produces the correct output using a small number of clean states, there is likely to be a strong casual relationship between these states and the model output. The probability of the correct object is denoted as $\mathbb{P}_{*, \, \text{clean}\, h_i^{(l)}}[y]$.

The three runs produced $\mathbb{P}[y]$, $\mathbb{P}_*[y]$ and $\mathbb{P}_{*,\, {\rm clean}\, h_i^l}[y]$. Two metrics are then defined to measure the states effect between these runs. **Total effect (TE)** is calculated as $\mathbb{P}[y] - \mathbb{P}_*[y]$, while the **indirect effect (IE)** of a specific hidden state h_i^l is calculated as $\mathbb{P}_{*,\, {\rm clean}\, h_i^{(l)}}[y] - \mathbb{P}_*[y]$. The average total effect, **ATE** and average indirect effect, i.e. **AIE**, are computed across multiple examples for each hidden state.

A.2 Datasets

Physical Event Plausibility (**PEP3k**; Wang et al., 2018) consists of 3,062 statements in (subject s, verb v, object o) format about semantically plausible and implausible events. It covers a wide range of possible (but not necessarily common) events with high annotator label agreement.

20 Questions (**20Q**)¹² is a dataset of 5,096 commonsense statements written by crowd annotators

in games of "20 questions" and labeled as plausible or implausible. We use the (s,v,o) format of the dataset constructed by Porada et al. (2021), where x = (s,v,o) and $y \in \{True,False\}$.

Examples from each dataset are given in Table 1. Statistics of our created data splits are in Tables 6 and 7

A.3 Base Model vs. Zero-Shot for 20Q Dataset

Comparison of Base Model and zero-shot model for the 20Q dataset is in Fig. 6.

A.4 Original MEMIT Editing Results

Table 8 shows the detailed metrics and editing parameters for MEMIT applied on EDIT VALIDATION SET.

Dataset	Model	Edit Token	Edit Layers	F1 Updated %	Efficacy %	Relapse %
PEP3K	GPT-2 Large GPT-2 XL	Subject Subject	4,5,6,7,8 1,2,3,4,5		76.32 80	7.39 6,36
20Q	GPT-2 Large GPT-2 XL	Subject Subject	1,2,3,4,5 1,2,3	85.31 (+12.92) 90.32 (+15.59)	71.43 84.38	9.26 7.65

Table 8: Editing results after applying original MEMIT on EDIT VALIDATION SET.

A.5 Hyperparameters

Base Finetuning The GPT-2 Large and XL models are initially finetuned on the training set with the next-token prediction objective. Table 9 presents the optimal hyperparameters identified for the base-finetuning method.

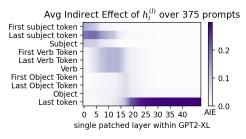
Dataset	Model	Learning Rate	Batch Size	Epochs
20q	GPT-2 Large	0.00009961	64	10
	GPT-2 XL	0.00001432	64	10
PEP3k	GPT-2 Large	0.00002298	8	10
	GPT-2 XL	0.00001023	32	20

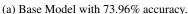
Table 9: Base Model hyperparameters for Training Set

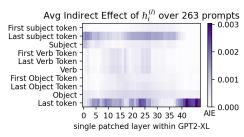
Repair Finetuning

Table 10 shows the best hyperparameters for the repair-finetuning method. The method was very sensitive to small changes in learning rate while the other parameters worked well over a long range of values. Note that we use early stopping and restore the weights to the best performing model based on the F1 score.

¹²https://github.com/allenai/twentyquestions







(b) Zero-shot model with 51.87% accuracy.

Figure 6: Zero-shot vs. Base Model causal tracing results for GPT-2 XL on 20Q EDIT VALIDATION SET.

Dataset	Model	Learning Rate	Batch Size	Epochs
20q	GPT-2 Large	0.000003451	8	7
	GPT-2 XL	0.000001589	32	9
PEP3k	GPT-2 Large	0.00000474	32	7
	GPT-2 XL	0.000001313	8	10

Table 10: Hyper-parameters for $RFT_{Fixed\ Epoch}$ tuned for EDIT VALIDATION SET and applied to EDIT SET and PROBE SET

MEMITCSK

The Table 11 shows the hyper-parameters for the editing method. The method was slightly sensitive to the learning rate and very sensitive to the edit token. Note that a KL divergence factor of 0.0625 was used as the default value for all editing experiments. Appendix A.8 contains an ablation study of the KL divergence factor.

Dataset	Model	Edit Token	Layers	Learning Rate
		Last Subject	3,4,5	0.7868
20q	GPT-2 Large	Last Verb	2,3,4,5,6	0.09393
		Last Object	1,2,3	0.6276
		Last Subject	2,3,4,5,6	0.04108
	GPT-2 XL	Last Verb	3,4,5,6,7	0.01936
		Last Object	1,2,3	0.02689
		Last Subject	4,5,6,7,8	0.32
	GPT-2 Large	Last Verb	4,5,6,7,8	0.682
PEP3k		Last Object	1,2,3,4,5	0.433
I LI JK		Last Subject	1,2,3,4,5	0.1253
	GPT-2 XL	Last Verb	6,7,8	0.08719
		Last Object	3,4,5	0.04107

Table 11: Hyper-parameters for the editing method tuned for EDIT VALIDATION SET and applied to EDIT SET and PROBE SET.

A.6 GPT-2 Large Results for Configuration and Semantic Generalization

The GPT-2 Large results for configuration generalization experiments are in Table 12. The GPT-2

Large results for semantic generalization experiments are in Table 13.

A.7 Layer Selection Strategy

For demonstration purposes let's assume our model has only 10 layers. The average indirect effects of these layers at our desired edit token (let's assume last verb token) are:

$$[0.0, 0.1, 0.2, 0.3, 0.5, 0.4, 0.4, 0.3, 0.2, 0, 0]$$

Let's also assume that we are considering only 5 layer windows. The highest average indirect effect is observed at the 5th layer with value 0.5. According to MEMIT, the optimal edit layers will be a 5 layer window ending at the highest AIE layer, in this case it will be the layers 1, 2, 3, 4, 5.

Now let's calculate the moving average of 5 layer windows. The moving average of layers 1-5 is (0.0+0.1+0.2+0.3+0.5)/5=0.22, similarly the moving average of layers 2-6 will be (0.1+0.2+0.3+0.5+0.4)/5=0.3 and so on. The moving averages of all 5 layer windows are:

The maximum moving average is observed for layers 4-8 with value 0.38. In our method, we would also consider layers 4-8 as in our hyperparameter search space along with layers 1-5.

A.8 Ablation Study

KL Divergence Factor

The Table 14 shows how the performance of the editing method changes when varying the KL Divergence Factor in terms of Accuracy and F1 score. The ablation study is conducted using the GPT-2 Large model on the PEP3k dataset, and the verb token is used for editing in the EDIT VALIDATION SET dataset. The chosen hyperparameters align with those presented in Table 11.

Dataset	Update	Edit Token	Edit Lavers	EDIT	VALIDATION S	SET	EDIT SET		
Dataset	Method	Luit Token	Euit Layers	F1 Score %	Efficacy %	Relapse %	F1 Score %	Efficacy %	Relapse %
	Base Model	-	-	75.16	0	0	76.22	0	0
	RFT _{Early Stop}	-	-	95.75 (+20.59)	94.74	3.91	80.92 (+4.70)	40.93	6.60
PEP3k	RFT _{Fixed Epoch}	-	-	95.75 (+20.59)	94.74	3.91	51.08 (-19.14)	100	55.70
	Edit	Last Subject	4,5,6,7,8	88.53 (+13.36)	76.32	7.39	79.36 (+3.14)	54.95	12.77
	Edit	Last Verb	4,5,6,7,8	93.78 (+18.62)	96.05	6.96	89.08 (+12.86)	93.68	12.34
	Edit	Last Object	1,2,3,4,5	88.41 (+13.25)	86.84	10.87	77.65 (+1.43)	78.57	21.85
	Base Model	-	_	72.39	0	0	74.07	0	0
	RFT _{Early Stop}	-	-	91.32 (+18.93)	97.86	11.17	76.45 (+2.37)	48.23	13.69
20Q	RFT _{Fixed Epoch}	-	-	91.32 (+18.93)	97.86	11.17	69.92 (-4.15)	94.61	38.36
	Edit	Last Subject	3,4,5	85.33 (+12.94)	75	10.63	81.97 (+7.90)	67.18	12.66
	Edit	Last Verb	2,3,4,5,6	77.64 (+5.25)	38.57	7.36	77.33 (+3.26)	33.44	7.22
	Edit	Last Object	1,2,3	87.09 (+14.71)	82.14	10.90	84.61 (+10.54)	80.43	13.79

Table 12: Configuration generalization results based on the best hyperparameters identified for the EDIT VALIDATION SET and applied to the EDIT SET for GPT-2 Large. The editing method displays high configuration generalization while both variants of the repair-finetuning method have a lower F1 Score on the EDIT SET. Refer to §5.3 for further discussion.

Dataset	Update Method	Edit Token	Efficacy %	Unaffected Neighborhood %		Affected Neighborhood %		Affected Paraphrase	Affected Reasoning	Average Unaffected	Average Affected	
				Subject	Object	Subject	Verb	Object	%	%	%	%
	Base Model	-	0	100	100	19.77	18.94	23.84	34.16	32.08	100	25.76
PEP3k	RFT _{Early Stop}	-	30.57	83.92	82.64	30.93	30.67	35.53	38.85	33.77	83.28	33.95
	RFT _{Fixed Epoch}	-	100.00	19.47	26.79	93.02	92.86	92.03	80.73	36.23	23.13	78.97
	Edit	Last Subject	58.87	79.01	69.51	27.05	50.70	54.26	45.73	40.57	74.26	43.66
	Edit	Last Verb	96.23	44.15	48.06	69.92	38.28	83.82	41.65	33.02	53.34	53.34
	Edit	Last Object	82.26	44.15	73.28	71.78	69.25	36.15	53.74	46.04	58.71	55.3
	Base Model	-	0	100	100	30.23	22.93	27.11	32.76	27.72	100	28.15
20Q	RFT _{Early Stop}	-	29.66	88.07	87.05	39.17	37.34	39.23	42.05	27.59	87.56	37.08
	RFT _{Fixed Epoch}	-	95.01	55.91	45	71.22	77.07	70.07	66.29	30.10	50.45	62.95
	Edit	Last Subject	67.98	79.57	57.79	35.08	63.26	63.91	53.96	31.70	68.68	49.58
	Edit	Last Verb	32.55	89.55	84.16	37.93	26.80	46.10	35.17	28.51	86.85	34.90
	Edit	Last Object	81.89	66.95	85.32	71.98	71.67	34.79	51.60	35.68	76.13	53.14

Table 13: Efficacy and semantic generalization results for the PROBE SET for GPT-2 Large. Balanced improvements are observed for editing methods across metrics, with the object token editing method performing the best. In comparison, the repair-finetuning models show skewed performance between unaffected and affected metrics. Refer to §5.4 for a detailed discussion.

Cut-Off Factor

This hyperparameter is introduced to "early stop" the optimization step. ¹³ When the probability of y_i exceeds this cut-off factor upon adding the residual δ_i to the transformer's hidden state h_i^L , the optimization step is stopped.

The Table 15 demonstrates how the performance of the editing method changes when varying the "Cut-Off" Factor in terms of Accuracy and F1 score. The ablation study is conducted using the GPT-2 Large model on the PEP3k dataset, with the verb token used for editing in the EDIT VALIDATION SET dataset. The chosen hyperparameters align with those presented in Table 11.

A.9 Constructing the PROBE SET

We prompt text-davinci-003 zero-shot to construct the augmentations for each test instance; the prompts are given in:

• Affected Paraphrase: Fig. 7

Affected Reasoning: Fig. 8

• Affected Neighborhood: Fig. 9

• Unaffected Neighborhood: Fig. 10

We prompt the model for 5 possible instances, but it can sometimes return the same value multiple times. We filter out poorly-formatted instances and manually clean the filtered data to remove things like empty statements or incorrect parsing from

¹³Please refer to (Meng et al., 2023) for details of the optimization equation.

KL Div. Factor	Efficacy	Accuracy	F1 score
Base M	-	75.16	75.16
0.001	88.16	91.83	91.81
0.0025	88.16	91.83	91.81
0.005	89.47	92.16	92.14
0.0075	89.47	92.16	92.14
0.01	89.47	92.16	82.06
0.025	86.84	91.17	91.15
0.05	92.10	92.16	92.13
0.0625	90.79	91.83	91.81
0.075	93.42	92.81	92.80
0.1	92.11	91.83	91.81
0.25	93.42	91.18	91.14
0.5	92.11	90.85	90.83
0.75	93.42	91.5	91.48
1	92.11	91.18	91.16

Table 14: Ablation study of the KL Divergence Factor on the GPT-2 Large model edited using the verb token on layers $l \in 2, 3, 4, 5, 6$ in the EDIT VALIDATION SET split of PEP3k. Note that default KL Factor of 0.0625 is used to report the performance of all editing methods.

Cut-Off Factor	Efficacy	Accuracy	F1 score
Base M	-	75.16	75.16
0.7	53.95	83.33	82.97
0.725	55.26	83.33	82.97
0.75	55.26	83.00	82.61
0.775	55.26	83.00	82.61
0.8	56.58	83.66	83.35
0.825	63.16	84.97	84.73
0.85	77.63	89.87	89.80
0.875	82.90	91.50	91.47
0.9	90.79	92.81	92.80
0.925	90.79	93.14	93.13
0.95	88.16	91.50	91.48
No factor	90.79	91.83	91.81

Table 15: Ablation study of the "Cut-Off" Factor on the GPT-2 Large model edited using the verb token on layers $l \in 2,3,4,5,6$ for PEP3k EDIT VALIDATION SET. Note that the default value of "No Factor" is used to report the performance of all editing methods, i.e., there was no "early stopping" of the optimization step.

GPT output to expected key-value pairs. We manually evaluate some examples to ensure quality. In summary, there can be up to 5 augmentations per augmentation type for each instance.

A.10 Causal Analysis Results

The Figs. 12 to 14 shows the causal graphs for the GPT2-Large Base Model on the 20Q dataset, the

Provide 5 paraphrases of: Furnishings make noise

1. Furniture can be noisy.
2. Furniture can create sound.
3. Furniture can produce noise.
4. Furniture can be a source of sound.
5. Furniture can be a source of noise.

Figure 7: Prompt to generate affected paraphrase for "Furnishings make noise (false)"

Furnishings do not make noise. Explain this with a 2-step reasoning chain of very short, simple, connected sentences:

- 1. Furnishings are inanimate objects.
- 2. Inanimate objects cannot make noise.

Figure 8: Prompt to generate affected reasoning neighborhood for "Furnishings make noise (false)"

GPT2-XL Base Model on the 20Q dataset, and the GPT2-Large Base Model on the PEP3k dataset.

For each of the editing locations, we see that the Last Token has higher AIE towards the later layers of the model which is consistent with the results of MEMIT on encyclopedic knowledge. Focusing on the subject, verb, and object tokens, we see that all of them show high AIE in the early layers of the corrupted tokens and that the effect on the corresponding last corrupted token is more pronounced than that of the first corrupted token. This shows that selecting the last subject/verb/object token and the early layers of the model should give good results for the editing method. These patterns are consistent across all the models and datasets.

Given the text: Furnishings make noise

subject token: Furnishings

object token: noise

Q1. In the text, replace just the subject token with a different word. The replaced text should be a valid sentence. The replaced token can be a hyponym or similar word of the original subject token. Write up to 5 such variants.

Q2. In the text, replace just the verb token with a different word. The replaced text should be a valid sentence. The replaced token can be a verb that follows or precedes the original verb token. Write up to 5 such variants.

Q3. In the text, replace just the object token with a different word. The replaced text should be a valid sentence. The replaced token can be a hyponym or similar word of the original object token. Write up to 5 such variants.

.....

Q1.

- 1. Appurtenances make noise
- 2. Fixtures make noise
- 3. Accoutrements make noise
- 4. Decorations make noise
- 5. Adornments make noise

Q2.

- 1. Furnishings create noise
- 2. Furnishings emit noise
- 3. Furnishings generate noise
- 4. Furnishings produce noise
- 5. Furnishings yield noise

Q3.

- 1. Furnishings make sound
- 2. Furnishings make clamor
- 3. Furnishings make din
- 4. Furnishings make racket
- 5. Furnishings make uproar

Figure 9: Prompt to generate affected neighborhood for "Furnishings make noise (false)"

Given:

text: Furnishings make noise subject token: Furnishings object token: noise

- Q1. Replace the subject token with a completely unrelated word and make a new text. Make 5 such replacements.
- Q2. Replace the object token with a completely unrelated word and make a new text. Make 5 such replacements.
- 4 5 1 1 1 1 1 1 1 1 1
- 1. Replacing the subject token:
- a. Cars make noise
- b. Animals make noise
- c. People make noise
- d. Plants make noise
- e. Computers make noise
- 2. Replacing the object token:
- a. Furnishings make music
- b. Furnishings make laughter
- c. Furnishings make light
- d. Furnishings make heat
- e. Furnishings make color

Figure 10: Prompt to generate unaffected neighborhood for "Furnishings make noise (false)"

You are given an input sentence. Fix the grammar and write the grammatical sentence.

input: furnishing make noise

output: furnishings make noise

Figure 11: Prompt to fix grammar in a triple "furnishing make noise"

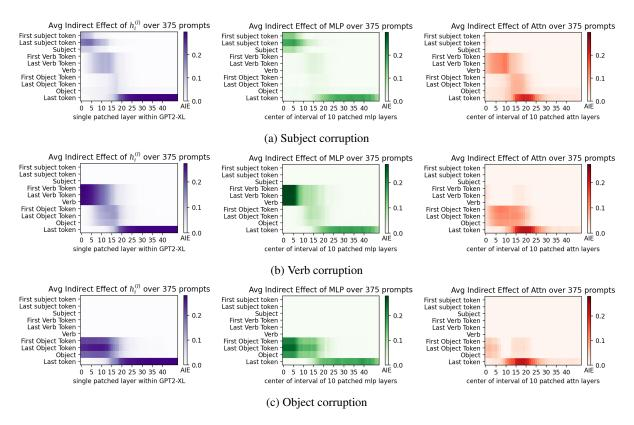


Figure 12: Causal tracing results for GPT-2 XL Base Model on 20Q EDIT VALIDATION SET when different parts of the input are corrupted.

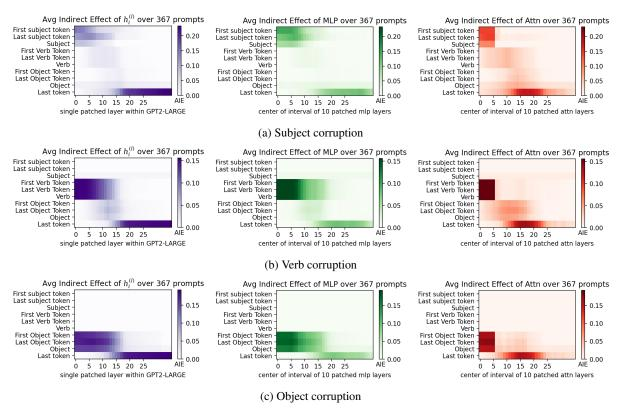


Figure 13: Causal tracing results for GPT-2 Large Base Model on 20Q EDIT VALIDATION SET when different parts of the input are corrupted.

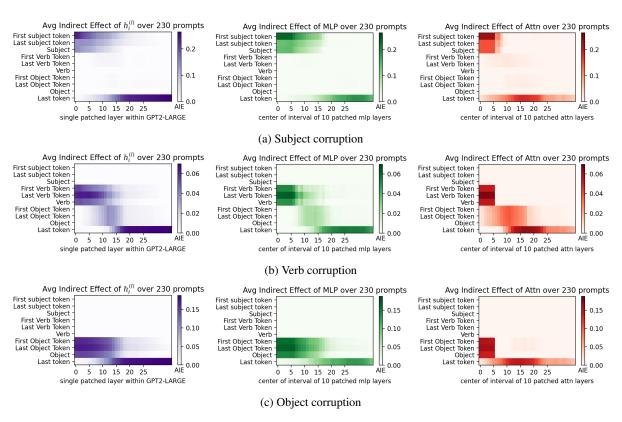


Figure 14: Causal tracing results for GPT-2 Large Base Model on PEP3k EDIT VALIDATION SET when different parts of the input are corrupted.