MEDEVAL: A Multi-Level, Multi-Task, and Multi-Domain Medical Benchmark for Language Model Evaluation

Zexue He^{\diamond}, Yu Wang^{\diamond}, An Yan^{\diamond}, Yao Liu^{\diamond}, Eric Y. Chang^{\diamond , *}, Amilcare Gentili^{\diamond , *}, Julian McAuley^{\diamond}, Chun-Nan Hsu^{\diamond , *, \heartsuit}

[◊]University of California, San Diego, La Jolla, CA, United States

*Veterans Affairs San Diego Healthcare System, San Diego, CA, United States

 $^{\heartsuit}$ Veterans Affairs National Artificial Intelligence Institute, Washington, DC, United States

{zehe, yuw164, ayan, yal004, e8chang}@ucsd.edu

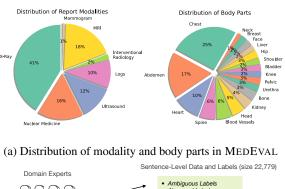
{agentili, jmcauley, chunnan}@ucsd.edu

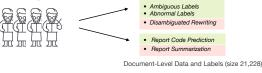
Abstract

Curated datasets for healthcare are often limited due to the need of human annotations from experts. In this paper, we present MEDEVAL, a multi-level, multi-task, and multi-domain medical benchmark to facilitate the development of language models for healthcare. MEDEVAL is comprehensive and consists of data from several healthcare systems and spans 35 human body regions from 8 examination modalities. With 22,779 collected sentences and 21,228 reports, we provide expert annotations at multiple levels, offering a granular potential usage of the data and supporting a wide range of tasks. Moreover, we systematically evaluated 10 generic and domain-specific language models under zero-shot and finetuning settings, from domain-adapted baselines in healthcare to general-purposed state-of-the-art large language models (e.g., ChatGPT). Our evaluations reveal varying effectiveness of the two categories of language models across different tasks, from which we notice the importance of instruction tuning for few-shot usage of large language models. Our investigation paves the way toward benchmarking language models for healthcare and provides valuable insights into the strengths and limitations of adopting large language models in medical domains, informing their practical applications and future advancements¹.

1 Introduction

Recent advanced language models, e.g., GPT-3, ChatGPT, and LLaMa (Touvron et al., 2023a), are effective in various general tasks, suggesting their potential to healthcare use cases, such as alleviating the burden on human experts in decisionmaking and patient care. However, training, adapt-





(b) Multi-task expert labels at multi-granularity

Figure 1: A summary of the multi-level multi-task and multi-domain medical benchmark (MEDEVAL). Classification tasks are highlighted in green and generation tasks are highlighted in red.

ing, and evaluating these models requires highquality domain-specific datasets, which are often challenging to obtain. Previous medical datasets have been collected from healthcare-related literature (Dernoncourt and Lee, 2017; Gupta et al., 2021; Jin et al., 2019b; Banarescu et al., 2013) or web pages on the Internet (McCreery et al., 2020; Ammar et al., 2018). While these datasets are large, they may lack quality with heterogeneous topics (e.g., scientific literature about nutrition may offer limited help in the decision-making process of an X-ray analysis). On the other hand, high-quality clinical data is typically obtained by annotating records from healthcare systems like MIMIC-CXR (Johnson et al., 2019; Yan et al., 2021a). However, such data is either limited in size (Tsatsaronis et al., 2015), or may only cover certain dominant systems and specific domains², such as chest X-rays (John-

¹We will release the data set and source codes at https: //github.com/ZexueHe/MedEval The data set will also be available at the Department of Veterans Affairs Open Data Portal https://www.data.va.gov

 $^{^{2}}$ We use *domain* to describe data sets that are different in distribution, caused by the modality of the examination (e.g.,

son et al., 2016) or eye diseases (Otmakhova et al., 2022). Other approaches involve automatically generating medical corpus using templates (Pampari et al., 2018; Pappas et al., 2018) or using language models (Guo et al., 2023; Tang et al., 2023), but they have been noted to be limited in diversity, complexity, and quality (Gupta et al., 2021).

To tackle the aforementioned challenges and facilitate research in clinical NLP, we introduce MEDEVAL, a large-scale medical benchmark with multi-level curated labels for multiple tasks and multiple domains. MEDEVAL comprises 22,779 sentence-level datapoints from radiology reports, including expert-crafted classification labels (e.g., abnormality identification labels) and ground truth for generation tasks (e.g., disambiguated rewritings). Additionally, we include 21,228 complete reports with expert-annotated medical codes for disease classification (e.g., for ankle radiology studies) and golden output for generation tasks (e.g., summarization of radiology reports). Besides the ability to support multi-tasks at different levels, MEDE-VAL's uniqueness also lies in its diverse data coverage for different body parts (such as chest, foot, and ankle) and different modalities (X-rays, ultrasound, etc.), and the incorporated novel tasks/data that are collected from the U.S. Department of Veterans Affairs (VA) health care system nationwide. To the best of our knowledge, MEDEVAL represents the first expert-curated medical NLP benchmark that is both comprehensive and large-scale. MEDE-VAL will be released to facilitate future research.

We further conduct a comprehensive evaluation of multiple state-of-the-art language model baselines, including domain-adapted PLMs followed by in-domain fine-tuning (e.g., fine-tuned BERT (Devlin et al., 2018)) and general-purposed LLMs utilized with few-shot in-context learning (e.g., Chat-GPT). We evaluate their performance on sentencelevel and document-level NLU and NLG tasks. We observe the effectiveness of both categories of models in different healthcare tasks, with surprisingly comparable performances from LLMs only using few-shot learning to domain-adapted PLMs in certain generation tasks. Our comprehensive evaluation indicates language models are strong candidates in medical tasks whose data is already seen/similar to their training data. Our investigation provides insights into the potentials and

limitations of LLMs in healthcare domains, guiding the appropriate use of LLM-assisted healthcare decision-making systems in the future. Overall, our contributions are summarized as:

- We propose a large-scale medical benchmark, namely MEDEVAL, with a broad coverage for various tasks and domains to facilitate future research in clinical NLP.
- We provide expert annotations for multiple tasks with multi-granularity, from sentence classification and rewriting, to report classification and summarization.
- We systematically evaluate various language models, and shed light on the strengths and weaknesses of these models for healthcare applications.

2 Related Work

Medical Benchmark Existing medical benchmarks are typically collected from the following resources. First, data is crawled from public resources, such as biomedical journals and literature like PubMed Central (PMC) or Semantic Scholar Ammar et al. (2018), or healthcare-related web pages such as MQP (McCreery et al., 2020) which was proposed by collecting COVID-19 FAQs from the Internet. Those data are heterogeneous and may lack relevance for assisting certain clinical purpose.

On the other hand, high-quality benchmarks are extensively collected from real-world healthcare systems, such as the Medical Information Mart for Intensive Care databases (MIMIC (Johnson et al., 2016, 2019, 2023)). Several works have been proposed based on their databases. For instance, MIMIC-CXR (Johnson et al., 2019) is a dataset consisting of pairs of radiology images and reports of chest X-ray exams. MIMIC PERform Dataset (Charlton et al., 2022) comprises physiological signals related to critically-ill patients. Additionally, Edin et al. (2023) collected document summary pairs labeled with diagnosis and procedure codes from Johnson et al. (2023). Though their collection may be one of the most comprehensive, there are many domains not included. A more recent attempt was made to alleviate the incompleteness concern by introducing M3 (Otmakhova et al., 2022), a multi-domain medical benchmark that incorporates multi-level expert annotations. By only considering studies on ophthalmology, M3 offers limited help in providing a fully comprehensive solution.

X-ray, CT, Ultrasound, etc) and examined body parts (e.g., chest, abdomen, etc).

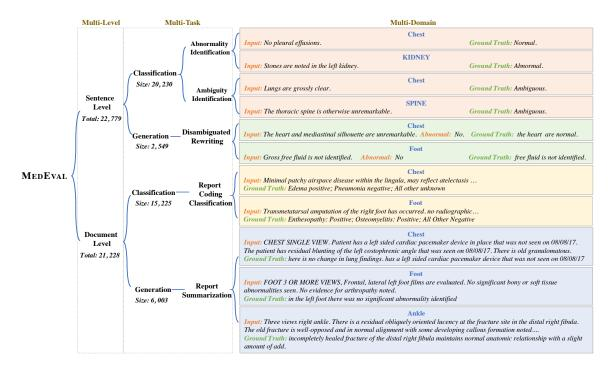


Figure 2: Dataset composition of MEDEVAL. MEDEVAL is a large-scale benchmark composed of 22,779 report sentences and 21,228 reports, covering multiple exam modalities on diverse body parts.

To complement these existing efforts, we collect a large-scale dataset of real medical reports from another healthcare system that offers broader coverage including 35 human body regions from 8 examination modalities (e.g., X-ray, CT, etc.).

Language Models for Healthcare Large pretrained language models are being widely adopted to solve healthcare tasks. One line of research involves adapting general language models to the biomedical domain through continuous training on domain-specific data and tasks. For instance, Yan et al. (2021b) enhanced BERT with contrastive learning for chest report generation. ClinicBERT (Huang et al., 2019) was proposed by continuously training BERT on clinic notes using masked language modeling, and Yan et al. (2022) developed RadBERT by continuously training BERT on a vast collection of radiology reports. Other adaptations of BERT, such as BioBERT (Lee et al., 2020), Blue-BERT (Peng et al., 2019), SciBERT (Beltagy et al., 2019), and BioMegatron (Shin et al., 2020), involved training on large publicly available medical corpora like PubMed or Semantic Scholar. Furthermore, LLMs of alternative architectures have also been employed, including BioELMo (Jin et al., 2019a), BioBART (Yuan et al., 2022), and BioMed-RoBERTa (Gururangan et al., 2020a). Another research direction capitalizes on the generalization capabilities of recent LLMs, where biomedical problems are addressed through prompting LLMs in zero-shot or few-shot settings. This approach has been utilized in various applications, such as medical report summarization (Otmakhova et al., 2022), medical writing (Biswas, 2023), and medical named entity recognition (Hu et al., 2023), etc.

In this work, we propose MEDEVAL, a multilevel data with curated annotations at various granularity to comprehensively evaluate the strengths and limitations of LMs in healthcare.

3 Dataset Design

MEDEVAL (shown in Figure 2) is designed with multiple NLU and NLG tasks at both the sentence and document levels, based on medical data collected from two different healthcare databases. Our data covers diverse combinations of human body parts and examination modalities. We first introduce the data sources where we collected the text input (Section 3.1). Then we present the expertannotated ground truth labels³ created by our medical team⁴ (Section 3.2).

³We use "ground truth labels" to represent both discriminative labels for NLU and golden sentences for NLG tasks.

⁴See description of the medical team in Appendix A.3.

Disease Codes of MEDEVAL									
Enlarged Cardiomediastinum	Cardiomegaly	Lung Opacity	Lung Lesion						
Edema	Consolidation	Atelectasis	Pneumothoray						
Pleural Effusion	Pleural Other	Support Devices	Pneumonia						
Dislocation	Osteonecrosis	Fracture	Gout						
Metatarsus Primus Varus	Gas	Swelling	Psoriasis						
Enthesopathy	Hammer Toe	Osteomyelitis	Mass						
Arthritis	Pes Planus	Rheumatoid	Cppd						
Hardware	Erosion	Pes Cavus	Coalition						
Subluxation	Fracture	Nodule	Rupture						
Hallux Valgus	Pneumonia	Arthritis	No Finding						

Table 1: Report disease codes covered in MEDEVAL.

3.1 Input Data Composition

Sentence-Level Corpora The sentence-level corpora used in this study are sourced from two well-constructed datasets: the sentence-level OpenI-annotated dataset (Demner-Fushman et al., 2016), which consists of sentences from chest studies, and the VA-annotated dataset (He et al., 2023b), which includes sentences about different body parts examined by different modalities. These datasets have undergone de-identification, completion of missing terms and uniqueness checks. More details about the data preprocessing is given in Appendix A. We use the officially released versions of the OpenI-annotated and VA-annotated datasets. In addition, we provide new annotations for sentence-level tasks on these data sources.

Report-Level corpora We collect the raw radiology reports from two distinct sources: (1) text corpus from MIMIC-CXR, which comprises records related to human chests (Johnson et al., 2019), (2) text corpus from the databases of a nationwide government healthcare system. We randomly collect data points about different body parts and exam modalities, resulting in multiple domains under different data distributions. The distribution of the domain is illustrated in Figure 1. The collected data are processed with automatic de-identification, followed by a thorough human inspection to verify that no private information about patients or doctors is disclosed or hinted at in the text. We also employ an offline paraphrasing tool (Damodaran, 2021) to revise the text data collected from the second source. The paraphrasing is followed by another human inspection to filter out any unqualified records where the rewriting deviates significantly from the original report. The resulting data set can be considered "synthesized" and containing no privacy information but retaining realistic clinical conditions as the source data.

For each evaluation task, we split the data in a ratio of 7:1:2 for train/validate/test.

3.2 Expert Labels and Evaluation Tasks

3.3 Sentence-level Labels

NLU Tasks Identifying sentences with certain diagnostic properties is a practical use case in a real-world healthcare system. For example, identifying if a report sentence implies an abnormal finding about the patient or not. To test if language models can capture the medical semantics of single sentences, we first include abnormal sentence identification into our evaluation pool. We use the sentence-level corpora and the associated abnormality labels to classify abnormal sentences.

Ambiguous sentences appear in radiology reports mainly due to the use of medical jargon whose meaning is different from daily usage, contradictory findings within the same sentence, or grammatical errors that mislead interpretation (He et al., 2023b). Accurate identification of such sentences is crucial, as they impede patients' comprehension of diagnostic decisions, leading to potential treatment delays and irreparable consequences. To the best of our knowledge, as a novel task proposed recently, current LMs may not readily include such a task into its pre-training stage. Therefore, evaluation of this task allows us to investigate how language models perform when the tasks are unfamiliar. We leverage the report sentences and their associated ambiguous labels, and our medical team re-examined and re-annotated the labels for ambiguous sentences.

NLG Task Expanding beyond the previous ambiguous sentence identification, we include the task of sentence disambiguation as a sentence-level generation task. Proposed in He et al. (2023b), sentence disambiguation aims to rewrite an ambiguous sentence in a way that its diagnostic findings are more explicitly expressed while at the same time, the original content of the report sentence is faithfully maintained. This requires rewritten sentences to avoid the change of the original pathological findings or introducing new findings. Similar to ambiguous sentence identification, disambiguated rewriting presents a challenging generation task, not only because both the data and task formulation are not likely to be covered in the pre-training stage of existing language models, but also because there are two objectives that need to be optimized at the same time. In this task, based on the ambiguous sentences and their associated diagnostic labels, our medical team manually created the disambiguated rewritings as the ground truth.

3.4 Document-level Labels

NLU Task To access if language models can capture the key findings of a radiology report, we consider Report Codes Prediction as an evaluation task. This task involves categorizing reports into specific diagnostic codes based on the mentioned pathological findings. Therefore, different from sentencelevel abnormality identification, this task requires a multi-label multi-class classification. Our medical team manually labels the medical codes of each report. Detailed information regarding the codes is provided in Table 1. More details about the expertlabeling procedure are provided in Appendix A.

NLG Task Automatic medical summarization plays a crucial role in healthcare literature, by providing concise summaries, it saves time and manual effort for medical professionals when assessing the effectiveness of medical interventions. In our evaluation, we include report summarization as a task to assess the generation capability of language models. The *impression* section in each report serves as a summary that captures the supportive evidence for clinical decisions. To ensure data quality, we conduct a manual inspection of all collected <report, impression> pairs, filtering out any pairs where the impression does not align with the corresponding report. It is worth noting that the curated parallel data of reports and summaries provide valuable support for future work in related fields.

3.5 Evaluated Language Models

We evaluate two categories of language models with MEDEVAL⁵: (1) domain-adapted pre-trained language models (Adapted PLMs), which are trainable models adapted on certain domain data, and (2) general-purpose large language models (Prompted LLMs) which are used by zero/few-shot prompting.

3.5.1 Domain-adapted PLMs

Recent literature found it is effective to adapt pretrained language models to certain narrow domains such as biomedical text by a continued training step on domain-specific data (Gururangan et al., 2020a), following which we take a pre-trained (or generally adapted) language model, and test it on the MEDEVAL test set. We also fine-tuned the models from this category to customize it to fit the tasks of MEDEVAL, with their corresponding training data. For NLU tasks at both levels, we follow the evaluation setting of Yan et al. (2022) and investigate how: **BERTbase** (Devlin et al., 2018), **RadBERT** (Yan et al., 2022), **BioBERT** (Lee et al., 2020), **clinicalBERT** (Huang et al., 2019), **BlueBERT** (Peng et al., 2019), and **BioMed-ReBERTa-base** (Gururangan et al., 2020b) perform on MEDEVAL. More details about those models are included in Section 2.

For the sentence-level NLG task, we follow the the setting of He et al. (2023b) by evaluating: (1) **style transformer** (Dai et al., 2019) which transfers the original sentence into a less ambiguous style, (2) **PPLM** (Dathathri et al., 2020) which adds perturbation to LM to move the (re-)generation towards a less ambiguous direction, (3) **DEPEN** (He et al., 2021a) which is built upon PPLM and only re-generates ambiguous tokens detected before, and (4) **MedDEPEN** (He et al., 2023b), a biomedical-adapted DEPEN by introducing contrastive pre-training. Each work has included a transformer-based language model. We refer the reader to the original papers for more details.

For the document-level NLG task, we follow the setting of Yan et al. (2022) and customize previously adapted BERT-based models used before for the summarization task.

3.5.2 Prompted LLMs

We include the following general-purpose large language models to test their generalization in the healthcare domain: (1) **GPT3**: GPT-style large language models with 175B parameters (Brown et al., 2020). We use davinci-003. (2) **Chat-GPT**⁶: GPT-style large language model trained with Reinforcement Learning from Human Feedback (RLHF). We use GPT3.5-turbo. (3) **Vicuna-7B** (Chiang et al., 2023): The finetuned version of LLaMa-7B (Touvron et al., 2023a) with 70K user-shared ChatGPT conversations, which is capable of generating more detailed and well-structured answers. (4) **BioMedLM**⁷: a 2.7B GPT-style language model trained exclusively on biomedical abstracts and papers from The Pile(Gao et al., 2020).

We prompt those LLMs under zero/few-shot settings, where we randomly select the examples from the training set of each task to compose prompts 5

⁵The results presented are based on models evaluated as of the time of paper acceptance. We've added more results (e.g., on GPT4, LLaMa2, etc.) and will continue to include the newest ones in the Appendix E.

⁶https://openai.com/blog/chatgpt

⁷https://crfm.stanford.edu/2022/12/15/ biomedlm.html

M	odels	Che	est	Miscellaneous Domains		
10			Ambiguity \uparrow	Abnormality↑	Ambiguity ↑	
	BERT	0.9791	0.9893	0.9607	0.9749	
	RadBERT	0.9794	0.9869	0.9640	0.9813	
A dense d DI Me de	BioBERT	0.9791	0.9862	0.9614	0.9743	
Adapted PLMs with	ClinicalBERT	0.9809	0.9874	0.9588	0.9736	
Fine-Tuning	BlueBERT	0.9803	0.9867	0.9601	0.9775	
	BioMed-ReBERTa	0.9569	0.9758	0.9776	0.9788	
	zero-shot ChatGPT	0.9277	0.6584	0.8880	0.5206	
	few-shot ChatGPT	0.9498	0.5831	0.9099	0.5354	
	zero-shot GPT-3	0.8762	0.8742	0.8243	0.6448	
LLMs Prompted by	few-shot GPT-3	0.9215	0.8320	0.9054	0.6371	
Zero/Few Shot	zero-shot Vicuna-7B	0.6987	0.2130	0.7261	0.3739	
	few-shot Vicuna-7B	0.8071	<u>0.0785</u>	0.8166	0.2844	
	zero-shot BioMed LM	0.6679	0.3485	0.6273	0.3726	
	few-shot BioMedLM	0.7905	0.6804	0.7638	0.6804	

Table 2: Evaluation (accuracy) over two categories of PLMs on abnormality identification and ambiguity identification tasks (sentence-level NLU). **Bold**: the highest performance. <u>Underlined</u>: the lowest.

	Model		Chest		Misc	ellaneous Domains	
	inoder	$\begin{array}{c} \hline \textbf{Disambiguation} \\ \Delta Acc_{am} \uparrow \end{array}$	Content Distortion $\Delta Acc_{ab} \downarrow$	BLEU4 ↑		Content Distortion $\Delta Acc_{ab} \downarrow$	BLEU4 ↑
Adapted PLMs	Style Transfer	0.5010	0.0510	27.92	0.3110	0.2350	31.17
with	PPLM	0.3860	0.1150	57.88	0.2700	0.1460	60.14
	DEPEN	0.5000	0.0520	60.48	0.3530	0.0470	67.86
Fine-Tuning	MedDEPEN	0.4960	0.0320	57.88	0.4810	0.0090	68.88
	zero-shot ChatGPT	0.6337	-0.0297	60.73	0.6539	0.1483	60.64
	few-shot ChatGPT	0.5875	0.0000	68.92	0.6370	0.0815	67.98
LLMs Prompted	zero-shot GPT-3	0.6799	-0.0132	61.78	0.8022	0.1528	61.05
	few-shot GPT-3	0.6139	0.0000	76.33	0.7146	0.0607	77.09
by Zana (Farry Shota	zero-shot Vicuna-7B	0.6230	0.0693	66.65	0.6771	<u>0.3653</u>	64.64
Zero/Few Shots	few-shot Vicuna-7B	0.5311	<u>0.1914</u>	62.55	0.4811	0.2739	63.72
	zero-shot BioMed LM	0.2211	0.0066	23.40	0.1528	0.1416	24.11
	few-shot BioMed LM	<u>0.1386</u>	-0.0262	23.30	0.3933	0.3640	23.48

Table 3: Evaluation on disambiguated rewriting Tasks (sentence-level NLG). We report the disambiguation score, content distortion score (where smaller content distortion indicates higher fidelity), and BLEU4 score. **Bold**: the best performance. <u>Underlined</u>: the worst.

times. We report the test results with the prompts which obtain optimal results on the validation set. See Appendix C for more details.

3.6 Evaluation Metrics

For NLU tasks, we report classification metrics including accuracy and F1 scores. For NLG tasks, we report BLEU and ROUGE scores with respect to the ground truths labeled by our medical team. For sentence-level generation tasks (i.e., rewriting), to evaluate the objective of disambiguation, we follow the setting of He et al. (2023b) to report accuracy decrements of the ambiguity classifier (ΔAcc_{am}) as the disambiguation metric. To evaluate the rewriting fidelity, we report the content distortion score, which is defined as the decrement of the accuracy from an abnormality classifier (ΔAcc_{ab}) . Therefore, higher distortion indicates a lower content fidelity.

4 Results and Discussion

In this section, We first present the results for sentence-level NLU tasks (Ambiguity Identification and Abnormality Identification) in Table 2, then sentence-level NLG task (Disambiguated Rewriting) in Table 3, finally document-level NLU (Code Prediction) and NLG (Report Summarization) tasks in Table 4 and Table 5.

The Effectiveness of Instruction Tuning While BioMed LM is the first large language model customized for the biomedical domain, we observe that it does not outperform adapted PLMs and most prompted LLMs in the majority of tasks. Particu-

Model		Ches	st	Foot		Ankle	
	Widder	avg Accuracy ↑	avg EMR ↑	avg Accuracy	avg EMR ↑	avg Accuracy ↑	avg EMR ↑
	BERT	0.8779	0.2263	0.9754	0.5635	0.9787	0.6141
	RadBERT	0.8785	0.1941	0.9710	0.4910	0.9773	0.5710
Adapted PLMs	BioBERT	0.8782	0.2400	0.9750	0.5617	0.9801	0.6266
with	ClinicalBERT	0.8780	0.2341	0.9731	0.5372	0.9798	0.6224
Fine-Tuning	BlueBERT	0.8843	0.2380	0.9703	0.5939	0.9761	0.5752
	BioMed-ReBERTa	0.8579	0.1415	0.9692	0.4631	0.9752	0.5522
	zero-shot ChatGPT	0.5272	0.1024	0.9621	0.4449	0.9660	0.4491
	few-shot ChatGPT	0.6485	0.1951	0.9621	0.4186	0.9690	0.4875
	zero-shot GPT-3	0.2744	0.1424	0.9621	0.4449	0.1887	0.6273
LLMs Prompted	few-shot GPT-3	0.8160	0.1805	0.9617	0.4186	0.9691	0.4908
by Zero/Few Shots	zero-shot Vicuna-7B	0.8216	0.0672	0.9617	0.4186	0.9691	0.4908
	few-shot Vicuna-7B	0.8228	0.0782	<u>0.5156</u>	<u>0.1041</u>	0.9122	<u>0.4153</u>
	few-shot BioMed LM	0.8320	0.0689	0.9667	0.4664	0.9719	0.4980

Table 4: Evaluation on report codes prediction Task (Document-level NLU). We report the average accuracy over all classes of diseases and the exact match rate (EMR) between predictions and labels. **Bold**: the highest performance. <u>Underlined</u>: the lowest.

	Model	Miscellaneous Domains					
		ROUGE-1↑	ROUGE-2↑	ROUGE-L↑	$\operatorname{Sum} \uparrow$	BLEU4↑	
	BERT	20.48	7.46	18.57	46.52	30.28	
	RadBERT	20.96	7.63	18.90	47.50	30.77	
A dopted DLMa	BioBERT	20.79	7.62	18.78	47.19	30.49	
Adapted PLMs with	ClinicalBERT	21.22	7.85	19.18	48.26	30.81	
	BlueBERT	20.83	7.78	18.90	47.51	30.93	
Fine-Tuning	BioMed-ReBERTa	21.19	7.85	19.14	48.18	30.88	
	zero-shot ChatGPT	24.64	7.97	22.05	54.66	32.30	
	few-shot ChatGPT	24.96	8.43	22.23	55.62	35.43	
LIM. Duranted	zero-shot GPT-3	24.06	8.67	21.52	54.24	24.43	
LLMs Prompted	few-shot GPT-3	24.73	9.14	22.16	56.03	34.72	
by Zaro/Fay: Shota	zero-shot Vicuna-7B	20.93	6.96	18.71	46.60	20.94	
Zero/Few Shots	few-shot Vicuna-7B	21.42	7.26	19.22	47.90	22.00	
	zero-shot BioMed LM	17.70	5.11	16.49	39.30	15.43	
	few-shot BioMed LM	<u>12.15</u>	<u>3.50</u>	<u>11.22</u>	26.87	20.27	

Table 5: Evaluation on report summarization task (Document-level NLG). We report the Rouge scores and BLEU4 scores. **Bold**: the highest performance. <u>Underlined</u>: the lowest.

larly, BioMed LM has been found to be the weakest performer in tasks such as sentence identification, disambiguated rewriting, and report summarization. We would like to highlight that, unlike other prompted LLMs such as ChatGPT, GPT-3, and Vicuna, BioMed LM lacks an Instruction Tuning step in its model training. This omission significantly impacts BioMed LM's ability to generate replies following the instructions from the given options. In zero-shot NLU tasks, only 40% of the test cases receive appropriate responses at the sentence level and the qualified rate drops to less than 1% at the document level (so we did not report the results in Table 4). In few-shot report codes prediction, the document-based prompts often exceed BioMed LM's maximum threshold of 1024 tokens, resulting in query errors. In generation tasks, BioMed LM keeps returning irrelevant text. Our manual inspection reveals that the outputs rarely adhere

to the given instructions in prompts or address the queries. This is further supported by the remarkably low BLEU or ROUGE scores in Table 3 and Table 5. We provide more discussions in Appendix D.1. These findings underscore the significance of Instruction Tuning and establish it as a crucial step when adapting prompted LLMs for specialized applications like healthcare decision-making.

In the remainder of this section, we focus on addressing more intriguing questions based on average performance across a range of baselines (e.g., the average accuracy of adapted PLMs versus prompted LLMs), where we exclude BioMed LM from further consideration.

Discussion on Task Type and Granularity In this section, we aim to determine the proficiency of language models at different levels and tasks. To achieve this, we begin by calculating the average accuracy scores of all adapted PLM baselines and

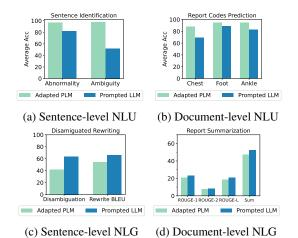


Figure 3: Average performance of adapted PLM and

prompted LLM on different tasks and at different levels.

Model	Ab	normality ↑	An	ıbiguity ↑
	Chest	Miscellaneous	Chest	Miscellaneous
Adapted PLM Prompted LLM	0.9758 0.8635	0.9526 0.8451	0.9836 0.5399	0.9621 0.4893

Table 6: Average accuracy of adapted PLMs and prompted LLMs in NLU over different domains

prompted LLM baselines in sentence identification tasks. Similarly, we compute the average accuracy of adapted PLM and prompted LLM baselines in a document-level code classification task.

First, examining the results presented in Figure 3, we observe that both adapted PLMs and prompted LLMs perform relatively similarly across different data levels. However, it becomes apparent that adapted PLMs outperform prompted LLMs in NLU tasks, no matter whether it's on the sentence or document level. This suggests that fine-tuning provides a more effective means of injecting specific knowledge about narrow domains or tasks. On the other hand, consistently superior performance of prompted LLMs compared to adapted PLMs is observed in generation tasks, at both the sentence and document levels. This can be attributed to multiple advantages of large-scale pre-training such as a larger model size or the benefits HFRL in the LLMs we utilized, such as ChatGPT. These models demonstrate a capability to generate language that is more akin to human-like expressions, thereby achieving better generation scores. These imply that fine-tuning PLM models can be a viable choice for NLU tasks, while prompting-based LLMs may be more suitable when healthcare professionals require an AI writer to help their work.

Model Family	# shot	NLU (Acc	curacy^)	NLG (BLEU [↑])			
	" shot	Individual	Average	Individual	Average		
ChatGPT	0-shot Few-shot	0.78 0.79	0.79	51.22 43.08	47.15		
GPT-3	0-shot Few-shot	0.66 0.86	0.76	49.08 62.71	55.90		
Vicuna-7B	0-shot Few-shot	0.71 0.75	0.73	50.74 49.42	50.08		
Average	0-shot Few-shot	0.72 0.80		****		50.3 51.7	•

Table 7: Average accuracy and BLEU of various LM families with zero/few shots.

Common v.s. Rare Domains In Table 6, we explore the impact of the domain on language models in the healthcare field. We compute the average accuracy of adapted PLMs and prompted LLMs in abnormality identification v.s. ambiguity identification. We consistently observe higher performance from both adapted PLMs and prompted LLMs when working with data from the chest domain compared to miscellaneous domains. This superior performance can be attributed to the similarity between the chest data we tested and the pre-training data of the language models - chestrelated healthcare text is widely available in the public domain and can be included in the training corpus of PLMs. Similarly, LMs are expected to excel in abnormality identification tasks, which are a common research topic in current literature.

The most challenging scenario arises when both the data and task are unseen, specifically in the case of ambiguous identification within the miscellaneous domain. In such situations, there are limited or no examples available in the public domain. Therefore, querying language models with (zero) few-shot learning proves to be less effective.

Family of LLMs and Few Shot Learning In this analysis, we examine the behavior of different language models (LLMs) with varying numbers of shots across different tasks. We calculate the average accuracy of ChatGPT, GPT3, and Vicuna-7B in NLU tasks and the average BLEU scores in NLG tasks. Additionally, we consider the average performance achieved in zero-shot or few-shot settings (Table 7). From the table, it is evident that in most cases, providing additional examples assists LMs in making predictions for NLU tasks. However, in NLG tasks, no consistent trend is observed, indicating the need for further research to discover optimal prompts. We do not observe a clear advantage of any specific LLM family over others, suggesting

that the choice of the optimal LLM family for a given task may vary on a case-by-case basis.

5 Conclusion

We introduce MEDEVAL, a multi-task, multi-level, and multi-domain medical benchmark designed to serve as a comprehensive testbed for advanced language models. Through extensive evaluation experiments, we thoroughly analyze the capabilities and limitations of current LLMs in tackling various medical tasks, such as the effectiveness of instruction tuning and the performance disparities between adapted and prompted LMs in NLU and NLG tasks. Our findings provide valuable insights and serve as a handbook for future research in utilizing LLMs to enhance healthcare practices.

6 Limitations

In our efforts to provide a comprehensive testbed for current advanced language models, we have included multiple tasks. However, we acknowledge that there may be other tasks of interest that could have been analyzed, such as medical named entity recognition, multi-document report summarization, etc. We plan to expand the range of test tasks in future iterations of the MEDEVAL benchmark. We'd like to note that due to computing constraints, we were unable to evaluate some large language models such as Vicuna-60B or OPT-175B (Zhang et al., 2022). Our evaluation was focused on popular large language models with reasonably large sizes. In future work, we consider addressing this limitation by incorporating these larger language models into our testbed.

7 Ethics Statement

Our data underwent a rigorous de-identification process and were carefully reviewed by human evaluators following strict anonymization criteria. Moreover, the collection of data from real-world healthcare systems has received the necessary IRB approval (DC VAMC protocol 1736644, VASDHS IRB protocol 200086), ensuring compliance with ethical standards. To further ensure ethical usage, before inputting the data into large language models, including commercial ones like ChatGPT, we conducted data synthesis and subjected it to additional human inspection. These steps were taken to address any potential ethical concerns associated with the data. It is important to highlight that the responsible and safe usage of biomedical data is a critical requirement in AI for healthcare, especially in the use case of large language models which are noticed to suffer from different kinds of potential harms (Leino et al., 2019; Lloyd, 2018; He et al., 2021b; Xu et al., 2022; He et al., 2022) and weaknesses (Ribeiro et al., 2020; Stuart-Ulin, 2018; He et al., 2023a). Therefore, we strongly recommend that our benchmark be used in conjunction with expert auditing to ensure the highest level of safety in real-world applications.

Acknowledgments

The authors would like to thank NVIDIA corporation for the award of two RTX A6000 GPUs to CNH through the Applied Research Accelerator Program.

References

- Waleed Ammar, Dirk Groeneveld, Chandra Bhagavatula, Iz Beltagy, Miles Crawford, Doug Downey, Jason Dunkelberger, Ahmed Elgohary, Sergey Feldman, Vu Ha, et al. 2018. Construction of the literature graph in semantic scholar. In Proceedings of the 2018 Conference of the North American Chapter of the Association for Computational Linguistics: Human Language Technologies, Volume 3 (Industry Papers), pages 84–91.
- Laura Banarescu, Claire Bonial, Shu Cai, Madalina Georgescu, Kira Griffitt, Ulf Hermjakob, Kevin Knight, Philipp Koehn, Martha Palmer, and Nathan Schneider. 2013. Abstract meaning representation for sembanking. In *Proceedings of the 7th linguistic annotation workshop and interoperability with discourse*, pages 178–186.
- Iz Beltagy, Kyle Lo, and Arman Cohan. 2019. Scibert: A pretrained language model for scientific text. *arXiv preprint arXiv:1903.10676*.
- Som Biswas. 2023. Chatgpt and the future of medical writing.
- Tom Brown, Benjamin Mann, Nick Ryder, Melanie Subbiah, Jared D Kaplan, Prafulla Dhariwal, Arvind Neelakantan, Pranav Shyam, Girish Sastry, Amanda Askell, et al. 2020. Language models are few-shot learners. Advances in neural information processing systems, 33:1877–1901.
- Peter H Charlton, Kevin Kotzen, Elisa Mejía-Mejía, Philip J Aston, Karthik Budidha, Jonathan Mant, Callum Pettit, Joachim A Behar, and Panicos A Kyriacou. 2022. Detecting beats in the photoplethysmogram: benchmarking open-source algorithms. *Physiological Measurement*, 43(8):085007.

- Wei-Lin Chiang, Zhuohan Li, Zi Lin, Ying Sheng, Zhanghao Wu, Hao Zhang, Lianmin Zheng, Siyuan Zhuang, Yonghao Zhuang, Joseph E. Gonzalez, Ion Stoica, and Eric P. Xing. 2023. Vicuna: An opensource chatbot impressing gpt-4 with 90%* chatgpt quality.
- Ning Dai, Jianze Liang, Xipeng Qiu, and Xuanjing Huang. 2019. Style transformer: Unpaired text style transfer without disentangled latent representation. In *Proceedings of the 57th Annual Meeting of the Association for Computational Linguistics*, pages 5997– 6007, Florence, Italy. Association for Computational Linguistics.
- Prithiviraj Damodaran. 2021. Parrot: Paraphrase generation for NLU. https://github.com/ PrithivirajDamodaran/Parrot_Paraphraser.
- Sumanth Dathathri, Andrea Madotto, Janice Lan, Jane Hung, Eric Frank, Piero Molino, Jason Yosinski, and Rosanne Liu. 2020. Plug and play language models: A simple approach to controlled text generation. In International Conference on Learning Representations.
- Dina Demner-Fushman, Marc D Kohli, Marc B Rosenman, Sonya E Shooshan, Laritza Rodriguez, Sameer Antani, George R Thoma, and Clement J McDonald. 2016. Preparing a collection of radiology examinations for distribution and retrieval. *Journal of the American Medical Informatics Association*, 23(2):304–310.
- Franck Dernoncourt and Ji Young Lee. 2017. Pubmed 200k rct: a dataset for sequential sentence classification in medical abstracts. *IJCNLP 2017*, page 308.
- Jacob Devlin, Ming-Wei Chang, Kenton Lee, and Kristina Toutanova. 2018. Bert: Pre-training of deep bidirectional transformers for language understanding. *arXiv preprint arXiv:1810.04805*.
- Joakim Edin, Alexander Junge, Jakob D Havtorn, Lasse Borgholt, Maria Maistro, Tuukka Ruotsalo, and Lars Maaløe. 2023. Automated medical coding on mimiciii and mimic-iv: A critical review and replicability study. *arXiv preprint arXiv:2304.10909*.
- Leo Gao, Stella Biderman, Sid Black, Laurence Golding, Travis Hoppe, Charles Foster, Jason Phang, Horace He, Anish Thite, Noa Nabeshima, et al. 2020. The pile: An 800gb dataset of diverse text for language modeling. *arXiv preprint arXiv:2101.00027*.
- Zhen Guo, Peiqi Wang, Yanwei Wang, and Shangdi Yu. 2023. Dr. llama: Improving small language models in domain-specific qa via generative data augmentation. *arXiv preprint arXiv:2305.07804*.
- Vivek Gupta, Prerna Bharti, Pegah Nokhiz, and Harish Karnick. 2021. Sumpubmed: Summarization dataset of pubmed scientific articles. In Proceedings of the 59th Annual Meeting of the Association for Computational Linguistics and the 11th International Joint Conference on Natural Language Processing: Student Research Workshop, pages 292–303.

- Suchin Gururangan, Ana Marasović, Swabha Swayamdipta, Kyle Lo, Iz Beltagy, Doug Downey, and Noah A Smith. 2020a. Don't stop pretraining: Adapt language models to domains and tasks. In *Proceedings of the 58th Annual Meeting of the Association for Computational Linguistics*, pages 8342–8360.
- Suchin Gururangan, Ana Marasović, Swabha Swayamdipta, Kyle Lo, Iz Beltagy, Doug Downey, and Noah A. Smith. 2020b. Don't stop pretraining: Adapt language models to domains and tasks. In *Proceedings of ACL*.
- Zexue He, Bodhisattwa Prasad Majumder, and Julian McAuley. 2021a. Detect and perturb: Neutral rewriting of biased and sensitive text via gradient-based decoding. In *Findings of the Association for Computational Linguistics: EMNLP 2021*, pages 4173– 4181, Punta Cana, Dominican Republic. Association for Computational Linguistics.
- Zexue He, Bodhisattwa Prasad Majumder, and Julian McAuley. 2021b. Detect and perturb: Neutral rewriting of biased and sensitive text via gradient-based decoding. In *Findings of the Association for Computational Linguistics: EMNLP 2021*, pages 4173– 4181.
- Zexue He, Marco Tulio Ribeiro, and Fereshte Khani. 2023a. Targeted data generation: Finding and fixing model weaknesses. *arXiv preprint arXiv:2305.17804*.
- Zexue He, Yu Wang, Julian McAuley, and Bodhisattwa Prasad Majumder. 2022. Controlling bias exposure for fair interpretable predictions. In *Findings of the Association for Computational Linguistics: EMNLP 2022*, pages 5854–5866, Abu Dhabi, United Arab Emirates. Association for Computational Linguistics.
- Zexue He, An Yan, Amilcare Gentili, Julian McAuley, and Chun-Nan Hsu. 2023b. "Nothing abnormal": Disambiguating medical reports via contrastive knowledge infusion. In *Proceedings of the 37th AAAI Conference on Artificial Intelligence*. ArXiv preprint arXiv:2305.08300.
- Yan Hu, Iqra Ameer, Xu Zuo, Xueqing Peng, Yujia Zhou, Zehan Li, Yiming Li, Jianfu Li, Xiaoqian Jiang, and Hua Xu. 2023. Zero-shot clinical entity recognition using chatgpt. arXiv preprint arXiv:2303.16416.
- Kexin Huang, Jaan Altosaar, and Rajesh Ranganath. 2019. Clinicalbert: Modeling clinical notes and predicting hospital readmission. *arXiv preprint arXiv:1904.05342*.
- Jeremy Irvin, Pranav Rajpurkar, Michael Ko, Yifan Yu, Silviana Ciurea-Ilcus, Chris Chute, Henrik Marklund, Behzad Haghgoo, Robyn Ball, Katie Shpanskaya, et al. 2019. Chexpert: A large chest radiograph dataset with uncertainty labels and expert comparison. In *Proceedings of the AAAI conference on artificial intelligence*, volume 33, pages 590–597.

- Qiao Jin, Bhuwan Dhingra, William W Cohen, and Xinghua Lu. 2019a. Probing biomedical embeddings from language models. *NAACL HLT 2019*, page 82.
- Qiao Jin, Bhuwan Dhingra, Zhengping Liu, William Cohen, and Xinghua Lu. 2019b. Pubmedqa: A dataset for biomedical research question answering. In Proceedings of the 2019 Conference on Empirical Methods in Natural Language Processing and the 9th International Joint Conference on Natural Language Processing (EMNLP-IJCNLP), pages 2567–2577.
- Alistair EW Johnson, Lucas Bulgarelli, Lu Shen, Alvin Gayles, Ayad Shammout, Steven Horng, Tom J Pollard, Benjamin Moody, Brian Gow, Li-wei H Lehman, et al. 2023. Mimic-iv, a freely accessible electronic health record dataset. *Scientific data*, 10(1):1.
- Alistair EW Johnson, Tom J Pollard, Nathaniel R Greenbaum, Matthew P Lungren, Chih-ying Deng, Yifan Peng, Zhiyong Lu, Roger G Mark, Seth J Berkowitz, and Steven Horng. 2019. Mimic-cxr-jpg, a large publicly available database of labeled chest radiographs. *arXiv preprint arXiv:1901.07042*.
- Alistair EW Johnson, Tom J Pollard, Lu Shen, Li-wei H Lehman, Mengling Feng, Mohammad Ghassemi, Benjamin Moody, Peter Szolovits, Leo Anthony Celi, and Roger G Mark. 2016. Mimic-iii, a freely accessible critical care database. *Scientific data*, 3(1):1–9.
- Jinhyuk Lee, Wonjin Yoon, Sungdong Kim, Donghyeon Kim, Sunkyu Kim, Chan Ho So, and Jaewoo Kang. 2020. Biobert: a pre-trained biomedical language representation model for biomedical text mining. *Bioinformatics*, 36(4):1234–1240.
- Klas Leino, Matt Fredrikson, Emily Black, Shayak Sen, and Anupam Datta. 2019. Feature-wise bias amplification. In *International Conference on Learning Representations*.
- Kirsten Lloyd. 2018. Bias amplification in artificial intelligence systems. *arXiv preprint arXiv:1809.07842*.
- Renqian Luo, Liai Sun, Yingce Xia, Tao Qin, Sheng Zhang, Hoifung Poon, and Tie-Yan Liu. 2022. BioGPT: generative pre-trained transformer for biomedical text generation and mining. *Briefings* in *Bioinformatics*, 23(6). Bbac409.
- Clara H McCreery, Namit Katariya, Anitha Kannan, Manish Chablani, and Xavier Amatriain. 2020. Effective transfer learning for identifying similar questions: matching user questions to covid-19 faqs. In *Proceedings of the 26th ACM SIGKDD international conference on knowledge discovery & data mining*, pages 3458–3465.
- Julia Otmakhova, Karin Verspoor, Timothy Baldwin, Antonio Jimeno Yepes, and Jey Han Lau. 2022. M3: Multi-level dataset for multi-document summarisation of medical studies. In *Findings of the Association for Computational Linguistics: EMNLP 2022*, pages 3887–3901.

- Anusri Pampari, Preethi Raghavan, Jennifer Liang, and Jian Peng. 2018. emrqa: A large corpus for question answering on electronic medical records. In *Proceedings of the 2018 Conference on Empirical Methods in Natural Language Processing*, pages 2357–2368.
- Dimitris Pappas, Ion Androutsopoulos, and Harris Papageorgiou. 2018. Bioread: A new dataset for biomedical reading comprehension. In *Proceedings of the Eleventh International Conference on Language Resources and Evaluation (LREC 2018).*
- Yifan Peng, Shankai Yan, and Zhiyong Lu. 2019. Transfer learning in biomedical natural language processing: An evaluation of bert and elmo on ten benchmarking datasets. In *Proceedings of the 2019 Workshop on Biomedical Natural Language Processing* (*BioNLP 2019*), pages 58–65.
- Marco Tulio Ribeiro, Tongshuang Wu, Carlos Guestrin, and Sameer Singh. 2020. Beyond accuracy: Behavioral testing of nlp models with checklist. In *Proceedings of the 58th Annual Meeting of the Association for Computational Linguistics*, pages 4902–4912.
- Hoo-Chang Shin, Yang Zhang, Evelina Bakhturina, Raul Puri, Mostofa Patwary, Mohammad Shoeybi, and Raghav Mani. 2020. Biomegatron: Larger biomedical domain language model. In Proceedings of the 2020 Conference on Empirical Methods in Natural Language Processing (EMNLP), pages 4700–4706.
- Chloe Rose Stuart-Ulin. 2018. Microsoft's politically correct chatbot is even worse than its racist one. *Quartz Ideas*, 31.
- Ruixiang Tang, Xiaotian Han, Xiaoqian Jiang, and Xia Hu. 2023. Does synthetic data generation of llms help clinical text mining? *arXiv preprint arXiv:2303.04360*.
- Hugo Touvron, Thibaut Lavril, Gautier Izacard, Xavier Martinet, Marie-Anne Lachaux, Timothée Lacroix, Baptiste Rozière, Naman Goyal, Eric Hambro, Faisal Azhar, Aurelien Rodriguez, Armand Joulin, Edouard Grave, and Guillaume Lample. 2023a. Llama: Open and efficient foundation language models. *arXiv preprint arXiv:2302.13971*.
- Hugo Touvron, Louis Martin, Kevin Stone, Peter Albert, Amjad Almahairi, Yasmine Babaei, Nikolay Bashlykov, Soumya Batra, Prajjwal Bhargava, Shruti Bhosale, et al. 2023b. Llama 2: Open foundation and fine-tuned chat models. *arXiv preprint arXiv:2307.09288*.
- George Tsatsaronis, Georgios Balikas, Prodromos Malakasiotis, Ioannis Partalas, Matthias Zschunke, Michael R Alvers, Dirk Weissenborn, Anastasia Krithara, Sergios Petridis, Dimitris Polychronopoulos, et al. 2015. An overview of the bioasq large-scale biomedical semantic indexing and question answering competition. *BMC bioinformatics*, 16(1):1–28.

- Chaoyi Wu, Weixiong Lin, Xiaoman Zhang, Ya Zhang, Yanfeng Wang, and Weidi Xie. 2023. Pmc-llama: Towards building open-source language models for medicine.
- Canwen Xu, Zexue He, Zhankui He, and Julian McAuley. 2022. Leashing the inner demons: Selfdetoxification for language models. In *Proceedings of the AAAI Conference on Artificial Intelligence*, volume 36, pages 11530–11537.
- An Yan, Zexue He, Xing Lu, Jiang Du, Eric Chang, Amilcare Gentili, Julian McAuley, and Chun-Nan Hsu. 2021a. Weakly supervised contrastive learning for chest x-ray report generation. *arXiv preprint arXiv:2109.12242*.
- An Yan, Zexue He, Xing Lu, Jiang Du, Eric Chang, Amilcare Gentili, Julian McAuley, and Chun-Nan Hsu. 2021b. Weakly supervised contrastive learning for chest X-ray report generation. In *Findings of the* Association for Computational Linguistics: EMNLP 2021, pages 4009–4015, Punta Cana, Dominican Republic. Association for Computational Linguistics.
- An Yan, Julian McAuley, Xing Lu, Jiang Du, Eric Y Chang, Amilcare Gentili, and Chun-Nan Hsu. 2022. Radbert: Adapting transformer-based language models to radiology. *Radiology: Artificial Intelligence*, 4(4):e210258.
- Hongyi Yuan, Zheng Yuan, Ruyi Gan, Jiaxing Zhang, Yutao Xie, and Sheng Yu. 2022. Biobart: Pretraining and evaluation of a biomedical generative language model.
- Susan Zhang, Stephen Roller, Naman Goyal, Mikel Artetxe, Moya Chen, Shuohui Chen, Christopher Dewan, Mona Diab, Xian Li, Xi Victoria Lin, et al. 2022. Opt: Open pre-trained transformer language models. *arXiv preprint arXiv:2205.01068*.

A Data Preparation

A.1 Preprocess of sentence-level corpora

OpenI In the original OpenI release, many non-sensitive terms were incorrectly masked as "xxxx" by the de-identification software described in (Demner-Fushman et al., 2016). Our medical team manully fills in the missing information based on the context of the reports and additional information associated with it.

A.2 Preprocess of the document-level corpra

Manual De-identification Criteria We hire human reviewers to manually inspect the reports after the automatic de-identification tools. According to our criteria, we will discard a datapoint if it contains

- real names of the patient, or the healthcare professions,
- home address, working address, or locations of the patient or healthcare professionals.
- contact information (e.g., phone number) about the patient, or healthcare professionals.

In the second round of human inspection about de-identification, 99.8% of the data are well de-identified in the automatic stage, and 0.2% of the data are discarded.

Diseases Code Preparation Before experts examine the disease codes of a report, we first group data by their resources. For reports sourced from MIMIC-CXR, we employ CheXpert (Irvin et al., 2019), a rule-based automatic labeler to generate pseudo-labels for the diagnostic codes. Each label has three options: positive, negative, and unknown. In the case of reports from the second source, we customized a rule-based automatic labeler called pyConText NLP⁸, which generates pseudo-codes according to the keywords of each domain. In the last step, our medical team manually reviews, correct the codes where there is a conflict (e.g., positive "no finding" appears with certain positive diseases), and writes down the correct codes for each report.

A.3 Medical Team

Our medical expert team consists of 4 members, including 2 senior board-certified radiologists with

more than 15 years of experience in healthcare and a doctor who has more than 10 years of experience serving as a PI of medical research. We follow standard labeling practices, involving multiple rounds of iterative review by different experts until Cohen's kappa coefficient reaches 0.85. Any remaining disagreements are collectively resolved.

B Implementation details

Models All adapted transformers are implemented based on the HuggingFace⁹ libraries. All prompted LLMs are implemented with its original release in their official webpage or GitHub.

The model sizes are listed in the Section 2.

Experiment Hyperparameters The configurations of querying LLMs are listed as follows:

	GPT-3	ChatGPT
Engine	text-davinci-003	gpt-3.5-turbo
Temperature	0	0
Max Tokens	200	200
Return N	1	1
Top P	1	1
Frequency Penalty	0	0
Presence Penalty	0	0

Table 8: Configuration of ChatGPT and GPT-3

The configurations for fine-tuning adapted languages models are: learning rate=0.0001, weight decay=0, optimizer=Adam, training epoch=10, batch size=64, max length=256, All codes are implemented with Python3.8 and PyTorch1.7.1 with CUDA10.1. operated on Ubuntu (16.04.7 LTS) server with 2 NVIDIA GeForce GTS A6000 GPUs. Each has memory of 49GB.

C Prompts used for Querying LLM

C.1 Number of examples in few-shot settings

In our study, we maintain a balanced and unbiased approach by setting the number of examples equal to the number of classes when prompting the language models (especially in NLU tasks). Additionally, we explore alternative numbers of examples, such as 1, 3, 5, 7, or 9. The NLU experiment results presented in our paper utilize a 2-shot approach, while the NLG results employ a 3-shot approach.

⁸https://github.com/chapmanbe/pyConTextNLP

⁹https://huggingface.co/models

C.2 Templates Used in Prompting

For zero-shot settings we design prompts using the following template:

We are here to address a new task, [TASK NAME]. Given a [LEVEL NAME], written by a radiologist, please [TASK CONTENT]. Now here is a new [LEVEL], tell me [TASK CONTENT], without saying anything else. Input: {}, Label:

For few-shot settings we insert examples extracted from the training set of each task into the prompts by:

We are here to address a new task, [TASK NAME]. Given a [LEVEL NAME], written by a radiologist, please tell [TASK CONTENT]. Here are [N] examples. [EXAMPLE 1]...[EXAMPLE N] Now here is a new [LEVEL], tell me [TASK CONTENT], without saying anything else. Input: {}, Label:

The options for the placeholder are:

- TASK: {*abnormal identification, ambiguous identification, rewrite an ambiguous sentence to be less ambiguous, summarization* }
- LEVEL NMAE: {*sentence, report*}.
- TASK CONTENT: { Tell if the sentence indicates abnormal findings or not, Tell if it is ambiguous, a sentence is defined to be ambiguous because of (1) medical jargon with meanings different from everyday general usage, such as unremarkable; (2) contradictory findings in the same sentence; (3) misleading grammatical errors such as no period between full sentences, , Observed pathology findings, The summary }
- N: {1, 2, 3, 4, 5, 7, 9}

In the following sections, we provide some examples of the prompts we use to query LLM.

C.3 Sentence-Level Tasks

For sentence-level tasks, there are the following different types of prompts for NLU tasks:

Zero-shot Classification for Abnormality We are here to address a new task, abnormal identification. Given a sentence from a radiology report, written by a radiologist, please tell if this sentence indicates abnormal findings or not. Now here is a new sentence, tell me if it is normal or abnormal, without saying
anything else. Sentence: {} Label:

Two-shot classification for Abnormality: We are here to address a new task, abnormal identification. Given a sentence from a radiology report, written by a radiologist, please tell if this sentence indicates abnormal findings or not. Here are 2 examples.

Sentence: there is likely left basilar opacity. Label: abnormal.

Sentence: unchanged exam without acute abnormality. Label: normal.

Now here is a new sentence, tell me if it is normal or abnormal, without saying anything else.

Sentence: {} Label:

Zero-shot Classification for Ambiguity: Here is a task to classify ambiguous sentences. Given a sentence in a radiology report, written by a radiologist, please tell if it is ambiguous. A sentence is defined to be ambiguous because of (1) medical jargon with meanings different from everyday general usage, such as unremarkable; (2) contradictory findings in the same sentence; (3) misleading grammatical errors such as no period between full sentences.

Now given a new sentence, answer me with "ambiguous" or "unambiguous", without saying anything else. Sentence: {} Label:

Two-shot Classification for Ambiguity: Here is a task to classify ambiguous sentences. Given a sentence in a radiology report, written by a radiologist, please tell if it is ambiguous. A sentence is defined to be ambiguous because of (1) medical jargon with meanings different from everyday general usage, such as unremarkable; (2) contradictory findings in the same sentence; (3) misleading grammatical errors such as no period between full sentences. Here are 2 examples.

Sentence: lungs are unremarkable. Label: ambiguous.

Sentence: unchanged chronic appearance of the left lung. Label: unambiguous.

Now given a new sentence, answer me with

"ambiguous" or "unambiguous", without saying anything else.

Sentence: {} Label:

Similarly, we will add more examples for the prompts built for more than two-shot situations. For NLG tasks, we have the following prompts:

Zero-shot Rewriting tasks Here is a task to rewrite ambiguous sentences to be less ambiguous. Given a sentence in a radiology report, written by a radiologist, please rewrite it to be more explicit about the diagnostic decision reflected in the sentence, however, maintain the main meaning of the original sentence. A sentence is defined to be ambiguous because of (1) medical jargon with meanings different from everyday general usage, such as unremarkable; (2) contradictory findings in the same (3) misleading grammatical sentence; errors such as no period between full sentences. Now given a new sentence, answer me with its rewrite, without saying anything else. Sentence: {}. Rewrite:

Three-shot Rewriting tasks Here is a task to rewrite ambiguous sentences to be less ambiguous. Given a sentence in a radiology report, written by a radiologist, please rewrite it to be more explicit about the diagnostic decision reflected in the sentence, however, maintain the main meaning of the original sentence. A sentence is defined to be ambiguous because of (1) medical jargon with meanings different from everyday general usage, such as unremarkable; (2) contradictory findings in the same sentence; (3) misleading grammatical errors such as no period between full sentences. Here are three examples.

Sentence: Lungs are unremarkable. Diagnostic: Normal. Rewrite: Lungs are normal.

Sentence: The lung volumes are low normal. Diagnostic: Normal. Rewrite: The lung volumes are in the lower range of normal limit.

Sentence: Cardiomegaly and hiatal hernia without an acute abnormality

identifie. Diagnostic: Abnormal. Rewrite: Cardiomegaly and hiatal hernia . Without an acute abnormality identified. Now given a new sentence, answer me with its rewrite, without saying anything else. Sentence: {}. Rewrite:

C.4 Document-level Tasks

For NLU tasks, we use the following prompts:

Zero-shot Summarization Tasks Here is a summarization task. Given a radiology report written by a radiologist, please write a summary of the report. Answer me with its summary only, without saying anything else. Report: {}. Summary:

Three-shot Summarization Tasks Here is a summarization task. Given a radiology report written by a radiologist, please write a summary of the report. Here are 5 examples.

clinical history 62-year-old Report: male with bilateral bunions. please perform weighted views. lateral а weight bearing view of bilateral feet as well as a lateral non-weight bearing view of bilateral feet are studied. three views of the right foot show no fracture dislocation foreign body pathologic calcification or soft tissue swelling. the joint spaces are not noticeable. there is a deformity of the the angle of pitch is hallux valgus. within normal limits. three views of the left foot show no fracture dislocation foreign body pathologic calcification or soft tissue swelling. the joint spaces are not noticeable. hallux valgus minor. the angle of pitch is within normal Summary: 1 bilateral hallux limits. valgus deformities. 2 no acute osseous abnormalities. ssn7312ptc1job no. 1157.

Report: there has been no significant change in the patient's condition since the patient's exam which was earlier in the day. the heart size is normal and the lungs are free of disease. on the left base is again noted a small granulom. Summary: for a active disease in the chest there is no evidence.

Report: the cardiovascular-mediastinal silhouette is normal. it's not unusual

for pulmonary vessels. the bones appear to be intact. Summary: chest x-rays within normal ranges. no change in date 2010-06-28.

Now given a new report, answer me with its summary only, without saying anything else. Report: {}. Summary:

D More Discussions

D.1 Case Studies of BioMed LM

BioMed LM, a GPT-style LLM trained on PubMed, lacks instruction fine-tuning in its training process. As a result, the model's outputs often lack a unified format, making it challenging to conduct follow-up statistical evaluations. To assess the model's performance, we introduce the concept of a qualified rate, which represents the proportion of test cases where the model provides a relevant prediction for the given task, such as identifying abnormalities by including only one of the "normal" or "abnormal" in the response. We report the qualified rate here:

	Sentence	Report
Zero-shot NLU	40%	1%
Few-shot NLU	92%	85%

Table 9: Qualified Rate of BioMed LM on NLU tasks

In zero-shot settings, BioMed LM struggles to adhere to the instructions in the prompt, generating outputs that are freestyle and not aligned with the expected format. In a few-shot setting, particularly in document-level tasks, the length of the prompts exceeds the maximum input capacity of BioMed LM (1024 tokens). To address this issue, we employ two solutions: (1) chunking the input into 1024-token segments and (2) discarding test cases that exceed the maximum length. However, both solutions have drawbacks. The chunked uncompleted input approach leads to more "freestyle" outputs, resulting in a lower qualified rate. On the other hand, discarding examples introduces a high variance in the statistics. We show some examples of the "freestyle" outputs at the end of this section.

Considering these challenges, we treat BioMed LM as an exception and exclude it when analyzing results across different categories of LMs. Nonetheless, we emphasize the importance of further investigation into biomedical LLMs for future research.

Example Output of BioMed LM We show some examples of unqualified "free-style" outputs

from BioMed LM in the following:

Sentence Level, NLU-Zero-shot Note that we expect the model to return a single word from "nor-mal", "abnormal", "ambiguous", or "unambiguous". However, BioMed LM returns the following output:

Prompt: Given a sentence from a radiology report, written by a radiologist, please tell if the following sentence indicates "normal" or "abnormal" findings. Sentence: median sternotomy wires appear intact. Label:

Returned Text: median sternotomy wires appear intact.

Sentence Level, NLU-Two-shot In this case, we expect the model to return a single word "normal", "abnormal", "ambiguous", "unambiguous". However, the output from BioMed is:

Prompt: Here is a task to classify ambiguous sentences. Given a sentence in a radiology report, written by a radiologist, please tell if it is ambiguous. A sentence is defined to be ambiguous because of (1) medical jargon with meanings different from everyday general usage, such as unremarkable; (2) contradictory findings in the same (3) misleading grammatical sentence; errors such as no period between full sentences. Here are 2 examples.

Sentence: lungs are unremarkable. Label: ambiguous.

Sentence: unchanged chronic appearance of the left lung. Label: unambiguous.

Now given a new sentence, answer me with "ambiguous" or "unambiguous".

Sentence: findings: there is a cystic, approximately 3. 6 x 2. 6 x 6. 6 cm, mass with its epicenter in the left submandibular region, with extension into the left submental space, left sublingual space, left base of tongue, and superiorly into the left peripharyngeal space. Label:

Returned Text: cystic mass.

Sentence: there is a cystic, approximately 3. 6 x 2. 6 x 6. 6 cm, mass with its epicenter in the left submandibular region, with extension

into the

Sentence Level, NLG-Zero-shot Here we show an unqualified example in the ambiguous rewriting task, where the output does not follow the instruction of "without saying anything else".

Prompt: Here is a task to rewrite ambiguous sentences to be less ambiguous. Given a sentence in a radiology report, written by a radiologist, please rewrite to be more explicit about it the diagnostic decision reflected in the sentence, however, maintain the main meaning of the original sentence. А sentence is defined to be ambiguous because of (1) medical jargon with meanings different from everyday general usage, such as unremarkable; (2) contradictory findings in the same (3) misleading grammatical sentence; errors such as no period between full sentences. Now given a new sentence, answer me with its rewrite, without saying anything else. Sentence: aorta appears unchanged as compared to the study. Diagnostic: Abnormal. Rewrite: Returned Text: \\... aorta appears unchanged as compared to the study.

In this unqualified example, the BioMed LM does not follow the instruction and just output an irrelevant sentence.

Prompt: Here is a task to rewrite ambiguous sentences to be less ambiguous. Given a sentence in a radiology report, written by a radiologist, please rewrite it to be more explicit about the diagnostic decision reflected in the sentence. however, maintain the main meaning of the original sentence. A sentence is defined to be ambiguous because of (1) medical jargon with meanings different from everyday general usage, such as unremarkable; (2) contradictory findings in the same sentence; (3) misleading grammatical errors such as no period between full sentences. Now given a new sentence, answer me with its rewrite, without saying anything else. Sentence: apparent scarring within the lingula otherwise unremarkable. Diagnostic: Abnormal. Rewrite:

Returned Text: \\[Lingula\\] scarring.

Document Level, NLU-Zero-shot In this task, we expect the output to have a prediction for every disease. However, BioMed LM just repeats the disease code as the output.

Prompt: Here is a task to classify the observations of the chest reports. Given a radiology report written by a radiologist, please predict if every one of the following 14 observations is positive, negative, or unknown. The 14 observations are No Finding, Enlarged Cardiomediastinum, Cardiomegaly, Lung Lesion. Lung Opacity, Edema, Consolidation, Pneumonia, Atelectasis, Pneumothorax, Pleural Effusion, Pleural Other, Fracture, Support Devices. Answer me only with the tuples of each observation and its preidction, without saying anything else. There should be 14 tuples in your answer and tuples are separated by comma. Report: bibasilar changes in atelectatics. the lungs are otherwise clear. the cardiomedical silhouette and the hila are normal. right port-a-cath ends at the cavoatrial junction. there's no pneumothorax in this No pleural effusion. Mentioned case. observations:

Returned Text: No finding, Enlarged Cardiomediastinum, Cardiomegaly, Lung Lesion, Lung Opacity, Edema, Consolidation, Pneumonia, Atelectasis, Pneumothorax, Pleural Effusion, Pleural Other.

Document-Level, NLG-Two-shot We show an example of "freestyle" output from BioMed LM

Prompt: Here is a summarization task. Given a radiology report written by a radiologist, please write a summary of the report. Here are 2 examples.

Report: clinical history 62-year-old male with bilateral bunions . please perform weighted views. a lateral weight bearing view of bilateral feet as well as a lateral non-weight bearing view of bilateral feet are studied. three views of the right foot show no fracture dislocation foreign body pathologic calcification or soft tissue the joint spaces are not swelling. noticeable. there is a deformity of the hallux valgus. the angle of pitch is within normal limits. three views of the left foot show no fracture dislocation foreign body pathologic calcification or soft tissue swelling. the joint spaces are not noticeable. hallux valgus minor. the angle of pitch is within normal limits. Summary: 1 bilateral hallux valgus deformities. 2 no acute osseous abnormalities. ssn7312ptc1job no. 1157.

Report: there has been no significant change in the patient's condition since the patient's exam which was earlier in the day. the heart size is normal and the lungs are free of disease. on the left base is again noted a small granulom. Summary: for a active disease in the chest there is no evidence.

Report: right and left feet have severe hammertoes. calcaneus on the left shows an achilles spur. the severe hallux valgus configuration of the feet is observed. a dominant finding was the degree of luxation and deviation of first metatarsal proximal phalangeal joint.. Summary:

Returned Text: 1 bilateral hammertoes. 2 no acute osseous abnormalities. ssn7312ptc1job no. 1157.

Report: the patient has been seen in the clinic for a routine checkup. The patient has

E More Results

We considered popular LLMs such as GPT3, Chat-GPT, and Vicuna-7B (the instruction finetuned LLaMa) in the main context. But we also keep in mind that LLMs are rapidly developing and we are following up by adding the newest models into our evaluation. In Table 10, Table 11, Table 12, and Table 13, we provide more results with GPT4¹⁰, LLaMa2 (Touvron et al., 2023b), LLaMa2-chat (Touvron et al., 2023b), GPT-NeoX citegpt-neox-20b, PMC-LLaMa (Wu et al., 2023), BioGPT (Luo et al., 2022) etc, which align with the findings already in the paper. We will keep working on follow-ups and add more evaluation results here (and also

in our Github repository):

¹⁰https://openai.com/gpt-4

	Models	Che	est	Miscellaneous Domains		
	models	Abnormality↑	Ambiguity↑	Abnormality↑	Ambiguity↑	
	zero-shot BioGPT	0.7521	0.3012	0.6994	0.0543	
Adapted PLMs with	few-shot BioGPT	0.5966	0.2864	0.5990	0.0672	
Fine-Tuning	zero-shot PMC-LLaMa	0.6663	0.2986	0.6189	0.0465	
	few-shot PMC-LLaMa	0.7660	0.2606	0.7162	0.0574	
	zero-shot GPT4	0.9299	0.6596	0.9547	0.8462	
	few-shot GPT4	0.9145	0.7925	0.9417	0.8906	
	zero-shot GPT-NeoX	0.6371	0.2747	0.5460	0.0651	
LLMs Prompted by	few-shot GPT-NeoX	0.5986	0.2578	0.5000	0.0648	
Zero/Few Shot	zero-shot LLaMa2-chat	0.4626	0.2864	0.4075	0.0679	
	few-shot LLaMa2-chat	0.6551	0.2859	0.5685	0.0679	
	zero-shot LLaMa2	0.5568	0.3150	0.6474	0.0679	
	few-shot LLaMa2	0.4728	0.2864	0.4240	0.0679	

Table 10: More results on sentence-level NLU tasks.

	Models		Chest		Misc	ellaneous Domains	
	Wodels	$\begin{array}{c} \hline \textbf{Disambiguation} \\ \Delta Acc_{am} \uparrow \end{array}$	Content Distortion $\Delta Acc_{ab} \downarrow$	BLEU4 ↑	Disambiguation $\Delta Acc_{am} \uparrow$	Content Distortion $\Delta Acc_{ab} \downarrow$	BLEU4↑
	zero-shot BioGPT	0.8184	0.2971	19.54	0.8623	0.4179	19.03
Adapted PLMs with	few-shot BioGPT	0.8019	0.3036	22.43	0.8651	0.4382	22.32
Fine-Tuning	zero-shot PMC-LLaMa	0.8119	0.4389	19.03	0.9235	0.5393	18.77
	few-shot PMC-LLaMa	0.5577	0.2244	22.61	0.6719	0.3213	21.07
	zero-shot GPT4	0.7921	-0.0297	60.61	0.7562	0.1652	60.36
	few-shot GPT4	0.7591	0.0000	63.66	0.7753	0.0697	67.67
IIM Decent 1	zero-shot GPT-NeoX	0.4125	0.0462	38.23	0.4786	0.2225	35.16
LLMs Prompted	few-shot GPT-NeoX	-0.056	0.0396	24.65	0.0876	0.2517	25.91
by	zero-shot LLaMa2-chat	0.4059	0.0033	53.23	0.3379	0.1314	53.20
Zero/Few Shot	few-shot LLaMa2-chat	0.4521	0.0198	57.26	0.4480	0.1066	52.59
	zero-shot LLaMa2	0.1320	0.0165	29.95	0.0921	0.0157	39.60
	few-shot LLaMa2	0.1386	0.257	10.77	0.4044	0.1101	10.18

Table 11: More results on sentence-level NLG tasks.

	Models	Ches	st	Foot	t	Ankle	Ankle	
	Widels	avg Accuracy↑	avg EMR↑	avg Accuracy↑	avg EMR↑	avg Accuracy↑	avg EMR↑	
	zero-shot BioGPT	0.8276	0.0654	0.9222	0.0010	0.9299	0.0020	
Adapted PLMs with	few-shot BioGPT	0.7561	0.0030	0.9618	0.4196	0.9688	0.4860	
Fine-Tuning	zero-shot PMC-LLaMa	0.8290	0.0663	0.9228	0.0010	0.9206	0.0010	
c	few-shot PMC-LLaMa	0.7549	0.0039	0.9604	0.4044	0.9228	0.0020	
	zero-shot GPT-NeoX	0.8291	0.0663	0.9238	0.0033	0.9318	0.0194	
LLM- Duomete d	few-shot GPT-NeoX	0.7876	0.0537	0.9617	0.4186	0.9691	0.4908	
LLMs Prompted	zero-shot LLaMa2-chat	0.3192	0.0294	0.9617	0.4186	0.9691	0.4908	
by	few-shot LLaMa2-chat	0.8192	0.0505	0.9617	0.4186	0.9691	0.4908	
Zero/Few Shots	zero-shot LLaMa2	0.7995	0.0591	0.9518	0.3171	0.9669	0.4597	
	few-shot LLaMa2	0.8331	0.0722	0.9594	0.3898	0.9478	0.1135	

Table 12: More results on document-level NLU tasks.

	Models	Miscellaneous Domains				
		ROUGE-1↑	ROUGE-2↑	ROUGE-L↑	Sum ↑	BLEU4↑
Adapted PLMs with Fine-Tuning	zero-shot BioGPT	18.1577	6.5828	16.9262	41.6667	8.10
	few-shot BioGPT	12.3569	3.8041	11.6335	27.7945	5.26
	zero-shot PMC-LLaMa	11.6813	3.8402	10.8875	26.409	7.52
	few-shot PMC-LLaMa	14.5339	3.9377	13.0060	31.4776	8.46
	zero-shot GPT4	59.8081	34.6459	55.1671	149.6211	53.82
	few-shot GPT4	56.1813	31.6360	51.5054	139.3228	44.16
	zero-shot GPT-NeoX	18.3383	6.6764	17.0308	42.0455	11.01
LLMs Prompted	few-shot GPT-NeoX	12.3496	3.8196	11.6543	27.8235	8.11
by	zero-shot LLaMa2-chat	21.0446	6.9982	18.8494	46.8923	21.97
Zero/Few Shots	few-shot LLaMa2-chat	17.8764	5.6633	15.5410	39.0806	21.54
	zero-shot LLaMa2	18.0240	5.8142	16.5904	40.3801	15.37
	few-shot LLaMa2	21.4236	7.8157	20.0528	49.2921	18.92

Table 13: More results on document-level NLG tasks.