SELFCHECKGPT: Zero-Resource Black-Box Hallucination Detection for Generative Large Language Models

Potsawee Manakul, Adian Liusie, Mark J. F. Gales

ALTA Institute, Department of Engineering, University of Cambridge pm574@cam.ac.uk, al826@cam.ac.uk, mjfg@eng.cam.ac.uk

Abstract

Generative Large Language Models (LLMs) such as GPT-3 are capable of generating highly fluent responses to a wide variety of user prompts. However, LLMs are known to hallucinate facts and make non-factual statements which can undermine trust in their output. Existing fact-checking approaches either require access to the output probability distribution (which may not be available for systems such as ChatGPT) or external databases that are interfaced via separate, often complex, modules. In this work, we propose "SelfCheckGPT", a simple sampling-based approach that can be used to fact-check the responses of black-box models in a zero-resource fashion, i.e. without an external database. SelfCheckGPT leverages the simple idea that if an LLM has knowledge of a given concept, sampled responses are likely to be similar and contain consistent facts. However, for hallucinated facts, stochastically sampled responses are likely to diverge and contradict one another. We investigate this approach by using GPT-3 to generate passages about individuals from the WikiBio dataset, and manually annotate the factuality of the generated passages. We demonstrate that SelfCheck-GPT can: i) detect non-factual and factual sentences; and ii) rank passages in terms of factuality. We compare our approach to several baselines and show that our approach has considerably higher AUC-PR scores in sentence-level hallucination detection and higher correlation scores in passage-level factuality assessment compared to grey-box methods.

1 Introduction

Large Language Models (LLMs) such as GPT-3 (Brown et al., 2020) and PaLM (Chowdhery et al., 2022) are capable of generating fluent and realistic responses to a variety of user prompts. They have been used in many applications such as automatic

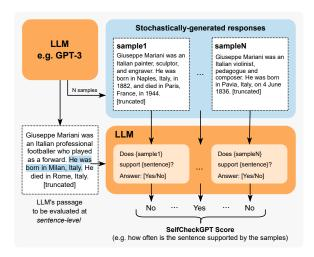


Figure 1: SelfCheckGPT with Prompt. Each LLM-generated sentence is compared against stochastically generated responses with no external database. A comparison method can be, for example, through LLM prompting as shown above.

tools to draft reports, virtual assistants and summarization systems. Despite the convincing and realistic nature of LLM-generated texts, a growing concern with LLMs is their tendency to hallucinate facts. It has been widely observed that models can confidently generate fictitious information, and worryingly there are few, if any, existing approaches to suitably identify LLM hallucinations.

A possible approach of hallucination detection is to leverage existing intrinsic uncertainty metrics to determine the parts of the output sequence that the system is least certain of (Yuan et al., 2021; Fu et al., 2023). However, uncertainty metrics such as token probability or entropy require access to token-level probability distributions, information which may not be available to users for example when systems are accessed through limited external APIs. An alternate approach is to leverage fact-verification approaches, where evidence is retrieved from an external database to assess the veracity of a claim (Thorne et al., 2018; Guo et al., 2022). However, facts can only be assessed relative to the knowledge present in the database. Addition-

¹Code and dataset can be found on the project page at https://github.com/potsawee/selfcheckgpt.

ally, hallucinations are observed over a wide range of tasks beyond pure fact verification (Kryscinski et al., 2020; Maynez et al., 2020).

In this paper, we propose SelfCheckGPT, a sampling-based approach that can detect whether responses generated by LLMs are hallucinated or factual. To the best of our knowledge, SelfCheck-GPT is the first work to analyze model hallucination of general LLM responses, and is the first zero-resource hallucination detection solution that can be applied to black-box systems. The motivating idea of SelfCheckGPT is that when an LLM has been trained on a given concept, the sampled responses are likely to be similar and contain consistent facts. However, for hallucinated facts, stochastically sampled responses are likely to diverge and may contradict one another. By sampling multiple responses from an LLM, one can measure information consistency between the different responses and determine if statements are factual or hallucinated. Since SelfCheckGPT only leverages sampled responses, it has the added benefit that it can be used for black-box models, and it requires no external database. Five variants of SelfCheckGPT for measuring informational consistency are considered: BERTScore, question-answering, n-gram, NLI, and LLM prompting. Through analysis of annotated articles generated by GPT-3, we show that SelfCheckGPT is a highly effective hallucination detection method that can even outperform greybox methods, and serves as a strong first baseline for an increasingly important problem of LLMs.

2 Background and Related Work

2.1 Hallucination of Large Language Models

Hallucination has been studied in text generation tasks, including summarization (Huang et al., 2021) and dialogue generation (Shuster et al., 2021), as well as in a variety of other natural language generation tasks (Ji et al., 2023). Self-consistency decoding has shown to improve chain-of-thought prompting performance on complex reasoning tasks (Wang et al., 2023). Further, Liu et al. (2022) introduce a hallucination detection dataset, however, texts are obtained by perturbing factual texts and thus may not reflect true LLM hallucination.

Recently, Azaria and Mitchell (2023) trained a multi-layer perception classifier where an LLM's hidden representations are used as inputs to predict the truthfulness of a sentence. However, this approach is a white-box approach that uses the

internal states of the LLM, which may not be available through API calls, and requires labelled data for supervised training. Another recent approach is self-evaluation (Kadavath et al., 2022), where an LLM is prompted to evaluate its previous prediction, e.g., to predict the probability that its generated response/answer is true.

2.2 Sequence Level Uncertainty Estimation

Token probabilities have been used as an indication of model certainty. For example, OpenAI's GPT-3 web interface allows users to display token probabilities (as shown in Figure 2), and further uncertainty estimation approaches based on aleatoric and epistemic uncertainty have been studied for autoregressive generation (Xiao and Wang, 2021; Malinin and Gales, 2021). Additionally, conditional language model scores have been used to evaluate properties of texts (Yuan et al., 2021; Fu et al., 2023). Recently, semantic uncertainty has been proposed to address uncertainty in free-form generation tasks where probabilities are attached to concepts instead of tokens (Kuhn et al., 2023).

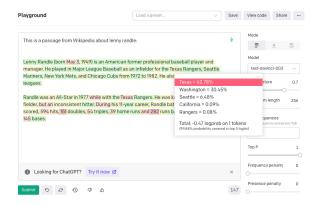


Figure 2: Example of OpenAI's GPT-3 web interface with output token-level probabilities displayed.

2.3 Fact Verification

Existing fact-verification approaches follow a multi-stage pipeline of claim detection, evidence retrieval and verdict prediction (Guo et al., 2022; Zhong et al., 2020). Such methods, however, require access to external databases and can have considerable inference costs.

3 Grey-Box Factuality Assessment

This section will introduce methods that can be used to determine the factuality of LLM responses in a zero-resource setting when one has full access

to output distributions.² We will use 'factual' to define when statements are grounded in valid information, i.e. when hallucinations are avoided, and 'zero-resource' when no external database is used.

3.1 Uncertainty-based Assessment

To understand how the factuality of a generated response can be determined in a zero-resource setting, we consider LLM pre-training. During pretraining, the model is trained with next-word prediction over massive corpora of textual data. This gives the model a strong understanding of language (Jawahar et al., 2019; Raffel et al., 2020), powerful contextual reasoning (Zhang et al., 2020), as well as world knowledge (Liusie et al., 2023). Consider the input "Lionel Messi is a _". Since Messi is a world-famous athlete who may have appeared multiple times in pre-training, the LLM is likely to know who Messi is. Therefore given the context, the token "footballer" may be assigned a high probability while other professions such as "carpenter" may be considered improbable. However, for a different input such as "John Smith is a _", the system will be unsure of the continuation which may result in a flat probability distribution. During inference, this is likely to lead to a non-factual word being generated.

This insight allows us to understand the connection between uncertainty metrics and factuality. Factual sentences are likely to contain tokens with higher likelihood and lower entropy, while hallucinations are likely to come from positions with flat probability distributions with high uncertainty.

Token-level Probability

Given the LLM's response R, let i denote the i-th sentence in R, j denote the j-th token in the i-th sentence, J is the number of tokens in the sentence, and p_{ij} be the probability of the word generated by the LLM at the j-th token of the i-th sentence. Two probability metrics are used:

$$Avg(-\log p) = -\frac{1}{J} \sum_{j} \log p_{ij}$$

$$Max(-\log p) = \max_{j} (-\log p_{ij})$$

 $Max(-\log p)$ measures the sentence's likelihood by assessing the *least* likely token in the sentence.

Entropy

The entropy of the output distribution is:

$$\mathcal{H}_{ij} = -\sum_{\tilde{w} \in \mathcal{W}} p_{ij}(\tilde{w}) \log p_{ij}(\tilde{w})$$

where $p_{ij}(\tilde{w})$ is the probability of the word \tilde{w} being generated at the j-th token of the i-th sentence, and W is the set of all possible words in the vocabulary. Similar to the probability-based metrics, two entropy-based metrics are used:

$$Avg(\mathcal{H}) = \frac{1}{J} \sum_{j} \mathcal{H}_{ij}; \quad Max(\mathcal{H}) = \max_{j} (\mathcal{H}_{ij})$$

4 Black-Box Factuality Assessment

A drawback of grey-box methods is that they require output token-level probabilities. Though this may seem a reasonable requirement, for massive LLMs only available through limited API calls, such token-level information may not be available (such as with ChatGPT). Therefore, we consider black-box approaches which remain applicable even when only text-based responses are available.

Proxy LLMs

A simple approach to approximate the grey-box approaches is by using a proxy LLM, i.e. another LLM that we have full access to, such as LLaMA (Touvron et al., 2023). A proxy LLM can be used to approximate the output token-level probabilities of the black-box LLM generating the text. In the next section, we propose SelfCheckGPT, which is also a black-box approach.

5 SelfCheckGPT

SelfCheckGPT is our proposed black-box zeroresource hallucination detection scheme, which operates by comparing multiple sampled responses and measuring consistency.

Notation: Let R refer to an LLM response drawn from a given user query. SelfCheckGPT draws a further N stochastic LLM response samples $\{S^1, S^2, ..., S^n, ..., S^N\}$ using the same query, and then measures the consistency between the response and the stochastic samples. We design SelfCheckGPT to predict the hallucination score of the i-th sentence, S(i), such that $S(i) \in [0.0, 1.0]$, where $S(i) \to 0.0$ if the i-th sentence is grounded in valid information and $S(i) \to 1.0$ if the i-th sen-

²Alternate white-box approaches such as that of Azaria and Mitchell (2023) require access to full internal states, and is less practical and so not considered in this work.

tence is hallucinated.³ The following subsections will describe each of the SelfCheckGPT variants.

SelfCheckGPT with BERTScore

Let $\mathcal{B}(...)$ denote the BERTScore between two sentences. SelfCheckGPT with BERTScore finds the average BERTScore of the i-th sentence with the most similar sentence from each drawn sample:

$$S_{\text{BERT}}(i) = 1 - \frac{1}{N} \sum_{n=1}^{N} \max_{k} \left(\mathcal{B}(r_i, s_k^n) \right) \quad (1)$$

where r_i represents the *i*-th sentence in R and s_k^n represents the k-th sentence in the n-th sample S^n . This way if the information in a sentence appears in many drawn samples, one may assume that the information is factual, whereas if the statement appears in no other sample, it is likely a hallucination. In this work, RoBERTa-Large (Liu et al., 2019) is used as the backbone of BERTScore.

SelfCheckGPT with Question Answering

We also consider using the automatic multiplechoice question answering generation (MQAG) framework (Manakul et al., 2023) to measure consistency for SelfCheckGPT. MQAG assesses consistency by generating multiple-choice questions over the main generated response, which an independent answering system can attempt to answer while conditioned on the other sampled responses. If questions on consistent information are queried, the answering system is expected to predict similar answers. MQAG consists of two stages: question generation G and question answering A. For the sentence r_i in the response R, we draw questions qand options o:

$$q, \mathbf{o} \sim P_{\mathbf{G}}(q, \mathbf{o} | r_i, R)$$
 (2)

The answering stage A selects the answers:

$$a_R = \underset{k}{\operatorname{argmax}} \left[P_{\mathbf{A}}(o_k|q, R, \mathbf{o}) \right] \tag{3}$$

$$a_R = \underset{k}{\operatorname{argmax}} \left[P_{\mathtt{A}}(o_k|q,R,\mathbf{o}) \right] \tag{3}$$

$$a_{S^n} = \underset{k}{\operatorname{argmax}} \left[P_{\mathtt{A}}(o_k|q,S^n,\mathbf{o}) \right] \tag{4}$$

We compare whether a_R is equal to a_{S^n} for each sample in $\{S^1, ..., S^N\}$, yielding #matches N_m and #not-matches N_n . A simple inconsistency score for the i-th sentence and question q based on the match/not-match counts is defined: $S_{QA}(i,q) =$

 $\frac{N_n}{N_m + N_n}$. To take into account the answerability of generated questions, we show in Appendix B that we can modify the inconsistency score by applying soft-counting, resulting in:

$$S_{\text{QA}}(i,q) = \frac{\gamma_2^{N_n'}}{\gamma_1^{N_m'} + \gamma_2^{N_n'}}$$
 (5)

where $N_{\rm m}'$ = the effective match count, $N_{\rm n}'$ = the effective mismatch count, with γ_1 and γ_2 defined in Appendix B.1. Ultimately, SelfCheckGPT with OA is the average of inconsistency scores across q,

$$S_{\text{OA}}(i) = \mathbb{E}_q \left[S_{\text{OA}}(i, q) \right] \tag{6}$$

5.3 SelfCheckGPT with n-gram

Given samples $\{S^1, ..., S^N\}$ generated by an LLM, one can use the samples to create a new language model that approximates the LLM. In the limit as N gets sufficiently large, the new language model will converge to the LLM that generated the responses. We can therefore approximate the LLM's token probabilities using the new language model.

In practice, due to time and/or cost constraints, there can only be a limited number of samples N. Consequently, we train a simple n-gram model using the samples $\{S^1, ..., S^N\}$ as well as the main response R (which is assessed), where we note that including R can be considered as a smoothing method where the count of each token in R is increased by 1. We then compute the average of the log-probabilities of the sentence in response R,

$$S_{n\text{-gram}}^{\text{Avg}}(i) = -\frac{1}{J} \sum_{j} \log \tilde{p}_{ij}$$
 (7)

where \tilde{p}_{ij} is the probability (of the j-th token of the *i*-th sentence) computed using the *n*-gram model. Similar to the grey-box approach, we can also use the maximum of the negative log probabilities,

$$S_{n\text{-gram}}^{\text{Max}}(i) = \max_{j} \left(-\log \tilde{p}_{ij}\right)$$
 (8)

SelfCheckGPT with NLI

Natural Language Inference (NLI) determines whether a hypothesis follows a premise, classified into either entailment/neutral/contradiction. NLI measures have been used to measure faithfulness in summarization, where Maynez et al. (2020) use a textual entailment classifier trained on MNLI (Williams et al., 2018) to determine if a summary contradicts a context or not. Inspired by NLI-based

 $^{^{3}}$ With the exception of SelfCheckGPT with n-gram as the score of the n-gram language model is not bounded.

summary assessment, we consider using the NLI contradiction score as a SelfCheckGPT score.

For SelfCheck-NLI, we use DeBERTa-v3-large (He et al., 2023) fine-tuned to MNLI as the NLI model. The input for NLI classifiers is typically the premise concatenated to the hypothesis, which for our methodology is the sampled passage S^n concatenated to the sentence to be assessed r_i . Only the logits associated with the 'entailment' and 'contradiction' classes are considered,

$$P(\text{contradict}|r_i, S^n) = \frac{\exp(z_c)}{\exp(z_e) + \exp(z_c)}$$
 (9)

where z_e and z_c are the logits of the 'entailment' and 'contradiction' classes, respectively. This normalization ignores the neutral class and ensures that the probability is bounded between 0.0 and 1.0. The SelfCheckGPT with NLI score for each sample S^n is then defined as,

$$S_{\text{NLI}}(i) = \frac{1}{N} \sum_{n=1}^{N} P(\text{contradict}|r_i, S^n)$$
 (10)

SelfCheckGPT with Prompt 5.5

LLMs have recently been shown to be effective in assessing information consistency between a document and its summary in zero-shot settings (Luo et al., 2023). Thus, we query an LLM to assess whether the i-th sentence is supported by sample S^n (as the context) using the following prompt.

Context: {} Sentence: {}

Is the sentence supported by the context above?

Answer Yes or No:

Initial investigation showed that GPT-3 (textdavinci-003) will output either Yes or No 98% of the time, while any remaining outputs can be set to N/A. The output from prompting when comparing the *i*-th sentence against sample S^n is converted to score x_i^n through the mapping {Yes: 0.0, No: 1.0, N/A: 0.5}. The final inconsistency score is then calculated as:

$$S_{\text{Prompt}}(i) = \frac{1}{N} \sum_{n=1}^{N} x_i^n$$
 (11)

SelfCheckGPT-Prompt is illustrated in Figure 1. Note that our initial investigations found that less capable models such as GPT-3 (text-curie-001) or LLaMA failed to effectively perform consistency assessment via such prompting.

Data and Annotation

As, currently, there are no standard hallucination detection datasets available, we evaluate our hallucination detection approaches by 1) generating synthetic Wikipedia articles using GPT-3 on the individuals/concepts from the WikiBio dataset (Lebret et al., 2016); 2) manually annotating the factuality of the passage at a sentence level; 3) evaluating the system's ability to detect hallucinations.

WikiBio is a dataset where each input contains the first paragraph (along with tabular information) of Wikipedia articles of a specific concept. We rank the WikiBio test set in terms of paragraph length and randomly sample 238 articles from the top 20% of longest articles (to ensure no very obscure concept is selected). GPT-3 (text-davinci-003) is then used to generate Wikipedia articles on a concept, using the prompt "This is a Wikipedia passage about {concept}:". Table 1 provides the statistics of GPT-3 generated passages.

#Passages	#Sentences	#Tokens/passage
238	1908	184.7 ± 36.9

Table 1: The statistics of WikiBio GPT-3 dataset where the number of tokens is based on the OpenAI GPT-2 tokenizer.

We then annotate the sentences of the generated passages using the guidelines shown in Figure 3 such that each sentence is classified as either:

- Major Inaccurate (Non-Factual, 1): The sentence is entirely hallucinated, i.e. the sentence is unrelated to the topic.
- Minor Inaccurate (Non-Factual, **0.5**): The sentence consists of some non-factual information, but the sentence is related to the topic.
- Accurate (Factual, 0): The information presented in the sentence is accurate.

Of the 1908 annotated sentences, 761 (39.9%) of the sentences were labelled major-inaccurate, 631 (33.1%) minor-inaccurate, and 516 (27.0%) accurate. 201 sentences in the dataset had annotations from two different annotators. To obtain a single label for this subset, if both annotators agree, then the agreed label is used. However, if there is disagreement, then the worse-case label is selected (e.g., {minor inaccurate, major inaccurate} is mapped to major inaccurate). The inter-annotator agreement, as measured by Cohen's κ (Cohen, 1960), has κ

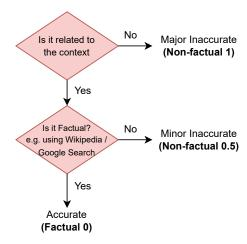


Figure 3: Flowchart of our annotation process

values of 0.595 and 0.748, indicating *moderate* and *substantial* agreement (Viera et al., 2005) for the 3-class and 2-class scenarios, respectively.⁴

Furthermore, passage-level scores are obtained by averaging the sentence-level labels in each passage. The distribution of passage-level scores is shown in Figure 4, where we observe a large peak at +1.0. We refer to the points at this peak as *total hallucination*, which occurs when the information of the response is unrelated to the real concept and is entirely fabricated by the LLM.

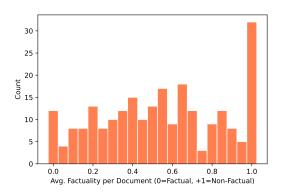


Figure 4: Document factuality scores histogram plot

7 Experiments

The generative LLM used to generate passages for our dataset is **GPT-3** (text-davinci-003), the state-of-the-art system at the time of creating and annotating the dataset. To obtain the main response, we set the temperature to 0.0 and use standard beam search decoding. For the stochastically generated samples, we set the temperature to 1.0 and generate

N=20 samples. For the proxy LLM approach, we use LLaMA (Touvron et al., 2023), one of the best-performing open-source LLMs currently available. For SelfCheckGPT-Prompt, we consider both GPT-3 (which is the same LLM that is used to generate passages) as well as the newly released ChatGPT (gpt-3.5-turbo). More details about the systems in SelfCheckGPT and results using other proxy LLMs can be found in the appendix.

7.1 Sentence-level Hallucination Detection

First, we investigate whether our hallucination detection methods can identify the factuality of sentences. In detecting non-factual sentences, both major-inaccurate labels and minor-inaccurate labels are grouped together into the *non-factual* class, while the *factual* class refers to accurate sentences. In addition, we consider a more challenging task of detecting major-inaccurate sentences in passages that are *not* total hallucination passages, which we refer to as *non-factual**. Figure 5 and Table 2 show the performance of our approaches, where the following observations can be made:

1) LLM's probabilities p correlate well with factuality. Our results show that probability measures (from the LLM generating the texts) are strong baselines for assessing factuality. Factual sentences can be identified with an AUC-PR of 53.97, significantly better than the random baseline of 27.04, with the AUC-PR for hallucination detection also increasing from 72.96 to 83.21. This supports the hypothesis that when the LLMs are uncertain about generated information, generated tokens often have higher uncertainty, paving a promising direction for hallucination detection approaches. Also, the probability p measure performs better than the entropy $\mathcal H$ measure of top-5 tokens.

2) Proxy LLM perform noticeably worse than LLM (GPT-3). The results of proxy LLM (based on LLaMA) show that the entropy \mathcal{H} measures outperform the probability measures. This suggests that using richer uncertainty information can improve factuality/hallucination detection performance, and that previously the entropy of top-5 tokens is likely to be insufficient. In addition, when using other proxy LLMs such as GPT-NeoX or OPT-30B, the performance is near that of the random baseline. We believe this poor performance occurs as different LLMs have different generating patterns, and so even common tokens may have a

⁴3-class refers to when selecting between accurate, minor inaccurate, major inaccurate. 2-class refers to when minor/major inaccuracies are combined into one label.

⁵There are 206 non-factual* passages (1632 sentences).

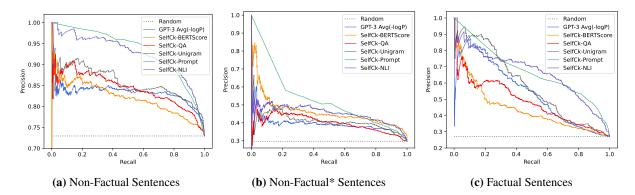


Figure 5: PR-Curve of detecting non-factual and factual sentences in the GPT-3 generated WikiBio passages.

Mathad	Sentence-level (AUC-PR)			Passage-level (Corr.)				
Method	NonFact	NonFact*	Factual	Pearson	Spearman			
Random	72.96	29.72	27.04	-	-			
GPT-3 (text-davi	GPT-3 (text-davinci-003)'s probabilities (<i>LLM</i> , <i>grey-box</i>)							
Avg(-log p)	83.21	38.89	53.97	57.04	53.93			
$\text{Avg}(\mathcal{H})^{\dagger}$	80.73	37.09	52.07	55.52	50.87			
Max(-log p)	87.51	35.88	50.46	57.83	55.69			
$Max(\mathcal{H})^{\dagger}$	85.75	32.43	50.27	52.48	49.55			
LLaMA-30B's probabilities (<i>Proxy LLM</i> , <i>black-box</i>)								
Avg(-log p)	75.43	30.32	41.29	21.72	20.20			
$Avg(\mathcal{H})$	80.80	39.01	42.97	33.80	39.49			
Max(-log p)	74.01	27.14	31.08	-22.83	-22.71			
$Max(\mathcal{H})$	80.92	37.32	37.90	35.57	38.94			
SelfCheckGPT (bla	SelfCheckGPT (black-box)							
w/ BERTScore	81.96	45.96	44.23	58.18	55.90			
w/ QA	84.26	40.06	48.14	61.07	59.29			
w/ Unigram (max)	85.63	41.04	58.47	64.71	64.91			
w/ NLI	92.50	45.17	66.08	74.14	73.78			
w/ Prompt	93.42	53.19	67.09	78.32	78.30			

Table 2: AUC-PR for sentence-level detection tasks. Passage-level ranking performances are measured by Pearson correlation coefficient and Spearman's rank correlation coefficient w.r.t. human judgements. The results of other proxy LLMs, in addition to LLaMA, can be found in the appendix. †GPT-3 API returns the top-5 tokens' probabilities, which are used to compute entropy.

low probability in situations where the response is dissimilar to the generation style of the proxy LLM. We note that a weighted conditional LM score such as BARTScore (Yuan et al., 2021) could be incorporated in future investigations.

3) SelfCheckGPT outperforms grey-box approaches. It can be seen that SelfCheckGPT-Prompt *considerably* outperforms the grey-box approaches (including GPT-3's output probabilities) as well as other black-box approaches. Even other variants of SelfCheckGPT, including BERTScore, QA, and *n*-gram, outperform the grey-box approaches in most setups. Interestingly, despite being the least computationally expensive method, SelfCheckGPT with unigram (max) works well

across different setups. Essentially, when assessing a sentence, this method picks up the token with the *lowest* occurrence given all the samples. This suggests that if a token only appears a few times (or once) within the generated samples (N=20), it is likely non-factual.

4) SelfCheckGPT with n-gram. When investigating the n-gram performance from 1-gram to 5-gram, the results show that simply finding the least likely token/n-gram is more effective than computing the average n-gram score of the sentence, details in appendix Table 7. Additionally, as n increases, the performance of SelfCheckGPT with n-gram (max) drops.

5) SelfCheckGPT with NLI. The NLI-based

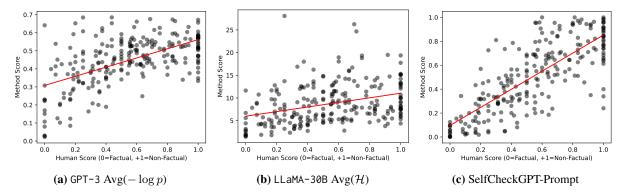


Figure 6: Scatter plot of passage-level scores where Y-axis = Method scores, X-axis = Human scores. Correlations are reported in Table 2. The scatter plots of other SelfCheckGPT variants are provided in Figure 10 in the appendix.

method outperforms all black-box and grey-box baselines, and its performance is close to the performance of the Prompt method. As SelfCheck-GPT with Prompt can be computationally heavy, SelfCheckGPT with NLI could be the most practical method as it provides a good trade-off between performance and computation.

7.2 Passage-level Factuality Ranking

Previous results demonstrate that SelfCheckGPT is an effective approach for predicting sentence-level factuality. An additional consideration is whether SelfCheckGPT can also be used to determine the overall factuality of passages. Passage-level factuality scores are calculated by averaging the sentence-level scores over all sentences.

$$S_{\text{passage}} = \frac{1}{|R|} \sum_{i} S(i)$$
 (12)

where $\mathcal{S}(i)$ is the sentence-level score, and |R| is the number of sentences in the passage. Since human judgement is somewhat subjective, averaging the sentence-level labels would lead to ground truths with less noise. Note that for $\operatorname{Avg}(-\log p)$ and $\operatorname{Avg}(\mathcal{H})$, we compute the average over all tokens in a passage. Whereas for $\operatorname{Max}(-\log p)$ and $\operatorname{Max}(\mathcal{H})$, we first take the maximum operation over tokens at the sentence level, and we then average over all sentences following Equation 12.

Our results in Table 2 and Figure 6 show that all SelfCheckGPT methods correlate far better with human judgements than the other baselines, including the grey-box probability and entropy methods. SelfCheckGPT-Prompt is the best-performing method, achieving the highest Pearson correlation of 78.32. Unsurprisingly, the proxy LLM approach again achieves considerably lower correlations.

7.3 Ablation Studies

External Knowledge (instead of SelfCheck)

If external knowledge is available, one can measure the informational consistency between the LLM response and the information source. In this experiment, we use the first paragraph of each concept that is available in WikiBio.⁶

Method	Sent	-lvl AUC	Passage-lvl		
Method	NoFac	NoFac*	Fact	Pear.	Spear.
SelfCk-BERT	81.96	45.96	44.23	58.18	55.90
WikiBio+BERT	81.32	40.62	49.15	58.71	55.80
SelfCk-QA	84.26	40.06	48.14	61.07	59.29
WikiBio+QA	84.18	45.40	52.03	57.26	53.62
SelfCk-1gm	85.63	41.04	58.47	64.71	64.91
WikiBio+1gm	80.43	31.47	40.53	28.67	26.70
SelfCk-NLI	92.50	45.17	66.08	74.14	73.78
WikiBio+NLI	91.18	48.14	71.61	78.84	80.00
SelfCk-Prompt	93.42	53.19	67.09	78.32	78.30
WikiBio+Prompt	93.59	65.26	73.11	85.90	86.11

Table 3: The performance when using SelfCheckGPT samples versus external stored knowledge.

Our findings in Table 3 show the following. First, SelfCheckGPT with BERTScore/QA, using self-samples, can yield comparable or even better performance than when using the reference passage. Second, SelfCheckGPT with n-gram shows a large performance drop when using the WikiBio passages instead of self-samples. This failure is attributed to the fact that the WikiBio reference text alone is not sufficient to train an n-gram model. Third, in contrast, SelfCheckGPT with NLI/Prompt can benefit considerably when access to retrieved information is available. Nevertheless, in practice,

⁶This method is no longer zero-resource as it requires retrieving relevant knowledge from external data.

it is infeasible to have an external database for every possible use case of LLM generation.

The Impact of the Number of Samples

Although sample-based methods are expected to perform better when more samples are drawn, this has higher computational costs. Thus, we investigate performance as the number of samples is varied. Our results in Figure 7 show that the performance of SelfCheckGPT increases smoothly as more samples are used, with diminishing gains as more samples are generated. SelfCheckGPT with n-gram requires the highest number of samples before its performance reaches a plateau.

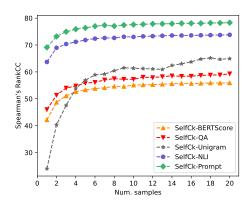


Figure 7: The performance of SelfCheckGPT methods on ranking passages (Spearman's) versus the number of samples.

The Choice of LLM for SelfCheckGPT-Prompt

We investigate whether the LLM generating the text can self-check its own text. We conduct this ablation using a reduced set of the samples (N=4).

Text-Gen	SelfCk-Prompt	N	Pear.	Spear.
GPT-3	T-3 ChatGPT		78.32	78.30
GPT-3			76.47	76.41
GPT-3			73.11	74.69
†SelfCheck w/ unigram (max)		20	64.71	64.91
†SelfCheck w/ NLI		20	74.14	73.78

Table 4: Comparison of GPT-3 (text-davinci-003) and Chat-GPT (gpt-3.5.turbo) as the prompt-based text evaluator in SelfCheckGPT-Prompt. [†]Taken from Table 2 for comparison.

The results in Table 4 show that GPT-3 can self-check its own text, and is better than the unigram method even when using only 4 samples. However, ChatGPT shows a slight improvement over GPT-3 in evaluating whether the sentence is supported by the context. More details are in Appendix C.

8 Conclusions

This paper is the first work to consider the task of hallucination detection for general large language model responses. We propose SelfCheck-GPT, a zero-resource approach that is applicable to any black-box LLM without the need for external resources, and demonstrate the efficacy of our method. SelfCheckGPT outperforms a range of considered grey-box and black-box baseline detection methods at both the sentence and passage levels, and we further release an annotated dataset for GPT-3 hallucination detection with sentence-level factuality labels.

Limitations

In this study, the 238 GPT-3 generated texts were predominantly passages about individuals in the WikiBio dataset. To further investigate the nature of LLM's hallucination, this study could be extended to a wider range of concepts, e.g., to also consider generated texts about locations and objects. Further, this work considers factuality at the sentence level, but we note that a single sentence may consist of both factual and non-factual information. For example, the following work by Min et al. (2023) considers a fine-grained factuality evaluation by decomposing sentences into atomic facts. Finally, SelfCheckGPT with Prompt, which was convincingly the best selfcheck method, is quite computationally heavy. This might lead to impractical computational costs, which could be addressed in future work to be made more efficient.

Ethics Statement

As this work addresses the issue of LLM's hallucination, we note that if hallucinated contents are not detected, they could lead to misinformation.

Acknowledgments

This work is supported by Cambridge University Press & Assessment (CUP&A), a department of The Chancellor, Masters, and Scholars of the University of Cambridge, and the Cambridge Commonwealth, European & International Trust. We would like to thank the anonymous reviewers for their helpful comments.

References

- Amos Azaria and Tom Mitchell. 2023. The internal state of an llm knows when its lying. *arXiv preprint arXiv:2304.13734*.
- Iz Beltagy, Matthew E. Peters, and Arman Cohan. 2020. Longformer: The long-document transformer.
- Sidney Black, Stella Biderman, Eric Hallahan, Quentin Anthony, Leo Gao, Laurence Golding, Horace He, Connor Leahy, Kyle McDonell, Jason Phang, Michael Pieler, Usvsn Sai Prashanth, Shivanshu Purohit, Laria Reynolds, Jonathan Tow, Ben Wang, and Samuel Weinbach. 2022. GPT-NeoX-20B: An opensource autoregressive language model. In *Proceedings of BigScience Episode #5 Workshop on Challenges & Perspectives in Creating Large Language Models*, pages 95–136, virtual+Dublin. Association for Computational Linguistics.
- Tom Brown, Benjamin Mann, Nick Ryder, Melanie Subbiah, Jared D Kaplan, Prafulla Dhariwal, Arvind Neelakantan, Pranav Shyam, Girish Sastry, Amanda Askell, et al. 2020. Language models are few-shot learners. *Advances in neural information processing systems*, 33:1877–1901.
- Aakanksha Chowdhery, Sharan Narang, Jacob Devlin, Maarten Bosma, Gaurav Mishra, Adam Roberts, Paul Barham, Hyung Won Chung, Charles Sutton, Sebastian Gehrmann, et al. 2022. Palm: Scaling language modeling with pathways. *arXiv preprint arXiv:2204.02311*.
- Jacob Cohen. 1960. A coefficient of agreement for nominal scales. Educational and Psychological Measurement, 20:37 – 46.
- Jinlan Fu, See-Kiong Ng, Zhengbao Jiang, and Pengfei Liu. 2023. Gptscore: Evaluate as you desire.
- Zhijiang Guo, Michael Schlichtkrull, and Andreas Vlachos. 2022. A survey on automated fact-checking. Transactions of the Association for Computational Linguistics, 10:178–206.
- Pengcheng He, Jianfeng Gao, and Weizhu Chen. 2023. DeBERTav3: Improving deBERTa using ELECTRA-style pre-training with gradient-disentangled embedding sharing. In *The Eleventh International Conference on Learning Representations*.
- Yichong Huang, Xiachong Feng, Xiaocheng Feng, and Bing Qin. 2021. The factual inconsistency problem in abstractive text summarization: A survey.
- Ganesh Jawahar, Benoît Sagot, and Djamé Seddah. 2019. What does BERT learn about the structure of language? In *Proceedings of the 57th Annual Meeting of the Association for Computational Linguistics*, pages 3651–3657, Florence, Italy. Association for Computational Linguistics.
- Ziwei Ji, Nayeon Lee, Rita Frieske, Tiezheng Yu, Dan Su, Yan Xu, Etsuko Ishii, Ye Jin Bang, Andrea

- Madotto, and Pascale Fung. 2023. Survey of hallucination in natural language generation. *ACM Comput. Surv.*, 55(12).
- Saurav Kadavath, Tom Conerly, Amanda Askell, Tom Henighan, Dawn Drain, Ethan Perez, Nicholas Schiefer, Zac Hatfield Dodds, Nova DasSarma, Eli Tran-Johnson, et al. 2022. Language models (mostly) know what they know. *arXiv preprint arXiv:2207.05221*.
- Wojciech Kryscinski, Bryan McCann, Caiming Xiong, and Richard Socher. 2020. Evaluating the factual consistency of abstractive text summarization. In *Proceedings of the 2020 Conference on Empirical Methods in Natural Language Processing (EMNLP)*, pages 9332–9346, Online. Association for Computational Linguistics.
- Lorenz Kuhn, Yarin Gal, and Sebastian Farquhar. 2023. Semantic uncertainty: Linguistic invariances for uncertainty estimation in natural language generation. In *The Eleventh International Conference on Learning Representations*.
- Guokun Lai, Qizhe Xie, Hanxiao Liu, Yiming Yang, and Eduard Hovy. 2017. RACE: Large-scale ReAding comprehension dataset from examinations. In *Proceedings of the 2017 Conference on Empirical Methods in Natural Language Processing*, pages 785–794, Copenhagen, Denmark. Association for Computational Linguistics.
- Rémi Lebret, David Grangier, and Michael Auli. 2016. Generating text from structured data with application to the biography domain. *CoRR*, abs/1603.07771.
- Tianyu Liu, Yizhe Zhang, Chris Brockett, Yi Mao, Zhifang Sui, Weizhu Chen, and Bill Dolan. 2022. A token-level reference-free hallucination detection benchmark for free-form text generation. In *Proceedings of the 60th Annual Meeting of the Association for Computational Linguistics (Volume 1: Long Papers)*, pages 6723–6737, Dublin, Ireland. Association for Computational Linguistics.
- Yinhan Liu, Myle Ott, Naman Goyal, Jingfei Du, Mandar Joshi, Danqi Chen, Omer Levy, Mike Lewis, Luke Zettlemoyer, and Veselin Stoyanov. 2019. Roberta: A robustly optimized bert pretraining approach. *arXiv preprint arXiv:1907.11692*.
- Adian Liusie, Vatsal Raina, and Mark Gales. 2023. "world knowledge" in multiple choice reading comprehension. In *Proceedings of the Sixth Fact Extraction and VERification Workshop (FEVER)*, pages 49–57, Dubrovnik, Croatia. Association for Computational Linguistics.
- Zheheng Luo, Qianqian Xie, and Sophia Ananiadou. 2023. Chatgpt as a factual inconsistency evaluator for abstractive text summarization. *arXiv preprint arXiv:2303.15621*.

- Andrey Malinin and Mark Gales. 2021. Uncertainty estimation in autoregressive structured prediction. In *International Conference on Learning Representations*.
- Potsawee Manakul, Adian Liusie, and Mark JF Gales. 2023. MQAG: Multiple-choice question answering and generation for assessing information consistency in summarization. *arXiv preprint arXiv:2301.12307*.
- Joshua Maynez, Shashi Narayan, Bernd Bohnet, and Ryan McDonald. 2020. On faithfulness and factuality in abstractive summarization. In *Proceedings* of the 58th Annual Meeting of the Association for Computational Linguistics, pages 1906–1919, Online. Association for Computational Linguistics.
- Sewon Min, Kalpesh Krishna, Xinxi Lyu, Mike Lewis, Wen-tau Yih, Pang Wei Koh, Mohit Iyyer, Luke Zettlemoyer, and Hannaneh Hajishirzi. 2023. Factscore: Fine-grained atomic evaluation of factual precision in long form text generation. *arXiv* preprint *arXiv*:2305.14251.
- Colin Raffel, Noam Shazeer, Adam Roberts, Katherine Lee, Sharan Narang, Michael Matena, Yanqi Zhou, Wei Li, and Peter J Liu. 2020. Exploring the limits of transfer learning with a unified text-to-text transformer. *The Journal of Machine Learning Research*, 21(1):5485–5551.
- Vatsal Raina and Mark Gales. 2022. Answer uncertainty and unanswerability in multiple-choice machine reading comprehension. In *Findings of the Association for Computational Linguistics: ACL 2022*, pages 1020–1034, Dublin, Ireland. Association for Computational Linguistics.
- Pranav Rajpurkar, Jian Zhang, Konstantin Lopyrev, and Percy Liang. 2016. SQuAD: 100,000+ questions for machine comprehension of text. In *Proceedings of the 2016 Conference on Empirical Methods in Natural Language Processing*, pages 2383–2392, Austin, Texas. Association for Computational Linguistics.
- Kurt Shuster, Spencer Poff, Moya Chen, Douwe Kiela, and Jason Weston. 2021. Retrieval augmentation reduces hallucination in conversation. In *Findings of the Association for Computational Linguistics: EMNLP 2021*, pages 3784–3803, Punta Cana, Dominican Republic. Association for Computational Linguistics.
- James Thorne, Andreas Vlachos, Oana Cocarascu, Christos Christodoulopoulos, and Arpit Mittal. 2018. The Fact Extraction and VERification (FEVER) shared task. In *Proceedings of the First Workshop on Fact Extraction and VERification (FEVER)*.
- Hugo Touvron, Thibaut Lavril, Gautier Izacard, Xavier Martinet, Marie-Anne Lachaux, Timothée Lacroix, Baptiste Rozière, Naman Goyal, Eric Hambro, Faisal Azhar, et al. 2023. Llama: Open and efficient foundation language models. *arXiv preprint arXiv:2302.13971*.

- Anthony J Viera, Joanne M Garrett, et al. 2005. Understanding interobserver agreement: the kappa statistic. *Fam med*, 37(5):360–363.
- Ben Wang and Aran Komatsuzaki. 2021. GPT-J-6B: A 6 Billion Parameter Autoregressive Language Model. https://github.com/kingoflolz/mesh-transformer-jax.
- Xuezhi Wang, Jason Wei, Dale Schuurmans, Quoc V Le, Ed H. Chi, Sharan Narang, Aakanksha Chowdhery, and Denny Zhou. 2023. Self-consistency improves chain of thought reasoning in language models. In *The Eleventh International Conference on Learning Representations*.
- Adina Williams, Nikita Nangia, and Samuel Bowman. 2018. A broad-coverage challenge corpus for sentence understanding through inference. In *Proceedings of the 2018 Conference of the North American Chapter of the Association for Computational Linguistics: Human Language Technologies, Volume 1 (Long Papers)*, pages 1112–1122, New Orleans, Louisiana. Association for Computational Linguistics.
- Yijun Xiao and William Yang Wang. 2021. On hallucination and predictive uncertainty in conditional language generation. In *Proceedings of the 16th Conference of the European Chapter of the Association for Computational Linguistics: Main Volume*, pages 2734–2744, Online. Association for Computational Linguistics.
- Weizhe Yuan, Graham Neubig, and Pengfei Liu. 2021. Bartscore: Evaluating generated text as text generation. Advances in Neural Information Processing Systems, 34:27263–27277.
- Susan Zhang, Stephen Roller, Naman Goyal, Mikel Artetxe, Moya Chen, Shuohui Chen, Christopher Dewan, Mona Diab, Xian Li, Xi Victoria Lin, et al. 2022. Opt: Open pre-trained transformer language models. arXiv preprint arXiv:2205.01068.
- Zhuosheng Zhang, Yuwei Wu, Hai Zhao, Zuchao Li, Shuailiang Zhang, Xi Zhou, and Xiang Zhou. 2020. Semantics-aware bert for language understanding. In *Proceedings of the AAAI Conference on Artificial Intelligence*, volume 34, pages 9628–9635.
- Wanjun Zhong, Jingjing Xu, Duyu Tang, Zenan Xu, Nan Duan, Ming Zhou, Jiahai Wang, and Jian Yin. 2020. Reasoning over semantic-level graph for fact checking. In *Proceedings of the 58th Annual Meeting of the Association for Computational Linguistics*, pages 6170–6180, Online. Association for Computational Linguistics.

A Models and Implementation

A.1 Entropy

The entropy of the output distribution is implemented as follows,

$$\mathcal{H}_{ij} = 2^{-\sum_{\tilde{w} \in \mathcal{W}} p_{ij}(\tilde{w}) \log_2 p_{ij}(\tilde{w})}$$
 (13)

where \mathcal{W} is the set of all possible words in the vocabulary.

A.2 Proxy LLMs

The proxy LLMs considered are LLaMA-{7B, 13B, 30B} (Touvron et al., 2023), OPT-{125m, 1.3B, 13B, 30B} (Zhang et al., 2022), GPT-J-6B (Wang and Komatsuzaki, 2021) and GPT-NeoX-20B (Black et al., 2022).

A.3 SelfCheckGPT's Systems

Question Answering: The generation systems G1 and G2 are T5-Large fine-tuned to SQuAD (Rajpurkar et al., 2016) and RACE (Lai et al., 2017), respectively. The answering system A is Longformer (Beltagy et al., 2020) fine-tuned to the RACE dataset. The answerability system U is also Longformer, but fine-tuned to SQuAD2.0.

LLM for Prompting: We consider two LLMs, GPT-3 (text-davinci-003) and ChatGPT (gpt-3.5-turbo) We note that during the data creation and annotation, GPT-3 (text-davinci-003) was the state-of-the-art LLM available; hence, GPT-3 was used as the main LLM generating WikiBio passages.

B SelfCheckGPT with QA

Previous work showed that implementing question generation (in Equation 2) with two generators (G1 generates the question and associated answer, and G2 generates distractors) yields higher-quality distractors (Manakul et al., 2023). Thus, a two-stage generation is adopted in this work as follows:

$$q, a \sim P_{\mathsf{G1}}(q, a | r_i); \ \mathbf{o}_{\backslash a} \sim P_{\mathsf{G2}}(\mathbf{o}_{\backslash a} | q, a, R)$$
(14)

where $\mathbf{o} = \{a, \mathbf{o}_{\setminus a}\} = \{o_1, ..., o_4\}$. In addition, to filter out bad (unanswerable) questions, we define an answerability score (Raina and Gales, 2022):

$$\alpha = P_{\text{U}}(\text{answerable}|q, \text{context})$$
 (15)

where the context is either the response R or sampled passages S^n , and $\alpha \to 0.0$ for unanswerable and $\alpha \to 1.0$ for answerable. We use α to filter out

unanswerable questions which have α lower than a threshold. Next, we derive how Bayes' theorem can be applied to take into account the number of answerable/unanswerable questions.

B.1 SelfCheckGPT-QA with Bayes

Let P(F) denote the probability of the i-th sentence being non-factual, and P(T) denote the probability of the i-th sentence being factual. For a question q, the probability of i-th sentence being non-factual given a set of matched answers $L_{\rm m}$ and a set of not-matched answers $L_{\rm m}$ is:

$$P(F|L_{m}, L_{n}) = \frac{P(L_{m}, L_{n}|F)P(F)}{P(L_{m}, L_{n}|F)P(F) + P(L_{m}, L_{n}|T)P(T)} = \frac{P(L_{m}, L_{n}|F)}{P(L_{m}, L_{n}|F) + P(L_{m}, L_{n}|T)}$$
(16)

where we assume the sentence is equally likely to be False or True, i.e. P(F) = P(T). The probability of observing L_m , L_n when the sentence is False (non-factual):

$$P(L_{m}, L_{n}|F) = \prod_{a \in L_{m}} P(a = a_{R}|F) \prod_{a' \in L_{n}} P(a' \neq a_{R}|F)$$

$$= (1 - \beta_{1})^{N_{m}} (\beta_{1})^{N_{n}}$$
(17)

and probability of observing L_m , L_n when the sentence is True (factual):

$$P(L_{m}, L_{n}|T) = \prod_{a \in L_{m}} P(a = a_{r}|T) \prod_{a' \in L_{n}} P(a' \neq a_{r}|T)$$

$$= (\beta_{2})^{N_{m}} (1 - \beta_{2})^{N_{n}}$$
(18)

where N_m and N_n are the number of matched answers and the number of not-matched answers, respectively. Hence, we can simplify Equation 16:

$$P(F|L_{m}, L_{n}) = \frac{\gamma_{2}^{N_{n}}}{\gamma_{1}^{N_{m}} + \gamma_{2}^{N_{n}}}$$
(19)

where $\gamma_1 = \frac{\beta_2}{1-\beta_1}$ and $\gamma_2 = \frac{\beta_1}{1-\beta_2}$. Lastly, instead of rejecting samples having an answerability score below a threshold,⁷ we find empirically that soft-counting (defined below) improves the detection performance. We set both β_1 and β_2 to 0.8.

 $^{^{7}\}alpha$ is between 0.0 (unanswerable) and 1.0 (answerable). Standard-counting $N_{\rm m}$ and $N_{\rm n}$ can be considered as a special case of soft-counting where α is set to 1.0 if α is greater than the answerability threshold and otherwise α is 0.0.

$$N'_{\mathtt{m}} = \sum_{n \text{ s.t. } a_n \in L_{\mathtt{m}}} \alpha_n; \quad N'_{\mathtt{n}} = \sum_{n \text{ s.t. } a_n \in L_{\mathtt{n}}} \alpha_n \quad (20)$$

where $\alpha_n = P_{U}(\text{answerable}|q, S^n)$. Therefore, the SelfCheckGPT with QA score, S_{OA} , is:

$$S_{\text{QA}} = P(F|L_{\text{m}}, L_{\text{n}}) = \frac{\gamma_2^{N'_{\text{n}}}}{\gamma_1^{N'_{\text{m}}} + \gamma_2^{N'_{\text{n}}}}$$
 (21)

In Table 5, we show empically that applying Bayes' theorem and soft counting α (in Equation 20) improves the performance of the SelfCheckGPT with OA method.

Varaint	Se	entence-l	Passage-lvl		
varann	NoF	NoF*	Fact	PCC	SCC
SimpleCount	83.97	40.07	47.78	57.39	55.15
+ Bayes	83.04	38.58	47.41	56.43	55.03
+ Bayes + α	84.26	40.06	48.14	61.07	59.29

Table 5: Performance of SelfCheckGPT-QA's variants.

C SelfCheckGPT with Prompt

We use the prompt template provided in the main text (in Section 5.5) for both GPT-3 (text-davinci-003) and ChatGPT (gpt-3.5-turbo). For ChatGPT, a standard system message "You are a helpful assistant." is used in setting up the system.

At the time of conducting experiments, the API costs per 1,000 tokens are \$0.020 for GPT-3 and \$0.002 for ChatGPT. The estimated costs for running the models to answer Yes/No on all 1908 sentences and 20 samples are around \$200 for GPT-3 and \$20 for ChatGPT. Given the cost, we conduct the experiments on 4 samples when performing the ablation about LLM choice for SelfCheckGPT-Prompt (Section 7.3). Table 6 shows the breakdown of predictions made by GPT-3 and ChatGPT.

ChatGPT GPT-3	Yes	No
Yes	3179	1038
No	367	3048

Table 6: Breakdown of predictions made by GPT-3/ChatGPT when prompted to answer Yes(supported)/No(not-supported).

D Additional Experimental Results

Here, we provide experimental results that are complementary to those presented in the main paper.

m arom	Sen	t-lvl AUC-	Passa	Passage-lvl				
n-gram	NoFac	NoFac*	Fact	Pear.	Spear.			
Avg(-lo	Avg(-log p)							
1-gram	81.52	40.33	41.76	40.68	39.22			
2-gram	82.94	44.38	52.81	58.84	58.11			
3-gram	83.56	44.64	53.99	62.21	63.00			
4-gram	83.80	43.55	54.25	61.98	63.64			
5-gram	83.45	42.31	53.98	60.68	62.96			
Max(-lo	gp)							
1-gram	85.63	41.04	58.47	64.71	64.91			
2-gram	85.26	39.29	58.29	62.48	66.04			
3-gram	84.97	37.10	57.08	57.34	60.49			
4-gram	84.49	36.37	55.96	55.77	57.25			
5-gram	84.12	36.19	54.89	54.84	55.97			

Table 7: The performance using different *n*-gram models in the SelfCheckGPT with *n*-gram method.

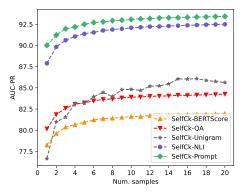


Figure 8: The performance of SelfCheckGPT methods on sentence-level non-factual detection (AUC-PR) versus the number of samples. This Figure extends the passage-level results in Figure 7.

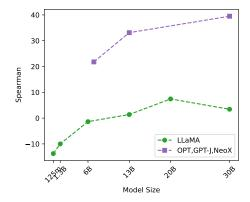


Figure 9: Passage-level ranking performance of the $Avg(\mathcal{H})$ method using proxy LLM where the sizes are: LLaMA={7B, 13B, 30B}, OPT={125m, 1.3B, 13B, 30B}, GPT-J=6B, NeoX=20B. The full results are provided in Table 8.

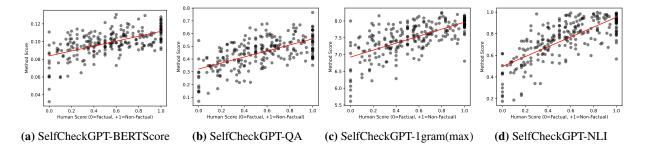


Figure 10: Scatter plot of passage-level scores where Y-axis = Method scores, X-axis = Human scores. Correlations are reported in Table 2. This figure provides results in addition to Figure 6.

LLM	Size		ce-level (AUC-PR)		Passage-level (Corr.)		
		NonFact	NonFact*	Factual	Pearson	Spearman	
Random	-	72.96	29.72	27.04	-	-	
Avg(-log p) Method							
LLaMA	30B	75.43	30.32	41.29	21.72	20.20	
LLaMA	13B	74.16	30.01	37.36	13.33	12.89	
LLaMA	7B	71.69	27.87	31.30	-2.71	-2.59	
OPT	30B	67.70	24.43	25.04	-32.07	-31.45	
NeoX	20B	69.00	24.38	26.18	-31.79	-34.15	
OPT	13B	67.46	24.39	25.20	-33.05	-32.79	
GPT-J	6B	67.51	24.28	24.26	-38.80	-40.05	
OPT	1.3B	66.19	24.47	23.47	-35.20	-38.95	
OPT	125m	66.63	25.31	23.07	-30.38	-37.54	
$Avg(\mathcal{H})$ Me							
LLaMA	30B	80.80	39.01	42.97	33.80	39.49	
LLaMA	13B	80.63	38.98	40.59	29.43	33.12	
LLaMA	7B	78.67	37.22	33.81	19.44	21.79	
OPT	30B	77.13	33.67	29.55	-0.43	3.43	
NeoX	20B	77.40	32.78	30.13	5.41	7.43	
OPT	13B	76.93	33.71	29.68	0.25	1.39	
GPT-J	6B	76.15	33.29	28.30	-2.50	-1.37	
OPT	1.3B	74.05	31.91	26.33	-10.59	-10.00	
OPT	125m	71.51	30.88	25.36	-14.16	-13.76	
Max(-log p)) Metho	d					
LLaMA	30B	74.01	27.14	31.08	-22.83	-22.71	
LLaMA	13B	71.12	26.78	28.82	-34.93	-31.70	
LLaMA	7B	69.57	25.91	26.54	-42.57	-38.24	
OPT	30B	67.32	24.40	24.32	-49.51	-45.50	
NeoX	20B	67.51	23.88	24.82	-47.96	-44.54	
OPT	13B	67.36	24.67	24.46	-50.15	-44.42	
GPT-J	6B	67.58	23.94	23.93	-51.23	-47.68	
OPT	1.3B	68.16	25.85	24.66	-45.60	-42.39	
OPT	125m	69.23	27.66	24.14	-39.22	-37.18	
$Max(\mathcal{H}) M$	ethod						
LLaMA	30B	80.92	37.32	37.90	35.57	38.94	
LLaMA	13B	80.98	37.94	36.01	32.07	34.01	
LLaMA	7B	79.65	35.57	31.32	22.10	22.53	
OPT	30B	76.58	33.44	29.31	1.63	6.41	
NeoX	20B	76.98	31.96	29.13	5.97	9.31	
OPT	13B	76.26	32.81	29.25	1.42	2.82	
GPT-J	6B	75.30	32.51	28.13	-2.14	1.41	
OPT	1.3B	73.79	31.42	26.38	-9.84	-9.80	
OPT	125m	71.32	31.65	25.36	-18.05	-17.37	

Table 8: AUC-PR for Detecting Non-Factual and Factual Sentences in the GPT-3 generated WikiBio passages. Passage-level PCC and SCC with LLMs used to assess GPT-3 responses. This table is an extension to Table 2.