Multi-view Contrastive Learning for Entity Typing over Knowledge Graphs

Zhiwei Hu[♣] Víctor Gutiérrez-Basulto[◇] Zhiliang Xiang[◇] Ru Li[♣]* Jeff Z. Pan[♠]*

- ♣ School of Computer and Information Technology, Shanxi University, China ♦ School of Computer Science and Informatics, Cardiff University, UK
 - ♠ ILCC, School of Informatics, University of Edinburgh, UK
 - ♣ zhiweihu@whu.edu.cn,liru@sxu.edu.cn
 - ⟨{gutierrezbasultov,xiangz6}@cardiff.ac.uk
 - ♠http://knowledge-representation.org/j.z.pan/

Abstract

Knowledge graph entity typing (KGET) aims at inferring plausible types of entities in knowledge graphs. Existing approaches to KGET focus on how to better encode the knowledge provided by the neighbors and types of an entity into its representation. However, they ignore the semantic knowledge provided by the way in which types can be clustered together. In this paper, we propose a novel method called Multi-view Contrastive Learning for knowledge graph Entity Typing (MCLET), which effectively encodes the coarse-grained knowledge provided by clusters into entity and type embeddings. MCLET is composed of three modules: i) Multi-view Generation and Encoder module, which encodes structured information from entity-type, entity-cluster and cluster-type views; ii) Cross-view Contrastive Learning module, which encourages different views to collaboratively improve view-specific representations of entities and types; iii) Entity Typing Prediction module, which integrates multi-head attention and a Mixture-of-Experts strategy to infer missing entity types. Extensive experiments show the strong performance of MCLET compared to the state-of-the-art.

1 Introduction

Knowledge graphs (KGs) (Pan et al., 2017a,b) store graph-like knowledge using triples of the form (s,r,o), indicating that entities s and o are related to each other through a relation type r. KGs also contain entity type knowledge described as (e,has_type,t) , denoting that entity e has type t; e.g., we can express that *Joe Biden* has type $American_politician$, cf. Figure 1. Entity type knowledge plays a key role in various natural language processing related tasks, such as entity and relation linking (Gupta et al., 2017; Pan et al., 2019), knowledge graph completion (Peng et al., 2022; Niu et al., 2022; Wiharja et al., 2020), question

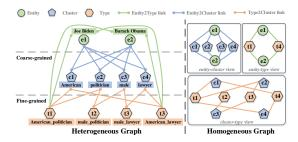


Figure 1: Heterogeneous graph with entities, coarse-grained clusters, and fine-grained types, covering three homogeneous views *entity-type*, *entity-cluster*, and *cluster-type*.

answering (Hu et al., 2022b; Chen et al., 2019; Hu et al., 2023), and relation extraction (Li et al., 2019). However, one cannot always have access to this kind of knowledge as KGs are inevitably incomplete (Zhu et al., 2015). For example, in Figure 1 the entity *Joe Biden* has types *American_politician* and *American_lawyer*, but it should also have types *male_politician* and *male_lawyer*. This phenomenon is common in real-world datasets, for instance, 10% of entities in the FB15k KG have the type */music/artist*, but are missing the type */peo-ple/person* (Moon et al., 2017). Motivated by this, we concentrate on the *Knowledge Graph Entity Typing* (KGET) task which aims at inferring missing entity types in a KG.

A wide variety of approaches to KGET have been already proposed, including embedding-(Moon et al., 2017; Zhao et al., 2020), transformer-(Wang et al., 2019; Hu et al., 2022a) and graph neural network (GNNs) based methods (Pan et al., 2021; Jin et al., 2022). Each of these approaches have their own disadvantages: embedding-based methods ignore the existing neighbor information, transformer-based are computationally costly due to the use of multiple transformers to encode different neighbors and GNNs-based ignore important higher-level semantic content beyond what is readily available in the graph-structure. Indeed,

^{*}Contact Authors

in addition to relational and type neighbors, entity types can often be clustered together to provide coarse-grained information. Importantly, this type of coarse-grain information is available in many KGs, such as YAGO (Suchanek et al., 2007), which provides an alignment between types and Word-Net (Miller, 1995) concepts. The example in Figure 1 shows that between the entity Joe Biden and the type American_politician, there is a layer with cluster-level information American and politician. On the one hand, compared with the type content, the cluster information has a coarser granularity, which can roughly give the possible attributes of an entity and reduce the decision-making space in the entity type prediction task. On the other hand, the introduction of cluster information can enhance the semantic richness of the input KG. For example, from the type assertion (*Joe Biden*, has_type, American_politician) and the clusters American and politician corresponding to type American_politician, we can obtain new semantic connection edges between entities and clusters, i.e., (Joe Biden, has_cluster, American) and (Joe Biden, has cluster, politician). Note that as a type might belong to multiple clusters and a cluster may contain multiple types, a similar phenomenon occurs at the entity-type and entity-cluster levels, e.g, an entity might contain many clusters. Through the interconnection among entities, coarse-grained clusters and fine-grained types, a dense entity-cluster-type heterogeneous graph with multi-level semantic relations can be formed.

To effectively leverage the flow of knowledge between entities, clusters and types, we propose a novel method MCLET, a Multi-view Contrastive Learning model for knowledge graph Entity Typing, including three modules: a Multiview Generation and Encoder module, a Crossview Contrastive Learning module and a Entity Typing Prediction module. The Multi-view Generation and Encoder module aims to convert a heterogeneous graph into three homogeneous graphs entity-type, entity-cluster and cluster-type to encode structured knowledge at different levels of granularity (cf. right side of Figure 1). To collaboratively supervise the three graph views, the Crossview Contrastive Learning module captures the interaction by cross-view contrastive learning mechanism and mutually enhances the view-specific representations. After obtaining the embedding representations of entities and types, the Entity Typing

Prediction module makes full use of the relational and known type neighbor information for entity type prediction. We also introduce a multi-head attention with Mixture-of-Experts (MoE) mechanism to obtain the final prediction score. Our main contributions are the following:

- We propose MCLET, a method which effectively uses entity-type, entity-cluster and cluster-type structured information. We design a cross-view contrastive learning module to capture the interaction between different views.
- We devise a multi-head attention with Mixtureof-Experts mechanism to distinguish the contribution from different entity neighbors.
- We conduct empirical and ablation experiments on two widely used datasets, showing the superiority of MCLET over the existing state-of-art models.

Data, code, and an extended version with appendix are available at https://github.com/zhiweihu1103/ET-MCLET.

2 Related Work

Embedding-based Methods. These methods have been introduced based on the observation that the KGET task can be seen as a sub-task of the completion task (KGC). ETE (Moon et al., 2017) unifies the KGET and KGC tasks by treating the entity-type pair (entity, type) as a triple of the form (entity, has_type, type). ConnectE (Zhao et al., 2020) builds two distinct type inference mechanisms with local typing information and triple knowledge.

Graph Neural Network-based Methods. Given that GNNs inherently capture structural knowledge from graphs (e.g. the neighborhood of an entity), they have been previously used for the KGET task (Jin et al., 2019; Vashishth et al., 2020; Pan et al., 2021; Zhuo et al., 2022; Zhao et al., 2022; Zou et al., 2022a). For example, CET (Pan et al., 2021) introduces two mechanisms to fully utilize neighborhood information in an independent and aggregated manner. MiNer (Jin et al., 2022) proposes a neighborhood information aggregation module to aggregate both one-hop and multi-hop neighbors. However, these type of methods ignore other kind of semantic information, e.g., how types cluster together.

Transformer-based Methods. Many studies use transformer (Vaswani et al., 2017) for KGs related

tasks (Liu et al., 2022; Xie et al., 2022; Chen et al., 2022), including KGC. So, transformer-based methods for KGC, such as CoKE (Wang et al., 2019) and HittER (Chen et al., 2021) can be directly applied to the KGET task. TET (Hu et al., 2022a) presents a dedicated method for KGET. However, the introduction of multiple transformer structures brings a large computational overhead, which limits its application for large datasets.

3 Background

Task Definition. Let \mathcal{E} , \mathcal{R} and \mathcal{T} respectively be finite sets of entities, relation types and entity types. A knowledge graph (KG) \mathcal{G} is the union of $\mathcal{G}_{triples}$ and \mathcal{G}_{types} , where $\mathcal{G}_{triples}$ denotes a set of triples of the form (s, r, o), with $s, o \in \mathcal{E}$ and $r \in \mathcal{R}$, and \mathcal{G}_{types} denotes a set of pairs of the form (e, t), with $e \in \mathcal{E}$ and $t \in \mathcal{T}$. To work with a uniform representation, we convert the pair (e, t) to the triple (e, has_type, t), where has_type is a special role type not occurring in \mathcal{R} . Key to our approach is the information provided by relational and type neighbors. For an entity e, its relational neighbors is the set $\mathcal{N}_r = \{(r, o) \mid (e, r, o) \in \mathcal{G}_{triples}\}$ and its type neighbors is the set $\mathcal{N}_t = \{(has_type, t) \mid$ $(e, has_type, t) \in \mathcal{G}_{types}$. In this paper, we consider the knowledge graph entity typing (KGET) task which aims at inferring missing types from \mathcal{T} in triples from \mathcal{G}_{types} .

Type Knowledge Clustering. Before we introduce our approach to KGET, we start by noting that it is challenging to infer types whose prediction requires integrating various pieces of information together. For example, to predict that the entity Barack Obama has type 20thcentury_American_lawyer, we need to know his birth year (Barack Obama, was_born_in, 1961), place of birth (Barack Obama, place_of_birth, Hawaii), and occupation (Barack Obama, occupation, lawyer). Clearly, this problem is exacerbated by the fact that the KG itself is incomplete, which might more easily lead to prediction errors. However, in practice, type knowledge is often semantically clustered together, e.g., the types male_lawyer, American_lawyer, and 19thcentury_lawyer belong to the cluster lawyer. Naturally, this coarse-grained cluster information could help taming the decision-making process by paying more attention to types within a relevant cluster, without considering 'irrelevant' types from other clusters. With this in mind, we explore the introduction of cluster information into the type prediction process. Therefore, a natural question is how to determine the clusters to which a type belongs to. In fact, the Freebase (Bollacker et al., 2008) and the YAGO (Suchanek et al., 2007) datasets themselves provide cluster information. For the Freebase dataset, the types are annotated in a hierarchical manner, so we can directly obtain cluster information using a rule-like approach based on their type annotations. For instance, the type /location/uk overseas territory belongs to the cluster location and the type /education/educational degree belongs to the cluster education. The YAGO dataset provides an alignment between types and WordNet concepts¹. So, we can directly obtain the words in WordNet (Miller, 1995) describing the cluster to which a type belongs to. For example, for the type wikicategory_People_from_Dungannon, its cluster is wordnet_person_100007846, and for the type wikicategory_Male_actors_from_Arizona, its cluster is wordnet_actor_109765278.

4 Method

In this section, we introduce our proposed method MCLET, which consists of three components: (1) *Multi-view Generation and Encoder* (§4.1); (2) *Cross-view Contrastive Learning* (§4.2); and (3) *Entity Typing Prediction* (§4.3).

4.1 Multi-view Generation and Encoder

For the KGET task, the two parts, $\mathcal{G}_{triples}$ and \mathcal{G}_{types} , of the input KG can be used for inference. The main question is how to make better use of the type graph \mathcal{G}_{tupes} , as this might affect the performance of the model to a large extent. So, the main motivation behind this component of MCLET is to effectively integrate the existing structured knowledge into the type graph. After introducing coarsegrained cluster information into the type graph, a three-level structure is generated: entity, coarsegrained cluster, and fine-grained type, such that the corresponding graph will have three types of edges: entity-type, cluster-type, and entity-cluster. Note that different subgraphs focus on different perspectives of knowledge. For example, the entity-cluster subgraph pays more attention to more abstract content than the entity-type subgraph. Therefore, to fully utilize the knowledge at each level, we convert the heterogeneous type graph into homogeneous graphs and construct an entity-type graph \mathcal{G}_{e2t} , a

¹https://yago-knowledge.org/downloads/yago-3

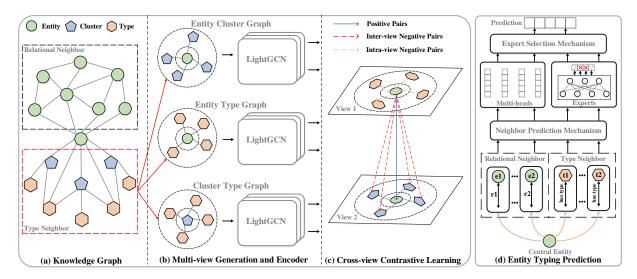


Figure 2: An overview of our MCLET model, containing three modules: Multi-view Generation and Encoder, Cross-view Contrastive Learning, and Entity Typing Prediction.

cluster-type graph \mathcal{G}_{c2t} , and a entity-cluster graph \mathcal{G}_{e2c} separately.

Entity Type Graph. The entity type graph, denoted \mathcal{G}_{e2t} , is the original type graph \mathcal{G}_{types} from the input KG. Recall that different types of an entity can describe knowledge from different perspectives, which might help inferring missing types. For example, given the type assertion (Barack Obama, has_type, 20th-century_American_lawyer), we could deduce the missing type assertion (Barack Obama, has_type, American_lawyer), since the type 20th-century_American_lawyer entails American_lawyer.

Cluster Type Graph. The cluster type graph, denoted \mathcal{G}_{c2t} , is a newly generated graph based on how types are clustered. Type knowledge available in existing KGs inherently contains semantic information about clusters of types. For instance, the type /people/appointer in FB15kET, clearly entails the cluster people. A similar phenomenon occurs in the YAGO43kET KG. Following this insight, for a type t and its cluster c, we use a new relation type is_cluster_of to connect t and c. For instance, from the type /people/appointer and its cluster people we can obtain (people, is_cluster_of, /people/appointer). Note that a type may belong to multiple clusters. For example, the type *American lawyer*, belongs to the clusters American and lawyer.

Entity Cluster Graph. The entity cluster graph, denoted as \mathcal{G}_{e2c} , is generated based on \mathcal{G}_{e2t} and \mathcal{G}_{c2t} . Unlike the entity type graph, the entity cluster graph captures knowledge at a higher level of

abstraction. Therefore, its content has coarser granularity and wider coverage. So, given an entity e and a type t, for a triple (e, has_type, t) from \mathcal{G}_{e2t} and a triple $(c, is_cluster_of, t)$ from \mathcal{G}_{c2t} , we construct a triple $(e, has_cluster, c)$, where $has_cluster$ is a new relation type. Note that because a type may belong to multiple clusters, an entity with this type will also be closely related to multiple clusters. Consider for an example, the entity $Barack\ Obama$ with type $American_lawyer$. Since $American_lawyer$ belongs to the American and lawyer clusters, then there will be $(Barack\ Obama,\ has_cluster,\ American)$ and $(Barack\ Obama,\ has\ cluster,\ lawyer)$ in \mathcal{G}_{e2c} .

Multi-view Encoder. We encode the different views provided by \mathcal{G}_{e2t} , \mathcal{G}_{c2t} , and \mathcal{G}_{e2c} into the representations of entities, types and clusters using graph convolutional networks (GCN) (Kipf and Welling, 2017). More precisely, we adopt Light-GCN's (He et al., 2020) message propagation strategy to encode the information propagation from entity-type, cluster-type, and entity-cluster views. Our choice is supported by the following observation. The three graphs, \mathcal{G}_{e2t} , \mathcal{G}_{c2t} , and \mathcal{G}_{e2c} , are uni-relational, i.e., only one relational type is used, so there is no need a for a heavy multi-relational GCN model like RGCN (Schlichtkrull et al., 2018). Indeed, LightGCN is more efficient because it removes the self-connections from the graph and the nonlinear transformation from the information propagation function. To encode the three views, we use the same LightGCN structure, but no parameter sharing is performed between the corresponding structures. Taking the encoding of \mathcal{G}_{e2t} as an example, to learn the representations of entities and types, the ℓ -th layer's information propagation is defined as:

$$\begin{cases}
\mathbf{x}_{e \leftarrow e2t}^{(\ell)} = \sum_{t \in \mathcal{M}_e} \frac{1}{\sqrt{|\mathcal{M}_e||\mathcal{M}_t|}} \mathbf{x}_{t \leftarrow e2t}^{(\ell-1)} \\
\mathbf{x}_{t \leftarrow e2t}^{(\ell)} = \sum_{e \in \mathcal{M}_t} \frac{1}{\sqrt{|\mathcal{M}_t||\mathcal{M}_e|}} \mathbf{x}_{e \leftarrow e2t}^{(\ell-1)}
\end{cases}$$
(1)

where $\{\mathbf{x}_{e\leftarrow e2t}^{(\ell)}, \mathbf{x}_{t\leftarrow e2t}^{(\ell)}\} \in \mathbb{R}^d$ represent the embeddings of entity e and type t in the graph \mathcal{G}_{e2t} , and d is the dimension of embedding. $\{\mathbf{x}_{e\leftarrow e2t}^{(0)}, \mathbf{x}_{t\leftarrow e2t}^{(0)}\}$ are randomly initialized embeddings at the beginning of training. \mathcal{M}_e and \mathcal{M}_t respectively denote the set of all types connected with entity e and the set of all entities connected with type t. By stacking multiple graph propagation layers, high-order signal content can be properly captured. We further sum up the embedding information of different layers to get the final entity and type representation, defined as:

$$\mathbf{x}_{e \leftarrow e2t}^* = \sum_{i=0}^{L-1} \mathbf{x}_{e \leftarrow e2t}^{(i)}, \ \mathbf{x}_{t \leftarrow e2t}^* = \sum_{i=0}^{L-1} \mathbf{x}_{t \leftarrow e2t}^{(i)}$$
 (2)

where L indicates the number of layers of the Light-GCN. In the same way, we can get the type representation of cluster interaction $\mathbf{x}^*_{t\leftarrow c2t}$ and the cluster representation of type interaction $\mathbf{x}^*_{c\leftarrow c2t}$ from \mathcal{G}_{c2t} , and the entity representation of cluster interaction $\mathbf{x}^*_{c\leftarrow e2c}$ and the cluster representation of entity interaction $\mathbf{x}^*_{c\leftarrow e2c}$ from \mathcal{G}_{e2c} .

4.2 Cross-view Contrastive Learning

Different views can capture content at different levels of granularity. For example, the semantic content of $\mathbf{x}_{e\leftarrow e2c}^*$ in \mathcal{G}_{e2c} is more coarse-grained than that of $\mathbf{x}_{e\leftarrow e2t}^*$ in \mathcal{G}_{e2t} . To capture multi-grained information, we use cross-view contrastive learning (Zhu et al., 2021; Zou et al., 2022b; Ma et al., 2022) to obtain better discriminative embedding representations. For instance, taking the entity embedding as an example, for the embeddings $\mathbf{x}_{e\leftarrow e2c}^*$ and $\mathbf{x}_{e\leftarrow e2t}^*$, our cross-view contrastive learning module goes through the following three steps:

Step 1. Unified Representation. We perform two layers of multilayer perceptron (MLP) operations to unify the dimension from different views as follows:

$$\mathbf{z}_{e \leftarrow e2t}^* = \mathbf{W}_2(f(\mathbf{W}_1 \mathbf{x}_{e \leftarrow e2t}^* + b_1)) + b_2$$

$$\mathbf{z}_{e \leftarrow e2c}^* = \mathbf{W}_2(f(\mathbf{W}_1 \mathbf{x}_{e \leftarrow e2c}^* + b_1)) + b_2$$
(3)

where $\{\mathbf{W}_1, \mathbf{W}_2\} \in \mathbb{R}^{d \times d}$ and $\{b_1, b_2\} \in \mathbb{R}^d$ are the learnable parameters, $f(\cdot)$ is the ELU nonlinear function. The embedding of the i-th entity in \mathcal{G}_{e2t}^2 can be expressed as $\mathbf{z}_{e;\leftarrow e2t}^*$.

Step 2. Positive and Negative Samples. Let a node u be an anchor, the embeddings of the corresponding node u in two different views provide the positive samples, while the embeddings of other nodes in two different views are naturally regarded as negative samples. Negative samples come from two sources, intra-view nodes or inter-view nodes. Intra-view means that the negative samples are node different from u in the same view where node u is located, while inter-view means that the negative samples are nodes (different from u) in the other views where u is not located.

Step 3. Contrastive Learning Loss. We adopt cosine similarity $\theta(\circ, \circ)$ to measure the distance between two embeddings (Zhu et al., 2021). For example, take the nodes u_i and v_j in different views, we define the contrastive learning loss of the positive pair of embeddings (u_i, v_i) as follows:

$$\begin{cases}
\mathcal{L}(\boldsymbol{u}_{i}, \boldsymbol{v}_{j}) = -\log \underbrace{\frac{e^{\theta(\boldsymbol{u}_{i}, \boldsymbol{v}_{j})/\tau}}{e^{\theta(\boldsymbol{u}_{i}, \boldsymbol{v}_{j})/\tau}} + \underbrace{\mathcal{H}_{intra} + \mathcal{H}_{inter}}_{\text{negative pairs}} \\
\mathcal{H}_{intra} = \sum_{k \in S_{intra}} e^{\theta(\boldsymbol{u}_{i}, \boldsymbol{u}_{k})/\tau} \\
\mathcal{H}_{inter} = \sum_{k \in S_{inter}} e^{\theta(\boldsymbol{u}_{i}, \boldsymbol{v}_{k})/\tau}
\end{cases} \tag{4}$$

where τ is a temperature parameter, \mathcal{H}_{intra} and \mathcal{H}_{inter} correspond to the intra-view and inter-view negative objective function. If u_i is in \mathcal{G}_{e2t} and v_j is in \mathcal{G}_{e2c} , then the positive pair embeddings $(\boldsymbol{u}_i, \boldsymbol{v}_j)$ represents $(\mathbf{z}^*_{e_i \leftarrow e2t}, \mathbf{z}^*_{e_j \leftarrow e2c})$, i.e., the i-th node embedding in \mathcal{G}_{e2c} and the j-th node embedding in \mathcal{G}_{e2c} represent the same entity; after the contrastive learning operation, the corresponding node pair embedding becomes $(\mathbf{z}^{\diamond}_{e_i \leftarrow e2t}, \mathbf{z}^{\diamond}_{e_j \leftarrow e2c})$. Considering that the two views are symmetrical, the loss of the other view can be defined as $\mathcal{L}(\boldsymbol{v}_j, \boldsymbol{u}_i)$. The final loss function to obtain the embeddings is the mean value of all positive pairs loss:

$$\mathcal{L}_{CL} = \text{mean}(\sum_{i,j} [\mathcal{L}(\boldsymbol{u}_i, \boldsymbol{v}_j) + \mathcal{L}(\boldsymbol{v}_j, \boldsymbol{u}_i)]) \quad (5)$$

4.3 Entity Typing Prediction

After performing the multi-view contrastive learning operation, we obtain two kinds of entity and

²We assume an arbitrary, but fixed order on nodes.

type representation. These two representations incorporate entities, coarse-grained clusters and fine-grained type knowledge at the same time. In this way, the cluster information is fully integrated into the representation of entities and types. For an entity e and type t, we obtain their final representation by respectively concatenating $\mathbf{z}_{e\leftarrow e2t}^{\diamond}$ and $\mathbf{z}_{e\leftarrow e2c}^{\diamond}$, and $\mathbf{z}_{t\leftarrow e2t}^{\diamond}$ and $\mathbf{z}_{t\leftarrow e2t}^{\diamond}$:

$$\mathbf{z}_e = \mathbf{z}_{e \leftarrow e2t}^{\diamond} || \mathbf{z}_{e \leftarrow e2c}^{\diamond}, \ \mathbf{z}_t = \mathbf{z}_{t \leftarrow e2t}^{\diamond} || \mathbf{z}_{t \leftarrow c2t}^{\diamond}$$
 (6)

Neighbor Prediction Mechanism. The entity and type embeddings are concatenated to obtain $\mathbf{z} = \mathbf{z}_e || \mathbf{z}_t$ as the embedding dictionary to be used for the entity type prediction task. We found out that there is a strong relationship between the neighbors of an entity and its types. For a unified representation, we collectively refer to the relational and type neighbors of an entity as neighbors. Therefore, our goal is to find a way to effectively use the neighbors of an entity to predict its types. Since different neighbors have different effects on an entity, we propose a neighbor prediction mechanism so that each neighbor can perform type prediction independently. For an entity, its i-th neighbor can be expressed as $(\mathbf{z}_i, \mathbf{r}_i)$, where \mathbf{r}_i represents the relation embedding of the i-th relation. As previously observed (Pan et al., 2021), the embedding of a neighbor can be obtained using TransE (Bordes et al., 2013), we can then perform a nonlinear operation on it, and further send it to the linear layer to get its final embedding as follows: $\mathcal{N}_{(z_i,r_i)} = \mathbf{W}(\mathbf{z}_i - \mathbf{r}_i) + b$, where $\mathbf{W} \in \mathbb{R}^{N \times d}$, $b \in \mathbb{R}^N$ are the learning parameters, and N represents the number of types. We define the embedding of all neighbors of entity e as follows: $\mathcal{N}_e = [\mathcal{N}_{(z_1,r_1)}, \mathcal{N}_{(z_2,r_2)}, ..., \mathcal{N}_{(z_n,r_n)}]$, where n denotes the number of neighbors of e.

Expert Selection Mechanism. Different neighbors of an entity contribute differently to the prediction of its types. Indeed, sometimes only few neighbors are helpful for the prediction. We introduce a Multi-Head Attention mechanism (Zhu and Wu, 2021; Jin et al., 2022) with a Mixture-of-Experts (MHAM) to distinguish the information of each head. We compute the final score as:

$$\begin{cases}
\alpha_i = \phi(\mathbf{W}_2(\phi(\mathbf{W}_1 \mathcal{N}_e + b_1)) + b_2) \\
p = \sigma(\sum_{i=1}^H \phi(T_i \mathcal{N}_e \alpha_i) \mathcal{N}_e \alpha_i)
\end{cases} (7)$$

where $\mathbf{W}_1 \in \mathbb{R}^{M \times d}$, $\mathbf{W}_2 \in \mathbb{R}^{H \times M}$, $b_1 \in \mathbb{R}^M$ and $b_2 \in \mathbb{R}^H$ are the learnable parameters. M and

H respectively represent the number of experts in Mixture-of-Experts and the number of heads. ϕ and σ represent the *softmax* and *sigmoid* activation functions respectively. $T_i > 0$ is the temperature controlling the sharpness of scores.

Prediction and Optimization. We jointly train the multi-view contrastive learning and entity type prediction tasks to obtain an end-to-end model. For entity type prediction, we adopt the false-negative aware (FNA) loss function (Pan et al., 2021; Jin et al., 2022), denoted \mathcal{L}_{ET} . We further combine the multi-view contrastive learning loss with the FNA loss, so we can obtain the joint loss function:

$$\mathcal{L}_{ET} = -\sum_{(e_i, t_j) \notin \mathcal{G}_{e2t}} \beta(p_{i,j} - p_{i,j}^2) \log(1 - p_{i,j})$$

$$-\sum_{(e_i, t_j) \in \mathcal{G}_{e2t}} \log p_{i,j}$$

$$\mathcal{L} = \mathcal{L}_{ET} + \lambda \mathcal{L}_{CL} + \gamma ||\Theta||_2^2$$
(8)

where β is a hyper-parameter used to control the overall weight of negative samples, λ and γ are hyper-parameters used to control the contrastive loss and L_2 regularization, and Θ is the model parameter set.

5 Experiments

Datasets	FB15kET	YAGO43kET
# Entities	14,951	42,335
# Relations	1,345	37
# Types	3,584	45,182
# Clusters	1,081	1,124
# Train.triples	483,142	331,686
# Train.tuples	136,618	375,853
# Valid.tuples	15,848	43,111
# Test.tuples	15,847	43,119

Table 1: Statistics of Datasets.

Datasets. We evaluate our MCLET model on two knowledge graphs, each composed of $\mathcal{G}_{triples}$ and \mathcal{G}_{types} . For $\mathcal{G}_{triples}$, we use the FB15k (Bordes et al., 2013) and YAGO43k (Moon et al., 2017). For \mathcal{G}_{types} , we use the FB15kET and YAGO43kET datasets introduced by (Pan et al., 2021), which map entities from FB15k and YAGO43k to corresponding entity types. The statistics of the corresponding datasets are shown in Table 1.

Baselines. We compare MCLET with three types of baselines. (*i*) embedding-based models: ETE (Moon et al., 2017), ConnectE (Zhao et al.,

Datasets		FB	15kET		YAGO43kET					
Metrics	MRR	Hits@1	Hits@3	Hits@10	MRR	Hits@1	Hits@3	Hits@10		
Embedding-based methods										
ETE (Moon et al., 2017) [♦]	0.500	0.385	0.553	0.719	0.230	0.137	0.263	0.422		
ConnectE (Zhao et al., 2020) [♦]	0.590	0.496	0.643	0.799	0.280	0.160	0.309	0.479		
CORE (Ge et al., 2021) $^{\Diamond}$	0.600	0.489	0.663	0.816	0.350	0.242	0.392	0.550		
	•	GNN-ba	sed method	ls						
HMGCN (Jin et al., 2019) [♦]	0.510	0.390	0.548	0.724	0.250	0.142	0.273	0.437		
AttEt (Zhuo et al., 2022) [♦]	0.620	0.517	0.677	0.821	0.350	0.244	0.413	0.565		
ConnectE-MRGAT (Zhao et al., 2022) [♦]	0.630	0.562	0.662	0.804	0.320	0.243	0.343	0.482		
RACE2T (Zou et al., 2022a) [♦]	0.640	0.561	0.689	0.817	0.340	0.248	0.376	0.523		
CompGCN (Vashishth et al., 2020) [♦]	0.665	0.578	0.712	0.839	0.355	0.274	0.383	0.513		
RGCN (Pan et al., 2021) [♦]	0.679	0.597	0.722	0.843	0.372	0.281	0.409	0.549		
CET (Pan et al., 2021) $^{\Diamond}$	0.697	0.613	0.745	0.856	0.503	0.398	0.567	0.696		
MiNer (Jin et al., 2022) [♦]	0.728	0.654	0.768	0.875	0.521	0.412	0.589	0.714		
	Ti	ransformer	-based me	thods						
CoKE (Wang et al., 2019) [♦]	0.465	0.379	0.510	0.624	0.344	0.244	0.387	0.542		
HittER (Chen et al., 2021) [♦]	0.422	0.333	0.466	0.588	0.240	0.163	0.259	0.390		
TET (Hu et al., 2022a) [♦]	0.717	0.638	0.762	0.872	0.510	0.408	0.571	0.695		
Our methods										
MCLET-Pool	0.726	0.644	0.773	0.881	0.524	0.418	0.589	0.715		
MCLET-MHA	0.744	0.670	0.788	0.889	0.540	0.434	0.608	0.729		
MCLET-MHAM	0.750	0.677	0.793	0.891	0.543	0.436	0.613	0.735		

Table 2: Main evaluation results. ♦ results are from the original papers. ♦ results are from our implementation of the corresponding models. Best scores are highlighted in **bold**, the second best scores are underlined.

2020) and CORE (Ge et al., 2021); (ii) GNN-based models: HMGCN (Jin et al., 2019), At-tEt (Zhuo et al., 2022), ConnectE-MRGAT (Zhao et al., 2022), RACE2T (Zou et al., 2022a), CompGCN (Vashishth et al., 2020) RGCN (Pan et al., 2021), CET (Pan et al., 2021), and MiNer (Jin et al., 2022); (iii) transformer-based models: CoKE (Wang et al., 2019), HittER (Chen et al., 2021) and TET (Hu et al., 2022a).

Evaluation Protocol. For every pair (e,t) in the test set, we obtain a ranking list for the possible types t. We choose five automatic evaluation metrics: mean rank (MR), mean reciprocal rank (MRR), and Hits@k ($k \in \{1,3,10\}$), MR measures the average positions of the first correct answer in a list of ranked results, MRR defines the inverse of the rank for the first correct answer, Hits@k calculates the percentage of correct types ranked among the top-k, in addition to the MR metric, the larger the value, the better the effect. Following the evaluation protocol in most entity typing works (Pan et al., 2021; Hu et al., 2022a; Jin et al., 2022), all metrics are reported under the *filtered setting* (Bordes et al., 2013).

5.1 Main Results

The empirical results on entity type prediction are reported in Table 2. We can see that all MCLET

variants outperform existing SoTA baselines by a large margin across all metrics. In particular, compared to MiNer (the best performing baseline), our MCLET-MHAM respectively achieves 2.2% and 2.1% improvements on MRR in the FB15kET and YAGO43kET datasets. We can see a similar improvement e.g. on the Hits@1 metric, with an increase of 2.3% and 2.4% on FB15kET and YAGO43kET, respectively. Our ablation studies below show the contribution of MCLET's components on the obtained improvements.

We have evaluated three variants of MCLET to explore the effectiveness of the expert selection mechanism: MCLET-Pool, MCLET-MHA, and MCLET-MHAM. MCLET-Pool and MCLET-MHA respectively replace our expert selection mechanism with the pooling approach introduced in CET and the type probability prediction module introduced in MiNer. We observe that the MHAM variant achieves the best results. For instance, on FB15kET, MHAM improves 2.4% and 0.6% over the Pool and MHA variants on the MRR metric. This can be intuitively explained by the fact that the neighbors of an entity have different contributions to the prediction of its types. Indeed, by using the expert selection strategy, the information obtained by each head can be better distinguished. As a consequence, a more accurate final score can be

Datasets			FB15k	ET		YAGO43kET						
Setting	MRR	MR	Hits@1	Hits@3	Hits@10	MRR	MR	Hits@1	Hits@3	Hits@10		
w/o e2t	0.738	13	0.662	0.783	0.887	0.519	249	0.413	0.588	0.704		
w/o c2t	0.745	12	0.670	0.788	0.891	0.540	170	0.433	0.609	0.731		
w/o e2c	0.720	16	0.641	0.765	0.874	0.527	226	0.423	0.595	0.712		
w/o all	0.683	20	0.601	0.726	0.843	0.470	498	0.365	0.535	0.658		
MCLET-MHAM	0.750	12	0.677	0.793	0.891	0.543	167	0.436	0.613	0.735		

Table 3: Evaluation of ablation experiments with different views on FB15kET and YAGO43kET. Best scores are highlighted in **bold**.

Data	asets	FB15kET						YAGO43kET					
Setting		MRR	MR	Hits@1	Hits@3	Hits@10	MRR	MR	Hits@1	Hits@3	Hits@10		
	<i>l</i> =1	0.744	11	0.670	0.786	0.888	0.543	167	0.436	0.613	0.735		
(a11)	<i>l</i> =2	0.747	12	0.671	0.792	0.894	0.524	219	0.411	0.595	0.726		
{all}	<i>l</i> =3	0.747	12	0.670	0.793	0.894	0.340	405	0.245	0.377	0.527		
	<i>l</i> =4	0.750	12	0.677	0.793	0.891	0.220	1368	0.160	0.237	0.330		
	<i>l</i> =1	0.768	42	0.708	0.813	0.873	0.477	620	0.407	0.517	0.599		
{1~4}	<i>l</i> =2	0.752	42	0.685	0.804	0.864	0.441	751	0.372	0.480	0.564		
{1~4}	<i>l</i> =3	0.735	41	0.672	0.771	0.859	0.322	1125	0.267	0.350	0.419		
	<i>l</i> =4	0.674	48	0.603	0.712	0.809	0.297	1357	0.253	0.321	0.367		

Table 4: Evaluation of ablation experiments with different LightGCN layers on FB15kET and YAGO43kET, where {all} indicates the complete dataset, and {1~4} indicates that the entities in the dataset only contain 1 to 4 type neighbors. Best scores are highlighted in **bold**.

obtained based on the prediction scores of each of the neighbors.

5.2 Ablation Studies

To understand the effect of each of MCLET's components on the performance, we carry out ablation experiments under various conditions. These include the following three aspects: a) the content of different views, see Table 3; b) different LightGCN layers, see Table 4; c) different dropping rates, see Table 5. Other ablation results and a complexity analysis can be found in Appendix B and C.

Effect of Different Views. We observe that removing any of the views most of the time will result in a decrease in performance, cf. Table 3. Further, if all three views are removed there will be a substantial performance drop in both datasets. For instance, the removal of all three views brings a decrease of 7.3% of the MRR metric on both datasets. This strongly indicates that the introduction of the three views is necessary. Intuitively, this is explained by the fact that each view focuses on a different level of granularity of information. Using the crossview contrastive learning, we can then incorporate different levels of knowledge into entity and type embeddings. We can also observe that the performance loss caused by removing the cluster-type view is much lower than that caused by removing entity-type and entity-cluster views. This is

mainly because the cluster-type graph is smaller and denser, so the difference in the discriminative features of nodes is not significant.

Effect of Different LightGCN Layers. We have observed that the number of layers on the FB15kET and YAGO43kET datasets has a direct effect on the performance of LightGCN, cf. Table 4. For FB15kET, the impact of the number of GCN layers on the performance is relatively small. However, for YAGO43kET, the performance sharply declines as the number of layers increase. The main reason for this phenomenon is that in the YAGO43kET dataset most entities have a relatively small number of types. As a consequence, the entity-type and entity-cluster views are sparse. So, when deeper graph convolution operations are applied, multihop information is integrated into the embeddings through sparse connections. As a consequence, noise is also introduced, which has a negative impact on the final results. We further constructed a dataset where each entity contains between 1 to 4 type neighbors and performed experiments with LightGCN with layer numbers ranging from 1 to 4. In this case, we can observe that as the number of GCN layers increase, there is a significant decline in the performance on FB15kET as well. This is in line with the finding that the performance decreases in YAGO43kET as the number of layers increases.

Effect of Dropping Rates of Relation Neighbors.

Dropping Rates	25%		50%			75%			90%			
Models	MRR	H@1	H@3									
CompGCN (Vashishth et al., 2020)	0.661	0.573	0.705	0.655	0.565	0.702	0.648	0.559	0.697	0.633	0.544	0.679
RGCN (Pan et al., 2021)	0.673	0.590	0.716	0.667	0.584	0.708	0.648	0.560	0.694	0.626	0.534	0.673
CET (Pan et al., 2021)	0.697	0.613	0.744	0.687	0.601	0.733	0.670	0.580	0.721	0.646	0.553	0.698
TET (Hu et al., 2022a)	0.712	0.631	0.758	0.705	0.624	0.753	0.689	0.606	0.733	0.658	0.574	0.701
MiNer (Jin et al., 2022)	0.714	0.634	0.760	0.703	0.620	0.749	0.683	0.596	0.731	0.652	0.556	0.706
MCLET-MHAM	0.742	0.665	0.788	0.732	0.653	0.777	0.718	0.636	0.765	0.700	0.614	0.751

Table 5: Evaluation with different relational neighbors dropping rates on FB15kET. H@N is an abbreviation for Hits@N, $N \in \{1,3\}$. Best scores are highlighted in **bold**.

Dropping Rates	25%			50%			75%			90%		
Models	MRR	H@1	H@3									
CompGCN (Vashishth et al., 2020)	0.664	0.578	0.708	0.662	0.574	0.708	0.653	0.565	0.699	0.637	0.546	0.683
RGCN (Pan et al., 2021)	0.676	0.593	0.719	0.673	0.590	0.719	0.658	0.573	0.702	0.636	0.548	0.681
CET (Pan et al., 2021)	0.699	0.617	0.743	0.694	0.610	0.742	0.675	0.588	0.721	0.653	0.564	0.700
TET (Hu et al., 2022a)	0.711	0.631	0.756	0.710	0.630	0.757	0.690	0.608	0.734	0.677	0.591	0.722
MiNer (Jin et al., 2022)	0.716	0.638	0.759	0.713	0.634	0.756	0.687	0.603	0.733	0.658	0.564	0.712
MCLET-MHAM	0.747	0.674	0.790	0.747	0.675	0.787	0.729	0.652	0.773	0.703	0.619	0.750

Table 6: Evaluation with different relation types dropping rates on FB15kET. H@N is an abbreviation for Hits@N, $N \in \{1, 3\}$. Best scores are highlighted in **bold**.

Relational neighbors of an entity provide supporting facts for its representation. To verify the robustness of MCLET in scenarios where relational neighbors are relatively sparse, we conduct an ablation experiment on FB15kET by randomly removing 25%, 50%, 75%, and 90% of the relational neighbors of entities, as proposed in (Hu et al., 2022a). We note that even after removing different proportions of relational neighbors, MCLET still achieves optimal performance. This can be mainly explained by two reasons. On the one hand, our views are based solely on the entity type neighbors, without involving the entity relational neighbors. Thus, changes in relational neighbors do not significantly affect the performance of MCLET. On the other hand, relational neighbors only serve as auxiliary knowledge for entity type inference, while the existing type neighbors of entities play a decisive role in predicting the missing types of entities.

Effect of Dropping Rates of Relation Types.

Compared with YAGO43kET, FB15kET has much more relations. To verify the robustness of MCLET when the number of relations is small, similar to (Hu et al., 2022a), we randomly remove 25%, 50%, 75%, and 90% of the relation types in FB15kET. From Table 6, we can observe that even with a smaller number of relation types, MCLET still achieves the best performance. This demonstrates the robustness of our method in the presence of significant variations in the number of relational

neighbors. This is mainly due to the introduction of cluster information, which establishes a coarse-grained bridge between entities and types, this information is not affected by drastic changes in the structure of the knowledge graph. Therefore, the incorporation of cluster information is necessary for entity type prediction tasks.

6 Conclusions

We propose MCLET, a multi-view contrastive learning (CL) framework for KGET. We design three different views with different granularities, and use a CL strategy to achieve cross-view cooperatively interaction. By introducing multi-head attention with a Mixture-of-Experts mechanism, we can combine different neighbor prediction scores. For future work, we plan to investigate inductive scenarios, dealing with unseen entities and types.

Acknowledgments

This work has been supported by the National Natural Science Foundation of China (No.61936012, No.62076155), by the Key Research and Development Program of Shanxi Province (No.202102020101008), by the Science and Technology Cooperation and Exchange Special Program of Shanxi Province (No.202204041101016), by the Chang Jiang Scholars Program (J2019032) and by a Leverhulme Trust Research Project Grant (RPG-2021-140).

7 Limitations

In this paper, we introduce coarse-grained cluster content for the knowledge graph entity typing task. Although we achieve good results, there are still limitations in the following aspects: 1) For the standard benchmark datasets we use the readily available cluster-level annotation information. However, for those datasets without cluster information, we would need to use clustering algorithms to construct implicit cluster semantic structures. 2) There is a related task named fine-grained entity prediction (FET), the difference lies in predicting the types of entities that are mentioned in a given sentence, rather than entities present in a knowledge graph. The corresponding benchmarks also have annotated coarse-grained cluster information. Therefore, it would be worthwhile exploring the transferability of MCLET to the FET task.

References

- Kurt D. Bollacker, Colin Evans, Praveen K. Paritosh, Tim Sturge, and Jamie Taylor. 2008. Freebase: a collaboratively created graph database for structuring human knowledge. In *Proceedings of the ACM SIG-MOD International Conference on Management of Data, SIGMOD 2008, Vancouver, BC, Canada, June 10-12, 2008*, pages 1247–1250. ACM.
- Antoine Bordes, Nicolas Usunier, Alberto García-Durán, Jason Weston, and Oksana Yakhnenko. 2013. Translating embeddings for modeling multirelational data. In Advances in Neural Information Processing Systems 26: 27th Annual Conference on Neural Information Processing Systems, NeurIPS2013, Lake Tahoe, Nevada, United States, December 5-8, 2013, pages 2787–2795.
- Sanxing Chen, Xiaodong Liu, Jianfeng Gao, Jian Jiao, Ruofei Zhang, and Yangfeng Ji. 2021. Hitter: Hierarchical transformers for knowledge graph embeddings. In *Proceedings of the 2021 Conference on Empirical Methods in Natural Language Processing, EMNLP 2021, Virtual Event / Punta Cana, Dominican Republic, 7-11 November, 2021*, pages 10395–10407. Association for Computational Linguistics.
- Xiang Chen, Ningyu Zhang, Lei Li, Shumin Deng, Chuanqi Tan, Changliang Xu, Fei Huang, Luo Si, and Huajun Chen. 2022. Hybrid transformer with multi-level fusion for multimodal knowledge graph completion. In *Proceedings of the 45th International ACM SIGIR conference on research and development in Information Retrieval, SIGIR 2022, Madrid, Spain, July 11-15, 2022*, pages 904–915. ACM.
- Yu Chen, Lingfei Wu, and Mohammed J. Zaki. 2019. Bidirectional attentive memory networks for question answering over knowledge bases. In *Proceedings of*

- the 2019 Conference of the North American Chapter of the Association for Computational Linguistics: Human Language Technologies, NAACL-HLT 2019, Minneapolis, MN, USA, June 2-7, 2019, pages 2913–2923. Association for Computational Linguistics.
- Xiou Ge, Yuncheng Wang, Bin Wang, and C.-C. Jay Kuo. 2021. CORE: A knowledge graph entity type prediction method via complex space regression and embedding. *CoRR*, abs/2112.10067.
- Nitish Gupta, Sameer Singh, and Dan Roth. 2017. Entity linking via joint encoding of types, descriptions, and context. In *Proceedings of the 2017 Conference on Empirical Methods in Natural Language Processing, EMNLP 2017, Copenhagen, Denmark, September 9-11, 2017*, pages 2681–2690. Association for Computational Linguistics.
- Xiangnan He, Kuan Deng, Xiang Wang, Yan Li, Yong-Dong Zhang, and Meng Wang. 2020. Lightgen: Simplifying and powering graph convolution network for recommendation. In *Proceedings of the 43rd International ACM SIGIR conference on research and development in Information Retrieval, SIGIR 2020, Virtual Event, China, July 25-30, 2020*, pages 639–648. ACM.
- Nan Hu, Yike Wu, Guilin Qi, Dehai Min, Jiaoyan Chen, Jeff Z Pan, and Zafar Ali. 2023. An Empirical Study of Pre-trained Language Models in Simple Knowledge Graph Question Answering. In *Journal of World Wide Web*, pages 1–32.
- Zhiwei Hu, Víctor Gutiérrez-Basulto, Zhiliang Xiang, Ru Li, and Jeff Z. Pan. 2022a. Transformer-based entity typing in knowledge graphs. In *Proceedings of the 2022 Conference on Empirical Methods in Natural Language Processing, EMNLP 2022, Abu Dhabi, United Arab Emirates, December 7-11, 2022*, pages 5988–6001. Association for Computational Linguistics.
- Zhiwei Hu, Víctor Gutiérrez-Basulto, Zhiliang Xiang, Xiaoli Li, Ru Li, and Jeff Z. Pan. 2022b. Type-aware embeddings for multi-hop reasoning over knowledge graphs. In *Proceedings of the Thirty-First International Joint Conference on Artificial Intelligence, IJ-CAI 2022, Vienna, Austria, 23-29 July 2022*, pages 3078–3084. ijcai.org.
- Hailong Jin, Lei Hou, Juanzi Li, and Tiansi Dong. 2019. Fine-grained entity typing via hierarchical multi graph convolutional networks. In *Proceedings* of the 2019 Conference on Empirical Methods in Natural Language Processing and the 9th International Joint Conference on Natural Language Processing, EMNLP-IJCNLP 2019, Hong Kong, China, November 3-7, 2019, pages 4968–4977. Association for Computational Linguistics.
- Zhuoran Jin, Pengfei Cao, Yubo Chen, Kang Liu, and Jun Zhao. 2022. A good neighbor, A found treasure: Mining treasured neighbors for knowledge graph entity typing. In *Proceedings of the 2022 Conference*

- on Empirical Methods in Natural Language Processing, EMNLP 2022, Abu Dhabi, United Arab Emirates, December 7-11, 2022, pages 480–490. Association for Computational Linguistics.
- Diederik P. Kingma and Jimmy Ba. 2015. Adam: A method for stochastic optimization. In 3rd International Conference on Learning Representations, ICLR 2015, San Diego, CA, USA, May 7-9, 2015, Conference Track Proceedings. OpenReview.net.
- Thomas N. Kipf and Max Welling. 2017. Semisupervised classification with graph convolutional networks. In 5th International Conference on Learning Representations, ICLR 2017, Toulon, France, April 24-26, 2017, Conference Track Proceedings. OpenReview.net.
- Xiaoya Li, Fan Yin, Zijun Sun, Xiayu Li, Arianna Yuan, Duo Chai, Mingxin Zhou, and Jiwei Li. 2019. Entityrelation extraction as multi-turn question answering. In *Proceedings of the 57th Conference of the Association for Computational Linguistics, ACL 2019, Florence, Italy, July 28- August 2, 2019*, pages 1340–1350. Association for Computational Linguistics.
- Yang Liu, Zequn Sun, Guangyao Li, and Wei Hu. 2022. I know what you do not know: Knowledge graph embedding via co-distillation learning. In *Proceedings of the 31th ACM International Conference on Information and Knowledge Management, CIKM 2022, Atlanta, GA, USA, October 17-21, 2022*, pages 1329–1338. ACM.
- Yunshan Ma, Yingzhi He, An Zhang, Xiang Wang, and Tat-Seng Chua. 2022. Crosscbr: Cross-view contrastive learning for bundle recommendation. In the 28th ACM SIGKDD Conference on Knowledge Discovery and Data Mining, Washington, KDD 2022, DC, USA, August 14-18, 2022, pages 1233–1241. ACM.
- George A. Miller. 1995. Wordnet: A lexical database for english. *Commun. ACM*, 38(11):39–41.
- Changsung Moon, Paul Jones, and Nagiza F. Samatova. 2017. Learning entity type embeddings for knowledge graph completion. In *Proceedings of the 26th ACM International Conference on Information and Knowledge Management, CIKM 2017, Singapore, November 06-10, 2017*, pages 2215–2218. ACM.
- Guanglin Niu, Bo Li, Yongfei Zhang, and Shiliang Pu. 2022. CAKE: A scalable commonsense-aware framework for multi-view knowledge graph completion. In Proceedings of the 60th Annual Meeting of the Association for Computational Linguistics, ACL 2022, Dublin, Ireland, May 22-27, 2022, pages 2867–2877. Association for Computational Linguistics.
- J. Z. Pan, G. Vetere, J.M. Gomez-Perez, and H. Wu, editors. 2017a. *Exploiting Linked Data and Knowledge Graphs for Large Organisations*. Springer.

- Jeff Z. Pan, Mei Zhang, Kuldeep Singh, Frank Van Harmelen, Jinguang Gu, and Zhi Zhang. 2019. Entity Enabled Relation Linking. In *Proc. of 18th International Semantic Web Conference (ISWC 2019)*, pages 523–538.
- J.Z. Pan, D. Calvanese, T. Eiter, I. Horrocks, M. Kifer, F. Lin, and Y. Zhao. 2017b. Reasoning Web: Logical Foundation of Knowledge Graph Construction and Querying Answering. Springer.
- Weiran Pan, Wei Wei, and Xian-Ling Mao. 2021. Context-aware entity typing in knowledge graphs. In Findings of the Association for Computational Linguistics: EMNLP 2021, Virtual Event / Punta Cana, Dominican Republic, 16-20 November, 2021, pages 2240–2250. Association for Computational Linguistics.
- Miao Peng, Ben Liu, Qianqian Xie, Wenjie Xu, Hua Wang, and Min Peng. 2022. Smile: Schema-augmented multi-level contrastive learning for knowledge graph link prediction. In *Findings of the Association for Computational Linguistics: EMNLP 2022, Abu Dhabi, United Arab Emirates, December 7-11, 2022*, pages 4165–4177. Association for Computational Linguistics.
- Michael Sejr Schlichtkrull, Thomas N. Kipf, Peter Bloem, Rianne van den Berg, Ivan Titov, and Max Welling. 2018. Modeling relational data with graph convolutional networks. In the Semantic Web-15th International Conference, ESWC 2018, Heraklion, Crete, Greece, June 3-7, 2018, pages 593–607. Springer.
- Fabian M. Suchanek, Gjergji Kasneci, and Gerhard Weikum. 2007. Yago: a core of semantic knowledge. In Proceedings of the 16th International Conference on World Wide Web, WWW 2007, Banff, Alberta, Canada, May 8-12, 2007, pages 697–706. ACM.
- Shikhar Vashishth, Soumya Sanyal, Vikram Nitin, and Partha P. Talukdar. 2020. Composition-based multi-relational graph convolutional networks. In 8th International Conference on Learning Representations, ICLR 2020, Addis Ababa, Ethiopia, April 26-30, 2020. OpenReview.net.
- Ashish Vaswani, Noam Shazeer, Niki Parmar, Jakob Uszkoreit, Llion Jones, Aidan N. Gomez, Lukasz Kaiser, and Illia Polosukhin. 2017. Attention is all you need. In Advances in Neural Information Processing Systems 30: Annual Conference on Neural Information Processing Systems, NeurIPS 2017, Long Beach, CA, USA, December 4-9, 2017, pages 5998–6008.
- Quan Wang, Pingping Huang, Haifeng Wang, Songtai Dai, Wenbin Jiang, Jing Liu, Yajuan Lyu, Yong Zhu, and Hua Wu. 2019. Coke: Contextualized knowledge graph embedding. *CoRR*, abs/1911.02168.
- Kemas Wiharja, Jeff Z. Pan, Martin J. Kollingbaum, and Yu Deng. 2020. Schema Aware Iterative Knowledge Graph Completion. *Journal of Web Semantics*.

- Xin Xie, Ningyu Zhang, Zhoubo Li, Shumin Deng, Hui Chen, Feiyu Xiong, Mosha Chen, and Huajun Chen. 2022. From discrimination to generation: Knowledge graph completion with generative transformer. In *Companion of The Web Conference, WWW 2022, Virtual Event / Lyon, France, April 25-29, 2022*, pages 162–165. ACM.
- Yu Zhao, Anxiang Zhang, Ruobing Xie, Kang Liu, and Xiaojie Wang. 2020. Connecting embeddings for knowledge graph entity typing. In *Proceedings of the 58th Annual Meeting of the Association for Computational Linguistics, ACL 2020, Online, July 5-10, 2020*, pages 6419–6428. Association for Computational Linguistics.
- Yu Zhao, Han Zhou, Anxiang Zhang, Ruobing Xie, Qing Li, and Fuzhen Zhuang. 2022. Connecting embeddings based on multiplex relational graph attention networks for knowledge graph entity typing. *IEEE Transactions on Knowledge and Data Engi*neering.
- Ke Zhu and Jianxin Wu. 2021. Residual attention: A simple but effective method for multi-label recognition. In 2021 IEEE/CVF International Conference on Computer Vision, ICCV 2021, Montreal, QC, Canada, October 10-17, 2021, pages 184–193. IEEE.
- Man Zhu, Zhiqiang Gao, Jeff Z. Pan, Yuting Zhao, Ying Xu, and Zhibin Quan. 2015. Thox learning from incomplete data by inference in belnet+. *Knowl. Based Syst.*, 75:30–40.
- Yanqiao Zhu, Yichen Xu, Feng Yu, Qiang Liu, Shu Wu, and Liang Wang. 2021. Graph contrastive learning with adaptive augmentation. In *Companion of The Web Conference, WWW 2021, Virtual Event / Ljubljana, Slovenia, April 19-23, 2021*, pages 2069–2080. ACM.
- Jianhuan Zhuo, Qiannan Zhu, Yinliang Yue, Yuhong Zhao, and Weisi Han. 2022. A neighborhood-attention fine-grained entity typing for knowledge graph completion. In the Fifteenth ACM International Conference on Web Search and Data Mining, WSDM 2022, Virtual Event / Tempe, AZ, USA, February 21-25, 2022, pages 1525–1533. ACM.
- Changlong Zou, Jingmin An, and Guanyu Li. 2022a. Knowledge graph entity type prediction with relational aggregation graph attention network. In the Semantic Web-19th International Conference, ESWC 2022, Hersonissos, Crete, Greece, May 29-June 2, 2022, pages 39–55. Springer.
- Ding Zou, Wei Wei, Xian-Ling Mao, Ziyang Wang, Minghui Qiu, Feida Zhu, and Xin Cao. 2022b. Multi-level cross-view contrastive learning for knowledge-aware recommender system. In *Proceedings of the 45th International ACM SIGIR conference on research and development in Information Retrieval, SIGIR* 2022, Madrid, Spain, July 11-15, 2022, pages 1358–1368. ACM.

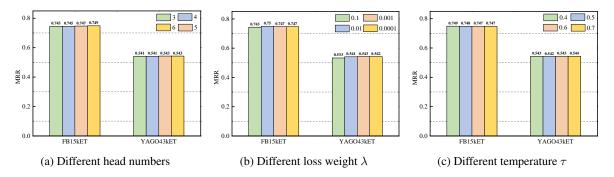


Figure 3: The ablation studies results under different experimental conditions.

Appendix

A Details about Experiments

Parameter	{FB15kET, YAGO43kET}
# Embedding dimensions	{100, 100}
# Learning rate	{0.001, 0.001}
# Temperature	$\{0.6, 0.6\}$
# LightGCN layers	{4, 1}
# Number of heads	{5, 5}
# Number of experts	{32, 32}
# β value	{4, 2}
# λ value	{0.001, 0.001}
# γ value	{1e-5, 1e-5}

Table 7: The best hyperparameters of MCLET model in different datasets.

Hyperparameter Settings. All experiments were carried out on a 32G Tesla V100 GPU, we use Adam (Kingma and Ba, 2015) as the optimizer, and determine the final value of each hyperparameter based on the MRR value on the validation set by using grid search. We fine-tune the hyperparameters including the number of embedding dimensions from $d \in \{50, 100, 150, 200\}$, and the learning rate from $lr \in \{0.001, 0.005, 0.01\},\$ the temperature parameter in contrastive loss $\tau \in \{0.4, 0.5, 0.6, 0.7\},$ the number of Light-GCN layers $L \in \{1, 2, 3, 4\}$, the number of heads $H \in \{3,4,5,6\}$, the numbers of experts $M \in$ $\{16, 32, 64\}$, the weight of negative samples in FNA loss $\beta \in \{1, 2, 3, 4\}$, the weight of contrastive loss $\lambda \in \{0.1, 0.01, 0.001, 0.0001\}$, the weight of L2 regularization $\gamma \in \{1e-5, 2e-5, 3e-5\}$. Table 7 summarizes the best configurations in two datasets.

B Additional Results

Effect of Different Head Numbers. In Figure 3 (a) we report the results of testing the performance of different numbers of attention heads in MHAM.

We observe that the selection of different numbers of attention heads has a slight impact on the performance. It should be noted that, as shown in Equation 7, using more heads will introduce more learning parameters, so when the performance of the model is equivalent, it is better to use fewer heads.

Effect of Different Loss Weight λ . The parameter λ in Equation 8 determines the importance of the contrastive loss during the multi-loss training process. We set the weight values of the contrastive loss as $\in \{0.1, 0.01, 0.001, 0.0001\}$ to investigate its impact on the final entity typing prediction results. From Figure 3 (b), one can see that different weight values have a minimal effect on the overall performance. This demonstrates the robustness of MCLET in terms of setting the weight for the contrastive loss, ensuring that the results do not undergo drastic changes due to improper weight values.

Effect of Different Temperature τ . The temperature coefficient can be used to adjust the similarity measurement between samples. A higher temperature coefficient will flatten the distribution of similarities, causing the model to pay more attention to subtle differences between samples. On the other hand, a lower temperature coefficient will concentrate the distribution of similarities, emphasizing the overall differences between samples. From Figure 3 (c), it can be observed that setting different temperature coefficients has limited impact on MCLET. Although the choice of temperature coefficient usually requires adjustment based on specific tasks and datasets, in our current model context, the selection of this coefficient does not have a decisive effect on the final performance of the model.

C Complexity Analysis

Model	FB15kET	YAGO43kET
CompGCN (Vashishth et al., 2020)	98.395M	604.690M
RGCN (Pan et al., 2021)	45.875M	578.330M
CET (Pan et al., 2021)	504.627M	6.362G
TET (Hu et al., 2022a)	2.016G	8.406G
MiNer (Jin et al., 2022)	1.127G	14.204G
MCLET	1.129G	13.620G

Table 8: The amount of calculations required by different models on different datasets.

Computational Complexity. Considering that the prediction accuracy of embedding-based methods for KGET is relatively lower, we compared the computational complexity of MCLET with GNNbased models like CompGCN, RGCN, CET, TET, and MiNer, the corresponding results are shown in Table 8. The computational cost refers to the number of floating-point operations (FLOPs) required during training or inference. We incur greater computational overhead compared to CompGCN, RGCN, and CET, but the performance of these three baselines is significantly lower than that of MCLET. In comparison to the SoTA models TET and MiNer, we require less computational resources than TET on the FB15kET dataset, and than MiNer on the YAGO43kET dataset. This indicates that we can achieve optimal performance without introducing a substantial computational overhead. Additionally, note that for the FB15kET and YAGO43kET datasets, the MCLET model respectively converges in only 39 minutes and 7 hours 10 minutes, for a Tesla V100 32G graphics card, which is a reasonable time cost.