BLESS: Benchmarking Large Language Models on Sentence Simplification

Tannon Kew^{1,†}, Alison Chi^{2,†}, Laura Vásquez-Rodríguez^{3,4,†,*},

Sweta Agrawal⁵, Dennis Aumiller⁶, Fernando Alva-Manchego⁷, Matthew Shardlow⁸

¹University of Zurich, Switzerland ²National Tsing Hua University, Taiwan

³Idiap Research Institute, Switzerland ⁴University of Manchester, UK

⁵University of Maryland, US ⁶Cohere, US ⁷Cardiff University, UK

⁸Manchester Metropolitan University, UK

kew@cl.uzh.ch, achi@gapp.nthu.edu.tw, laura.vasquez@idiap.ch

sweagraw@umd.edu, dennisaumiller@cohere.com

alvamanchegof@cardiff.ac.uk, m.shardlow@mmu.ac.uk

Abstract

We present **BLESS**, a comprehensive performance benchmark of the most recent state-ofthe-art large language models (LLMs) on the task of text simplification (TS). We examine how well off-the-shelf LLMs can solve this challenging task, assessing a total of 44 models, differing in size, architecture, pre-training methods, and accessibility, on three test sets from different domains (Wikipedia, news, and medical) under a few-shot setting. Our analysis considers a suite of automatic metrics as well as a large-scale quantitative investigation into the types of common edit operations performed by the different models. Furthermore, we perform a manual qualitative analysis on a subset of model outputs to better gauge the quality of the generated simplifications. Our evaluation indicates that the best LLMs, despite not being trained on TS, perform comparably with state-of-the-art TS baselines. Additionally, we find that certain LLMs demonstrate a greater range and diversity of edit operations. Our performance benchmark will be available as a resource for the development of future TS methods and evaluation metrics.¹

1 Introduction

Large pre-trained language models (LLMs) have demonstrated strong performance on a wide range of NLP tasks without the need for task-specific fine-tuning, leading to a prevailing conventional wisdom that LLMs can solve *any* task. This has motivated the development of benchmarks to better understand the abilities of LLMs in specific domains such as healthcare (Sallam, 2023), finance (Dowling and Lucey, 2023), education (Baidoo-Anu and Owusu Ansah, 2023), engineering (Sobania et al., 2023), and ethics (Zhuo et al., 2023), as well as for specific NLP tasks (Li et al., 2022; Wang et al., 2023; Liu et al., 2023).

However, it remains unclear how well current LLMs can perform on the challenging task of text simplification (TS). In this paper, we focus on sentence simplification in English, which typically involves rephrasing part or all of a sentence into language which is more accessible and easier to understand. While recent work has focused on evaluating TS abilities of select models, such as GPT-3.5-Turbo (Feng et al., 2023) and mT5 (Ryan et al., 2023), there is currently no large-scale and detailed analysis of the simplification capabilities of different LLMs.

In this study, we expand both the breadth and depth of the knowledge base on TS with LLMs, evaluating a wider variety of models on three different TS datasets: ASSET (Alva-Manchego et al., 2020a), NEWSELA (Jiang et al., 2020) and MED-EASI (Basu et al., 2023). We select these datasets to cover a variety of domains (Wikipedia, news, and medical) and a diverse set of TS operations (e.g. paraphrasing, splitting, and elaboration).

Specifically, we use in-context learning (ICL) and assess LLMs in a few-shot setting, experimenting with three different prompts. We select 44 widely used generative models (both open and closed-weight) and evaluate their abilities from three distinct angles. First, we rely on automatic evaluation metrics commonly used in the TS literature. Second, we quantify and compare the edit operations performed by the LLMs during simplification. Finally, we perform a targeted qualitative analysis to validate our findings and to better understand the quality of the generated simplifications. Our findings reveal that closed-weight models provide significant gains over open-weight alternatives under a few-shot setting, establishing them as a

¹We make our code and the generated system outputs available at https://github.com/ZurichNLP/BLESS.

[†]These authors contributed equally.

^{*}Work done as a PhD student at the University of Manchester, United Kingdom.

strong baseline for future work on TS. We summarize our contributions as follows:

- 1. BLESS (Benchmarking Large language modEls on Sentence Simplification), a performance evaluation benchmark of 44 LLMs in a few-shot setting (Section 3).
- 2. An evaluation that includes both widely used automatic metrics and an analysis of the TS edit operations performed by the models (Section 4).
- 3. A qualitative analysis of the results, with manual annotation of simplification operations and an examination of the relationships between selected evaluation metrics (Section 5).

2 Related Work

Text Simplification Benchmarks Most simplification work treats the task as a monolingual machine translation problem, training models on datasets containing complex-simple sentence pairs (Zhu et al., 2010). Alva-Manchego et al. (2020b) performed a standardized evaluation of general data-driven simplification systems, using Wikipedia-based datasets and NEWSELA. At the document level, Alva-Manchego et al. (2019b) conducted a systematic analysis of simplification operations to demonstrate the limitations and disruptions that occur when multiple sentences are involved. Benchmarks have also been established for more specific kinds of simplification: for example, both non-neural (Paetzold and Specia, 2016) and neural (Stajner et al., 2022; Saggion et al., 2022) approaches to lexical simplification, which aims to replace complex words with simpler alternatives.

LLM-based Simplification LLMs such as GPT-3.5-Turbo, the model behind early versions of ChatGPT², are often used out-of-the-box without any further training for a given domain or task. Some previous works have investigated simplification capabilities of select LLMs in order to benchmark performance against dedicated approaches (Aumiller and Gertz, 2022; Vásquez-Rodríguez et al., 2022; Ryan et al., 2023; Sun et al., 2023; Chi et al., 2023). Meanwhile, Feng et al. (2023) explored the TS abilities of the two strong-performing OpenAI models, GPT-3.5-Turbo and Davinci-003. However, despite these efforts, we only have results from a very limited number of LLMs and evaluation metrics. Thus, it remains un-

Dataset	Domain	Size	# Words		# R	TER
			С	S		
ASSET	Wikipedia	359	22.57	18.87	10	16.79
Med-EASI	Medical	300	26.48	27.42	1	25.03
NEWSELA	News	256	26.44	24.82	4	23.17

Table 1: Dataset Statistics. C: Complex; S: Simple; R: References. TER refers to Translation Error Rate, a measurement of the average edit distance between the source and reference texts (see https://www.cs.umd. edu/~snover/tercom).

clear how a wider spectrum of models, differing in architecture and training strategy, perform on different domains and in response to different prompts. We aim to fill this gap and study the simplification abilities of 44 LLMs in order to highlight potential weaknesses and determine areas for further development. To the best of our knowledge, we are the first to focus on establishing the performance of recent LLMs on the task of TS.

3 BLESS: Benchmarking Large Language Models on Sentence Simplification

3.1 Datasets

Our assessment establishes the performance of current LLMs on TS according to three datasets, covering different domains and styles. Table 1 summarizes these datasets.

ASSET (Alva-Manchego et al., 2020a) comprises 2,359 sentences from English Wikipedia paired with 10 simplified references. We use the official test split (359 sentences) for evaluation. These references were created by crowdworkers who were instructed to use edit operations such as replacement, splitting, and deletion.

MED-EASI (Basu et al., 2023) is a simplification dataset for short medical texts containing 1,979 complex (expert) - simple (layman) pairs. Each text contains one or more sentences. In this dataset, simplified texts are composed using four types of operations: elaboration, replacement, deletion, and insertion. We use the released test split (300 instances) for our evaluation. Unlike the other two datasets, simplifications in MED-EASI are slightly longer than the complex source texts, due to explanation and decomposition of complex medical terms.

NEWSELA (Xu et al., 2015) contains 1,130 longform news articles that have been professionally

²https://chat.openai.com/

rewritten according to four different graded readability levels. For our benchmarking experiments, we opt for the Newsela-Manual test set (Jiang et al., 2020). We extract all aligned and partially aligned sentence pairs between a complex source sentence (level 0) and the four simplified article versions (levels 1-4), keeping only those sentences for which we have a reference for all four simplification levels.³ This results in 256 test examples. Using this small subset of NEWSELA data ensures that sentence-level alignments are of high quality and capture important edit operations such as splitting.

3.2 LLM Types

We investigate a total of 44 LLMs with different sizes, architectures, and training objectives. The models we consider range from 60 million to 176 billion parameters and are all based on the transformer architecture (Vaswani et al., 2017), consisting of either an encoder-decoder or a standalone decoder. Furthermore, all have undergone a selfsupervised pre-training stage. Nine of these models leverage instruction-tuning, which fine-tunes a pre-trained base model on labeled instructionresponse pairs from a diverse set of tasks. Finally, just three of these models have received additional training through reinforcement learning with human feedback (RLHF) to better align the model's responses with human preferences (Stiennon et al., 2020; Ouyang et al., 2022). Evaluating a wide variety of currently available models should serve as a broad baseline and give sufficient information on which models perform best in which domains as well as where key challenges remain.

We broadly distinguish between open- and closed-weight models. The former pertains to models for which the trained weights are accessible and thus allow for self-hosting. Typically, these models are considered to be "open-source." However, we note that this obfuscates specific licensing agreements attached to some models and whether or not the training data and code are also made available. In comparison, closed-weight models refer to those whose weights are kept private and can be queried only through APIs. Our open-weight models include variants of the T5 family (Raffel et al., 2020), GPT-style models (Radford et al., 2019; Wang and Komatsuzaki, 2021), OPT (Zhang et al., 2022c)

and LLaMA models (Touvron et al., 2023), and the BLOOM family (Scao et al., 2022). For closed-weight models, we focus on those developed by OpenAI. Details on each model family are provided in Appendix A.

3.3 Prompts

To simplify sentences with LLMs without additional fine-tuning, we use in-context learning (ICL). ICL is a prompting technique that utilizes a small number of input-output examples to demonstrate a task (Brown et al., 2020). Previous work on related tasks has demonstrated that LLMs are sensitive to which input prompts and few-shot examples are used (Zhang et al., 2022b; Lu et al., 2022; Agrawal et al., 2023). To account for this, we construct three stylistically distinct prompts that consist of a task instruction and N few-shot examples (see Figure 1). For all generation settings, we set N=3and randomly sample complex-source pairs from the corresponding validation sets. We leave a detailed investigation of optimal in-context learning strategies for TS to future work.

3.4 Inference Settings

For open-weight models, we run inference on local GPUs using the Transformers library (Wolf et al., 2020). We load the models with 8-bit quantization (Dettmers et al., 2022), which allows us to run inference efficiently on as few as 5 A100 80GB GPUs. For closed-weight models, we use the APIs provided by OpenAI. As generation hyperparameters, we use Nucleus Sampling (Holtzman et al., 2020) with a probability threshold of 0.9, a temperature of 1.0, and a maximum output length of 100 tokens. To account for the stochastic generation settings, we perform each inference run with 3 different random seeds and aggregate the results for each metric.

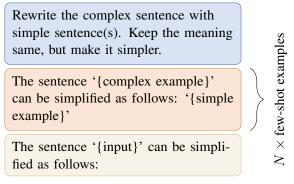
3.5 Baselines

We use the MUSS (Martin et al., 2022) model as our main baseline since it has been shown to achieve state-of-the-art performance. MUSS fine-tunes a BART-large (Lewis et al., 2020) model with ACCESS control tokens (Martin et al., 2020) extracted from labeled TS datasets and/or mined paraphrases to train both supervised (MUSS-wiki-mined) and unsupervised (MUSS-mined) TS systems. We use the suggested hyperparameters from the original paper to set the control tokens for simplification generation.

³These articles are simplified as a whole to match the desired school grade; therefore, there is no guarantee that there will be an exact match for all the sentences in the text across all grade levels.

Rewrite the complex sentence with simple sentence(s). Keep the meaning same, but make it simpler.	t examples
Complex: {complex example} Simple: {simple example}	few-shot
Complex: {input}	N imes

(a) Prompt 0 uses a basic instruction adapted from (Feng et al., 2023) followed by a list of N few-shot examples before the input sentence to be simplified.



(b) Prompt 1 uses the same basic task instruction as prompt 0, but presents few-shot examples in an inline, continuous text format.

Please rewrite the following complex sentence in order to make it easier to understand by non-native speakers of English. You can do so by replacing complex words with simpler synonyms (i.e. paraphrasing), deleting unimportant information (i.e. compression), and/or splitting a long complex sentence into several simpler ones. The final simplified sentence needs to be grammatical, fluent, and retain the main ideas of its original counterpart without altering its meaning.

Simple: {simple example}	
Complex: {input}	

(c) Prompt 2 repurposes the instructions from (Alva-Manchego et al., 2020a) that were provided to crowdworkers in the creation of the ASSET dataset. Similarly to prompt 0, few-shot examples are presented in a structured format.

Figure 1: Prompts used for LLM text simplification. The blue boxes contain the task instructions. Orange boxes show how the few-shot examples are presented to the model and yellow boxes contain the prefix for the model to continue.

3.6 Automatic Metrics

To assess how well LLMs can perform TS, we evaluate all the model outputs using a suite of automatic metrics.⁴ We measure simplicity using SARI (Xu et al., 2016), meaning preservation using BERTScore (Zhang et al., 2020), and readability using FKGL (Kincaid et al., 1975). These metrics are computed using the EASSE package (Alva-Manchego et al., 2019a).⁵ Additionally, we report LENS (Maddela et al., 2023), a recently proposed learned metric, which considers both the semantic similarity and the degree of simplification performed by the system with respect to the source sentence and references.⁶ Where possible, we also establish the performance of 'gold' simplifications by evaluating available reference sentences using a 'leave-one-out' strategy. That is, in cases where multiple references are available, we select one at random and evaluate it against the remaining references.

4 Automatic Evaluation Results

In this section, we present the results of our automatic evaluation of simplification outputs and summarize our main findings. First, we perform an exhaustive assessment using automatic metrics (Section 3.6). For brevity, we report the results of the best-performing LLMs with SARI and BERTScore in Table 2 and provide the complete results for all 44 models and metrics in Appendix B. Then, we compute edit distance statistics to quantify the simplification operations performed by each of the LLMs (Section 4.1). We begin by assessing the impact of the different prompt formats.

Structured prompting improves performance. Figure 2 reveals that prompts 0 and 2 both offer a slight advantage over prompt 1, especially in regard to meaning preservation. This confirms that providing a structured template for few-shot examples instead of embedding them within sentences is the most beneficial. Hence, we focus on prompt 2 for all our analysis, as it provides the most detailed description of the task and has also been used in prior work (Maddela et al., 2023).

Training method matters more than size. Table 2 presents the performance according to SARI

 \times few-shot examples

⁴See Appendix B.1 for details on each evaluation metric.

⁵https://github.com/feralvam/easse

⁶We compute LENS using its original implementation: https://github.com/Yao-Dou/LENS.

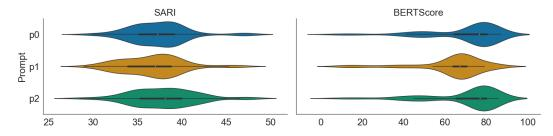


Figure 2: Impact of prompt selection on SARI and BERTScore for all models on ASSET. Prompts 0 and 2 achieve improved meaning preservation over prompt 1.

		ASSET		MED	-EASI	NEW	SELA
		SARI ↑	BERT ↑	SARI ↑	BERT ↑	SARI ↑	BERT ↑
	Gold References	45.27	78.89	100	100	60.11	87.66
Baselines	MUSS-mined	42.29	79.86	35.15	42.55	38.40	72.14
	MUSS-wiki-mined	44.90	77.71	35.12	43.07	41.24	74.1
	Ada-001*	33.97	81.76	36.52	33.95	34.42	70.33
	Babbage-001*	38.44	82.46	36.6	37.95	36.41	62.99
	Curie-001*	39.87	82.75	38.22	39.31	37.53	69.17
	Davinci-002*	42.84	85.91	36.34	43.67	40.25	73.62
	Davinci-003*	46.60	79.66	39.81	40.83	37.76	61.56
	GPT-3.5-Turbo*	47.69	79.39	40.14	40.67	37.29	60.19
	BLOOM	39.72	76.63	37.72	11.95	37.48	61.17
	BLOOMZ	37.63	82.06	36.6	12.9	37.06	69.55
LLMs	OPT-1.3b	33.01	75.57	34	3.82	34.76	50.78
LLIVIS	OPT-30b	38.04	77.22	35.08	9.96	37.58	61.79
	OPT-IML-MAX-1.3b	36.00	79.73	37.01	11.85	37.08	62.68
	OPT-IML-MAX-30b	42.03	79.39	35.8	11.73	39.59	66.39
	Flan-T5-small	38.57	77.26	36.65	38.6	37.72	68.15
	Flan-T5-base	41.40	79.7	36.79	40.63	38.67	68.09
	Flan-T5-large	42.17	80.44	35.71	41.31	39.08	70.27
	Flan-T5-xl	41.07	85.06	33.21	44.12	37.51	75.5
	Flan-T5-xxl	41.75	84.13	34.27	43.43	39.42	73.05
	Flan-UL2	42.83	84.34	35.31	42.8	40.27	73.23

Table 2: For brevity, we report automatic metrics for simplification (SARI) and meaning preservation (BERTScore) for select models using Prompt 2. '*' indicates closed-weights. The full list of results is available in Tables 6, 7, and 8 in the Appendix.

and BERTScore for the top-performing LLMs. Scaling LLMs has revealed strong benefits in few-shot settings (Brown et al., 2020; Chowdhery et al., 2022); however, in our evaluation, we observe numerous exceptions to this rule. For example, Flan-T5-large (770 million parameters) consistently attains higher SARI scores on ASSET than Flan-T5-x1 (3 billion parameters) and Flan-T5-xx1 (11 billion parameters).⁷ Meanwhile, we observe that training strategies such as instruction-tuning and RLHF help to deliver greater improvements, especially for meaning preservation, as measured by BERTScore. This agrees with previous findings that demonstrate the benefits of instruction-based adaption strategies for improved generalization abilities (Schick and Schütze, 2021; Zhang et al., 2022a; Chung et al., 2022).

ASSET On Wikipedia-style data, OpenAI's Davinci-003 and GPT-3.5-Turbo outperform all other tested LLMs by a considerable margin according to SARI. Strikingly, these models also outperform the ground truth references, which are closely

 $^{^{7}}$ We include a wider comparison of selected LLMs on ASSET in Figure 7 in the Appendix.

approximated by the previous state-of-the-art MUSS models. This is notable since MUSS-wiki-mined was trained on the in-domain TS dataset of Wiki-Large (Zhang and Lapata, 2017). Meanwhile, for open-weight contenders, we can see in Table 2 that only a small number of models are competitive, namely OPT-IML-Max-30b, Flan-T5-large, and Flan-UL2, which scores the best balance between simplicity and meaning preservation according to automatic metrics.

MED-EASI For medical-related texts, we observe that the majority of the models consistently fail to preserve meaning (our qualitative analysis in Section 5 confirms this, see Table 3). The drop in meaning preservation can likely be explained by the fact that models are known to produce inadequate generations in out-of-domain settings (Müller et al., 2020; Singhal et al., 2023). The models that do strike a reasonable balance with both SARI and BERTScore are again OpenAI's more powerful offerings and the Flan models. Notably, we also observe that the two MUSS models are able to perform competitively with the Flan models despite being multiple orders of magnitude smaller.

NEWSELA Evaluating LLMs on professionally written simplifications from NEWSELA reveals that even the best LLMs are not able to match human performance. This is observable through the clear margins of around 20 SARI points and 14 BERTScore points between the best performers and the gold simplifications. On this dataset, MUSS-wiki-mined remains a strong baseline, outperforming all LLMs on both metrics, while Davinci-002, Flan-UL2, and Flan-T5-xxl show the strongest performances among the LLMs.

4.1 Analysis of Edit Operations

To identify the main token-level edit operations performed by LLMs, we use an adaptation of the Wagner–Fischer algorithm (Wagner and Fischer, 1974), following previous work by Vásquez-Rodríguez et al. (2021a). Specifically, we calculate the portion of insertion, replacement, deletion, and keep operations between the input source sentence and each of the system outputs for each dataset.

Figure 3 shows the distribution of token-level edit operations for the best-performing LLMs on ASSET (for a more comprehensive view across all datasets and models, see Figure 5 in the Appendix). Most models perform all four operations to differing degrees; however, similar to the gold

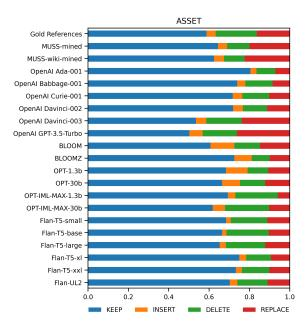


Figure 3: Distribution of token-level edit operations produced by the best-performing LLMs.

references, the keep operation is by far the most prominent in this dataset. Notably, Davinci-003 and GPT-3.5-Turbo perform the most diverse set of operations, with fewer additions and more replacements than other models. Insertions are typically less frequent, suggesting that the majority of the models avoid adding new and potentially irrelevant content. We observe that most LLMs are within the range of the gold references in terms of the amount of information they delete when simplifying.

5 Qualitative Analysis

Automatic metrics are known to have blind spots and are not always entirely reliable (Alva-Manchego et al., 2021; He et al., 2022). To compensate for this, we perform a qualitative analysis on a total of 300 system outputs.

First, we check whether or not each output is a valid simplification and highlight common failure cases such as inappropriate changes to the meaning of the original text, ungrammatical outputs, and the occurrence of hallucinations. Then, we annotate occurrences of common simplification edit operations such as lexical simplification, deletion, sentence splitting, reordering, and paraphrasing.⁸

For our annotations, we select model outputs from the top five systems ranked according to per-

⁸All annotations were completed by one of the authors and validated separately by another.

Model outputs	%S↑	% MP ↑	%L+	%P+	%D+	%Sp+	%R+	%H↓
All	61.67	67.33	30.33	28.33	35.0	4.33	4.67	12.33
Top 5 SARI	72.0	68.0	48.0	34.66	37.33	6.67	6.67	8.0
Top 5 BERT	62.67	84.0	17.33	29.33	34.67	5.33	10.67	2.67
Top 5 FKGL	34.67	40.0	14.66	17.33	26.67	0.0	0.0	36.0
Top 5 LENS	77.33	77.33	41.33	32.0	41.33	5.33	1.33	2.67
Open-Weight	58.58	64.55	29.47	22.76	36.94	3.36	3.73	13.81
Closed-Weight	87.50	90.63	37.50	75.0	18.75	12.50	12.50	0.0
On ASSET	77.0	82.0	31.0	54.0	33.0	8.0	4.0	10.0
On NEWSELA	54.0	70.0	34.0	9.0	38.0	5.0	7.0	17.0
On MED-EASI	54.0	50.0	26.0	22.0	34.0	0.0	3.0	10.0

Table 3: Results of our manual analysis. The annotation schema includes the following annotation features: $S\uparrow$: accepted simplification, MP \uparrow : meaning preserved, L+: lexical simplification, P+: paraphrasing, R+: reordering (no changes), D+: deletion, Sp+: sentence splitting, H \downarrow : hallucination.

formance on the individual evaluation metrics of SARI, BERTScore, FKGL, and LENS. In each ranking set, we randomly select five complexsimple pairs from all generation settings. To evaluate a unique set of models for greater diversity, if a system is repeated in the ranking (e.g. two different prompt types from the same model appear in the top five), we choose the next best system for analysis. An example of our annotated outputs is shown in Table 9 in the Appendix. Table 3 shows results from this analysis, which we describe according to different criteria below.

By Automatic Metric Overall, we find that simplicity and meaning preservation are fairly balanced. However, there is a clear trade-off between these two axes when we consider the top 5 models according to SARI and BERTScore. This agrees with earlier findings from Schwarzer and Kauchak (2018). Along with a higher degree of simplicity, the top 5 SARI models exhibit more diverse edit operations than those ranked highly by BERTScore.

LENS, however, does not trade off simplicity and meaning preservation and even achieves a higher simplicity score than SARI along with its increased level of deletion. This result is in line with the previous finding that LENS achieves stronger correlations with human judgments compared to existing TS metrics (Maddela et al., 2023). The top 5 models ranked by FKGL, on the other hand, produce outputs with low simplicity and meaning preservation and an especially high amount of hallucinations. This result supports the previous finding that FKGL can be easily gamed by degenerations (Tanprasert and Kauchak, 2021) and is therefore an unsuitable metric for evaluating the outputs of automatic TS systems. **By Open-Status** Open-weight models most frequently use the operations of lexical simplification, paraphrasing, and deletion, while structural operations such as sentence splitting and reordering are often neglected. Many only achieve high meaning preservation by directly copying the input sentence. However, the closed-weight models investigated here behave very differently: they produce close to 10% more splitting, lexical simplification, and re-ordering than open-weight ones, while simultaneously performing fewer deletions. This leads to a greater degree of paraphrasing.

By Domain When comparing performance between different domains, we observe that all LLMs do significantly better on general encyclopedic texts in ASSET in terms of both simplicity and meaning preservation, while also exhibiting a diverse set of edit operations. Although outputs from NEWSELA contain more hallucinations, meaning preservation is still fairly high. Outputs from MED-EASI, on the other hand, have the lowest meaning preservation by far and the least diverse set of edit operations. We find that MED-EASI outputs, along with others that do not preserve meaning, often contain repetitions, hallucinations, and in some cases even copy the input prompt, demonstrating a tendency to disregard the instruction and thus fail to complete the task. These failure modes are most frequently observed from the smaller T5 models, but are also exhibited by models such as LLaMA when evaluated on MED-EASI.

6 Discussion

We discuss our results around the following aspects: the access level of the simplification models (openvs. closed-weight), the training strategies (general

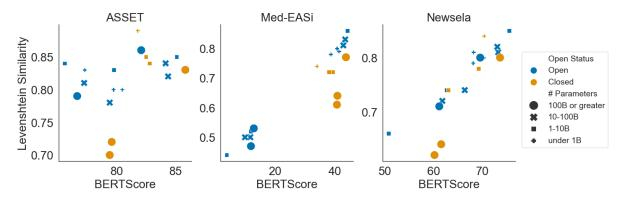


Figure 4: BERTScore, computed between the system output and reference sentence(s), correlates strongly with Levenshtein similarity, computed between the source sentence and system outputs. This indicates that BERTScore tends to reward minimally edited sentences. Levenshtein similarity is computed with the EASSE package (Alva-Manchego et al., 2019a).

pre-training vs. general fine-tuning strategies), and the utility of automatic metrics.

Access Level Among the OpenAI models, we observe that all models perform particularly well on meaning preservation according to BERTScore but exhibit considerable differences in their ability to simplify, as indicated by SARI on 'weaker' models such as Ada-001. Among the evaluated open-weight models, we observe that the Flan models (T5 and UL2) typically perform competitively, punching well above their weight in terms of parameter counts with much larger decoder-only models. This is a promising finding for the category of open-weight models, and we hope that this encourages future work to continue investigating different methods regardless of the model size.

Training Strategies Within model families, when comparing base models to their instruction fine-tuned counterparts, we observe that instruction-tuning typically leads to better performance in our few-shot ICL setting for TS. We find this to be particularly encouraging since TS is one task often hindered by the lack of high-quality labeled training data (Stajner, 2021).

Nevertheless, improvement is not always guaranteed, as seen when comparing BLOOM vs BLOOMZ. In this case, instruction fine-tuning leads to bettermeaning preservation but a reduction in the degree of simplification, indicating that the instructiontuning method used to derive the multilingual BLOOMZ may be less suitable for English TS. This stands in stark contrast to the Flan instruction tuning method, which delivers considerable gains in both SARI and BERTScore despite sharing the same underlying instruction-tuning dataset as BLOOMZ. Therefore, we hypothesize that this drop in performance may be influenced by the multilingual instruction tuning setup that is unique to BLOOMZ.

Utility of Automatic Metrics Overall, we find SARI and BERTScore to be useful automatic evaluation metrics for inspecting the trade-off between simplicity and meaning preservation (see Figure 6 in the Appendix). In general, closed-weight models often strike a more optimal balance. This is also supported by our qualitative analysis, which confirmed that these models rely less on deletion, an oft-overused operation (Devaraj et al., 2022), and more on other edits (e.g. paraphrasing or splitting).

Furthermore, our qualitative analysis shows that outputs with higher BERTScores tend to be minimally simplified, often copying the entire input text. We validate this by studying the relationship between BERTScore (computed between the system output and the reference sentence(s)) and Levenshtein similarity (computed between the system output and the original input sentence). Figure 4 reveals a strong positive correlation across all datasets, indicating that BERTScore tends to reward minimally simplified responses. For some of the closed-models, which tend to perform a greater degree of paraphrasing, this leads to lower BERTScores, while models that perform more copying are rewarded. Overall, the results from our qualitative study generally showed agreement with those from our automatic evaluation metrics, particularly SARI, BERTScore, and LENS. It also enabled us to pinpoint specific operations, such as re-ordering, and identify issues, notably hallucinations, in system outputs.

7 Conclusion

In this paper, we provided a comprehensive assessment of how well out-of-the-box LLMs perform on the task of TS with few-shot in-context learning. We found that the best LLMs outperform state-of-the-art supervised TS baselines while also producing a more diverse set of simplification operations. We also established that closed-weight models perform better than open-weight ones and that general instruction-tuning often improves a model's abilities on TS. Furthermore, we empirically validated the trade-off between simplicity and meaning preservation through automatic evaluation and a manual analysis. Our analyses of multiple few-shot prompting strategies revealed that a more structured prompting format produces better results than presenting source-target examples in continuous text.

Our performance benchmark, BLESS, provides a strong foundation for future work. For example, it remains an open question as to which expressions and instructions are optimal for prompting LLMs to simplify texts. Furthermore, this work exclusively focused on few-shot in-context learning. Future work could explore the capabilities of these systems in zero-shot, fine-tuned, or retrieval-based settings.

Limitations

In this section, we discuss a few limitations of our work. First, we only considered English TS datasets, and it still remains to be seen how these TS abilities transfer to languages other than English. Additionally, we selected only a handful of output samples for manual analysis for the three test datasets considered, and all annotations were performed by one of the authors and subsequently validated by another author independently. It will be necessary to perform this at a larger scale to more accurately characterize the capabilities of each model for each domain and prompt. We further acknowledge the limits of the evaluation set itself. While we purposefully chose the test splits to cover a variety of domains, test splits for all three corpora amount to 915 samples, which could potentially limit the statistical power of results obtained from the assessment. Additionally, two out of the three test sets contain only sentences as input, while the third contains short multi-sentence texts, so this assessment mostly applies to the subtask of sentence simplification. Finally, our findings confirm that proprietary, closed-source models can

achieve a new state-of-the-art performance on the task of text simplification. However, very little is known about their training data, alignment strategies, and implementation behind paywalled APIs. Therefore, the comparison to open-source models, which contain no explicit training on the task and an extremely bare-bones implementation is potentially unfair.

Ethics Statement

This work is conducted in full awareness of and in line with the ACL Ethics Policy. Particularly, this work contributes to the transparency and fairness of evaluation methodologies in line with Sections 1.1, 1.2, 2.7, and 2.9 of the code, which innately leads to avoiding seen and unseen harms (Section 1.2, 1.4). We contribute to improving expertise in the domain of text simplification (Section 2.6). All models, datasets, and compute resources are used with permission and with concern to the appropriate access rights and licenses (Section 2.8). Our work contributes to the professional development of the research team (Section 3.5) and more widely benefits the research community and wider society (Section 3.1) by augmenting the understanding of the capacity of LLMs on the specific task of TS.

Acknowledgements

We would like to thank Sian Gooding for her initiative in motivating this project, as well as Hoang Nguyen Hung Van, Jan Trienes, and everyone in the text simplification research community who joined our discussions during this journey. Thank you also to the anonymous reviewers for providing valuable feedback. This work was facilitated by the infrastructure services provided by S3IT, the Service and Support for Science IT team at the University of Zurich. Laura Vásquez-Rodríguez's work was funded by the Kilburn Scholarship from the University of Manchester.

References

- Sweta Agrawal, Chunting Zhou, Mike Lewis, Luke Zettlemoyer, and Marjan Ghazvininejad. 2023. Incontext examples selection for machine translation. In *Findings of the Association for Computational Linguistics: ACL 2023*, pages 8857–8873, Toronto, Canada. Association for Computational Linguistics.
- Fernando Alva-Manchego, Louis Martin, Antoine Bordes, Carolina Scarton, Benoît Sagot, and Lucia Specia. 2020a. ASSET: A dataset for tuning and evalua-

tion of sentence simplification models with multiple rewriting transformations. In *Proceedings of the 58th Annual Meeting of the Association for Computational Linguistics*, pages 4668–4679, Online. Association for Computational Linguistics.

- Fernando Alva-Manchego, Louis Martin, Carolina Scarton, and Lucia Specia. 2019a. EASSE: Easier automatic sentence simplification evaluation. In Proceedings of the 2019 Conference on Empirical Methods in Natural Language Processing and the 9th International Joint Conference on Natural Language Processing (EMNLP-IJCNLP): System Demonstrations, pages 49–54, Hong Kong, China. Association for Computational Linguistics.
- Fernando Alva-Manchego, Carolina Scarton, and Lucia Specia. 2019b. Cross-sentence transformations in text simplification. In *Proceedings of the 2019 Workshop on Widening NLP*, pages 181–184, Florence, Italy. Association for Computational Linguistics.
- Fernando Alva-Manchego, Carolina Scarton, and Lucia Specia. 2020b. Data-driven sentence simplification: Survey and benchmark. *Computational Linguistics*, 46(1):135–187.
- Fernando Alva-Manchego, Carolina Scarton, and Lucia Specia. 2021. The (un)suitability of automatic evaluation metrics for text simplification. *Computational Linguistics*, 47(4):861–889.
- Dennis Aumiller and Michael Gertz. 2022. UniHD at TSAR-2022 shared task: Is compute all we need for lexical simplification? In *Proceedings of the Workshop on Text Simplification, Accessibility, and Readability (TSAR-2022)*, pages 251–258, Abu Dhabi, United Arab Emirates (Virtual). Association for Computational Linguistics.
- David Baidoo-Anu and Leticia Owusu Ansah. 2023. Education in the era of generative artificial intelligence (ai): Understanding the potential benefits of chatgpt in promoting teaching and learning. *Available at SSRN 4337484*.
- Chandrayee Basu, Rosni Vasu, Michihiro Yasunaga, and Qian Yang. 2023. Med-easi: Finely annotated dataset and models for controllable simplification of medical texts. In Proceedings of the Thirty-Seventh AAAI Conference on Artificial Intelligence and Thirty-Fifth Conference on Innovative Applications of Artificial Intelligence and Thirteenth Symposium on Educational Advances in Artificial Intelligence, AAAI'23/IAAI'23/EAAI'23. AAAI Press.
- Jason Baumgartner, Savvas Zannettou, Brian Keegan, Megan Squire, and Jeremy Blackburn. 2020. The pushshift reddit dataset. In *Proceedings of the international AAAI conference on web and social media*, volume 14, pages 830–839.
- Sidney Black, Stella Biderman, Eric Hallahan, Quentin Anthony, Leo Gao, Laurence Golding, Horace He, Connor Leahy, Kyle McDonell, Jason Phang,

Michael Pieler, Usvsn Sai Prashanth, Shivanshu Purohit, Laria Reynolds, Jonathan Tow, Ben Wang, and Samuel Weinbach. 2022. GPT-NeoX-20B: An opensource autoregressive language model. In *Proceedings of BigScience Episode #5 – Workshop on Challenges & Perspectives in Creating Large Language Models*, pages 95–136, virtual+Dublin. Association for Computational Linguistics.

- Tom Brown, Benjamin Mann, Nick Ryder, Melanie Subbiah, Jared D Kaplan, Prafulla Dhariwal, Arvind Neelakantan, Pranav Shyam, Girish Sastry, Amanda Askell, et al. 2020. Language models are few-shot learners. Advances in neural information processing systems, 33:1877–1901.
- Alison Chi, Li-Kuang Chen, Yi-Chen Chang, Shu-Hui Lee, and Jason S. Chang. 2023. Learning to Paraphrase Sentences to Different Complexity Levels. *arXiv preprint arXiv:2308.02226*.
- Aakanksha Chowdhery, Sharan Narang, Jacob Devlin, Maarten Bosma, Gaurav Mishra, Adam Roberts, Paul Barham, Hyung Won Chung, Charles Sutton, Sebastian Gehrmann, et al. 2022. Palm: Scaling language modeling with pathways. *arXiv preprint arXiv:2204.02311*.
- Hyung Won Chung, Le Hou, Shayne Longpre, Barret Zoph, Yi Tay, William Fedus, Eric Li, Xuezhi Wang, Mostafa Dehghani, Siddhartha Brahma, et al. 2022. Scaling instruction-finetuned language models. *arXiv preprint arXiv:2210.11416*.
- Tim Dettmers, Mike Lewis, Younes Belkada, and Luke Zettlemoyer. 2022. LLM.int8(): 8-bit Matrix Multiplication for Transformers at Scale. ArXiv:2208.07339 [cs].
- Ashwin Devaraj, William Sheffield, Byron Wallace, and Junyi Jessy Li. 2022. Evaluating factuality in text simplification. In *Proceedings of the 60th Annual Meeting of the Association for Computational Linguistics (Volume 1: Long Papers)*, pages 7331–7345, Dublin, Ireland. Association for Computational Linguistics.
- Michael Dowling and Brian Lucey. 2023. Chatgpt for (finance) research: The bananarama conjecture. *Finance Research Letters*, 53:103662.
- Yutao Feng, Jipeng Qiang, Yun Li, Yunhao Yuan, and Yi Zhu. 2023. Sentence Simplification via Large Language Models. ArXiv:2302.11957 [cs].
- Leo Gao, Stella Biderman, Sid Black, Laurence Golding, Travis Hoppe, Charles Foster, Jason Phang, Horace He, Anish Thite, Noa Nabeshima, et al. 2020. The pile: An 800gb dataset of diverse text for language modeling. *arXiv preprint arXiv:2101.00027*.
- Tianxing He, Jingyu Zhang, Tianle Wang, Sachin Kumar, Kyunghyun Cho, James Glass, and Yulia Tsvetkov. 2022. On the Blind Spots of Model-Based Evaluation Metrics for Text Generation. ArXiv:2212.10020 [cs].

- Ari Holtzman, Jan Buys, Li Du, Maxwell Forbes, and Yejin Choi. 2020. The Curious Case of Neural Text Degeneration. *arXiv:1904.09751 [cs]*.
- Srinivasan Iyer, Xi Victoria Lin, Ramakanth Pasunuru, Todor Mihaylov, Daniel Simig, Ping Yu, Kurt Shuster, Tianlu Wang, Qing Liu, Punit Singh Koura, Xian Li, Brian O'Horo, Gabriel Pereyra, Jeff Wang, Christopher Dewan, Asli Celikyilmaz, Luke Zettlemoyer, and Ves Stoyanov. 2023. Opt-iml: Scaling language model instruction meta learning through the lens of generalization.
- Chao Jiang, Mounica Maddela, Wuwei Lan, Yang Zhong, and Wei Xu. 2020. Neural CRF model for sentence alignment in text simplification. In *Proceedings of the 58th Annual Meeting of the Association for Computational Linguistics*, pages 7943–7960, Online. Association for Computational Linguistics.
- J. Peter Kincaid, Robert P. Fishburne, R L Rogers, and Brad S. Chissom. 1975. Derivation of new readability formulas (automated readability index, fog count and flesch reading ease formula) for navy enlisted personnel. In *Institute for Simulation and Training*, pages 1–49.
- Hugo Laurençon, Lucile Saulnier, Thomas Wang, Christopher Akiki, Albert Villanova del Moral, Teven Le Scao, Leandro Von Werra, Chenghao Mou, Eduardo González Ponferrada, Huu Nguyen, et al. 2022. The bigscience roots corpus: A 1.6 tb composite multilingual dataset. Advances in Neural Information Processing Systems, 35:31809–31826.
- Brian Lester, Rami Al-Rfou, and Noah Constant. 2021. The power of scale for parameter-efficient prompt tuning. In *Proceedings of the 2021 Conference on Empirical Methods in Natural Language Processing*, pages 3045–3059, Online and Punta Cana, Dominican Republic. Association for Computational Linguistics.
- Mike Lewis, Yinhan Liu, Naman Goyal, Marjan Ghazvininejad, Abdelrahman Mohamed, Omer Levy, Veselin Stoyanov, and Luke Zettlemoyer. 2020. BART: Denoising sequence-to-sequence pre-training for natural language generation, translation, and comprehension. In *Proceedings of the 58th Annual Meeting of the Association for Computational Linguistics*, pages 7871–7880, Online. Association for Computational Linguistics.
- Quentin Lhoest, Albert Villanova del Moral, Yacine Jernite, Abhishek Thakur, Patrick von Platen, Suraj Patil, Julien Chaumond, Mariama Drame, Julien Plu, Lewis Tunstall, et al. 2021. Datasets: A community library for natural language processing. *arXiv* preprint arXiv:2109.02846.
- Yanyang Li, Jianqiao Zhao, Michael Lyu, and Liwei Wang. 2022. Eliciting knowledge from large pre-trained models for unsupervised knowledgegrounded conversation. In Proceedings of the 2022 Conference on Empirical Methods in Natural Language Processing, pages 10551–10564, Abu Dhabi,

United Arab Emirates. Association for Computational Linguistics.

- Yang Liu, Dan Iter, Yichong Xu, Shuohang Wang, Ruochen Xu, and Chenguang Zhu. 2023. G-eval: Nlg evaluation using gpt-4 with better human alignment. arXiv 2303.16634.
- Yao Lu, Max Bartolo, Alastair Moore, Sebastian Riedel, and Pontus Stenetorp. 2022. Fantastically Ordered Prompts and Where to Find Them: Overcoming Few-Shot Prompt Order Sensitivity. In Proceedings of the 60th Annual Meeting of the Association for Computational Linguistics (Volume 1: Long Papers), pages 8086–8098, Dublin, Ireland. Association for Computational Linguistics.
- Mounica Maddela, Yao Dou, David Heineman, and Wei Xu. 2023. LENS: A learnable evaluation metric for text simplification. In *Proceedings of the 61st Annual Meeting of the Association for Computational Linguistics (Volume 1: Long Papers)*, pages 16383– 16408, Toronto, Canada. Association for Computational Linguistics.
- Louis Martin, Éric de la Clergerie, Benoît Sagot, and Antoine Bordes. 2020. Controllable sentence simplification. In *Proceedings of the Twelfth Language Resources and Evaluation Conference*, pages 4689– 4698, Marseille, France. European Language Resources Association.
- Louis Martin, Angela Fan, Éric de la Clergerie, Antoine Bordes, and Benoît Sagot. 2022. MUSS: Multilingual unsupervised sentence simplification by mining paraphrases. In *Proceedings of the Thirteenth Language Resources and Evaluation Conference*, pages 1651–1664, Marseille, France. European Language Resources Association.
- Niklas Muennighoff, Thomas Wang, Lintang Sutawika, Adam Roberts, Stella Biderman, Teven Le Scao, M Saiful Bari, Sheng Shen, Zheng-Xin Yong, Hailey Schoelkopf, et al. 2022. Crosslingual generalization through multitask finetuning. *arXiv preprint arXiv:2211.01786*.
- Mathias Müller, Annette Rios, and Rico Sennrich. 2020. Domain robustness in neural machine translation. In Proceedings of the 14th Conference of the Association for Machine Translation in the Americas (Volume 1: Research Track), pages 151–164, Virtual. Association for Machine Translation in the Americas.
- Long Ouyang, Jeff Wu, Xu Jiang, Diogo Almeida, Carroll L. Wainwright, Pamela Mishkin, Chong Zhang, Sandhini Agarwal, Katarina Slama, Alex Ray, John Schulman, Jacob Hilton, Fraser Kelton, Luke Miller, Maddie Simens, Amanda Askell, Peter Welinder, Paul Christiano, Jan Leike, and Ryan Lowe. 2022. Training language models to follow instructions with human feedback.
- Gustavo Paetzold and Lucia Specia. 2016. Benchmarking lexical simplification systems. In *Proceedings*

of the Tenth International Conference on Language Resources and Evaluation (LREC'16), pages 3074– 3080, Portorož, Slovenia. European Language Resources Association (ELRA).

- Kishore Papineni, Salim Roukos, Todd Ward, and Wei-Jing Zhu. 2002. Bleu: a method for automatic evaluation of machine translation. In *Proceedings of the* 40th Annual Meeting of the Association for Computational Linguistics, pages 311–318, Philadelphia, Pennsylvania, USA. Association for Computational Linguistics.
- Alec Radford, Karthik Narasimhan, Tim Salimans, Ilya Sutskever, et al. 2018. Improving language understanding by generative pre-training. Technical report, OpenAI.
- Alec Radford, Jeffrey Wu, Rewon Child, David Luan, Dario Amodei, Ilya Sutskever, and others. 2019. Language models are unsupervised multitask learners. *OpenAI blog*, 1(8):9.
- Colin Raffel, Noam Shazeer, Adam Roberts, Katherine Lee, Sharan Narang, Michael Matena, Yanqi Zhou, Wei Li, and Peter J. Liu. 2020. Exploring the limits of transfer learning with a unified text-to-text transformer. *Journal of Machine Learning Research*, 21(140):1–67.
- Michael Ryan, Tarek Naous, and Wei Xu. 2023. Revisiting non-English text simplification: A unified multilingual benchmark. In Proceedings of the 61st Annual Meeting of the Association for Computational Linguistics (Volume 1: Long Papers), pages 4898–4927, Toronto, Canada. Association for Computational Linguistics.
- Horacio Saggion, Sanja Štajner, Daniel Ferrés, Kim Cheng Sheang, Matthew Shardlow, Kai North, and Marcos Zampieri. 2022. Findings of the TSAR-2022 shared task on multilingual lexical simplification. In Proceedings of the Workshop on Text Simplification, Accessibility, and Readability (TSAR-2022), pages 271–283, Abu Dhabi, United Arab Emirates (Virtual). Association for Computational Linguistics.
- Malik Sallam. 2023. Chatgpt utility in healthcare education, research, and practice: Systematic review on the promising perspectives and valid concerns. *Healthcare*, 11(6).
- Victor Sanh, Albert Webson, Colin Raffel, Stephen H. Bach, Lintang Sutawika, Zaid Alyafeai, Antoine Chaffin, Arnaud Stiegler, Arun Raja, Manan Dey, M Saiful Bari, Canwen Xu, Urmish Thakker, Shanya Sharma Sharma, Eliza Szczechla, Taewoon Kim, Gunjan Chhablani, Nihal V. Nayak, Debajyoti Datta, Jonathan Chang, Mike Tian-Jian Jiang, Han Wang, Matteo Manica, Sheng Shen, Zheng Xin Yong, Harshit Pandey, Rachel Bawden, Thomas Wang, Trishala Neeraj, Jos Rozen, Abheesht Sharma, Andrea Santilli, Thibault Févry, Jason Alan Fries, Ryan Teehan, Teven Le Scao, Stella Biderman, Leo Gao,

Thomas Wolf, and Alexander M. Rush. 2022. Multitask prompted training enables zero-shot task generalization. In *The Tenth International Conference on Learning Representations, ICLR 2022, Virtual Event, April 25-29, 2022.* OpenReview.net.

- Teven Le Scao, Angela Fan, Christopher Akiki, Ellie Pavlick, Suzana Ilić, Daniel Hesslow, Roman Castagné, Alexandra Sasha Luccioni, François Yvon, Matthias Gallé, et al. 2022. Bloom: A 176bparameter open-access multilingual language model. *arXiv preprint arXiv:2211.05100.*
- Timo Schick and Hinrich Schütze. 2021. It's not just size that matters: Small language models are also fewshot learners. In *Proceedings of the 2021 Conference* of the North American Chapter of the Association for Computational Linguistics: Human Language Technologies, pages 2339–2352, Online. Association for Computational Linguistics.
- Max Schwarzer and David Kauchak. 2018. Human Evaluation for Text Simplification: The Simplicity-Adequacy Tradeoff. Technical report, SoCal NLP Symposium.
- Prasann Singhal, Jarad Forristal, Xi Ye, and Greg Durrett. 2023. Assessing out-of-domain language model performance from few examples. In Proceedings of the 17th Conference of the European Chapter of the Association for Computational Linguistics, pages 2385–2397, Dubrovnik, Croatia. Association for Computational Linguistics.
- Dominik Sobania, Martin Briesch, Caril Hanna, and Justyna Petke. 2023. An analysis of the automatic bug fixing performance of chatgpt. In 2023 IEEE/ACM International Workshop on Automated Program Repair (APR), pages 23–30, Los Alamitos, CA, USA. IEEE Computer Society.
- Sanja Stajner. 2021. Automatic text simplification for social good: Progress and challenges. In *Findings of* the Association for Computational Linguistics: ACL-IJCNLP 2021, pages 2637–2652, Online. Association for Computational Linguistics.
- Sanja Stajner, Daniel Ferrés, Matthew Shardlow, Kai North, Marcos Zampieri, and Horacio Saggion. 2022. Lexical simplification benchmarks for English, Portuguese, and Spanish. *Frontiers in Artificial Intelligence*, 5.
- Nisan Stiennon, Long Ouyang, Jeffrey Wu, Daniel Ziegler, Ryan Lowe, Chelsea Voss, Alec Radford, Dario Amodei, and Paul F Christiano. 2020. Learning to summarize with human feedback. In *Advances in neural information processing systems*, volume 33, pages 3008–3021. Curran Associates, Inc.
- Renliang Sun, Wei Xu, and Xiaojun Wan. 2023. Teaching the pre-trained model to generate simple texts for text simplification. In *Findings of the Association for Computational Linguistics: ACL 2023*, pages 9345–9355, Toronto, Canada. Association for Computational Linguistics.

- Teerapaun Tanprasert and David Kauchak. 2021. Flesch-kincaid is not a text simplification evaluation metric. In Proceedings of the 1st Workshop on Natural Language Generation, Evaluation, and Metrics (GEM 2021), pages 1–14, Online. Association for Computational Linguistics.
- Yi Tay, Mostafa Dehghani, Vinh Q. Tran, Xavier Garcia, Jason Wei, Xuezhi Wang, Hyung Won Chung, Dara Bahri, Tal Schuster, Steven Zheng, Denny Zhou, Neil Houlsby, and Donald Metzler. 2023. UL2: Unifying language learning paradigms. In *The Eleventh International Conference on Learning Representations*.
- Hugo Touvron, Thibaut Lavril, Gautier Izacard, Xavier Martinet, Marie-Anne Lachaux, Timothée Lacroix, Baptiste Rozière, Naman Goyal, Eric Hambro, Faisal Azhar, et al. 2023. Llama: Open and efficient foundation language models. *arXiv preprint arXiv:2302.13971*.
- Laura Vásquez-Rodríguez, Nhung Nguyen, Matthew Shardlow, and Sophia Ananiadou. 2022. UoM&MMU at TSAR-2022 shared task: Prompt learning for lexical simplification. In Proceedings of the Workshop on Text Simplification, Accessibility, and Readability (TSAR-2022), pages 218–224, Abu Dhabi, United Arab Emirates (Virtual). Association for Computational Linguistics.
- Laura Vásquez-Rodríguez, Matthew Shardlow, Piotr Przybyła, and Sophia Ananiadou. 2021a. Investigating text simplification evaluation. In *Findings of the Association for Computational Linguistics: ACL-IJCNLP 2021*, pages 876–882, Online. Association for Computational Linguistics.
- Laura Vásquez-Rodríguez, Matthew Shardlow, Piotr Przybyła, and Sophia Ananiadou. 2021b. The role of text simplification operations in evaluation. In Proceedings of the First Workshop on Current Trends in Text Simplification (CTTS-2021), pages 57–69.
- Ashish Vaswani, Noam Shazeer, Niki Parmar, Jakob Uszkoreit, Llion Jones, Aidan N Gomez, Ł ukasz Kaiser, and Illia Polosukhin. 2017. Attention is all you need. In *Advances in Neural Information Processing Systems*, volume 30. Curran Associates, Inc.
- Robert A. Wagner and Michael J. Fischer. 1974. The String-to-String Correction Problem. *Journal of the ACM (JACM)*, 21(1):168–173.
- Ben Wang and Aran Komatsuzaki. 2021. GPT-J-6B: A 6 Billion Parameter Autoregressive Language Model. https://github.com/kingoflolz/ mesh-transformer-jax.
- Longyue Wang, Chenyang Lyu, Tianbo Ji, Zhirui Zhang, Dian Yu, Shuming Shi, and Zhaopeng Tu. 2023. Document-level machine translation with large language models.
- Yizhong Wang, Swaroop Mishra, Pegah Alipoormolabashi, Yeganeh Kordi, Amirreza Mirzaei, Anjana Arunkumar, Arjun Ashok, Arut Selvan

Dhanasekaran, Atharva Naik, David Stap, Eshaan Pathak, Giannis Karamanolakis, Haizhi Gary Lai, Ishan Purohit, Ishani Mondal, Jacob Anderson, Kirby Kuznia, Krima Doshi, Maitreya Patel, Kuntal Kumar Pal, M. Moradshahi, Mihir Parmar, Mirali Purohit, Neeraj Varshney, Phani Rohitha Kaza, Pulkit Verma, Ravsehaj Singh Puri, Rushang Karia, Shailaja Keyur Sampat, Savan Doshi, Siddharth Deepak Mishra, Sujan Reddy, Sumanta Patro, Tanay Dixit, Xudong Shen, Chitta Baral, Yejin Choi, Hannaneh Hajishirzi, Noah A. Smith, and Daniel Khashabi. 2022. Benchmarking generalization via in-context instructions on 1, 600+ language tasks. *ArXiv*, abs/2204.07705.

- Jason Wei, Maarten Bosma, Vincent Zhao, Kelvin Guu, Adams Wei Yu, Brian Lester, Nan Du, Andrew M. Dai, and Quoc V Le. 2022. Finetuned language models are zero-shot learners. In *International Conference on Learning Representations*.
- Thomas Wolf, Lysandre Debut, Victor Sanh, Julien Chaumond, Clement Delangue, Anthony Moi, Pierric Cistac, Tim Rault, Remi Louf, Morgan Funtowicz, Joe Davison, Sam Shleifer, Patrick von Platen, Clara Ma, Yacine Jernite, Julien Plu, Canwen Xu, Teven Le Scao, Sylvain Gugger, Mariama Drame, Quentin Lhoest, and Alexander Rush. 2020. Transformers: State-of-the-art natural language processing. In Proceedings of the 2020 Conference on Empirical Methods in Natural Language Processing: System Demonstrations, pages 38–45, Online. Association for Computational Linguistics.
- Wei Xu, Chris Callison-Burch, and Courtney Napoles. 2015. Problems in current text simplification research: New data can help. *Transactions of the Association for Computational Linguistics*, 3:283–297.
- Wei Xu, Courtney Napoles, Ellie Pavlick, Quanze Chen, and Chris Callison-Burch. 2016. Optimizing statistical machine translation for text simplification. *Transactions of the Association for Computational Linguistics*, 4:401–415.
- Ningyu Zhang, Luoqiu Li, Xiang Chen, Shumin Deng, Zhen Bi, Chuanqi Tan, Fei Huang, and Huajun Chen. 2022a. Differentiable Prompt Makes Pretrained Language Models Better Few-shot Learners. ArXiv:2108.13161 [cs].
- Rongzhi Zhang, Yue Yu, Pranav Shetty, Le Song, and Chao Zhang. 2022b. Prompt-based rule discovery and boosting for interactive weakly-supervised learning. In Proceedings of the 60th Annual Meeting of the Association for Computational Linguistics (Volume 1: Long Papers), pages 745–758, Dublin, Ireland. Association for Computational Linguistics.
- Susan Zhang, Stephen Roller, Naman Goyal, Mikel Artetxe, Moya Chen, Shuohui Chen, Christopher Dewan, Mona Diab, Xian Li, Xi Victoria Lin, et al. 2022c. Opt: Open pre-trained transformer language models. *arXiv preprint arXiv:2205.01068*.

- Tianyi Zhang, Varsha Kishore, Felix Wu, Kilian Q. Weinberger, and Yoav Artzi. 2020. Bertscore: Evaluating text generation with BERT. In 8th International Conference on Learning Representations, ICLR 2020, Addis Ababa, Ethiopia, April 26-30, 2020. OpenReview.net.
- Xingxing Zhang and Mirella Lapata. 2017. Sentence simplification with deep reinforcement learning. In Proceedings of the 2017 Conference on Empirical Methods in Natural Language Processing, pages 584– 594, Copenhagen, Denmark. Association for Computational Linguistics.
- Zhemin Zhu, Delphine Bernhard, and Iryna Gurevych. 2010. A monolingual tree-based translation model for sentence simplification. In *Proceedings of the* 23rd International Conference on Computational Linguistics (Coling 2010), pages 1353–1361, Beijing, China. Coling 2010 Organizing Committee.
- Terry Yue Zhuo, Yujin Huang, Chunyang Chen, and Zhenchang Xing. 2023. Red teaming ChatGPT via Jailbreaking: Bias, Robustness, Reliability and Toxicity. *arXiv e-prints*, page arXiv:2301.12867.

A Model Details

In this section, we describe each type of LLM we use in our experiments.

A.1 Open-weight Models

As a brief disclaimer, we note that some listed models are not truly "open-weight" and may require special permission to obtain weights for self-hosting. Further, in our descriptions, we do not distinguish between different variations of the same model. We provide the details of the training data and model sizes in Table 4. We consider both encoder-decoder and decoder-only models for our evaluation as discussed below.

A.1.1 Encoder-Decoder Models

T5 Family We evaluate a range of model variants derived from the original T5 models (Raffel et al., 2020). Originally, training recipes for T5 employ pre-training with a span-infilling objective and are thus not suitable for left-to-right generation tasks off the shelf. We thus use the T5-LM-adapted models from (Lester et al., 2021) which have undergone continued pre-training using a standard LM objective.

One later derivation includes the instructiontuned variant Flan-T5 (Chung et al., 2022), which continues training from the aforementioned T5-LM-adapted checkpoints and uses a wide variety of labeled data for instruction fine-tuning. Notably, the dataset description by Chung et al. (2022) does not include any reference to simplificationrelated tasks. Similar parallel efforts lead to the creation of the T0 models (Sanh et al., 2022).

Finally, UL2 (Tay et al., 2023) proposes a more diverse set of pre-training objectives beyond simple span corruption. Additional tasks include sequence distortion and extreme span corruption.

A.1.2 Decoder-only Models

GPT-J/GPT-X Early reproduction efforts of largescale GPT-style models started following the surge in popularity of GPT-2 (Radford et al., 2019). For our benchmark, we include models published by EleutherAI, namely the 6 billion parameter variant of GPT-J (Wang and Komatsuzaki, 2021) and the 20 billion parameter version of GPT-NeoX (Black et al., 2022). Both models were trained with a standard LM pre-training objective and were not fine-tuned to follow instructions.

Models	Туре	Sizes	Training Data
BLOOM	D	560M, 1b1, 3b, 7b, 175b	ROOTS (Laurençon et al., 2022), Huggingface
			Datasets (Lhoest et al., 2021)
BLOOMZ	D	560M, 1b1, 3b, 7b, 175b	P3 (Sanh et al., 2022), xP3
LLaMA	D	7b, 13b, 30b, 65b	CommonCrawl, C4 (Raffel et al., 2020), Github,
			Wikipedia, ArXiv, StackExchange
OPT	D	1.3b, 6.7b, 13b, 30b, 66b	Pile (Gao et al., 2020), Reddit (Baumgartner et al.,
			2020)
OPT-IML	D	1.3b, 30b,	OPT-IML Benchmark (Iyer et al., 2023)
GPT-J	D	6b, 20b	Pile (Gao et al., 2020)
T5	E-D	60m (small), 220m (base), 770m (large), 3b (xl),	C4 (Raffel et al., 2020)
		11b (xxl)	
Т0, Т0рр	E-D	3b, 11b	P3 (Sanh et al., 2022)
Flan-T5	E-D	60m (small), 220m (base), 770m (large), 3b (xl),	Muffin (Wei et al., 2022), P3 (Sanh et al., 2022),
		11b (xxl)	NIV2 (Wang et al., 2022)
UL2	E-D	20b	
Flan-UL2	E-D	20b	Muffin (Wei et al., 2022), P3 (Sanh et al., 2022),
			NIV2 (Wang et al., 2022)

Table 4: Description of Open-Weight models. Model type "D" refers to decoder-only models, "E-D" for models based on an encoder-decoder architecture.

OPT/LLaMA Reproduction efforts of large-scale decoder-only models conducted by researchers at Meta AI were released under the OPT label (Zhang et al., 2022c) and more recently under the LLaMA label (Touvron et al., 2023). Besides a different composition in training data and some implementation choices relating to hardware performance, they otherwise share similar architectures and training objectives with the previously mentioned GPT-like models. Iyer et al. (2023) experimented with instruction tuning the OPT models to provide OPT-IML checkpoints, which we also use in BLESS.

BLOOM The result of an open collaboration, the BLOOM model family (Scao et al., 2022) represents the largest open-weight models available at the time of writing, up to the full 176 billion parameter scale of GPT-3 (Brown et al., 2020). The original model was only trained with a standard LM pre-training objective. BLOOMZ models (Muennighoff et al., 2022) extend these models with instruction fine-tuning.

A.2 Closed-Weight Models

As the current primary choice for commercial solutions, we benchmark a range of models by OpenAI. Previous publications regarding the GPT family (Radford et al., 2018, 2019; Brown et al., 2020) establish that these models (Ada/Babbage/Curie/Davinci) are decoder-only, with varying numbers of parameters. Table 5 shows

the API inference costs of our experiments with OpenAI's models.

Model	\$/1k tokens	ASSET	Med-EASI	NEWSELA
Ada-001	0.0004	0.35	0.41	0.28
Babbage-001	0.0005	0.44	0.51	0.35
Curie-001	0.002	1.76	2.01	1.41
GPT-3.5-Turbo	0.002	1.75	1.95	1.37
Davinci-002	0.02	17.62	20.06	14.10
Davinci-003	0.02	17.52	19.90	13.96
Total	-	39.54	44.84	31.47

Table 5: Pricing information for OpenAI's API models. Here we report the total costs incurred for all three inference prompts and three seeded runs, totalling nine inference runs per dataset. Prices listed correspond to those for the API-based models available from April through June, 2023. All prices are in USD.

B Supplemental Results

Tables 6, 7, and 8 show full results for these on ASSET, MED-EASI, and NEWSELA respectively.

B.1 Details on Evaluation Metrics

A variety of automatic evaluation methods have been proposed. Commonly used automatic metrics like BLEU (Papineni et al., 2002) and SARI (Xu et al., 2016) can provide insights into how similar a model's outputs are to a set of gold reference simplifications. However, to more precisely understand a model's strengths and weaknesses, finergrained evaluation is often required. For example, calculating the distribution of edit simplification operations (e.g. additions and deletions) (VásquezRodríguez et al., 2021a,b) can yield more insights into the capabilities of these systems. We evaluate model outputs according to multiple metrics. While we focus on reporting SARI and BERTScore in order to relate our findings with previous work, we also compute additional evaluation metrics for more fine-grained analyses and perform a qualitative analysis. Specifically, we report:

- SARI (Xu et al., 2016): SARI (System output Against References and against the Input sentence) is a holistic metric for simplification quality. It computes the F1 score for n-grams added, kept, and deleted, with respect to the input (source) and reference sentences.
- 2. **BERTScore** (Zhang et al., 2020): We compute the BERTScore precision, recall and F1 of the predictions against both the reference and source sentences, totaling in 6 different scores. Results reported in the paper use BERTScore F1 computed between system output simplifications and the gold reference sentence(s).
- FKGL (Kincaid et al., 1975): FKGL (Flesch-Kincaid Grade Level) is a weighted score based on sentence length and syllable information. The lower the FKGL, the simpler the output, and the lowest possible score is -3.40. However, for a given test set, we consider the best FKGL to be the score that is closest to the FKGL of the gold references.
- 4. LENS (Maddela et al., 2023): LENS (Learnable Evaluation Metric for Text Simplification) is a score between 0 and 100 estimated by a model trained on complexsimple pairs annotated with human ratings. We report the average LENS score for each dataset.

	SARI↑	FKGL↓	BERT ↑	LENS↑
Baselines				
Gold References	45.27	6.53	78.89	65.58
MUSS-mined	42.29	8.18	79.86	61.36
MUSS-wiki-mined	44.90	5.29	77.71	69.23
LLMs				
Ada-001	33.97	9.06	81.76	56.41
Babbage-001	38.44	8.65	82.46	61.39
Curie-001	39.87	8.33	82.75	63.02
Davinci-002	42.84	7.77	85.91	67.09
Davinci-003	46.6	7.74	79.66	67.39
GPT-3.5-Turbo	47.69	7.51	79.39	69.17
BLOOM-560m	36.14	8.01	50.11	42.68
BLOOM-1b1	34.08	8.18	68.60	51.23
BLOOM-3b	37.15	7.92	72.28	54.34
BLOOM-7b1	36.96	8.17	77.82	57.37
BLOOM	39.72	7.78	76.63	60.37
BLOOMZ-560m	35.12	7.52	41.21	39.52
BLOOMZ-1b1	35.00	8.42	76.66	54.86
BLOOMZ-3b	35.74	8.73	75.86	56.78
BLOOMZ-7b1	37.05	8.56	79.09	59.14
BLOOMZ	37.63	8.27	82.06	61.07
GPT-J-6b	38.86	7.83	76.48	60.13
GPT-NeoX-20b	39.04	8.04	75.81	60.87
LLaMA-7b	40.70	7.39	75.52	62.80
LLaMA-13b	40.45	7.33	76.13	62.95
LLaMA-30b	39.14	7.32	78.74	62.73
LLaMA-65b	38.59	8.07	81.59	62.90
OPT-1.3b	33.01	8.61	75.57	57.08
OPT-6.7b	38.64	7.79	76.62	61.26
OPT-13b	38.78	8.03	79.08	60.51
OPT-30b	38.04	8.17	77.22	60.01
OPT-66b	39.64	7.76	76.72	61.68
OPT-IML-Max-1.3b	36.00	7.66	79.73	61.31
OPT-IML-Max-30b	42.03	6.62	79.39	65.29
T0-3b	35.16	8.90	54.92	50.38
ТØ	36.49	8.56	55.32	48.71
Т0рр	35.05	8.65	47.69	44.67
T5-small-LM-adapt	33.89	6.61	10.27	14.56
T5-base-LM-adapt	34.70	6.80	19.63	14.27
T5-large-LM-adapt	31.12	6.88	37.82	15.21
T5-xl-LM-adapt	29.12	7.06	48.25	23.39
T5-xxl-LM-adapt	33.17	6.85	46.59	25.43
Flan-T5-small	38.57	7.58	77.26	54.80
Flan-T5-base	41.40	7.32	79.70	62.75
Flan-T5-large	42.17	6.78	80.44	63.35
Flan-T5-xl	41.07	7.16	85.06	64.74
Flan-T5-xxl	41.75	7.27	84.13	66.08
UL2	35.65	7.65	37.01	15.99
Flan-UL2	42.83	6.85	84.34	67.36

Table 6: Simplification Results on ASSET

Model SARI↑ FKGL↓ BERT↑ LEN Baselines	
Gold References 100 9.59 100 65.5 MUSS-mined 35.15 9.29 42.55 52.4 MUSS-wiki-mined 35.12 8.04 43.07 59. LLMs	IS↑
MUSS-mined 35.15 9.29 42.55 52.4 MUSS-wiki-mined 35.12 8.04 43.07 59. LLMs Ada-001 36.52 10.62 33.95 41.4 Babbage-001 36.60 10.49 37.95 53.3 Curie-001 38.22 10.15 39.31 56. Davinci-002 36.34 10.05 43.67 57.7 Davinci-003 39.81 9.31 40.83 60.7 GPT-3.5-Turbo 40.14 8.93 40.67 63.4 BLOOM-560m 35.37 7.58 -2.60 36.7 BLOOM-560m 35.48 7.40 5.94 42.7 BLOOM-7b1 37.47 7.23 9.53 44. BLOOM 37.72 7.11 11.95 47.5 BLOOMZ-560m 33.14 6.83 -3.08 38.3 BLOOMZ-1b1 35.65 6.99 6.40 43.0 BLOOMZ-3b 35.68 7.17 8.56	
MUSS-wiki-mined 35.12 8.04 43.07 59. LLMs Ada-001 36.52 10.62 33.95 41.4 Babbage-001 36.60 10.49 37.95 53.9 Curie-001 38.22 10.15 39.31 56. Davinci-002 36.34 10.05 43.67 57.7 Davinci-003 39.81 9.31 40.83 60.7 GPT-3.5-Turbo 40.14 8.93 40.67 63.3 BLOOM-560m 35.37 7.58 -2.60 36.7 BLOM-560m 35.48 7.40 5.94 42.7 BLOM-5b1 37.47 7.23 9.53 44. BLOOM-7b1 37.47 7.23 9.53 44. BLOOM 37.72 7.11 11.95 47.2 BLOOMZ-560m 33.14 6.83 -3.08 38.3 BLOOMZ-1b1 35.65 6.99 6.40 43.0 BLOOMZ-3b 35.68 7.17 8.56	89
LLMs Ada-001 36.52 10.62 33.95 41.4 Babbage-001 36.60 10.49 37.95 53.3 Curie-001 38.22 10.15 39.31 56. Davinci-002 36.34 10.05 43.67 57.7 Davinci-003 39.81 9.31 40.83 60.7 GPT-3.5-Turbo 40.14 8.93 40.67 63.4 BLOOM-560m 35.37 7.58 -2.60 36.3 BLOOM-560m 35.48 7.40 5.94 42.3 BLOOM-7b1 37.47 7.23 9.53 44. BLOOM 37.72 7.11 11.95 47.3 BLOOMZ-560m 33.14 6.83 -3.08 38.3 BLOOMZ-560m 33.14 6.83 -3.08 38.3 BLOOMZ-560m 35.68 7.17 8.56 44.7 BLOOMZ-560m 36.78 7.08 9.43 47.9 BLOOMZ-7b1 36.78 7.08	48
Ada-001 36.52 10.62 33.95 41.4 Babbage-001 36.60 10.49 37.95 53.9 Curie-001 38.22 10.15 39.31 56. Davinci-002 36.34 10.05 43.67 57.7 Davinci-003 39.81 9.31 40.83 60.7 GPT-3.5-Turbo 40.14 8.93 40.67 63. BLOOM-560m 35.37 7.58 -2.60 36.7 BLOOM-560m 35.48 7.40 5.94 42.7 BLOOM-560m 37.47 7.23 9.53 44. BLOOM-7b1 37.47 7.23 9.53 44. BLOOM 37.72 7.11 11.95 47.3 BLOOMZ-560m 33.14 6.83 -3.08 38.7 BLOOMZ-1b1 35.65 6.99 6.40 43.0 BLOOMZ-1b1 35.66 7.17 8.56 44.7 BLOOMZ-3b 35.68 7.17 8.56 44.7	12
Babbage-001 36.60 10.49 37.95 53.9 Curie-001 38.22 10.15 39.31 56. Davinci-002 36.34 10.05 43.67 57.7 Davinci-003 39.81 9.31 40.83 60.7 GPT-3.5-Turbo 40.14 8.93 40.67 63.1 BLOOM-560m 35.37 7.58 -2.60 36.7 BLOOM-560m 35.37 7.58 -2.60 36.7 BLOOM-560m 35.48 7.40 5.94 42.7 BLOOM-7b1 37.47 7.23 9.53 44. BLOOM 37.72 7.11 11.95 47.7 BLOOMZ-560m 33.14 6.83 -3.08 38.7 BLOOMZ-560m 33.14 6.83 -3.08 38.7 BLOOMZ-560m 36.78 7.08 9.43 47. BLOOMZ-7b1 36.78 7.08 9.43 47. BLOOMZ-7b1 36.20 7.01 10.53 46.6 </td <td></td>	
Curie 001 38.22 10.15 39.31 56. Davinci-002 36.34 10.05 43.67 57.7 Davinci-003 39.81 9.31 40.83 60.7 GPT-3.5-Turbo 40.14 8.93 40.67 63.1 BLOOM-560m 35.37 7.58 -2.60 36.7 BLOOM-560m 35.37 7.58 -2.60 36.7 BLOOM-1b1 35.86 7.37 1.63 40.4 BLOOM-3b 35.48 7.40 5.94 42.7 BLOOM-7b1 37.47 7.23 9.53 44. BLOOM 37.72 7.11 11.95 47.7 BLOOMZ-560m 33.14 6.83 -3.08 38.7 BLOOMZ-1b1 35.65 6.99 6.40 43.0 BLOOMZ-3b 35.68 7.17 8.56 44.7 BLOOMZ-7b1 36.78 7.08 9.43 47.0 BLOMZ 36.00 7.01 10.53 46	43
Davinci-002 36.34 10.05 43.67 57.7 Davinci-003 39.81 9.31 40.83 60.7 GPT-3.5-Turbo 40.14 8.93 40.67 63.1 BLOOM-560m 35.37 7.58 -2.60 36.7 BLOOM-560m 35.37 7.58 -2.60 36.7 BLOOM-1b1 35.86 7.37 1.63 40.4 BLOOM-3b 35.48 7.40 5.94 42.7 BLOOM-7b1 37.47 7.23 9.53 44. BLOOM 37.72 7.11 11.95 47.7 BLOOMZ-560m 33.14 6.83 -3.08 38.7 BLOOMZ-560m 35.65 6.99 6.40 43.0 BLOOMZ-7b1 35.65 6.99 6.40 43.0 BLOOMZ-7b1 36.78 7.08 9.43 47.0 BLOOMZ 36.00 7.01 10.53 46.0 GPT-J-6b 36.20 7.01 10.53 46.3 <td>91</td>	91
Davinci-003 39.81 9.31 40.83 60.7 GPT-3.5-Turbo 40.14 8.93 40.67 63.1 BLOOM-560m 35.37 7.58 -2.60 36.7 BLOOM-560m 35.37 7.58 -2.60 36.7 BLOOM-1b1 35.86 7.37 1.63 40.4 BLOOM-3b 35.48 7.40 5.94 42.7 BLOOM-7b1 37.47 7.23 9.53 44. BLOOM 37.72 7.11 11.95 47.7 BLOOMZ-560m 33.14 6.83 -3.08 38.7 BLOOMZ-1b1 35.65 6.99 6.40 43.0 BLOOMZ-3b 35.68 7.17 8.56 44.7 BLOOMZ-7b1 36.78 7.08 9.43 47. BLOOMZ 36.00 7.08 12.90 47.0 GPT-J-6b 36.20 7.01 10.53 46.6 GPT-NeoX-20b 36.02 7.07 10.62 46.4 <t< td=""><td>10</td></t<>	10
GPT-3.5-Turbo 40.14 8.93 40.67 63.1 BLOOM-560m 35.37 7.58 -2.60 36.2 BLOOM-560m 35.37 7.58 -2.60 36.2 BLOOM-1b1 35.86 7.37 1.63 40.4 BLOOM-3b 35.48 7.40 5.94 42.2 BLOOM-7b1 37.47 7.23 9.53 44. BLOOM 37.72 7.11 11.95 47.3 BLOOMZ-560m 33.14 6.83 -3.08 38.3 BLOOMZ-560m 35.65 6.99 6.40 43.0 BLOOMZ-5b 35.68 7.17 8.56 44.5 BLOOMZ-7b1 36.78 7.08 9.43 47.5 BLOOMZ 36.60 7.08 12.90 47.4 BLOOMZ 36.60 7.08 12.90 47.4 BLOOMZ 36.02 7.07 10.62 46.4 GPT-J-6b 36.95 6.62 10.28 48.4	71
BLOOM-560m 35.37 7.58 -2.60 36.7 BLOOM-1b1 35.86 7.37 1.63 40.4 BLOOM-3b 35.48 7.40 5.94 42.7 BLOOM-7b1 37.47 7.23 9.53 44. BLOOM 37.72 7.11 11.95 47.7 BLOOMZ-560m 33.14 6.83 -3.08 38.7 BLOOMZ-1b1 35.65 6.99 6.40 43.0 BLOOMZ-1b1 35.65 6.99 6.40 43.0 BLOOMZ-1b1 35.66 7.17 8.56 44.7 BLOOMZ-1b1 36.60 7.08 9.43 47.0 BLOOMZ-7b1 36.60 7.08 12.90 47.0 GPT-J-6b 36.20 7.01 10.53 46.0 GPT-NeoX-20b 36.02 7.07 10.62 46.2 LLaMA-7b 36.95 6.62 10.28 48.2 LLaMA-30b 37.56 6.89 12.21 47.9	71
BLOOM-1b1 35.86 7.37 1.63 40.4 BLOOM-3b 35.48 7.40 5.94 42.3 BLOOM-7b1 37.47 7.23 9.53 44. BLOOM 37.72 7.11 11.95 47.3 BLOOMZ-560m 33.14 6.83 -3.08 38.3 BLOOMZ-1b1 35.65 6.99 6.40 43.0 BLOOMZ-3b 35.68 7.17 8.56 44.7 BLOOMZ-7b1 36.78 7.08 9.43 47. BLOOMZ 36.60 7.08 12.90 47.0 GPT-J-6b 36.20 7.01 10.53 46.0 GPT-NeoX-20b 36.02 7.07 10.62 46.4 LLaMA-7b 36.95 6.62 10.28 48.4	80
BLOOM-3b 35.48 7.40 5.94 42.3 BLOOM-7b1 37.47 7.23 9.53 44. BLOOM 37.72 7.11 11.95 47.3 BLOOMZ-560m 33.14 6.83 -3.08 38.3 BLOOMZ-1b1 35.65 6.99 6.40 43.0 BLOOMZ-3b 35.68 7.17 8.56 44.3 BLOOMZ-7b1 36.78 7.08 9.43 47.3 BLOOMZ 36.60 7.08 12.90 47.4 BLOOMZ 36.60 7.08 12.90 47.4 GPT-J-6b 36.20 7.01 10.53 46.4 GPT-NeoX-20b 36.02 7.07 10.62 46.4 LLaMA-7b 36.95 6.62 10.28 48.4 LLaMA-7ab 36.98 6.73 11.43 48.4 LLaMA-30b 37.56 6.89 12.21 47.4	27
BLOOM-7b1 37.47 7.23 9.53 44. BLOOM 37.72 7.11 11.95 47.3 BLOOMZ-560m 33.14 6.83 -3.08 38.3 BLOOMZ-1b1 35.65 6.99 6.40 43.0 BLOOMZ-3b 35.68 7.17 8.56 44.3 BLOOMZ-7b1 36.78 7.08 9.43 47.3 BLOOMZ 36.60 7.08 12.90 47.4 BLOOMZ 36.60 7.08 12.90 47.4 GPT-J-6b 36.20 7.01 10.53 46.0 GPT-NeoX-20b 36.02 7.07 10.62 46.4 LLaMA-7b 36.95 6.62 10.28 48.4 LLaMA-13b 36.98 6.73 11.43 48.0 LLaMA-30b 37.56 6.89 12.21 47.4	47
BLOOM 37.72 7.11 11.95 47.3 BLOOMZ-560m 33.14 6.83 -3.08 38.3 BLOOMZ-1b1 35.65 6.99 6.40 43.0 BLOOMZ-3b 35.68 7.17 8.56 44.3 BLOOMZ-7b1 36.78 7.08 9.43 47.3 BLOOMZ 36.60 7.08 12.90 47.4 BLOOMZ 36.60 7.08 12.90 47.4 GPT-J-6b 36.20 7.01 10.53 46.4 GPT-NeoX-20b 36.02 7.07 10.62 46.4 LLaMA-7b 36.95 6.62 10.28 48.4 LLaMA-13b 36.98 6.73 11.43 48.1 LLaMA-30b 37.56 6.89 12.21 47.4	21
BLOOMZ-560m 33.14 6.83 -3.08 38.3 BLOOMZ-1b1 35.65 6.99 6.40 43.0 BLOOMZ-3b 35.68 7.17 8.56 44.3 BLOOMZ-3b 35.68 7.17 8.56 44.4 BLOOMZ-7b1 36.78 7.08 9.43 47. BLOOMZ 36.60 7.08 12.90 47.0 GPT-J-6b 36.20 7.01 10.53 46.0 GPT-NeoX-20b 36.02 7.07 10.62 46.4 LLaMA-7b 36.95 6.62 10.28 48.4 LLaMA-30b 37.56 6.89 12.21 47.4 LLaMA-65b 37.86 6.85 12.20 47.4	
BLOOMZ-1b1 35.65 6.99 6.40 43.0 BLOOMZ-3b 35.68 7.17 8.56 44.7 BLOOMZ-7b1 36.78 7.08 9.43 47. BLOOMZ 36.60 7.08 12.90 47.4 GPT-J-6b 36.20 7.01 10.53 46.6 GPT-NeoX-20b 36.02 7.07 10.62 46.4 LLaMA-7b 36.95 6.62 10.28 48.4 LLaMA-13b 36.98 6.73 11.43 48.4 LLaMA-65b 37.86 6.85 12.20 47.4	50
BLOOMZ-3b 35.68 7.17 8.56 44. BLOOMZ-7b1 36.78 7.08 9.43 47. BLOOMZ 36.60 7.08 12.90 47. GPT-J-6b 36.20 7.01 10.53 46.0 GPT-NeoX-20b 36.02 7.07 10.62 46.0 LLaMA-7b 36.95 6.62 10.28 48.0 LLaMA-30b 37.56 6.89 12.21 47.0 LLaMA-65b 37.86 6.85 12.20 47.0	32
BLOOMZ-7b1 36.78 7.08 9.43 47. BLOOMZ 36.60 7.08 12.90 47.0 GPT-J-6b 36.20 7.01 10.53 46.0 GPT-NeoX-20b 36.02 7.07 10.62 46.0 LLaMA-7b 36.95 6.62 10.28 48.0 LLaMA-13b 36.98 6.73 11.43 48.0 LLaMA-30b 37.56 6.89 12.21 47.9 LLaMA-65b 37.86 6.85 12.20 47.9	
BLOOMZ 36.60 7.08 12.90 47.4 GPT-J-6b 36.20 7.01 10.53 46.0 GPT-NeoX-20b 36.02 7.07 10.62 46.4 LLaMA-7b 36.95 6.62 10.28 48.4 LLaMA-13b 36.98 6.73 11.43 48.4 LLaMA-30b 37.56 6.89 12.21 47.4 LLaMA-65b 37.86 6.85 12.20 47.4	79
GPT-J-6b 36.20 7.01 10.53 46.0 GPT-NeoX-20b 36.02 7.07 10.62 46.0 LLaMA-7b 36.95 6.62 10.28 48.0 LLaMA-13b 36.98 6.73 11.43 48.0 LLaMA-30b 37.56 6.89 12.21 47.9 LLaMA-65b 37.86 6.85 12.20 47.9	
GPT-NeoX-20b 36.02 7.07 10.62 46.4 LLaMA-7b 36.95 6.62 10.28 48.4 LLaMA-13b 36.98 6.73 11.43 48.4 LLaMA-30b 37.56 6.89 12.21 47.4 LLaMA-65b 37.86 6.85 12.20 47.4	67
LLaMA-7b 36.95 6.62 10.28 48. LLaMA-13b 36.98 6.73 11.43 48. LLaMA-30b 37.56 6.89 12.21 47. LLaMA-65b 37.86 6.85 12.20 47.	67
LLaMA-13b 36.98 6.73 11.43 48. LLaMA-30b 37.56 6.89 12.21 47.5 LLaMA-65b 37.86 6.85 12.20 47.5	46
LLaMA-30b 37.56 6.89 12.21 47.5 LLaMA-65b 37.86 6.85 12.20 47.5	42
LLaMA-65b 37.86 6.85 12.20 47.	63
OPT-1.3b 34.00 7.17 3.82 43.0	45
	64
OPT-6.7b 34.73 7.02 8.86 47.	72
OPT-13b 34.69 6.96 8.73 47.	
OPT-30b 35.08 7.02 9.96 46.9	
OPT-66b 35.72 6.96 11.42 47.2	28
OPT-IML-Max-1.3b 37.01 7.12 11.85 46.8	
OPT-IML-Max-30b 35.80 6.78 11.73 49.2	28
TØ-3b 38.16 10.34 17.83 42.0	02
T0 35.67 10.81 15.93 42.7	76
Т0рр 35.61 10.67 11.58 36.0	60
T5-small-LM-adapt 34.71 8.87 -4.15 12.0	68
T5-base-LM-adapt 34.70 8.47 -0.92 16.4	
T5-large-LM-adapt 36.69 8.62 10.27 19.3	
T5-x1-LM-adapt 33.65 8.83 18.91 22.5	
T5-xx1-LM-adapt 32.61 9.10 21.69 28.2	21
Flan-T5-small 36.65 8.99 38.60 45.3	
Flan-T5-base 36.79 9.05 40.63 51.9	
Flan-T5-large 35.71 8.70 41.31 52.3	
Flan-T5-x1 33.21 9.11 44.12 54.7	
Flan-T5-xxl 34.27 9.13 43.43 54.7	/0
UL2 35.89 9.28 17.15 19.7	
Flan-UL2 35.31 8.52 42.80 57.9	

Table 7: Simplification Results on MED-EASI

Table 8: Simplification Results on NEWSELA

Model	SARI↑	FKGL↓	BERT ↑	LENS ↑
Baselines				
Gold References	60.11	5.88	87.66	71.02
MUSS-mined	38.40	7.86	72.14	61.49
MUSS-wiki-mined	41.24	6.12	74.10	67.61
LLMs				
Ada-001	34.42	8.66	70.33	55.06
Babbage-001	36.41	8.32	62.99	60.91
Curie-001	37.53	8.23	69.17	64.35
Davinci-002	40.25	7.46	73.62	68.58
Davinci-003	37.76	7.75	61.56	66.20
GPT-3.5-Turbo	37.29	7.80	60.19	67.97
BLOOM-560m	33.41	7.76	31.85	38.58
BLOOM-1b1	35.37	7.99	48.52	46.54
BLOOM-3b	35.85	8.22	55.33	51.71
BLOOM-7b1	36.12	7.96	61.00	54.16
BLOOM	37.48	7.49	61.17	60.98
BLOOMZ-560m	28.55	7.53	17.56	34.21
BLOOMZ-1b1	35.22	7.47	54.19	53.05
BLOOMZ-3b	34.75	8.51	52.51	52.37
BLOOMZ-7b1	36.21	8.29	59.53	59.36
BLOOMZ	37.06	8.41	69.55	62.07
GPT-J-6b	36.8	7.47	59.59	58.98
GPT-NeoX-20b	36.87	7.62	56.85	59.71
LLaMA-7b	36.70	6.28	55.31	62.43
LLaMA-13b	37.16	6.42	59.61	63.32
LLaMA-30b	37.50	6.75	63.89	64.30
LLaMA-65b	38.59	7.10	67.82	64.24
OPT-1.3b	34.76	7.96	50.78	55.35
OPT-6.7b	36.58	7.76	58.68	60.28
OPT-13b	37.67	7.16	60.65	61.31
OPT-30b	37.58	7.75	61.79	61.91
OPT-66b	37.45	7.25	60.43	62.98
OPT-IML-Max-1.3b	37.08	7.32	62.68	60.47
OPT-IML-Max-30b	39.59	6.09	66.39	64.74
T0-3b	33.37	8.50	36.56	50.64
Т0	32.83	7.58	30.96	53.23
Т0рр	33.02	8.20	30.66	47.62
T5-small-LM-adapt	30.54	6.33	4.85	16.85
T5-base-LM-adapt	32.94	6.00	12.13	17.80
T5-large-LM-adapt	33.48	6.35	30.99	20.07
T5-xl-LM-adapt	32.85	6.62	42.51	25.48
T5-xxl-LM-adapt	33.44	6.67	44.15	29.49
Flan-T5-small	37.72	7.61	68.15	53.61
Flan-T5-base	38.67	7.21	68.09	59.11
Flan-T5-large	39.08	6.90	70.27	62.70
Flan-T5-xl	37.51	7.25	75.50	64.39
Flan-T5-xxl	39.42	7.32	73.05	65.13
UL2	35.22	6.92	37.07	21.62
Flan-UL2	40.27	6.86	73.23	66.42

Model	Sentence	Annotation
Complex	They are rivaled as biological materials in toughness only by chitin.	-
Reference	They are rivaled only by chitin in toughness.	-
GPT-3.5-Turbo	Chitin is the only biological material that rivals them in toughness .	$S\uparrow P+L+$
Davinci-003	Chitin is the only biological material tougher than them.	S↑ P+ L+
Davinci-002	They are tough like chitin, which is the toughest known biological material.	MP↓ P+ L+
Flan-UL2	They are only second to chitin for biological materials.	$MP\downarrow P+L+$
Flan-T5-large	Chitin is better than human materials in toughness.	$MP\downarrow P+L+$

Table 9: Annotation examples from a SARI-based model ranking. S: Simplification, P: Paraphrasing, L: Lexical Simplification, and MP: meaning preservation. We highlight lexical simplification in **bold** and conflicts in meaning preservation in red.

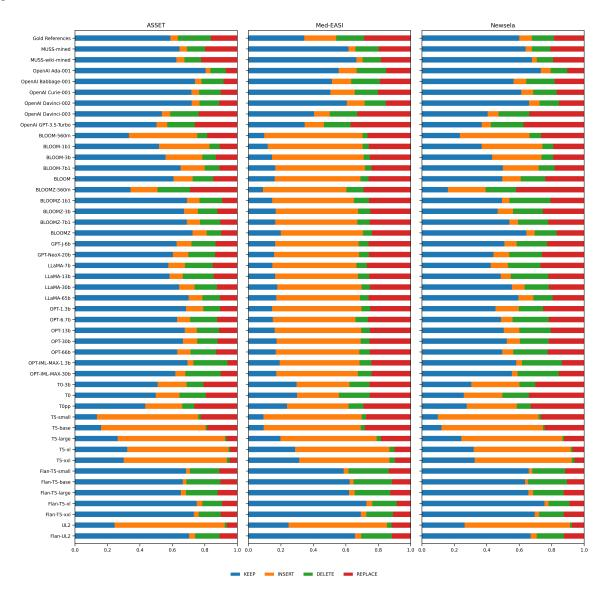


Figure 5: Token-level edit operations computed for all models and test sets using prompt 2. For most models, the edit operations performed in ASSET and NEWSELA reflect those in the gold reference simplifications. However, on the MED-EASI dataset, we observe a sudden spike in insertions from all LLMs except for OpenAI and Flan models. These additions indicate the presence of potentially unrelated hallucinated tokens and endless generations, which aligns with the low BERTScore results. We regard this failure case to be related to the fact that MED-EASI presents a challenging domain which is out of the distribution of most general-purpose models.

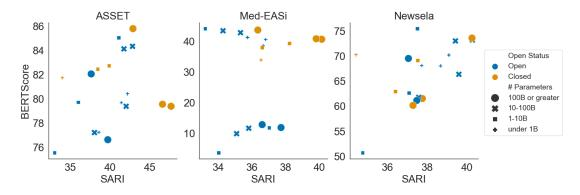


Figure 6: Adequacy-simplicity trade-off as exhibited by a limited set of models on each of the three datasets. On ASSET, higher SARI is associated with lower BERTScore. In the case of MED-EASI, we can see that smaller models, which often tend to copy the input sentence, are rewarded by BERTScore but punished by SARI. Here, only the closed-weight OpenAI models exhibit a favorable balance between the two metrics. On NEWSELA, the relationship is more linear. We suspect that this is influenced by the fact that reference sentences are taken from multiple simplification levels (1-4) and therefore cover a broader range of possible rewrites, some with more simplifying edit operations (rewarded by SARI) and some with fewer (rewarded by BERTScore).

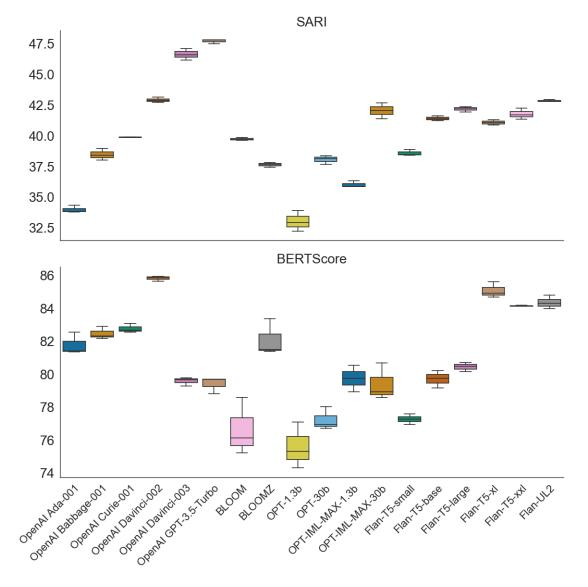


Figure 7: Visualizing LLM performance for select models, generated using prompt 2. This visualization corresponds to the results reported in Table 2 for ASSET. Models on the x-axis are ordered by model family, and within each model family, they are ordered by size (ascending).