Conversation Understanding using Relational Temporal Graph Neural Networks with Auxiliary Cross-Modality Interaction

Cam-Van Thi Nguyen¹, Anh-Tuan Mai^{1,2}, The-Son Le¹ Hai-Dang Kieu¹, Duc-Trong Le¹

¹VNU University of Engineering and Technology, Hanoi, Vietnam ²FPT Software AI Center

{vanntc, 20020269, 21020089, dangkh_uet, trongld}@vnu.edu.vn

Abstract

Emotion recognition is a crucial task for human conversation understanding. It becomes more challenging with the notion of multimodal data, e.g., language, voice, and facial expressions. As a typical solution, the globaland the local context information are exploited to predict the emotional label for every single sentence, i.e., utterance, in the dialogue. Specifically, the global representation could be captured via modeling of cross-modal interactions at the conversation level. The local one is often inferred using the temporal information of speakers or emotional shifts, which neglects vital factors at the utterance level. Additionally, most existing approaches take fused features of multiple modalities in an unified input without leveraging modalityspecific representations. Motivating from these problems, we propose the Relational Temporal Graph Neural Network with Auxiliary Cross-Modality Interaction (CORECT), an novel neural network framework that effectively captures conversation-level cross-modality interactions and utterance-level temporal dependencies with the modality-specific manner for conversation understanding. Extensive experiments demonstrate the effectiveness of CORECT via its stateof-the-art results on the IEMOCAP and CMU-MOSEI datasets for the multimodal ERC task.

1 Introduction

Our social interactions and relationships are all influenced by emotions. Given the transcript of a conversation and speaker information for each constituent utterance, the task of Emotion Recognition in Conversations (ERC) aims to identify the emotion expressed in each utterance from a predefined set of emotions (Poria et al., 2019). The multimodal nature of human communication, which involves verbal/textual, facial expressions, vocal/acoustic, bodily/postural, and symbolic/pictorial expressions, adds complexity to the task of Emotion Recognition in Conversations (ERC) (Wang et al., 2022).

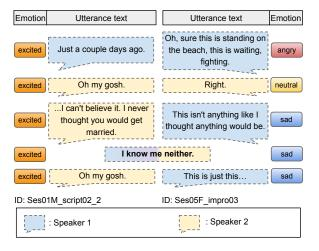


Figure 1: Examples of temporal effects on conversations

Multimodal ERC, which aims to automatically detect the a speaker's emotional state during a conversation using information from text content, facial expressions, and audio signals, has garnered significant attention and research in recent years and has been applied to many real-world scenarios (Sharma and Dhall, 2021; Joshi et al., 2022).

Massive methods have been developed to model conversation's context. These approaches can be categorized into two main groups: graph-based methods (Ghosal et al., 2019; Zhang et al., 2019; Shen et al., 2021b) and recurrence-based methods (Hazarika et al., 2018a; Ghosal et al., 2020; Majumder et al., 2019; Hu et al., 2021). In addition, there have been advancements in multimodal models that leverage the dependencies and complementarities of multiple modalities to improve the ERC performance (Poria et al., 2017; Hazarika et al., 2018b; Zadeh et al., 2018). One limitation of these methods is their heavy reliance on nearby utterances when updating the state of the query utterance, which can restrict their overall performance. Recently, Graph Neural Network (GNN)based methods have been proposed for the multimodal ERC task due to their ability to capture

long-distance contextual information through their relational modeling capabilities. However, those models rely on fused inputs being treated as a single node in the graph (Ghosal et al., 2019; Joshi et al., 2022), which limits their ability to capture modality-specific representations and ultimately hampers their overall performance.

The temporal aspect of conversations is crucial, as past and future utterances can significantly influence the query utterance as Figure 1. The sentence "I know me neither" appears with opposing labels on different dialogues, which could be caused by sequential effects from previous or future steps. There are only a few methods that take into account the temporal aspect of conversations. MMGCN (Wei et al., 2019) represents modality-specific features as graph nodes but overlooks the temporal factor. DAG-ERC (Shen et al., 2021b) incorporates temporal information, but focuses solely on text modality. Recently, COGMEN (Joshi et al., 2022) proposes to learn contextual, inter-speaker, and intra-speaker relations, but neglects modalityspecific features and partially utilizes cross-modal information by fusing all modalities' representations at the input stage.

The aforementioned limitations motivate us to propose a **CO**nversation understanding model using **RE**lational Temporal Graph Neural Network with Auxiliary Cross-Modality Interaction (**CORECT**). It comprises two key components: the (i) Relational Temporal Graph Convolutional Network (RT-GCN); and the (ii) Pairwise Cross-modal Feature Interaction (P-CM). The RT-GCN module is based on RGCNs (Schlichtkrull et al., 2018) and GraphTransformer (Yun et al., 2019) while the P-CM is built upon (Tsai et al., 2019). Overall, our main contributions are as follows:

- We propose the CORECT framework for Multimodal ERC, which concurrently exploit the utterance-level local context feature from multimodal interactions with temporal dependencies via RT-GCN, and the cross-modal global context feature at the conversation level by P-CM. These features are aggregated to enhance the performance of the utterance-level emotional recognition.
- We conduct extensive experiments to show that CORECT consistently outperforms the previous SOTA baselines on the two publicly real-life datasets, including IEMOCAP and CMU-MOSEI, for the multimodal ERC task.

 We conduct ablation studies to investigate the effect of various components and modalities on CORECT for conversation understanding.

2 Related Works

This section presents a literature review on Multimodal Emotion Recognition (ERC) and the application of Graph Neural Networks for ERC.

2.1 Multimodal Emotion Recognition in Conversation

The complexity of conversations, with multiple speakers, dynamic interactions, and contextual dependencies, presents challenges for the ERC task. There are efforts to model the conversation context in ERC, with a primary focus on the textual modality. Several notable approaches include CMN (Hazarika et al., 2018b), DialogueGCN (Ghosal et al., 2019), COSMIC (Ghosal et al., 2020), DialogueXL (Shen et al., 2021a), DialogueCRN (Hu et al., 2021), DAG-ERC (Shen et al., 2021b).

Multimodal machine learning has gained popularity due to its ability to address the limitations of unimodal approaches in capturing complex realworld phenomena (Baltrušaitis et al., 2018). It is recognized that human perception and understanding are influenced by the integration of multiple sensory inputs. There have been several notable approaches that aim to harness the power of multiple modalities in various applications (Poria et al., 2017; Zadeh et al., 2018; Majumder et al., 2019), etc. CMN (Hazarika et al., 2018b) combines features from different modalities by concatenating them directly and utilizes the Gated Recurrent Unit (GRU) to model contextual information. ICON (Hazarika et al., 2018a) extracts multimodal conversation features and employs global memories to model emotional influences hierarchically, resulting in improved performance for utterance-video emotion recognition. ConGCN (Zhang et al., 2019) models utterances and speakers as nodes in a graph, capturing context dependencies and speaker dependencies as edges. However, ConGCN focuses only on textual and acoustic features and does not consider other modalities. MMGCN (Wei et al., 2019), on the other hand, is a graph convolutional network (GCN)-based model that effectively captures both long-distance contextual information and multimodal interactive information.

More recently, Lian et al. Lian et al. (2022) propose a novel framework that combines semi-

supervised learning with multimodal interactions. However, it currently addresses only two modalities, i.e., text and audio, with visual information reserved for future work. Shi and Huang (2023) introduces MultiEMO, an attention-based multimodal fusion framework that effectively integrates information from textual, audio and visual modalities. However, neither of these models addresses the temporal aspect in conversations.

2.2 Graph Neural Networks

In the past few years, there has been a growing interest in representing non-Euclidean data as graphs. However, the complexity of graph data has presented challenges for traditional neural network models. From initial research on graph neural networks (GNNs)(Gori et al., 2005; Scarselli et al., 2008), generalizing the operations of deep neural networks were paid attention, such as convolution (Kipf and Welling, 2017), recurrence (Nicolicioiu et al., 2019), and attention (Velickovic et al., 2018), to graph structures. When faced with intricate interdependencies between modalities, GNN is a more efficient approach to exploit the potential of multimodal datasets. The strength of GNNs lies in its ability to capture and model intra-modal and intermodal interactions. This flexibility makes them an appealing choice for multimodal learning tasks.

There have been extensive studies using the capability of GNNs to model the conversations. DialogueGCN (Ghosal et al., 2019) models conversation using a directed graph with utterances as nodes and dependencies as edges, fitting it into a GCN structure. MMGCN (Wei et al., 2019) adopts an undirected graph to effectively fuse multimodal information and capture long-distance contextual and inter-modal interactions. Lian et al. (2020) proposed a GNN-based architecture for ERC that utilizes both text and speech modalities. Dialogue-CRN (Hu et al., 2021) incorporates multiturn reasoning modules to extract and integrate emotional clues, enabling a comprehensive understanding of the conversational context from a cognitive perspective. MTAG (Yang et al., 2021) is capable of both fusion and alignment of asynchronously distributed multimodal sequential data. COGMEN (Joshi et al., 2022) uses GNN-based architecture to model complex dependencies, including local and global information in a conversation. Chen et al. (2023) presents Multivariate Multi-frequency Multimodal Graph Neural Network, M³Net for short,

to explore the relationships between modalities and context. However, it primarily focuses on modalitylevel interactions and does not consider the temporal aspect within the graph.

3 Methodology

Figure 2 illustrates the architecture of CORECT to tackle the multimodal ERC task. It consists of main components namely Relational Temporal Graph Convolution Network (RT-GCN) and Pairwise Cross-modal Feature Interaction. For a given utterance in a dialogue, the former is to learn the local-context representation via leveraging various topological relations between utterances and modalities, while the latter infers the cross-modal global-context representation from the whole dialogue.

Given a multi-speaker conversation C consisting of N utterances $[u_1, u_2, \ldots, u_N]$, let us denote S as the respective set of speakers. Each utterance u_i is associated with three modalities, including audio (a), visual (v), and textual (l), that can be represented as u_i^a, u_i^v, u_i^l respectively. Using local-and global context representations, the ERC task aims to predict the label for every utterance $u_i \in C$ from a set of M predefined emotional labels $Y = [y_1, y_2, \ldots, y_M]$.

3.1 Utterance-level Feature Extraction

Here, we perform pre-processing procedures to extract utterance-level features to facilitate the learning of CORECT in the next section.

3.1.1 Unimodal Encoder

Given an utterance u_i , each data modality manifests a view of its nature. To capture this value, we employ dedicated unimodal encoders, which generate utterance-level features, namely $x_i^a \in \mathbb{R}^{d_a}$, $x_i^v \in \mathbb{R}^{d_v}$, $x_i^l \in \mathbb{R}^{d_l}$ for the acoustic, visual, and lexical modalities respectively, and d_a, d_v, d_l are the dimensions of the extracted features for each modality.

For textual modality, we utilize a Transformer (Vaswani et al., 2017) as the unimodal encoder to extract the semantic feature x_i^l from u_i^l as follows:

$$x_i^l = \mathbf{Transformer}(u_i^l, \mathbf{W}_{trans}^l)$$
 (1)

where \mathbf{W}_{trans}^{l} is the parameter of Transformer to be learned.

For acoustic and visual modalities, we employ a fully-connected network as the unimodal encoder

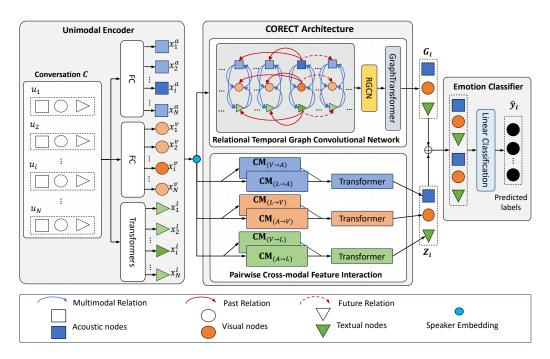


Figure 2: Framework illustration of CORECT for the multimodal emotion recognition in conversations

to extract context features for each modality type via the following procedure:

$$x_i^{\tau} = \mathbf{FC}(u_i^{\tau}; \mathbf{W}_{fc}^{\tau}), \tau \in \{a, v\}$$
 (2)

where **FC** is the fully connected network, $\mathbf{W}_{fc}^{\tau} \in \mathbb{R}^{d_{\tau} \times d_{in}^{\tau}}$ are trainable parameters; d_{in}^{τ} is the input dimension of modality τ

3.1.2 Speaker Embedding

Inspired by MMGCN (Wei et al., 2019), we leverage the significance of speaker information. Let us define **Embedding** as a procedure that takes the identity of speakers and produce the respective latent representations. The embedding of multispeaker could be inferred as:

$$S_{emb} = \mathbf{Embedding}(S, \mathcal{N}_S)$$
 (3)

where $S_{emb} \in \mathbb{R}^{N \times \mathcal{N}_S}$ and \mathcal{N}_S is the total number of participants in the conversation. The extracted utterance-level feature could be enhanced by adding the corresponding speaker embedding:

$$\mathbf{X}_{\tau} = \eta \mathcal{S}_{emb} + \mathcal{X}_{\tau}, \tau \in \{a, v, l\}$$
 (4)

where $\mathcal{X}_{\tau} \in \mathbb{R}^{N \times d_{\tau}}$ refers to the global-context representation from the whole dialogue obtained from the respective unimodal encoder; \mathbf{X}_{τ} represents the enhanced representation with the inclusion of the speaker embedding; $\eta \in [0,1]$ indicates the contribution ratio.

3.2 Relational Temporal Graph Convolutional Network (RT-GCN)

RT-GCN is proposed to capture local context information for each utterance in the conversation via exploiting the multimodal graph between utterances and their modalities.

3.2.1 Multimodal Graph Construction

Let us denote $\mathcal{G}(\mathcal{V},\mathcal{R},\mathcal{E})$ as the multimodal graph built from conversations, where $\{\mathcal{V},\mathcal{E},\mathcal{R}\}$ refers to the set of utterance nodes with the three modality types $(|\mathcal{V}|=3\times N)$, the set of edges and their relation types. Figure 3 provides an illustrative example of the relations represented on the constructed graph.

Nodes. Each utterance u_i generates three nodes u_i^a , u_i^v , and u_i^l , which x_i^a , x_i^v , and x_i^l are the respective audio, visual, and lexical feature vectors.

Edges. The edge $(u_i^{\tau}, u_j^{\tau}, r_{ij}) \in \mathcal{E}, \tau \in \{a, v, l\}$ represents the interaction between u_i^{τ} and u_j^{τ} with the relation type $r_{ij} \in \mathcal{R}$. In the scope of paper, we consider two groups of relations: \mathcal{R}_{multi} and \mathcal{R}_{temp} . Specifically, \mathcal{R}_{multi} represents the intra connections between the three modalities within the same utterance, reflecting multimodal interactions. On the other hand, \mathcal{R}_{temp} captures the inter connections between utterances of the same modality within a specified time window. This temporal relationship includes past/previous utterances de-

noted as \mathcal{P} and next/future utterances denoted as \mathcal{F} . As a result, there are 15 edge types created with the definitions of the two groups.

Multimodal Relation. Emotions in dialogues cannot be solely conveyed through lexical, acoustic, or visual modalities in isolation. The interactions between utterances across different modalities play a crucial role. For example, given an utterance in a graph, its visual node has different interactive magnitude with acoustic- and textual nodes. Additionally, each node has a self-aware connection to reinforce its own information. Therefore, we can formalize 9 edge types of \mathcal{R}_{multi} to capture the multimodal interactions within the dialogue as:

$$\mathcal{R}_{multi} = \begin{cases} \{(u_i^a, u_i^v), (u_i^v, u_i^a), (u_i^a, u_i^a)\} \\ \{(u_i^v, u_i^l), (u_i^l, u_i^v), (u_i^v, u_i^v)\} \\ \{(u_i^l, u_i^a), (u_i^a, u_i^l), (u_i^l, u_i^l)\} \end{cases}$$
(5)

Temporal Relation. It is vital to have distinct treatment for interactions between nodes that occur in different temporal orders (Poria et al., 2017). To capture this temporal aspect, we set a window slide $[\mathcal{P}, \mathcal{F}]$ to control the number of past/previous and next/future utterances that are set has connection to current node u_i^{τ} . This window enables us to define the temporal context for each node and capture the relevant information from the dynamic surrounding utterances. Therefore, we have 6 edge types of \mathcal{R}_{temp} as follows:

$$\mathcal{R}_{temp} = \begin{cases} \{(u_j \stackrel{\text{past}}{\to} u_i)^{\tau} | i - \mathcal{P} < j < i\} \\ \{(u_i \stackrel{\text{future}}{\leftarrow} u_j)^{\tau} | i < j < i + \mathcal{F}\} \end{cases}$$
 (6)

where $\tau \in \{a, v, l\}$; $i, j \in \overline{1, N}$; $\overset{\text{future}}{\leftarrow}$ and $\overset{\text{past}}{\rightarrow}$ indicate the past and future relation respectively.

3.2.2 Graph Learning

With the objective of leveraging the nuances and variations of heterogeneous interactions between utterances and modalities in the multimodal graph, we seek to employ Relational Graph Convolutional Networks (RGCN) (Schlichtkrull et al., 2018). For each relation type $r \in \mathcal{R}$, node representation is inferred via a mapping function $f(\mathbf{H}, \mathbf{W}_r)$, where \mathbf{W}_r is the weighted matrix. Aggregating all 15 edge types, the final node representation could be computed by $\sum_r^{\mathcal{R}} f(\mathbf{H}, \mathbf{W}_r)$.

To be more specific, the representation for the *i*-th utterance is inferred as follows:

$$g_i^{\tau} = \sum_{r \in \mathcal{R}} \sum_{j \in \mathcal{N}_r(i)} \frac{1}{|\mathcal{N}_r(i)|} \mathbf{W}_r \cdot x_i^{\tau} + \mathbf{W}_0 \cdot x_i^{\tau} \quad (7)$$

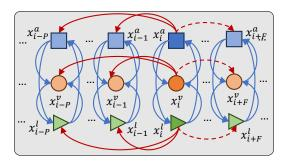


Figure 3: An example construction of a graph illustrating the relationship among utterance nodes representing audio (square), visual (circle), and text (triangle) modalities with window size $[\mathcal{P}, \mathcal{F}] = [2, 1]$ for query utterance i-th. The solid blue, solid red, and dashed red arrows indicate cross-modal-, past temporal- and future temporal connections respectively.

where $\mathcal{N}_r(i)$ is the set of the node i's neighbors with the relation $r \in \mathcal{R}$, $\mathbf{W}_0, \mathbf{W}_r \in \mathbb{R}^{d_{h1} \times d_{\tau}}$ are learnable parameters (h1 is the dimension of the hidden layer used by R-GCN), and $x_i^{\tau} \in \mathbb{R}^{d_{\tau} \times 1}$ denotes the feature vector of node u_i^{τ} ; $\tau \in \{a, v, l\}$.

To extract rich representations from node features, we utilize a Graph Transformer model (Yun et al., 2019), where each layer comprises a self-attention mechanism followed by feed-forward neural networks. The self-attention mechanism allows vertices to exploit information from neighborhoods as well as capturing local and global patterns in the graph. Given g_i^{τ} is the representation of i^{th} utterance with modality $\tau \in \{a, v, l\}$ obtained from RGCNs, its representation is transformed into:

$$o_i^{\tau} = ||_{c=1}^{C} [\mathbf{W}_1 g_i^{\tau} + \sum_{j \in \mathcal{N}(i)} \alpha_{i,j}^{\tau} \mathbf{W}_2 g_j^{\tau}] \quad (8)$$

where $\mathbf{W}_1, \mathbf{W}_2 \in \mathbb{R}^{d_{h_2} \times d_{h_1}}$ are learned parameters (h2 is the dimension of the hidden layer used by Graph Transformer); $\mathcal{N}(i)$ is the set of nodes that has connections to node i; || is the concatenation for C head attention; and the attention coefficient of node j, i.e., $\alpha_{i,j}^{\tau}$, is calculated by the softmax activation function:

$$\alpha_{i,j}^{\tau} = softmax(\frac{(\mathbf{W}_3 g_i^{\tau})^{\top} (\mathbf{W}_4 g_i^{\tau})}{\sqrt{d}})$$
 (9)

 $\mathbf{W}_3, \mathbf{W}_4 \in \mathbb{R}^{d_{lpha} \times d_{h_1}}$ are learned parameters.

After the aggregation throughout the whole graph, we obtain new representation vectors:

$$\mathbf{G}^{\tau} = \{ o_1^{\tau}, o_2^{\tau}, \dots, o_N^{\tau} \} \tag{10}$$

where $\tau \in \{a,v,l\}$ indicates the corresponding audio, visual, or textual modality.

3.3 Pairwise Cross-modal Feature Interaction

The cross-modal heterogeneities often elevate the difficulty of analyzing human language. Exploiting cross-modality interactions may help to reveal the "unaligned" nature and long-term dependencies across modalities. Inspired by the idea (Tsai et al., 2019), we design the *Pairwise Cross-modal Feature Interaction (P-CM)* method into our proposed framework for conversation understanding. A more detailed illustration of the *P-CM* module is presented in Appendix A.1.2

Given two modalities, e.g., audio a and textual l, let us denote $\mathbf{X}^a \in \mathbb{R}^{N \times d_a}$, $\mathbf{X}^l \in \mathbb{R}^{N \times d_l}$ as the respective modality-sensitive representations of the whole conversation using unimodal encoders. Based on the transformer architecture (Vaswani et al., 2017), we define the Queries as $Q^a = \mathbf{X}^a W_{Q^a}$, Keys as $K^l = \mathbf{X}^l W_{K^l}$, and Values as $V^l = \mathbf{X}^l W_{V^l}$. The enriched representation of \mathbf{X}^a once performing cross-modal attention on the modality a by the modality l, referred to as $\mathbf{CM}^{l \to a} \in \mathbb{R}^{N \times d_V}$, is computed as:

$$\mathbf{C}\mathbf{M}^{l \to a} = \sigma \left(\frac{\mathbf{X}^{a} \mathbf{W}_{Q^{a}} (\mathbf{W}_{K^{l}})^{\top} (\mathbf{X}^{l})^{\top}}{\sqrt{d_{k}}} \right) \mathbf{X}_{l} \mathbf{W}_{V^{l}}$$
(11)

where σ is the *softmax* function; $\mathbf{W}_{Q^a} \in \mathbb{R}^{d_a \times d_K}$, $\mathbf{W}_{K^l} \in \mathbb{R}^{d_l \times d_K}$, and $\mathbf{W}_{V^l} \in \mathbb{R}^{d_l \times d_V}$ are learned parameters. The value of d_Q , d_K , d_V is the dimension of queues, keys and values respectively. $\sqrt{d_k}$ is a scaling factor and $d_{(.)}$ is the feature dimension.

To model the cross-modal interactions on unaligned multimodal sequences, e.g., audio, visual, and lexical, we utilize D cross-modal transformer layers. Suppose that $\mathbf{Z}^a_{[i]}$ is the modality-sensitive global-context representation of the whole conversation for the modality l at the i-th layer; $\mathbf{Z}^a_{[0]} = \mathbf{X}^a$. The enriched representation of $\mathbf{Z}^{[i]}_l$ denoted as $\mathbf{Z}^{[i]}_{l \to a}$ by applying cross-modal attention of the modality l on the modality a is computed as the following procedure:

$$\mathbf{Z}_{[0]}^{l \to a} = \mathbf{Z}_{[0]}^{a}$$

$$\mathbf{\overline{Z}}_{[i]}^{l \to a} = \mathbf{C}\mathbf{M}_{[i]}^{l \to a}(LN(\mathbf{Z}_{[i-1]}^{l \to a}), LN(\mathbf{Z}_{0}^{l \to a}))$$

$$+ LN(\mathbf{Z}_{[i-1]}^{l \to a})$$

$$\mathbf{Z}_{[i]}^{l \to a} = (LN(\mathbf{\overline{Z}}_{[i]}^{l \to a}))^{FFN} + LN(\mathbf{\overline{Z}}_{[i]}^{l \to a}) \quad (12)$$

where $\overline{\mathbf{Z}}$ is the intermediate representation; *LN* is a layer normalization (Ba et al., 2016), which helps

Dataset	D:	ialogues	S	Utterances				
Dataset	train valid test		train	valid	test			
IEMOCAP (6-way)	108	12	31	5,146	664	1,623		
IEMOCAP (4-way)	108	12	31	3,200	400	943		
MOSEI	2,249	300	646	16,327	1,871	4,662		

Table 1: Statistics for IEMOCAP, MOSEI datasets

to stabilize the learning process and enhance the convergence of the model. $LN(\overline{\mathbf{Z}}_{[i]}^{a \to v}))^{FFN}$ expresses the transformation by the position-wise feed-forward block as:

$$LN(\overline{\mathbf{Z}}_{[i]}^{l \to a}))^{FFN} = \max(0, LN(\overline{\mathbf{Z}}_{[i]}^{l \to a}))\Omega_1 + \mathbf{b}_1)\Omega_2 + \mathbf{b}_2$$
 (13)

where Ω_1 and Ω_2 are linear projection matrices; \mathbf{b}_1 and \mathbf{b}_2 are biases.

Likewise, we can easily compute the cross-modal representation $\mathbf{Z}_{a\to l}^{[i]}$, indicating that information from the modality a is transferred to the modality l. Finally, we concatenate all representations at the last layer, i.e., the D-th layer, to get the final cross-modal global-context representation $\mathbf{Z}_{a\to l}^{[D]}$. For other modality pairs, $\mathbf{Z}_{v\to l}^{[D]}$ and $\mathbf{Z}_{v\to a}^{[D]}$ could be obtained by the similar process.

3.4 Multimodal Emotion Classification

The local- and global context representation resulted in by the RT-GCN and P-CM modules are fused together to create the final representation of the conversation:

$$\mathbf{H} = Fusion([\mathbf{G}, \mathbf{Z}])$$

$$= [\{o_1^{\tau}, o_2^{\tau}, \dots, o_N^{\tau}\}, \{\mathbf{Z}_{a \rightleftharpoons v}^{[D]}, \mathbf{Z}_{v \rightleftharpoons l}^{[D]}, \mathbf{Z}_{l \rightleftharpoons a}^{[D]}\}]$$

$$(14)$$

where $\tau \in \{a, v, l\}$; Fusion represents the concatenation method. **H** is then fed to a fully connected layer to predict the emotion label y^i for the utterance u_i :

$$v_i = ReLU(\mathbf{\Phi}_0 h_i + b_0) \tag{15}$$

$$p_i = \operatorname{softmax}(\mathbf{\Phi}_1 v_i + b_1) \tag{16}$$

$$\hat{y}^i = \operatorname{argmax}(p_i) \tag{17}$$

where Φ_0 , Φ_1 are learned parameters.

4 Experiments

This section investigate the efficacy of CORECT for the ERC task through extensive experiments in comparing with state-of-the-art (SOTA) baselines.

Methods	IEMOCAP (6-way)									
Wethous	Нарру	Sad	Neutral	Angry	Excited	Frustrated	Acc. (%)	w-F1 (%)		
bc-LSTM (Poria et al., 2017)	32.63	70.34	51.14	63.44	67.91	61.06	59.58	59.10		
CMN (Hazarika et al., 2018b)	30.38	62.41	52.39	59.83	60.25	60.69	56.56	56.13		
ICON (Hazarika et al., 2018a)	29.91	64.57	57.38	63.04	63.42	60.81	59.09	58.54		
DialogueRNN (Majumder et al., 2019)	33.18	78.80	59.21	65.28	71.86	58.91	63.40	62.75		
DialogueGCN (Ghosal et al., 2019)	47.10	80.88	58.71	66.08	70.97	61.21	65.54	65.04		
MMGCN (Wei et al., 2019)	45.45	77.53	61.99	66.70	72.04	64.12	65.56	65.71		
DialogueCRN (Hu et al., 2021)	51.59	74.54	62.38	67.25	73.96	59.97	65.31	65.34		
COGMEN (Joshi et al., 2022)	55.76	80.17	63.21	61.69	74.91	63.90	<u>67.04</u>	<u>67.27</u>		
CORECT (Ours)	59.30	80.53	66.94	69.59	72.69	68.50	69.93 († 2.89)	70.02 († 2.75)		

Table 2: The results on IEMOCAP (6-way) multimodal (A+V+T) setting. The results in **bold** indicate the highest performance, while the <u>underlined</u> results represent the second highest performance. The \uparrow illustrates the improvement compared to the previous state-of-the-art model.

4.1 Experimental Setup

Dataset. We investigate two public real-life datasets for the multimodal ERC task including IEMOCAP (Busso et al., 2008) and CMU-MOSEI (Bagher Zadeh et al., 2018). The dataset statistics are given in Table 1.

IEMOCAP contains 12 hours of videos of twoway conversations from 10 speakers. Each dialogue is divided into utterances. There are in total 7433 utterances and 151 dialogues. The 6-way dataset contains six emotion labels, i.e., *happy, sad, neutral, angry, excited,* and *frustrated,* assigned to the utterances. As a simplified version, ambiguous pairs such as *(happy, exited)* and *(sad, frustrated)* are merged to form the 4-way dataset.

CMU-MOSEI provides annotations for 7 sentiments ranging from highly negative (-3) to highly positive (+3), and 6 emotion labels including *happiness*, *sadness*, *disgust*, *fear*, *surprise*, and *anger*.

Evaluation Metrics. We use weighted F1-score (w-F1) and Accuracy (Acc.) as evaluation metrics. The w-F1 is computed $\sum_{k=1}^{K} freq_k \times F1_k$, where $freq_k$ is the relative frequency of class k. The accuracy is defined as the percentage of correct predictions in the test set.

Baseline Models. CORECT is compared against SOTA baselines specific to each dataset. For IEMO-CAP, we consider two model groups namely: i) *RNN-based models* include bc-LSTM (Poria et al., 2017), CMN (Hazarika et al., 2018b), ICON (Hazarika et al., 2018a), DialogueRNN (Majumder et al., 2019); ii) *Graph-based methods* are DialogueGCN (Ghosal et al., 2019), MMGCN (Wei et al., 2019), DialougueCRN (Hu et al., 2021), CHFusion (Majumder et al., 2018), and COGMEN (Joshi et al., 2022). For CMU-MOSEI, we inves-

Modality Settings	IEMOCAP (4-way)				
Wodanty Settings	Acc. (%)	w-F1 (%)			
bc-LSTM (Poria et al., 2017)	75.20	75.13			
CHFusion (Majumder et al., 2018)	76.59	76.80			
COGMEN (Joshi et al., 2022)	82.29	82.15			
CORECT (Ours)	84.73 († 2.44)	84.64 († 2.49)			

Table 3: The results on the IEMOCAP (4-way) dataset in the multimodal (A+V+T) setting. The ↑ indicates the improvement compared to the previous SOTA model.

tigate multimodal models including Multilogue-Net (Shenoy and Sardana, 2020), TBJE (Delbrouck et al., 2020), and COGMEN (Joshi et al., 2022).

Implementation Details. Due to the space limit, the implementation details for feature extraction and interaction are described in Appendix A.1.

4.2 Comparison With Baselines

We further qualitatively analyze CORECT and the baselines on the IEMOCAP (4-way), IEMOCAP (6-way) and MOSEI datasets.

IEMOCAP: In the case of IEMOCAP (6-way) dataset (Table 2), CORECT performs better than the previous baselines in terms of F1 score for individual labels, excepts the *Sad* and the *Excited* labels. The reason could be the ambiguity between similar emotions, such as *Happy & Excited*, as well as *Sad & Frustrated* (see more details in Figure 6 in Appendix A.2). Nevertheless, the accuracy and weighted F1 score of CORECT are 2.89% and 2.75% higher than all baseline models on average. Likewise, we observe the similar phenomena on the IEMOCAP (4-way) dataset with a 2.49% improvement over the previous state-of-the-art models as Table 3. These results affirm the efficiency of CORECT for the multimodal ERC task.

	Sentimen	Classification	Emotion Classification (Binary, 1 vs. all)						
Methods	Accı	ıracy (%)	weighted F1-score (%)						
	2 Class 7 Class		Happiness	Sadness	Angry	Fear	Disgust	Surprise	
Multilouge-Net (Shenoy and Sardana, 2020)	82.88	44.83	67.84	65.34	67.03	87.79	74.91	86.05	
TBJE (Delbrouck et al., 2020)	82.40	43.91	65.91	70.78	70.86	87.79	82.57	86.04	
COGMEN (Joshi et al., 2022)	82.95	45.22	70.88	70.91	74.20	87.79	81.83	86.05	
CORECT (Ours)	83.66	46.31	71.35	72.86	76.77	87.90	84.26	86.48	

Table 4: Results on CMU-MOSEI dataset compared with previous works. The **bolded** results indicate the best performance, while the underlined results represent the second best performance.

Sub-	IEN	MOCAP	IEMOCAP			
Modules	(6	ó-way)	(4-way)			
Modules	Acc. (%)	w-F1 (%)	Acc. (%)	w-F1 (%)		
-w/o RT-GCN	66.61	66.55 (\ 3.47)	80.69	80.54 (\ 4.10)		
-w/o P-CM	66.54	66.64 (\ 3.38)	82.18	82.16 (\ 2.48)		
-w/o \mathcal{R}_{multi}	66.54	66.82 (\ 3.20)	82.61	82.53 (\ 2.11)		
-w/o \mathcal{R}_{temp}	<u>67.04</u>	<u>67.34</u> (↓ 2.68)	82.08	82.07 (\psi 2.57)		
CORECT	69.93	70.02	84.73	84.64		

Table 5: The performance of CORECT in different strategies under the fully multimodal (A+V+T) setting. **Bolded** results represent the best performance, while <u>underlined</u> results depict the second best. The \downarrow represents the decrease in performance when a specific module is ablated compared to our CORECT model.

CMU-MOSEI: Table 4 presents a comparison of the CORECT model on the CMU-MOSEI dataset with current SOTA models in two settings: Sentiment Classification (2-class and 7-class) and Emotion Classification. Apparently, CORECT consistently outperforms other models with sustainable improvements. One notable observation is the italicized results for the Fear and Surprise labels, where all the baselines have the same performance of 87.79 and 86.05 respectively. During the experimental process, when reproducing these baseline's results, we found that the binary classifiers were unable to distinguish any samples for the Fear and Surprise labels. However, with the help of technical components, i.e., RT-GCN and P-CM, our model shows significant improvement even in the presence of severe label imbalance in the dataset. Due to space limitations in the paper, we provide additional experiments on the CMU-MOSEI dataset for all possible combinations of modalities in Table 7 (Appendix A.2).

4.3 Ablation study

Effect of Main Components. The impact of main components in our CORECT model is presented via Table 5. The model performance on the 6-way IEMOCAP dataset is remarkably degraded when the *RT-GCN* or *P-CM* module is not adopted with the decrease by 3.47% and 3.38% respectively. Similar phenomena is observed on

the 4-way IEMOCAP dataset. Therefore, we can deduce that the effect of *RT-GCN* in the CORECT model is more significant than that of *P-CM*.

For different relation types, ablating either \mathcal{R}_{multi} or \mathcal{R}_{temp} results in a significant decrease in the performance. However, the number of labels may affect on the multimodal graph construction, thus it is no easy to distinguish the importance of \mathcal{R}_{multi} and \mathcal{R}_{temp} for the multimodal ERC task.

Table 8 (Appendix A.2) presents the ablation results for uni- and bi-modal combinations. In the unimodal settings, specifically for each individual modality (A, V, T), it's important to highlight that both P-CM module and multimodal relations \mathcal{R}_{multi} are non-existent. However, in bi-modal combinations, the advantage of leveraging cross-modality information between audio and text (A+T) stands out, with a significant performance boost of over 2.75% compared to text and visual (T+V) modalities and a substantial 14.54% compared to visual and audio (V+A) modalities.

Additionally, our experiments have shown a slight drop in overall model performance (e.g., 68.32% in IEMOCAP 6-way, drop of 1.70%) when excluding Speaker Embedding \mathcal{S}_{emb} from CORECT.

Effect of the Past and Future Utterance Nodes.

We conduct an analysis to investigate the influence of past nodes (\mathcal{P}) and future nodes (\mathcal{F}) on the model's performance. Unlike previous studies

Modality	IEMO	OCAP	IEMOCAP			
Settings	(6-v	vay)	(4-way)			
Settings	Acc. (%)	w-F1 (%)	Acc. (%)	w-F1 (%)		
A	52.31	51.49	67.02	65.48		
T	67.22	67.26	82.82	82.65		
V	38.63	37.67	49.73	47.97		
A+T	68.27	68.36	83.14	83.13		
T+V	65.50	65.61	81.76	81.75		
V+A	54.16	53.82	69.03	68.21		
CORECT (A+T+V)	69.93	70.02	84.73	84.64		

Table 6: The performance of CORECT under various modality settings.

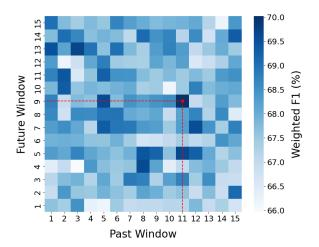


Figure 4: The effects of \mathcal{P} and \mathcal{F} nodes in the past and future of CORECT model on the IEMOCAP (6-way) The red-dash line implies our best setting for \mathcal{P} and \mathcal{F} .

(Joshi et al., 2022; Li et al., 2023) that treated \mathcal{P} and \mathcal{F} pairs equally, we explore various combinations of \mathcal{P} and \mathcal{F} settings to determine their effects. Figure 4 indicates that the number of past or future nodes can have different impacts on the performance. From the empirical analysis, the setting $[\mathcal{P},\mathcal{F}]$ of [11,9] results in the best performance. This finding shows that the contextual information from the past has a stronger influence on the multimodal ERC task compared to the future context.

Effect of Modality. Table 6 presents the performance of the CORECT model in different modality combinations on both the IEMOCAP and CMU-MOSEI datasets.

For IEMOCAP (Table 2 and Table 3), the textual modality performs the best among the unimodal settings, while the visual modality yields the lowest results. This can be attributed to the presence of noise caused by factors, e.g., camera position, environmental conditions. In the bi-modal settings, combining the textual and acoustic modalities achieves the best performance, while combin-

ing the visual and acoustic modalities produces the worst result. A similar trend is observed in the CMU-MOSEI dataset (Table 4), where fusing all modalities together leads to a better result compared to using individual or paired modalities.

5 Conclusion

In this work, we propose CORECT, an novel network architecture for multimodal ERC. It consists of two main components including RT-GCN and P-CM. The former helps to learn local-context representations by leveraging modality-level topological relations while the latter supports to infer cross-modal global-context representations from the entire dialogue. Extensive experiments on two popular benchmark datasets, i.e., IEMOCAP and CMU-MOSEI, demonstrate the effectiveness of CORECT, which achieves the new state-of-theart record for multimodal conversational emotion recognition. Furthermore, we also provide ablation studies to investigate the contribution of various components in CORECT. Interestingly, by analyzing the temporal aspect of conversations, we have validated that capturing the long-term dependencies, e.g., past relation, improves the performance of the multimodal emotion recognition in conversations task.

Limitations

Hyper-parameter tuning is a vital part of optimizing machine learning models. Not an exception, the learning of CORECT is affected by hyperparameters such as the number of attention head in P-CM module, the size of Future and Past Window. Due to time constraints and limited computational resources, it was not possible to tune or exploring all possible combinations of these hyperparameters, which might lead to local-minima convergences. In future, one solution for this limitation is to employ automated hyper-parameter optimization algorithms, to systematically explore the hyperparameter space and improve the robustness of the model. As another solution, we may upgrade CORECT with learning mechanisms to automatically leverage important information, e.g., attention mechanism on future and past utterances.

Acknowledgements

Cam-Van Thi Nguyen was funded by the Master, PhD Scholarship Programme of Vingroup Innovation Foundation (VINIF), code VINIF.2022.TS143.

References

- Jimmy Lei Ba, Jamie Ryan Kiros, and Geoffrey E Hinton. 2016. Layer normalization. *arXiv preprint arXiv:1607.06450*.
- AmirAli Bagher Zadeh, Paul Pu Liang, Soujanya Poria, Erik Cambria, and Louis-Philippe Morency. 2018. Multimodal language analysis in the wild: CMU-MOSEI dataset and interpretable dynamic fusion graph. In *Proceedings of the 56th Annual Meeting of the Association for Computational Linguistics (Volume 1: Long Papers)*, pages 2236–2246, Melbourne, Australia. Association for Computational Linguistics.
- Tadas Baltrušaitis, Chaitanya Ahuja, and Louis-Philippe Morency. 2018. Multimodal machine learning: A survey and taxonomy. *IEEE transactions on pattern* analysis and machine intelligence, 41(2):423–443.
- Tadas Baltrusaitis, Amir Zadeh, Yao Chong Lim, and Louis-Philippe Morency. 2018. Openface 2.0: Facial behavior analysis toolkit. In 2018 13th IEEE international conference on automatic face & gesture recognition (FG 2018), pages 59–66. IEEE.
- Carlos Busso, Murtaza Bulut, Chi-Chun Lee, Abe Kazemzadeh, Emily Mower, Samuel Kim, Jeannette N Chang, Sungbok Lee, and Shrikanth S Narayanan. 2008. Iemocap: Interactive emotional dyadic motion capture database. *Language resources and evaluation*, 42(4):335–359.
- Feiyu Chen, Jie Shao, Shuyuan Zhu, and Heng Tao Shen. 2023. Multivariate, multi-frequency and multi-modal: Rethinking graph neural networks for emotion recognition in conversation. In *Proceedings of the IEEE/CVF Conference on Computer Vision and Pattern Recognition*, pages 10761–10770.
- Jean-Benoit Delbrouck, Noé Tits, Mathilde Brousmiche, and Stéphane Dupont. 2020. A transformer-based joint-encoding for emotion recognition and sentiment analysis. In *Second Grand-Challenge and Workshop on Multimodal Language (Challenge-HML)*, pages 1–7, Seattle, USA. Association for Computational Linguistics.
- Florian Eyben, Martin Wöllmer, and Björn Schuller. 2010. Opensmile: the munich versatile and fast opensource audio feature extractor. In *Proceedings of the 18th ACM international conference on Multimedia*, pages 1459–1462.
- Deepanway Ghosal, Navonil Majumder, Alexander Gelbukh, Rada Mihalcea, and Soujanya Poria. 2020. COSMIC: COmmonSense knowledge for eMotion identification in conversations. In *Findings of the Association for Computational Linguistics: EMNLP* 2020, pages 2470–2481, Online. Association for Computational Linguistics.
- Deepanway Ghosal, Navonil Majumder, Soujanya Poria, Niyati Chhaya, and Alexander Gelbukh. 2019. DialogueGCN: A graph convolutional neural network

- for emotion recognition in conversation. In *Proceedings of the 2019 Conference on Empirical Methods in Natural Language Processing and the 9th International Joint Conference on Natural Language Processing (EMNLP-IJCNLP)*, pages 154–164, Hong Kong, China. Association for Computational Linguistics.
- Marco Gori, Gabriele Monfardini, and Franco Scarselli. 2005. A new model for learning in graph domains. In *Proceedings. 2005 IEEE International Joint Conference on Neural Networks*, 2005., volume 2, pages 729–734. IEEE.
- Devamanyu Hazarika, Soujanya Poria, Rada Mihalcea, Erik Cambria, and Roger Zimmermann. 2018a. ICON: Interactive conversational memory network for multimodal emotion detection. In *Proceedings of the 2018 Conference on Empirical Methods in Natural Language Processing*, pages 2594–2604, Brussels, Belgium. Association for Computational Linguistics.
- Devamanyu Hazarika, Soujanya Poria, Amir Zadeh, Erik Cambria, Louis-Philippe Morency, and Roger Zimmermann. 2018b. Conversational memory network for emotion recognition in dyadic dialogue videos. In *Proceedings of the 2018 Conference of the North American Chapter of the Association for Computational Linguistics: Human Language Technologies, Volume 1 (Long Papers)*, pages 2122–2132, New Orleans, Louisiana. Association for Computational Linguistics.
- Dou Hu, Lingwei Wei, and Xiaoyong Huai. 2021. DialogueCRN: Contextual reasoning networks for emotion recognition in conversations. In *Proceedings* of the 59th Annual Meeting of the Association for Computational Linguistics and the 11th International Joint Conference on Natural Language Processing (Volume 1: Long Papers), pages 7042–7052, Online. Association for Computational Linguistics.
- Abhinav Joshi, Ashwani Bhat, Ayush Jain, Atin Singh, and Ashutosh Modi. 2022. COGMEN: COntextualized GNN based multimodal emotion recognition. In Proceedings of the 2022 Conference of the North American Chapter of the Association for Computational Linguistics: Human Language Technologies, pages 4148–4164, Seattle, United States. Association for Computational Linguistics.
- Thomas N. Kipf and Max Welling. 2017. Semisupervised classification with graph convolutional networks. In *International Conference on Learning Representations (ICLR)*.
- Jiang Li, Xiaoping Wang, Guoqing Lv, and Zhigang Zeng. 2023. Graphmft: A graph network based multimodal fusion technique for emotion recognition in conversation. *Neurocomputing*, page 126427.
- Zheng Lian, Bin Liu, and Jianhua Tao. 2022. Smin: Semi-supervised multi-modal interaction network for conversational emotion recognition. *IEEE Transactions on Affective Computing*.

- Zheng Lian, Jianhua Tao, Bin Liu, Jian Huang, Zhanlei Yang, and Rongjun Li. 2020. Conversational emotion recognition using self-attention mechanisms and graph neural networks. In *INTERSPEECH*, pages 2347–2351.
- Navonil Majumder, Devamanyu Hazarika, Alexander Gelbukh, Erik Cambria, and Soujanya Poria. 2018. Multimodal sentiment analysis using hierarchical fusion with context modeling. *Knowledge-based systems*, 161:124–133.
- Navonil Majumder, Soujanya Poria, Devamanyu Hazarika, Rada Mihalcea, Alexander Gelbukh, and Erik Cambria. 2019. Dialoguernn: An attentive rnn for emotion detection in conversations. In *Proceedings of the AAAI conference on artificial intelligence*, volume 33, pages 6818–6825.
- Brian McFee, Colin Raffel, Dawen Liang, Daniel P Ellis, Matt McVicar, Eric Battenberg, and Oriol Nieto. 2015. librosa: Audio and music signal analysis in python. In *Proceedings of the 14th python in science conference*, volume 8, pages 18–25.
- Andrei Nicolicioiu, Iulia Duta, and Marius Leordeanu. 2019. Recurrent space-time graph neural networks. *Advances in neural information processing systems*, 32
- Soujanya Poria, Erik Cambria, Devamanyu Hazarika, Navonil Majumder, Amir Zadeh, and Louis-Philippe Morency. 2017. Context-dependent sentiment analysis in user-generated videos. In *Proceedings of the 55th Annual Meeting of the Association for Computational Linguistics (Volume 1: Long Papers)*, pages 873–883, Vancouver, Canada. Association for Computational Linguistics.
- Soujanya Poria, Navonil Majumder, Rada Mihalcea, and Eduard Hovy. 2019. Emotion recognition in conversation: Research challenges, datasets, and recent advances. *IEEE Access*, 7:100943–100953.
- Nils Reimers and Iryna Gurevych. 2019. Sentence-BERT: Sentence embeddings using Siamese BERT-networks. In *Proceedings of the 2019 Conference on Empirical Methods in Natural Language Processing and the 9th International Joint Conference on Natural Language Processing (EMNLP-IJCNLP)*, pages 3982–3992, Hong Kong, China. Association for Computational Linguistics.
- Franco Scarselli, Marco Gori, Ah Chung Tsoi, Markus Hagenbuchner, and Gabriele Monfardini. 2008. The graph neural network model. *IEEE transactions on neural networks*, 20(1):61–80.
- Michael Schlichtkrull, Thomas N Kipf, Peter Bloem, Rianne Van Den Berg, Ivan Titov, and Max Welling. 2018. Modeling relational data with graph convolutional networks. In *The Semantic Web: 15th International Conference, ESWC 2018, Heraklion, Crete, Greece, June 3–7, 2018, Proceedings 15*, pages 593– 607. Springer.

- Garima Sharma and Abhinav Dhall. 2021. A survey on automatic multimodal emotion recognition in the wild. *Advances in data science: Methodologies and applications*, pages 35–64.
- Weizhou Shen, Junqing Chen, Xiaojun Quan, and Zhixian Xie. 2021a. Dialogxl: All-in-one xlnet for multiparty conversation emotion recognition. In *Proceedings of the AAAI Conference on Artificial Intelligence*, volume 35, pages 13789–13797.
- Weizhou Shen, Siyue Wu, Yunyi Yang, and Xiaojun Quan. 2021b. Directed acyclic graph network for conversational emotion recognition. In *Proceedings* of the 59th Annual Meeting of the Association for Computational Linguistics and the 11th International Joint Conference on Natural Language Processing (Volume 1: Long Papers), pages 1551–1560, Online. Association for Computational Linguistics.
- Aman Shenoy and Ashish Sardana. 2020. Multiloguenet: A context-aware RNN for multi-modal emotion detection and sentiment analysis in conversation. In Second Grand-Challenge and Workshop on Multi-modal Language (Challenge-HML), pages 19–28, Seattle, USA. Association for Computational Linguistics.
- Tao Shi and Shao-Lun Huang. 2023. MultiEMO: An attention-based correlation-aware multimodal fusion framework for emotion recognition in conversations. In *Proceedings of the 61st Annual Meeting of the Association for Computational Linguistics (Volume 1: Long Papers)*, pages 14752–14766, Toronto, Canada. Association for Computational Linguistics.
- Yao-Hung Hubert Tsai, Shaojie Bai, Paul Pu Liang, J. Zico Kolter, Louis-Philippe Morency, and Ruslan Salakhutdinov. 2019. Multimodal transformer for unaligned multimodal language sequences. In *Proceedings of the 57th Annual Meeting of the Association for Computational Linguistics*, pages 6558–6569, Florence, Italy. Association for Computational Linguistics.
- Ashish Vaswani, Noam Shazeer, Niki Parmar, Jakob Uszkoreit, Llion Jones, Aidan N Gomez, Łukasz Kaiser, and Illia Polosukhin. 2017. Attention is all you need. *Advances in neural information processing systems*, 30.
- Petar Velickovic, Guillem Cucurull, Arantxa Casanova, Adriana Romero, Pietro Liò, and Yoshua Bengio. 2018. Graph attention networks. In 6th International Conference on Learning Representations, ICLR 2018, Vancouver, BC, Canada, April 30 - May 3, 2018, Conference Track Proceedings. OpenReview.net.
- Yan Wang, Wei Song, Wei Tao, Antonio Liotta, Dawei Yang, Xinlei Li, Shuyong Gao, Yixuan Sun, Weifeng Ge, Wei Zhang, et al. 2022. A systematic review on affective computing: Emotion models, databases, and recent advances. *Information Fusion*.

- Yinwei Wei, Xiang Wang, Liqiang Nie, Xiangnan He, Richang Hong, and Tat-Seng Chua. 2019. Mmgcn: Multi-modal graph convolution network for personalized recommendation of micro-video. In *Proceedings of the 27th ACM international conference on multimedia*, pages 1437–1445.
- Jianing Yang, Yongxin Wang, Ruitao Yi, Yuying Zhu, Azaan Rehman, Amir Zadeh, Soujanya Poria, and Louis-Philippe Morency. 2021. MTAG: Modaltemporal attention graph for unaligned human multimodal language sequences. In *Proceedings of the 2021 Conference of the North American Chapter of the Association for Computational Linguistics: Human Language Technologies*, pages 1009–1021, Online. Association for Computational Linguistics.
- Seongjun Yun, Minbyul Jeong, Raehyun Kim, Jaewoo Kang, and Hyunwoo J. Kim. 2019. Graph transformer networks. *CoRR*, abs/1911.06455.
- Amir Zadeh, Paul Pu Liang, Navonil Mazumder, Soujanya Poria, Erik Cambria, and Louis-Philippe Morency. 2018. Memory fusion network for multiview sequential learning. In *Proceedings of the AAAI conference on artificial intelligence*, volume 32.
- Dong Zhang, Liangqing Wu, Changlong Sun, Shoushan Li, Qiaoming Zhu, and Guodong Zhou. 2019. Modeling both context-and speaker-sensitive dependence for emotion detection in multi-speaker conversations. In *IJCAI*, pages 5415–5421.

A Appendix

A.1 Implementation Details

A.1.1 Multimodal Raw Feature Extraction

The multimodal feature extraction process involves extracting features from the acoustic, lexical, and visual modalities for each utterance.

For IEMOCAP, the audio features, with a size of 100, are obtained using the OpenSmile Toolkit (Eyben et al., 2010); visual features, with a size of 512, are extracted using OpenFace (Baltrusaitis et al., 2018); textual features, with a size of 768, are derived using sBERT (Reimers and Gurevych, 2019).

For MOSEI, the audio features are extracted using librosa (McFee et al., 2015) with 80 filter banks, resulting in a feature vector size of 80. The visual features, with a size of 35, are obtained from (Bagher Zadeh et al., 2018). The textual features, with a size of 768, are obtained using sBERT (Reimers and Gurevych, 2019).

A.1.2 Pairwise Cross-modal Feature Interaction

Figure 5 illustrates details of Pairwise Cross-modal Feature Interaction (P-CM).

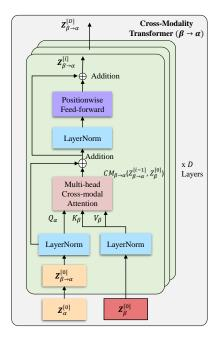


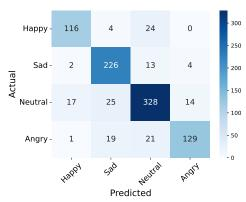
Figure 5: Illustration of the P-CM module between modality β and α .

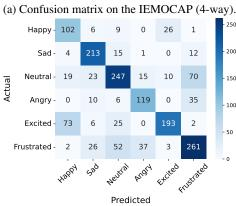
A.2 Additional Experiment Result

Table 8 showcases the results on the IEMOCAP dataset (both 6-way and 4-way) for all the modality

combinations of the CORECT model, while Table 7 presents an ablation study conducted on the CMU-MOSEI dataset, considering various modality combination settings.

Figure 6 shows the confusion matrix for prediction on IEMOCAP (4-way) and IEMOCAP (6-way), respectively.





(b) Confusion matrix on the IEMOCAP (6-way).

Figure 6: Visualization the confusion matrices of CORECT under multimodal (A+V+T) setting. Most of False predictions observed on IEMOCAP (6-way) came from the ambiguity between pair of labels: *Happy* and *Excited*, *Neural* and *Frustrate*.

A.3 Reproducibility

CORECT is implemented using Pytorch 1 , and run experiments on Google Colab Pro. We choose Adam as the optimizer and set the dropout rate to 0.5. The numbers of multi-head attentions used in Graph Transformer and P-CM are selected as 7 and 2, respectively. For IEMOCAP dataset, the learning rate is 0.0003; Window size $[\mathcal{P}, \mathcal{F}]$ is tested on various settings in the range of [1,15]. For CMU-MOSEI dataset, the learning rate is 0.0006; Window size $[\mathcal{P}, \mathcal{F}]$ is picked between [5,4] due to the property of short dialogue in CMU-MOSEI. Refer-

¹https://pytorch.org/

	Modality	Sentiment Class		Emotion Class							
Datasets	Settings	Accuracy (%)		weighted F1-score (%)							
	Seungs	Accuracy (%) 2 Class 7 Class 1	Happiness	Sadness	Angry	Fear	Disgust	Surprise			
Multilogue-Net	A+T+V	82.88	11 83	67.84	65.34	.34 67.03	87.79	74.91	86.05		
(Shenoy and Sardana, 2020)	ATITY	02.00	44.03	07.84	05.54	07.03	07.79	74.71	00.03		
TBJE	A+T	82.4	43 01	65.91	70.78	70.86	87.79	82.57	86.04		
(Delbrouck et al., 2020)	ATI	02.4	73.71	03.71	70.76	70.00	07.77	02.57	00.04		
COGMEN	A+T+V	82.05	45.22	70.88	70.91	74.20	87.79	81.83	86.05		
(Joshi et al., 2022)	ATITY	02.93	43.22	70.88	70.91	74.20	07.79	01.03	00.03		
	T	84.13	45.80	67.82	72.12	75.55	87.79	84.63	86.05		
CORECT (Ours)	A+T	84.28	44.89	67.49	<u>71.53</u>	75.39	87.79	84.69	86.05		
	A+T+V	83.66	46.31	71.35	72.86	76.77	87.90	84.26	86.48		

Table 7: Ablation study on CMU-MOSEI dataset. The multimodal implementation (A+V+T) consistently outperformed the baseline models in most of the modality combinations. For the 2-class sentiment and the *Disgust* class emotion, our approach reaches a competitive performance.

Dataset		l A	A	7	T		V		A+T		T+V		V+A		V+T
Dataset		Acc	W-F1	Acc	W-F1	Acc	W-F1	Acc	W-F1	Acc	F1	Acc	W-F1	Acc	F1
	w/o RT-GCN	35.12	30.01	64.7	64.34	30.99	26.88	67.10	66.92	65.37	65.50	52.13	51.80	66.61	66.55
IEMOCAP	w/o P-CM	-	-	-	-	-	-	65.87	65.89	65.00	65.07	53.54	52.86	66.54	66.64
(6-way)	w/o \mathcal{R}_{multi}	-	-	-	-	-	-	66.30	66.27	64.76	64.78	53.67	53.48	66.54	66.82
(o-way)	w/o \mathcal{R}_{temp}	41.53	39.49	63.65	63.72	27.66	27.37	67.34	67.33	65.43	65.29	50.65	49.67	67.04	67.34
	CORECT	52.31	51.49	67.22	67.26	38.63	37.67	68.27	68.36	65.50	65.61	54.16	53.82	69.93	70.02
	w/o RT-GCN	55.25	52.18	80.38	80.25	34.04	31.33	81.87	81.18	80.17	80.04	58.96	58.57	80.69	80.54
IEMOCAP	w/o P-CM	-	-	-	-	-	-	80.91	80.94	80.38	80.04	69.25	69.00	82.18	82.16
(4-way)	w/o \mathcal{R}_{multi}	-	-	-	-	-	-	81.76	81.78	80.38	80.47	69.14	68.84	82.61	82.53
(4-way)	w/o \mathcal{R}_{temp}	56.84	54.88	80.70	80.70	41.04	39.75	82.08	81.99	81.34	81.36	57.16	56.62	82.08	82.07
	CORECT	67.02	65.48	82.82	82.85	49.73	47.97	83.14	83.13	81.76	81.75	69.03	68.21	84.73	84.64

Table 8: Ablation study on IEMOCAP dataset. It shows the consistency of our proposal method since any ablation experiments (on both modal settings and modules) results in a reduction of overall performance. On unimodal setting of $\{A, V, T\}$, P-CM module and multimodal relation are not exist. Therefore there are no ablation of P-CM and \mathcal{R}_{multi} on these unimodal setting, denotes by "-".

ring to the training log on the IEMOCAP (6-way) dataset using Google Colab Pro, each mini-batch (size of 10 dialouges) takes approximately 0.4s. The similar ratio is observed on the MOSEI dataset.