Leap-of-Thought: Accelerating Transformers via Dynamic Token Routing

Yeachan Kim¹, Junho Kim¹, Jun-Hyung Park², Mingyu Lee¹, SangKeun Lee^{1,3}

¹Department of Artificial Intelligence, Korea University, Seoul, South Korea

²BK21 FOUR R&E Center for Artificial Intelligence, Korea University, Seoul, South Korea

³Department of Computer Science and Engineering, Korea University, Seoul, South Korea

{yeachan,monocrat,irish07,decon9201,yalphy}@korea.ac.kr

Abstract

Computational inefficiency in transformers has been a long-standing challenge, hindering the deployment in resource-constrained or realtime applications. One promising approach to mitigate this limitation is to progressively remove less significant tokens, given that the sequence length strongly contributes to the inefficiency. However, this approach entails a potential risk of losing crucial information due to the irrevocable nature of token removal. In this paper, we introduce Leap-of-Thought (LoT), a novel token reduction approach that dynamically routes tokens within layers. Unlike previous work that irrevocably discards tokens, LoT enables tokens to 'leap' across layers. This ensures that all tokens remain accessible in subsequent layers while reducing the number of tokens processed within layers. We achieve this by pairing the transformer with dynamic token routers, which learn to selectively process tokens essential for the task. Evaluation results clearly show that LoT achieves substantial improvement on computational efficiency. Specifically, LoT attains up to $25 \times$ faster inference time without a significant loss in accuracy¹.

1 Introduction

The advent of Transformer (Vaswani et al., 2017) has spurred a paradigm shift, most notably in natural language processing (Brown et al., 2020; Chowdhery et al., 2022), but also extending to computer vision (Dosovitskiy et al., 2021; Liu et al., 2021). However, the impressive capabilities of the transformer typically come with non-trivial computational costs, which scale quadratically with the length of the input sequence. This computational burden poses a significant challenge when deploying the transformer-based models in resource-constrained or real-time systems (Sun et al., 2020).

One typical approach to tackle this challenge is to reduce the number of tokens processed within transformer layers (Goyal et al., 2020; Ye et al., 2021; Guan et al., 2022). The rationales behind this approach are two-fold: (i) not all tokens are equally significant to the task (Dai et al., 2020), and (ii) all token representations gradually become similar over layers (Abnar and Zuidema, 2020; Phang et al., 2021). Based on these rationales, previous studies progressively removes the less significant or redundant tokens (Figure 1a), selected either randomly (Hou et al., 2022) or based on the attention scores (Wang et al., 2019). However, the permanent token removal in the previous work could entail a risk of discarding crucial information in pursuit of efficiency, which can potentially degrade performance by hindering the fine-grained understanding of the input. Moreover, since the token reduction space with the permanent removal is proportionally constrained with the number of remaining tokens, it is sub-optimal to explore the diverse reduction strategies that potentially offer a greater efficiency. These limitations suggest that there is still room for further improvement.

In this paper, we propose Leap-of-Thought $(LoT)^2$, a novel token reduction approach that enables the dynamic routing of tokens across layers. In contrast to permanent removal strategies, LoT allows the tokens to 'leap' over each layer, thereby retaining access to all original tokens in the subsequent layers while reducing the number of tokens processed within each layer of the transformer (Figure 1c). We achieve this by coupling the transformer layers with dynamic token routers, which learns to decide whether the given token should be processed at the current layer or leaped forward to the next layer. Moreover, in order to steer the token router towards making informed and efficient decisions, we introduce a gradient-guided training

¹Our code is available at https://github.com/ yeachan-kr/lot

²The name comes from the LoT behavior where each token (corresponding meaning or thought) leaps over layers. LoT is not related to the Chain-of-Thought (Wei et al., 2022), which introduces the concept of continuous prompting.

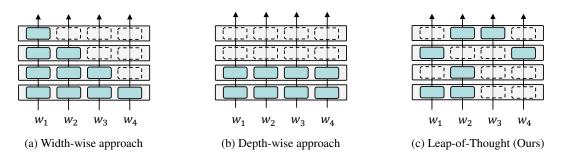


Figure 1: Reduction strategies of width-wise (token reduction), depth-wise (layer reduction) and Leap-of-Thought (ours) to achieve computational efficiency. The tokens with the dashed lines indicate the unused tokens in each layer.

that informs each router of which tokens do significantly contribute. Consequently, the router learns to identify which tokens are crucial for the task and where these tokens should be processed within layers in order to achieve greater efficiency.

LoT offers several advantages compared to the permanent removal. Primarily, LoT has the potential to mitigate the risk of losing crucial information related to the task, given that the decisions for each token are recoverable in subsequent layers. In addition, LoT provides a higher degree of freedom in token reduction, thereby facilitating the exploration of a diverse search space for greater efficiency, which is similarly observed in network compression (Mao et al., 2017; Park et al., 2023).

To substantiate the efficacy of LoT, we perform evaluations across extensive experiments. Comprehensive results demonstrate that the model employing LoT reveals substantial speedup gains without a significant loss in task accuracy. Additionally, through the analysis of LoT, we provide justification for the efficacy of the dynamic token routing mechanism and illustrate how LoT achieves greater efficiency. In summary, the contributions of the paper include the followings:

- We introduce Leap-of-Thought, a novel token reduction approach that enables dynamic token routing within the transformer, which reduces the processed tokens within each layer while preserving crucial information.
- We propose a gradient-guided training to steer the dynamic token router towards making more informed decisions about whether the tokens should be processed or leaped over.
- We demonstrate the efficacy of LoT through extensive experiments and analysis on various benchmarks, establishing LoT as a promising approach for the token reduction.

2 Related Work

In this section, we mainly review the methods that adaptively control the computation in pre-trained language models. Recent approaches can be classified into two categories: width-wise and depthwise approaches. The former focuses on reducing the number of tokens processed by transformers, while the latter aims to decrease the number of computational layers. Figure 1 illustrates the distinct behaviors of these approaches, including LoT.

2.1 Width-wise Reduction on Transformer

Given that the computational costs of the transformer are heavily influenced by the length of the input sequence (Tay et al., 2023), recent research has endeavored to minimize the sequence length by progressively removing less significant tokens from the input (Figure 1a). For instance, PoWER-BERT (Goyal et al., 2020) have initially explored the removal of tokens that receive the least attention from other words, operating on the premise that tokens with less attention are less significant. However, several studies on the transformer interpretability have shown that the attention scores might not be reliable indicators of the actual token contribution (Jain and Wallace, 2019; Abnar and Zuidema, 2020; Meister et al., 2021). As such, TR-BERT (Ye et al., 2021) and Transkimmer (Guan et al., 2022) have suggested token removal strategies that can be learned during training, by using reinforcement learning and reparameterization tricks, respectively. Subsequently, AdapLeR (Modarressi et al., 2022) have proposed a saliency-based strategy that eliminates tokens by estimating the saliency of tokens via the gradients of the input embeddings with respect to the predictions.

While these methods have demonstrated efficiency in downstream tasks, they irrevocably dis-

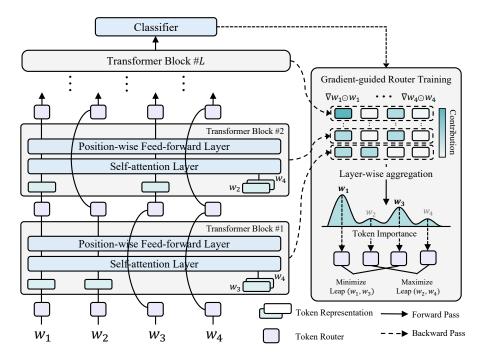


Figure 2: Overview of Leap-of-Thought (LoT). Starting from the embedding layer, the token routers are located between every transformer layers. For the words that are decided to be leaped forward to the next layer, their representations are merged into one pseudo token to provide the minimal information of the unused tokens.

card input tokens, which might lead to a potential loss of crucial information. Moreover, the search space for token removal is proportionally constrained by the number of remaining tokens, thereby restricting flexibility in optimizing reduction strategies. In contrast, since LoT allows the model to revisit all tokens, the crucial information can be better preserved within the transformer. Besides, the ability to revisit tokens endows LoT with a higher degree of flexibility in exploring diverse reduction space that potentially offers greater efficiency.

2.2 Depth-wise Reduction on Transformer

The principle behind depth-wise approach is to allocate minimal layer computations to easy samples while dedicating more layer computations to difficult samples (Figure 1b). The distinction between different works lies in the criteria for difficulty. PABEE (Zhou et al., 2020) has proposed a patience-based exit strategy that halts the forward-pass at an intermediate layer only when the pre-defined number of subsequent layers yield the same predictions. Similarly, DeeBERT (Xin et al., 2020) and FastBERT (Liu et al., 2020) have employed the predictive entropy to replace the patience, and PCEE-BERT (Zhang et al., 2022) has combined both patience and confidence for the exit criteria.

Instead of implementing an exit strategy, Layer-Drop (Fan et al., 2020) has demonstrated its efficiency by randomly dropping the layers, and BERTof-Theseus (Xu et al., 2020) has learned to replace the subsequent two layers with a single layer.

While these works allow adaptive computation on different inputs to achieve efficiency, the level of granularity in the depth-wise approach is constrained by the number of layers. This could result in the sub-optimal efficiency and difficulty in assigning fine-grained computations to a diverse set of samples.

3 *Leap-of-Thought*: Dynamic Token Routing for Accelerating Transformer

In this section, we elaborate on Leap of Thought (LoT), which dynamically routes tokens across layers to improve computational efficiency. To this end, we introduce a dynamic token router in learning to decide which token should be processed in the current layer or leaped forward to the subsequent layer (Section 3.1). To ensure that the token router makes well-informed decisions, each token router is trained by a gradient-based token importance (Section 3.2). The overall process of LoT is illustrated in Figure 2.

3.1 Learning to Leap Transformer Layer

In order to enable tokens to leap across transformer layers, we introduce a dynamic token routing mechanism that adaptively selects tokens for utilizing in the current layer, while pushing the unused tokens forward to subsequent layers for potential use.

Dynamic Token Router. To initiate the routing mechanism, we start by the definition of a dynamic token router, a lightweight module located between every transformer layers. Each router takes token representations as the input (i.e., embedding or outputs from the previous layer) and learns to produce a binary decision for each token: "1" denotes that it is processed at the current layer, and "0" denotes that it leaps to the next layer. The dynamic token router is formulated as follows:

$$u(w) = \sigma_2(W_2\sigma_1(W_1(LN(w)) + b_1) + b_2) \quad (1)$$

where w is a token representation, W and b denote the weights and biases for linear transformation, respectively, σ_1 and σ_2 indicate the GeLU activation and softmax function, respectively, and $LN(\cdot)$ denotes the layer normalization (Ba et al., 2016)³. We then derive the routing decision based on the prediction of the router.

$$\mathcal{R}(w) = \begin{cases} 1 & \text{if } u_{\text{process}}(w) > u_{\text{leap}}(w) \\ 0 & \text{otherwise,} \end{cases}$$
(2)

where the subscript of u(w) represents the probability for each actions (i.e., process or leap the layer).

Routing Tokens. Once the token router is established, the routing decision is applied to all tokens before they are fed into the transformer computation. Formally, let the token representations in the *l*-th layer be denoted as $w_0^{(l)}, w_1^{(l)}, ..., w_{n-1}^{(l)}$, where *n* is the length of an input. The routing decision is made for each token⁴ by applying the following gating function.

$$w_i^{(l)} = \mathcal{R}^{(l)}(w_i^{(l)} + c^{(l)}) \odot w_i^{(l)}, \qquad (3)$$

where $\mathcal{R}^{(l)}(\cdot)$ is the routing function on the *l*-th layer, \odot indicates the Hadamard product, and $c^{(l)}$ is the context vector used to make the routing decision by considering the current context information.

Notably, we employ the [CLS] token (i.e., $w_0^{(l)}$) as the context vector, given that it serves as a contextual memory, being retained throughout all layers.

However, training the router in an end-to-end manner is non-trivial due to the non-differentiable nature of the routing function. To circumvent this, we utilize the Gumbel-softmax reparameterization (Jang et al., 2017) to approximate the discrete decisions during training. Specifically, we introduce a continuous relaxation for the discrete decisionmaking process. During the forward pass, we sample from a Gumbel distribution and apply the softmax function to approximate the discrete decisions

$$u(w) = \operatorname{softmax} \left(\left(\log(u(w)) + g \right) / \tau \right), \quad (4)$$

where g is a sample from a Gumbel distribution, and τ is the temperature parameter controlling the smoothness of the approximation. During the backward pass, we replace the gradient of the nondifferentiable function with that of the Gumbelsoftmax using straight-through-estimator (Bengio et al., 2013). This allows gradients to flow through the router, enabling end-to-end optimization of the entire model.

Token Merging. While the routing ability allows the model to preserve crucial information, maintaining the minimal information of unused tokens can be beneficial. We thus introduce token merging mechanism. Formally, the merged token is constructed as follows:

$$w_{\text{merge}}^{(l)} = \frac{1}{m} \sum_{i=1}^{n-1} \mathbb{1}[\mathcal{R}^{(l)}(w_i^{(l)} + c^{(l)}) = 0] w_i^{(l)},$$
(5)

where $\mathbb{1}[x]$ is the indicator function that returns one if the statement x is true; otherwise zero, and m is the number of tokens to be leaped. The merged token is appended to the input and only utilized in the self-attention layer. In the next layer, the token is replaced with a new merged token based on the new routing results (i.e., $\mathcal{R}^{(l+1)}$).

3.2 Gradient-guided Router Training

To steer the token router towards making informed decisions, we also introduce a gradient-guided router training, which directly provides the supervision of the significant tokens to the routers.

Guidance Derivation. As a guidance for the router, the gradients of the token representations are leveraged, given that the gradient information

³We empirically observed that applying layer normalization makes the training of LoT more stable.

⁴Note that the [CLS] token is not forwarded to the router to perform the classification task correctly.

can encode the sensitivity of the output to the input tokens, providing insight into which tokens are being more influential for prediction (Jain and Wallace, 2019; Abnar and Zuidema, 2020). Inspired by Grad-CAM (gradient-weighted class activation map) (Selvaraju et al., 2017) which uses gradient information flowing into the final layer of convolutional neural networks, we derive class activation tokens on each each layer. Formally, let y be the prediction for the ground-truth, the class activation tokens (CAT) can be derived as follows:

$$\operatorname{CAT}_{i}^{(l)} = \frac{\partial y}{\partial w_{i}^{(l)}} \odot w_{i}^{(l)}, \qquad (6)$$

Based on the gradient-weighted token representations, we derive the importance by the magnitude of each CAT. Specifically, we aggregate the token importance from all layers since it can provide a better identification for the important tokens (Qiang et al., 2022) (detailed in Section 5.1):

$$CAT_{i} = \sum_{l=0}^{L-1} \|CAT_{i}^{(l)}\|_{2}$$
(7)

Lastly, we need to identify which range of token importance should be considered as significant. To this end, we simply select the tokens whose cumulative sum of their sorted and normalized importance scores falls below a pre-defined threshold p, similar to the candidate set of nucleus sampling (Holtzman et al., 2020).

Training Objective. The dynamic token routers are trained to process only the significant tokens which are selected from the above procedure. Let \hat{w}_i be the selection decision for the *i*-th token given the selected tokens with a value of one otherwise zero, the objective for the router is formulated as follows:

$$\mathcal{L}_{\text{router}}^{(l)} = -\sum_{i=1}^{n-1} \hat{w}_i \cdot \log(u_{\text{process}}(w_i^{(l)})) + (1 - \hat{w}_i) \cdot \log(u_{\text{leap}}(w_i^{(l)})), \quad (8)$$

The overall objective function for the downstream task can be formulated as follows:

$$\mathcal{L} = \mathcal{L}_{\text{task}} + \frac{\lambda}{L} \sum_{l=0}^{L-1} \mathcal{L}_{\text{router}}^{(l)}.$$
 (9)

where \mathcal{L}_{task} is the task-specific loss function (e.g., cross entropy for the classification), and a harmony coefficient λ to balance the two loss terms.

4 Experiment

In this section, we evaluate the proposed method on a series of downstream tasks. We specifically demonstrate that introducing the leap action results in a more favorable computational efficiency compared to the prior methods.

4.1 Experimental Setup

4.1.1 Datasets

We perform diverse tasks to verify the general applicability. These tasks involve scenarios where the model needs to comprehend a single sequence, as well as cases that requires understanding the semantic relationship between multiple sequences. For the single input tasks, we use SST-2 (Socher et al., 2013) and IMDB (Maas et al., 2011) for sentiment analysis, AG's news (Zhang et al., 2015) for topic classification, DBpedia (Lehmann et al., 2015) for ontology classification, and HateXplain (Mathew et al., 2021) for hate speech detection. For the multiple input tasks, we perform paraphrasing tasks on MRPC (Dolan and Brockett, 2005) and natural language inference tasks on MNLI (Williams et al., 2018) and QNLI (Rajpurkar et al., 2016).

4.1.2 Baselines

Following the prior work, we use the pre-trained BERT_{base} (Devlin et al., 2019) as a backbone network⁵. We then compare with six baselines including the backbone model: PoWER-BERT (Goyal et al., 2020) which utilizes the attention maps to eliminate the tokens; TR-BERT (Ye et al., 2021) that adopts reinforcement learning to learn a removal strategy; AdapLeR (Modarressi et al., 2022) that utilizes the saliency maps of the input words to remove tokens. Additionally, we also compare LoT with different direction of reduction approaches. We compare PCEE-BERT (Zhang et al., 2022), which adaptively exits from the transformer by considering both the confidence and patience, and DistilBERT (Sanh et al., 2019), which is the resultant model from knowledge distillation.

4.1.3 Evaluation Metrics

Following the recent prior work (Modarressi et al., 2022), we evaluate each method using both the task accuracy and the number of floating-operations (FLOPs). Given that FLOPs are independent of

⁵In Appendix, we included the experiments on different architectures (TinyBERT, BERT_{large})

Table 1: Evaluation results of test accuracy (%) and speedup ratio on the single input tasks. The speedup ratio (denoted as **Speed**) is computed by comparing the FLOPs of each baseline with the backbone. The best and second best results are highlighted in **boldface** and <u>underlined</u>, respectively.

Method	SST-2		IMDB		HateXplain		AG's news		DBpedia	
Method	Acc.	Speed	Acc.	Speed	Acc.	Speed	Acc.	Speed	Acc.	Speed
Baseline	92.7	$1.00 \times$	93.8	$1.00 \times$	68.3	$1.00 \times$	94.4	$1.00 \times$	99.3	$1.00 \times$
DistilBERT (Sanh et al., 2019)	92.2	<u>2.00</u> ×	<u>92.4</u>	$2.00 \times$	68.4	$2.00 \times$	94.2	$2.00 \times$	<u>99.0</u>	$2.00 \times$
PCEE-BERT (Zhang et al., 2022)	91.9	$1.56 \times$	92.3	$2.63 \times$	67.9	$3.09 \times$	<u>93.4</u>	$5.54 \times$	<u>99.0</u>	$5.80 \times$
PoWER-BERT (Goyal et al., 2020)	92.1	$1.18 \times$	92.3	$1.70 \times$	66.9	$2.69 \times$	92.1	$12.50 \times$	98.1	14.80×
TR-BERT (Ye et al., 2021)	92.1	$1.46 \times$	93.2	$2.90 \times$	67.9	$2.23 \times$	93.2	$10.20 \times$	98.9	$10.01 \times$
AdapLeR (Modarressi et al., 2022)	<u>92.3</u>	$1.49 \times$	91.7	<u>3.21</u> ×	<u>68.6</u>	<u>4.73</u> ×	92.5	<u>17.10</u> ×	98.9	22.23×
LoT (ours)	92.9	2.30 ×	<u>92.4</u>	3.84 ×	68.8	5.21 ×	92.4	25.10 ×	99.1	<u>19.76</u> ×

Table 2: Evaluation results of test accuracy (%) on multiple input tasks. The best and second best results are highlighted in **boldface** and <u>underlined</u>, respectively.

Method	MRPC		MNLI		QNLI	
Method	F1.	Speed	Acc.	Speed	Acc.	Speed
Baseline	87.5	$1.00 \times$	84.2	$1.00 \times$	90.3	$1.00 \times$
DistilBERT	87.7	<u>2.00</u> ×	82.0	<u>2.00</u> ×	87.9	<u>2.00</u> ×
PCEE-BERT	87.2	$1.34 \times$	82.5	$1.10 \times$	90.4	$1.31 \times$
PoWER-BERT	<u>88.0</u>	$1.07 \times$	82.9	1.10×	89.7	$1.23 \times$
TR-BERT	81.9	$1.16 \times$	84.8	$1.00 \times$	89.0	$1.09 \times$
AdapLeR	87.6	$1.27 \times$	82.9	$1.42 \times$	89.3	$1.47 \times$
LoT (ours)	88.4	3.29 ×	<u>83.1</u>	2.53 ×	<u>90.2</u>	2.74 ×

hardware, this allows us to evaluate the acceleration of the model without taking into account the operating environment⁶. Furthermore, following the recent practice (Guan et al., 2022; Modarressi et al., 2022), we compute FLOPs for a single inference, which enables us to evaluate per-example inference and avoid pseudo speed-up resulting from the elimination of padding tokens. In the experiments, we present the relative speed-up compared to that of the BERT_{base}.

4.1.4 Training Details

We implement the proposed method using PyTorch. For the hyper-parameters associated with LoT (i.e., threshold p in Eq. (8), and λ in Eq (9)), we search the best practice parameters on the validation sets. The hyper-parameters are listed in the Appendix.

4.2 Main Results

Singe input tasks. In Table 1, we first present the evaluation results on the single input tasks along with strong baselines. Notably, LoT achieves substantial speedup gains without compromising the

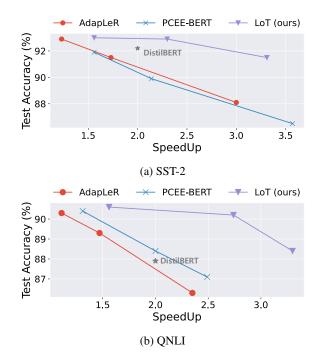


Figure 3: Trade-off curve between task accuracy and speedup on SST and QNLI datasets.

accuracy. For example, LoT achieves speedup of $25.10 \times$ on the AG's news dataset without a significant loss in task accuracy. Such a speedup with comparable performance to other baselines demonstrates that LoT better preserves the crucial information related to tasks. This result clearly supports the significance of the leap action in the token reduction approach.

Multiple input tasks. We also highlight the results on the tasks that involve pairs of distinct sentences in Table 2. Given that these tasks require the model to comprehend the semantic relationships between multiple sentences, removing tokens could lead to the loss of important information needed for

⁶We also calculated wall-clock inference time in Appendix.

Table 3: Ablation study of LoT on SST-2 and MRPC, and 'w/o' indicates the model without the corresponding component. The token merging is related to Eq. (5), and the layer-wise aggregation of CAT is related to Eq. (7).

Method	Ś	SST-2	MRPC	
	Acc.	SpeedUp	F1.	SpeedUp
LoT (ours)	92.9	$2.30 \times$	88.4	3.29×
w/o token merging	92.4	$2.16 \times$	88.0	$2.94 \times$
w/o layer-wise CAT	92.3	$1.96 \times$	88.6	$2.46 \times$
SST-2 HateXpla	4 5	MRPC QNLI		AG's news DBpedia

Figure 4: Remaining token distribution across various layers and datasets, excluding [PAD] tokens that may lead to a pseudo speedup.

understanding these relationships. Hence the existing methods, which permanently remove the tokens, reveal the low speedup gains on these datasets. Nevertheless, LoT achieves greater speedup gains with comparable accuracy, which shows the versatility of LoT on diverse tasks. The overall experimental results verify that LoT can be successfully applied into real-world applications that demand both accuracy and efficiency.

Trade-off. To confirm the better computational efficiency of LoT, we show the trade-off curves between task accuracy and speedup gains on two representative datasets in Figure 3. This shows that LoT maintains the higher accuracy over a wide range of speedups, clearly demonstrating the better trade-off of LoT compared to other approaches.

5 Analysis

In this section, we analyze the behavior of LoT in detail. We specifically focus on how LoT achieves a greater efficiency than other baselines.

5.1 Ablation Study

In Table 3, we present an ablation study to dissect the contributions of components in LoT. We

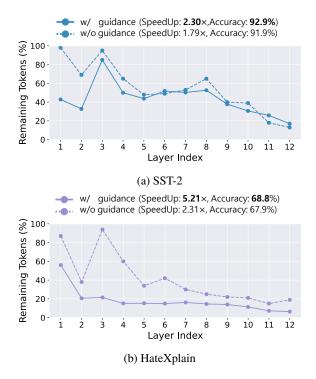


Figure 5: Comparison with a LoT variant that learns the leap action in an end-to-end manner.

initially observe that merging tokens enhances performance on both metrics. This indicates that providing abstractive information about tokens to be leaped enables the model to process more reduced tokens in each layer, thereby leading to the improved efficiency. On the other hand, in contrast to GradCAM (Selvaraju et al., 2017), which utilizes gradient information from the input space, LoT aggregates gradient information from all layers. To evaluate the impact of the aggregation, we compare the performance when extracting gradient information solely from the input. The ablation shows that aggregating CAT from all layers substantially improves the computational efficiency, indicating that the aggregation allows the model to better identify tokens that are crucial to the task at hand.

5.2 Routing Distribution on Different Layers

We also analyze the routing distribution across different layers for various datasets. Figure 4 shows the ratio of remaining tokens in each layer. Interestingly, we observe distinctive patterns of LoT for the reduction strategy. In the majority of datasets, less than half of the tokens are processed in the first layer. Subsequently, the behavior of LoT varies depending on the complexity of the tasks. For the simpler tasks (i.e., achieved higher speedup gains), the number of the processed tokens tend to

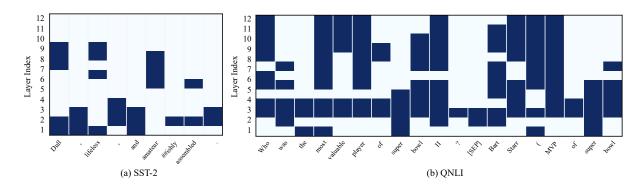


Figure 6: Illustration of the token routing on two examples. The darker block in each layer indicates the use of corresponding token in the layer while the lighter block denotes the leap action.

consistently decrease over the subsequent layers. Conversely, for more challenging tasks (e.g., SST, MRPC, QNLI), the model tends to make use of a larger number of tokens in few subsequent layers. These patterns indicate that LoT is capable of adaptively executing optimized reduction strategies for different datasets, underscoring the flexibility and diversified search space of LoT.

5.3 Significance of Router Guidance

The token routers in LoT are supervised directly from the aggregated gradient information. To verify the significance of the supervised router training, we compare LoT with an alternative version that learns to decide the leap action without the guidance. To implement this baseline, we replace the guidance loss (i.e., Eq. (8)) with a regularization loss that enforces leap actions for all tokens, which is similarly used in previous work (Ye et al., 2021; Guan et al., 2022; Modarressi et al., 2022). Since this regularization term conflicts with the task objective, the router could learn to retain only the contributing tokens while bypassing the less contributing tokens. Figure 5 shows the comparison result. We observe that the model without guidance can also achieve computational efficiency by learning to leap tokens. However, explicit supervision on the important tokens enables the router to bypass a greater number of tokens, especially in the earlier layers. This phenomenon can be attributed to the low learning capacities of the earlier layers in identifying significant tokens without an explicit guidance. The overall results empirically justify the significance of the gradient-guided router training.

5.4 Case Study of Leap-of-Thought

Lastly, we examine the behavior of LoT through case studies. Figure 6 exhibits the routing exam-

ples on two different tasks, SST-2 and QNLI. It is evident that the routing maps are irregular and sparse, which demonstrates the flexibility of LoT to reach greater efficiency. Moreover, the important tokens related to tasks (e.g., dull, lifeless and amateur in SST-2) tend to be utilized in the deeper layers, whereas less contributing tokens are often bypassed. Interestingly, those important tokens are not consistently used in all layers. For example, the sentiment-related words in SST-2 are temporally used in the earlier layers and then reused after several layers. This result highlights LoT's distinctive strategy in optimizing computational efficiency by selectively engaging with task-relevant tokens as needed. We provide the additional case study in Section F of Appendix.

6 Conclusion

In this work, we have proposed Leap-of-Thought (LoT), a novel token reduction strategy that enables the dynamic routing of tokens within the transformer layers. Unlike the previous works that permanently remove tokens, LoT learns to decide whether the given token should be processed in the current layer or leaped forward to the next layer. This ensures that all tokens remain accessible in subsequent layers while reducing the number of tokens processed within layers. Through the guidance from the gradient information, each router learns to process only the significant tokens to the task while bypassing the less contributing tokens. The comprehensive evaluations have convincingly supported the superiority of the proposed method by showing that LoT achieves substantial speedup gains over state-of-the-art methods with the comparable task accuracy. The analysis also have strongly supported that introducing the leap action leads to the substantially improved efficiency.

Limitations

While the proposed method allows transformerbased pre-trained models to achieve greater computational efficiency, there are a few potential limitations.

- Interpretability Several existing methods for interpretability, such as layer-wise analysis (Tenney et al., 2019), might not be compatible with our method, given that LoT benefits from the irregularity. As an alternative, we believe that aggregating routing results across layers can serve as a reliable indicator of interpretability to a certain extent. For example, in the case study (Figure 6), while there are irregularity on individual layers, the model tends to frequently use the task-related tokens across layers, such as dull, lifeless, and amateur in the first sample (sentiment analysis), and who, most, player (in the question part of the pair), Bart, Starr, MVP (in the answer part of the pair) in the second example (natural language inference). Such a comprehensive analysis across layers can provide some degree of interpretability for the predictions.

- **Router Overhead** In comparison to the vanilla backbone, LoT employs token routers to perform the dynamic computation, which imposes extra model parameters and computation overhead, similar to other baselines (Ye et al., 2021; Modarressi et al., 2022; Zhang et al., 2022). This is the reason why we have carefully designed the routers as lightweight modules that only account for 2.1% (0.17% for each router) and 2.2% (0.18% for each router) of the memory and computational overhead of the entire model, respectively. To understand the effect of the router capacity, we analyze the tradeoff between the computational overhead and total performance in Section D of Appendix. The result shows that such a lightweight router is sufficient to achieve significant speedup gains without compromising task accuracy. Nevertheless, in this paper, we confirm the applicability of such a lightweight router only in the natural language understanding tasks. Therefore, designing routers for natural language generation tasks (e.g., summarization, machine translation) can be a promising avenue for future research.

Acknowledgment

This work was supported by the Basic Research Program through the National Research Foundation of Korea (NRF) grant funded by the Korea government (MSIT) (2021R1A2C3010430) and Institute of Information & Communications Technology Planning & Evaluation (IITP) grant funded by the Korea government (MSIT) (No.2019-0-00079, Artificial Intelligence Graduate School Program (Korea University)).

References

- Samira Abnar and Willem H. Zuidema. 2020. Quantifying attention flow in transformers. In *Proceedings* of the 58th Annual Meeting of the Association for Computational Linguistics, pages 4190–4197. Association for Computational Linguistics.
- Lei Jimmy Ba, Jamie Ryan Kiros, and Geoffrey E. Hinton. 2016. Layer normalization. *CoRR*, abs/1607.06450.
- Yoshua Bengio, Nicholas Léonard, and Aaron C. Courville. 2013. Estimating or propagating gradients through stochastic neurons for conditional computation. *CoRR*, abs/1308.3432.
- Tom B. Brown, Benjamin Mann, Nick Ryder, Melanie Subbiah, Jared Kaplan, Prafulla Dhariwal, Arvind Neelakantan, Pranav Shyam, Girish Sastry, Amanda Askell, Sandhini Agarwal, Ariel Herbert-Voss, Gretchen Krueger, Tom Henighan, Rewon Child, Aditya Ramesh, Daniel M. Ziegler, Jeffrey Wu, Clemens Winter, Christopher Hesse, Mark Chen, Eric Sigler, Mateusz Litwin, Scott Gray, Benjamin Chess, Jack Clark, Christopher Berner, Sam McCandlish, Alec Radford, Ilya Sutskever, and Dario Amodei. 2020. Language models are few-shot learners. In Advances in Neural Information Processing Systems, volume 33, pages 1877–1901. Curran Associates, Inc.
- Aakanksha Chowdhery, Sharan Narang, Jacob Devlin, Maarten Bosma, Gaurav Mishra, Adam Roberts, Paul Barham, Hyung Won Chung, Charles Sutton, Sebastian Gehrmann, Parker Schuh, Kensen Shi, Sasha Tsvyashchenko, Joshua Maynez, Abhishek Rao, Parker Barnes, Yi Tay, Noam Shazeer, Vinodkumar Prabhakaran, Emily Reif, Nan Du, Ben Hutchinson, Reiner Pope, James Bradbury, Jacob Austin, Michael Isard, Guy Gur-Ari, Pengcheng Yin, Toju Duke, Anselm Levskaya, Sanjay Ghemawat, Sunipa Dev, Henryk Michalewski, Xavier Garcia, Vedant Misra, Kevin Robinson, Liam Fedus, Denny Zhou, Daphne Ippolito, David Luan, Hyeontaek Lim, Barret Zoph, Alexander Spiridonov, Ryan Sepassi, David Dohan, Shivani Agrawal, Mark Omernick, Andrew M. Dai, Thanumalayan Sankaranarayana Pillai, Marie Pellat, Aitor Lewkowycz, Erica Moreira, Rewon Child, Oleksandr Polozov, Katherine Lee,

Zongwei Zhou, Xuezhi Wang, Brennan Saeta, Mark Diaz, Orhan Firat, Michele Catasta, Jason Wei, Kathy Meier-Hellstern, Douglas Eck, Jeff Dean, Slav Petrov, and Noah Fiedel. 2022. Palm: Scaling language modeling with pathways. *CoRR*, abs/2204.02311.

- Zihang Dai, Guokun Lai, Yiming Yang, and Quoc Le. 2020. Funnel-transformer: Filtering out sequential redundancy for efficient language processing. In *Advances in Neural Information Processing Systems*, volume 33, pages 4271–4282. Curran Associates, Inc.
- Jacob Devlin, Ming-Wei Chang, Kenton Lee, and Kristina Toutanova. 2019. BERT: pre-training of deep bidirectional transformers for language understanding. In Proceedings of the 2019 Conference of the North American Chapter of the Association for Computational Linguistics: Human Language Technologies, pages 4171–4186. Association for Computational Linguistics.
- William B. Dolan and Chris Brockett. 2005. Automatically constructing a corpus of sentential paraphrases. In *Proceedings of the Third International Workshop* on *Paraphrasing*, pages 9–16. Asian Federation of Natural Language Processing.
- Alexey Dosovitskiy, Lucas Beyer, Alexander Kolesnikov, Dirk Weissenborn, Xiaohua Zhai, Thomas Unterthiner, Mostafa Dehghani, Matthias Minderer, Georg Heigold, Sylvain Gelly, Jakob Uszkoreit, and Neil Houlsby. 2021. An image is worth 16x16 words: Transformers for image recognition at scale. In Proceedings of the Ninth International Conference on Learning Representations. OpenReview.net.
- Angela Fan, Edouard Grave, and Armand Joulin. 2020. Reducing transformer depth on demand with structured dropout. In *Proceedings of the Eighth International Conference on Learning Representations*. OpenReview.net.
- Saurabh Goyal, Anamitra Roy Choudhury, Saurabh Raje, Venkatesan T. Chakaravarthy, Yogish Sabharwal, and Ashish Verma. 2020. Power-bert: Accelerating BERT inference via progressive word-vector elimination. In *Proceedings of the 37th International Conference on Machine Learning*, volume 119, pages 3690–3699. PMLR.
- Yue Guan, Zhengyi Li, Jingwen Leng, Zhouhan Lin, and Minyi Guo. 2022. Transkimmer: Transformer learns to layer-wise skim. In *Proceedings of the 60th Annual Meeting of the Association for Computational Linguistics*, pages 7275–7286. Association for Computational Linguistics.
- Ari Holtzman, Jan Buys, Li Du, Maxwell Forbes, and Yejin Choi. 2020. The curious case of neural text degeneration. In *Proceedings of the Eighth International Conference on Learning Representations*. OpenReview.net.

- Le Hou, Richard Yuanzhe Pang, Tianyi Zhou, Yuexin Wu, Xinying Song, Xiaodan Song, and Denny Zhou. 2022. Token dropping for efficient BERT pretraining. In *Proceedings of the 60th Annual Meeting of the Association for Computational Linguistics*, pages 3774–3784. Association for Computational Linguistics.
- Sarthak Jain and Byron C. Wallace. 2019. Attention is not explanation. In *Proceedings of the 57th Annual Meeting of the Association for Computational Linguistics*, pages 3543–3556. Association for Computational Linguistics.
- Eric Jang, Shixiang Gu, and Ben Poole. 2017. Categorical reparameterization with gumbel-softmax. In *Proceedings of the Fifth International Conference on Learning Representations*. OpenReview.net.
- Xiaoqi Jiao, Yichun Yin, Lifeng Shang, Xin Jiang, Xiao Chen, Linlin Li, Fang Wang, and Qun Liu. 2020. Tinybert: Distilling BERT for natural language understanding. In *Findings of the Association for Computational Linguistics: EMNLP 2020*, pages 4163–4174. Association for Computational Linguistics.
- Jens Lehmann, Robert Isele, Max Jakob, Anja Jentzsch, Dimitris Kontokostas, Pablo N. Mendes, Sebastian Hellmann, Mohamed Morsey, Patrick van Kleef, Sören Auer, and Christian Bizer. 2015. Dbpedia -A large-scale, multilingual knowledge base extracted from wikipedia. In *Semantic Web*, volume 6, pages 167–195. IOS Press.
- Weijie Liu, Peng Zhou, Zhiruo Wang, Zhe Zhao, Haotang Deng, and Qi Ju. 2020. FastBERT: a selfdistilling BERT with adaptive inference time. In Proceedings of the 58th Annual Meeting of the Association for Computational Linguistics, pages 6035– 6044. Association for Computational Linguistics.
- Ze Liu, Yutong Lin, Yue Cao, Han Hu, Yixuan Wei, Zheng Zhang, Stephen Lin, and Baining Guo. 2021. Swin transformer: Hierarchical vision transformer using shifted windows. In *Proceedings of the IEEE International Conference on Computer Vision*, pages 9992–10002. IEEE Computer Society.
- Andrew L. Maas, Raymond E. Daly, Peter T. Pham, Dan Huang, Andrew Y. Ng, and Christopher Potts.
 2011. Learning word vectors for sentiment analysis. In Proceedings of the 49th Annual Meeting of the Association for Computational Linguistics: Human Language Technologies, pages 142–150. Association for Computational Linguistics.
- Huizi Mao, Song Han, Jeff Pool, Wenshuo Li, Xingyu Liu, Yu Wang, and William J. Dally. 2017. Exploring the granularity of sparsity in convolutional neural networks. In Proceedings of the IEEE/CVF Conference on Computer Vision and Pattern Recognition Workshops, pages 1927–1934. IEEE Computer Society.
- Binny Mathew, Punyajoy Saha, Seid Muhie Yimam, Chris Biemann, Pawan Goyal, and Animesh Mukherjee. 2021. Hatexplain: A benchmark dataset for explainable hate speech detection. In *Proceedings of*

the AAAI Conference on Artificial Intelligence, volume 35, pages 14867–14875. AAAI Press.

- Clara Meister, Stefan Lazov, Isabelle Augenstein, and Ryan Cotterell. 2021. Is sparse attention more interpretable? In Proceedings of the 59th Annual Meeting of the Association for Computational Linguistics and the 11th International Joint Conference on Natural Language Processing, pages 122–129. Association for Computational Linguistics.
- Ali Modarressi, Hosein Mohebbi, and Mohammad Taher Pilehvar. 2022. Adapler: Speeding up inference by adaptive length reduction. In *Proceedings of the 60th Annual Meeting of the Association for Computational Linguistics*, pages 1–15. Association for Computational Linguistics.
- Jun-Hyung Park, Yeachan Kim, Junho Kim, Joon-Young Choi, and SangKeun Lee. 2023. Dynamic structure pruning for compressing cnns. In Proceedings of the AAAI Conference on Artificial Intelligence, volume 37, pages 9408–9416. AAAI Press.
- Jason Phang, Haokun Liu, and Samuel R. Bowman. 2021. Fine-tuned transformers show clusters of similar representations across layers. In *Proceedings* of the Fourth BlackboxNLP Workshop on Analyzing and Interpreting Neural Networks for NLP, pages 529–538. Association for Computational Linguistics.
- Yao Qiang, Deng Pan, Chengyin Li, Xin Li, Rhongho Jang, and Dongxiao Zhu. 2022. Attcat: Explaining transformers via attentive class activation tokens. In *Advances in Neural Information Processing Systems*, volume 35, pages 5052–5064. Curran Associates, Inc.
- Pranav Rajpurkar, Jian Zhang, Konstantin Lopyrev, and Percy Liang. 2016. Squad: 100, 000+ questions for machine comprehension of text. In *Proceedings of the 2016 Conference on Empirical Methods in Natural Language Processing*, pages 2383–2392. Association for Computational Linguistics.
- Victor Sanh, Lysandre Debut, Julien Chaumond, and Thomas Wolf. 2019. Distilbert, a distilled version of BERT: smaller, faster, cheaper and lighter. *CoRR*, abs/1910.01108.
- Ramprasaath R. Selvaraju, Michael Cogswell, Abhishek Das, Ramakrishna Vedantam, Devi Parikh, and Dhruv Batra. 2017. Grad-cam: Visual explanations from deep networks via gradient-based localization. In *Proceedings of the IEEE International Conference on Computer Vision*, pages 618–626. IEEE Computer Society.
- Richard Socher, Alex Perelygin, Jean Wu, Jason Chuang, Christopher D. Manning, Andrew Y. Ng, and Christopher Potts. 2013. Recursive deep models for semantic compositionality over a sentiment treebank. In *Proceedings of the 51st Annual Meeting of the Association for Computational Linguistics*, pages 1631–1642. Association for Computational Linguistics.

- Zhiqing Sun, Hongkun Yu, Xiaodan Song, Renjie Liu, Yiming Yang, and Denny Zhou. 2020. Mobilebert: a compact task-agnostic BERT for resource-limited devices. In Proceedings of the 58th Annual Meeting of the Association for Computational Linguistics, pages 2158–2170. Association for Computational Linguistics.
- Yi Tay, Mostafa Dehghani, Dara Bahri, and Donald Metzler. 2023. Efficient transformers: A survey. In *ACM Computing Survey*, volume 55, pages 109:1– 109:28. Association for Computing Machinery.
- Ian Tenney, Dipanjan Das, and Ellie Pavlick. 2019. BERT rediscovers the classical NLP pipeline. In Proceedings of the 57th Annual Meeting of the Association for Computational Linguistics, pages 4593– 4601. Association for Computational Linguistics.
- Ashish Vaswani, Noam Shazeer, Niki Parmar, Jakob Uszkoreit, Llion Jones, Aidan N. Gomez, Lukasz Kaiser, and Illia Polosukhin. 2017. Attention is all you need. In *Advances in Neural Information Processing Systems*, volume 30, pages 5998–6008. Curran Associates, Inc.
- Alex Wang, Amanpreet Singh, Julian Michael, Felix Hill, Omer Levy, and Samuel R. Bowman. 2019. GLUE: A multi-task benchmark and analysis platform for natural language understanding. In *Proceedings of the Seventh International Conference on Learning Representations*. OpenReview.net.
- Jason Wei, Xuezhi Wang, Dale Schuurmans, Maarten Bosma, Brian Ichter, Fei Xia, Ed H. Chi, Quoc V. Le, and Denny Zhou. 2022. Chain-of-thought prompting elicits reasoning in large language models. In *Advances in Neural Information Processing Systems*, volume 35, pages 24824–24837. Curran Associates, Inc.
- Adina Williams, Nikita Nangia, and Samuel R. Bowman. 2018. A broad-coverage challenge corpus for sentence understanding through inference. In Proceedings of the 2018 Conference of the North American Chapter of the Association for Computational Linguistics: Human Language Technologies, pages 1112–1122. Association for Computational Linguistics.
- Ji Xin, Raphael Tang, Jaejun Lee, Yaoliang Yu, and Jimmy Lin. 2020. DeeBERT: Dynamic early exiting for accelerating BERT inference. In *Proceedings* of the 58th Annual Meeting of the Association for Computational Linguistics, pages 2246–2251. Association for Computational Linguistics.
- Canwen Xu, Wangchunshu Zhou, Tao Ge, Furu Wei, and Ming Zhou. 2020. Bert-of-theseus: Compressing BERT by progressive module replacing. In *Proceedings of the 2020 Conference on Empirical Methods in Natural Language Processing*, pages 7859–7869. Association for Computational Linguistics.

- Deming Ye, Yankai Lin, Yufei Huang, and Maosong Sun. 2021. TR-BERT: dynamic token reduction for accelerating BERT inference. In Proceedings of the 2021 Conference of the North American Chapter of the Association for Computational Linguistics: Human Language Technologies, NAACL-HLT 2021, Online, June 6-11, pages 5798–5809. Association for Computational Linguistics.
- Xiang Zhang, Junbo Jake Zhao, and Yann LeCun. 2015. Character-level convolutional networks for text classification. In *Advances in Neural Information Processing Systems, NeurIPS 2015*, volume 28, pages 649–657. Curran Associates, Inc.
- Zhen Zhang, Wei Zhu, Jinfan Zhang, Peng Wang, Rize Jin, and Tae-Sun Chung. 2022. PCEE-BERT: Accelerating BERT inference via patient and confident early exiting. In *Findings of the Association for Computational Linguistics: NAACL 2022*, pages 327–338. Association for Computational Linguistics.
- Wangchunshu Zhou, Canwen Xu, Tao Ge, Julian McAuley, Ke Xu, and Furu Wei. 2020. Bert loses patience: Fast and robust inference with early exit. In *Advances in Neural Information Processing Systems*, volume 33, pages 18330–18341. Curran Associates, Inc.

Appendix

A Dataset statistics

We provide the statistics of the dataset in Table A.

Table 4: Statistics of the datasets used in evaluations.
--

	Dataset	Average length	Number of train/test data	Number of classes
	SST-2	14	70k / 1.8k	2
Single Input	IMDB	275	25k / 25k	2
	HateXplain	30	15.4k / 1.9k	3
	AG's news	53	120k / 7.6k	4
	DBpedia	64	560k / 70k	14
Multiple Input	MRPC	53	3.6k / 1.7k	2
	MNLI	40	390K / 9.7k	2
	QNLI	50	104k / 5.4K	2

B Selected Hyper-Parameters

In table 5, we present the selected hyper-parameters for each dataset. When selecting the threshold p, we start to assign lower values ranging from 0.0 to 0.9 with the step size 0.05. The rationale behind the lowest-to-highest search is that the lowest threshold (even the threshold of 0.0) can still provide efficiency to some extent (as in the analysis of Section 5.3) by transforming the supervision loss into the regularization loss, as similar in previous works (Ye et al., 2021; Modarressi et al., 2022). Additionally, to prevent the router from leaping at the beginning of the training, we initialize the last layer of the routers to favor the non-leap action by setting large biases against the leap action

Table 5: Hyper-parameters of LoT used in each dataset.

Dataset	Threshold p	Balance term λ	Temperature $ au$
SST-2	0.2	2.0	
IMDB	0.5	1.0	
HateXplain	0.3	1.0	1.0
AG's news	0.05	4.0	
DBpedia	0.05	4.0	
MRPC	0.4	1.5	
MNLI	0.5	0.9	1.0
QNLI	0.2	0.9	

C Additional Case Study of LoT

In Figure 7, we additionally provide the case study for the two datasets, AG's news and SST-2.

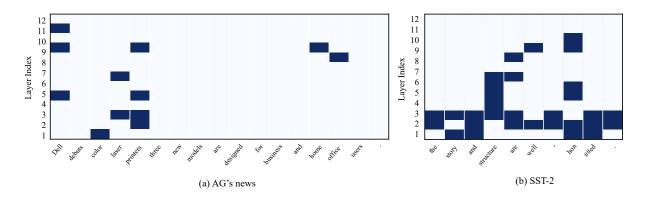


Figure 7: Illustration of the token routing on two examples. The darker block in each layer indicates the use of corresponding token in the layer while the lighter block denotes the leap action.

D Computational Overhead

Since LoT requires the dynamic token routers in the transformer, it imposes additional computation cost on our method. This is why we design the router to be a lightweight module, which takes only 2% of the FLOPs from the entire model. Here, we analyze the trade-off between the capacity of the router and total speed-up. Specifically, we set the target performance as fixed and evaluate the total speedup gains with the varying capacity⁷ of the router. Figure 8 shows the evaluation results for the trade-off. Notably, increasing the capacity of the router from 0.5% to 2% leads to the improved speedup in both datasets. However, we observe that increasing the computation of the routers to 6% additional FLOPs does not bring speedup gains. This result indicates the router requiring 2% additional FLOPs is enough to achieve reasonable efficiency.

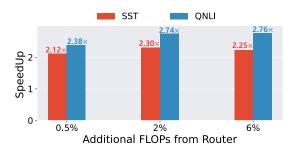


Figure 8: Speedup ratio on the different capacity of dynamic token routers. Note that the router consists of two linear layers.

E LoT on Different Architectures

To verify the scalability of LoT, we performed the additional experiments on smaller model (i.e., Tiny-

BERT (Jiao et al., 2020)) and larger model (i.e., $BERT_{large}$) than the model used in the main paper. Table 6 shows the evaluation results of different scales on SST-2 dataset. The results verify that the proposed method can boost the inference speed on the different scales of PLMs, demonstrating the scalability of LoT.

Table 6: Evaluation results of test accuracy (%) and speedup ratio on the SST-2 dataset.

Method	Accuracy	SpeedUp
BERT _{large}	93.5	1.00×
BERT _{large} +LoT (ours)	93.1	$2.13 \times$
TinyBERT	89.7	1.00×
TinyBERT+LoT (ours)	89.5	$2.22 \times$

F Wall-clock Inference Time

To assess the speedup gains on specific computational environments, we measured the inference time on a single NVIDIA V100 GPU. As a result, we observed that the real-time speedup gains (2.2x, Base: 37ms, LoT: 17ms) consist with the gains in FLOPs (2.3x). This observation aligns with the previous finding (Ye et al., 2021), which suggest that theoretical speedups (i.e., FLOPs) often closely match the actual speedup gains.

⁷For the capacity variation, we adjust the dimension of hidden layers of the routers.