Data-Efficient Finetuning Using Cross-Task Nearest Neighbors

Hamish Ivison $^{\alpha}$ Noah A. Smith $^{\alpha\beta}$ Hannaneh Hajishirzi $^{\alpha\beta}$ Pradeep Dasigi $^{\alpha}$ Allen Institute for AI

^βPaul G. Allen School of Computer Science & Engineering, University of Washington {hamishi, noah, hannah, pradeepd}@allenai.org

Abstract

Obtaining labeled data to train a model for a task of interest is often expensive. Prior work shows training models on multitask data augmented with task descriptions (prompts) effectively transfers knowledge to new tasks. Towards efficiently building task-specific models, we assume access to a small number (32–1000) of unlabeled target-task examples and use those to retrieve the most similar labeled examples from a large pool of multitask data augmented with prompts. Compared to the current practice of finetuning models on uniformly sampled prompted multitask data (e.g., FLAN, T0), our approach of finetuning on cross-task nearest neighbors is significantly more data-efficient. Using only 2% of the data from the P3 pool without any labeled target-task data, our models outperform strong baselines trained on all available data by 3-30% on 12 out of 14 datasets representing held-out tasks including legal and scientific document OA. Similarly, models trained on cross-task nearest neighbors from SuperNaturalInstructions, representing about 5% of the pool, obtain comparable performance to stateof-the-art models on 12 held-out tasks from that pool. Moreover, the models produced by our approach also provide a better initialization than single multitask finetuned models for fewshot finetuning on target-task data, as shown by a 2-23% relative improvement over fewshot finetuned T0-3B models on 8 datasets. We publicly release our code.1

1 Introduction

Finetuning large models with data from a diverse set of tasks, augmented to include brief descriptions of the tasks (i.e., prompts) has been shown to help models generalize to unseen tasks (Wei et al., 2021a; Sanh et al., 2021). This cross-task generalization capability is particularly helpful in cases where it is expensive to collect labeled target task training sets. Prior work trained single

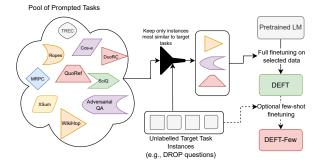


Figure 1: Overview of the DEFT method. Given some unlabeled target-task instances, we find the most similar instances in a large pool of multitask data. We train a model on these instances. If we have access to labeled data, we optionally few-shot finetune the DEFT model.

models with as much prompted data as possible for example, Sanh et al. (2021) train a model on roughly 11 million instances (counting different prompt variations). The training datasets were selected without using any information about the target tasks, with the goal of allowing models to generalize to new tasks from instructions alone, making the evaluation "zero-shot". However, it is unclear if all the training data is required for good performance on any given single target task. Furthermore, given that neural network models have previously been shown to suffer from negative interference (wherein training on more datasets results in worse performance on certain downstream tasks) in multitask setups (Aribandi et al., 2022) and benefit from pretraining on domain-relevant data (Gururangan et al., 2020; Phang et al., 2018a), it is possible that training only on relevant prompted data could further improve task generalization while being data-efficient.

Based on this hypothesis, we seek to make use of unlabelled data to find relevant subsets of training data in the massive pool of multitask data, allowing similar-to-better performance than training on the entire pool for a given target task. Manually find-

 $^{^{1} \}verb|https://github.com/allenai/data-efficient-finetuning|$

ing relevant training data in a massive pool of data is infeasible since it is not obvious which of the source tasks are relevant for a given target task, and which instances are most relevant for target task generalization within a source task dataset (see Section 5.1). Hence we rely on a simple method to automatically select these subsets. Additionally, as only some samples within a given dataset may be relevant to a target task, we select per-instance rather than per-dataset, unlike prior work, which tries to identify useful datasets for transfer learning (Aribandi et al., 2022; Phang et al., 2018a) and train on all data within the chosen datasets. We use a setup similar to work examining retrievalaugmented cross-task generalization (Lin et al., 2022): we assume access to a small number of unlabeled target task instances and use these to retrieve cross-task nearest neighbors—labeled instances from the massive pool of data most similar to our unlabeled target task instances. The similarity is computed as the distance between the representations produced by the encoder of a pretrained seq2seq model. Unlike prior work, we then finetune target task specific models on these neighbors alone, without using any target task specific labeled data or any extra data from the pool of multitask data. We hope that the similarity between the cross-task neighbors and our target task data will enable better generalization to our target task, with dissimilar examples that may cause interference removed from the training mixture. We ultimately aim to produce models that perform at least as well as models trained on the entire multitask pool despite being trained on a fraction of data, greatly reducing the cost of training through the use of a few cheap-to-collect unlabelled examples.

We run experiments with T5 (Raffel et al., 2020) models, and use Public Pool of Prompts (P3; Sanh et al., 2021) as the main pool of prompted multitask data from which to retrieve cross-task nearest neighbors. We evaluate on the 11 datasets originally used to evaluate T0 (a collection of natural language understanding and commonsense tasks), as well as 3 additional datasets with varied domains (e.g., legal, NLP domains). We also experiment with the train set of SuperNaturalInstructions (SNI; Wang et al., 2022) as a pool of multitask data, and evaluate on 12 tasks from SNI's held-out set of test tasks. Our findings are as follows:

 For 12 out of 14 target datasets, we find that their cross-task nearest neighbors, at most 2% of instances retrieved from P3, are much more relevant as training data than the rest of the P3 pool—training T5 models, sometimes even variants smaller than T0-3B, on these subsets yields models with performance 3–30% better than T0-3B evaluated zero-shot. Similarly, models trained on cross-task neighbors in SuperNaturalInstructions (at most 5% of the pool), perform similarly to state-of-the-art models trained on all available data.

- For some target tasks on which T0-3B performs close to random chance, T5 models of the same size trained using cross-task nearest neighbors perform significantly above chance, supporting our hypothesis that massive multitask prompted training could lead to negative interference between tasks.
- When target task labeled data is available for few-shot finetuning, we find that T5 models trained with cross-task nearest neighbors provide better initialization for parameterefficient finetuning methods than T0-3B, performing 2–23% better than T0-3B with fewshot finetuning across 10 out of 11 datasets.
- An analysis of what relevant data gets retrieved shows that most of the tasks in the massive pool of multitask data are not retrieved for any target tasks, confirming our hypothesis that only a small subset of data within the pool is relevant to any given target task.
- We compare model performance from DEFT with that from full-finetuning across a variety of labelling budgets and find that DEFT is more effective for smaller labelling budgets.

These findings suggest that instead of training single models on all available data, multi-task data can be used much more efficiently towards improving model performance on specific target tasks by selecting training data relevant to those tasks, even with a simple method for identifying such data.

2 Related Work

Multi-task transfer models Training on large multi-task mixtures is a common trend within NLP, with most existing approaches first training a pretrained language model on a large collection of tasks, and then evaluating these models in either

zero- or few-shot settings on a collection of heldout datasets (Wei et al., 2021a; Sanh et al., 2021; Khashabi et al., 2020; Mishra et al., 2021; Aribandi et al., 2022). Most approaches do not customise their task selection to downstream tasks and assume no knowledge of the target tasks ahead of time, instead focusing on building a single model most applicable to any arbitrary evaluation task. In contrast, we show that if we assume access to unlabeled target task instances, we can make much better use of the multitask data, selecting only instances useful to a given task. Relatedly, Vu et al. (2020) propose a method for using gradients from labelled task data to construct task embeddings for predicting task transferability. Our method instead uses unlabeled data, which is much cheaper and easier to collect, and does not use gradients, making it easier to scale to large models such as T5-XL.

Retrieval-based methods for NLP Adding retrieval components to language models has been shown (Khandelwal et al., 2019; Guu et al., 2020; Lewis et al., 2020) to augment their generalization capabilities by externalizing memorization. In contrast to prior work in this direction that mostly focused on language modeling as the end task, we evaluate on a variety of language understanding tasks. The work from Shi et al. (2022) used retrieval-based methods for classification tasks by heuristically mapping the label space of the endtasks to that of the predicted next words of the nearest neighbors from a language model. We instead finetune the models on the nearest neighbors. Lin et al. (2022) also use unlabeled examples to retrieve relevant data for improving performance but focus on further finetuning multi-task models. They use representations from the encoder of a multi-task finetuned model (e.g. T0) to retrieve subsets of its training data closest to the instances of a target dataset and further finetune the model to specialize it for the target task. While their results suggest that using a multi-task model is crucial for good retrieval performance, we show gains using a model before multitask finetuning. Our setup allows for data-efficiency via pruning the amount of multi-task data used during training, letting a practitioner who only cares about specific downstream tasks train strong task-specific models using much less data and compute than if they trained on the entire pool of multi-task data.

Parameter-efficient fine-tuning In contrast to work that focused on finetuning fewer parameters in large models to adapt them to new tasks (Houlsby et al., 2019; Hu et al., 2021; Liu et al., 2022), our proposal is a *data*-efficient training method for obtaining task-specific models without using target task labels. Our method is complementary to parameter-efficient methods, and they can be used in conjunction, as shown in section 4.3.

Instance attribution Our approach works by identifying the most relevant training examples for a given data point, which is called instance attribution. Prior work (Koh and Liang, 2017; Yeh et al., 2018; Pruthi et al., 2020; Han and Tsvetkov, 2022) used instance attribution methods to interpret predictions of neural network models. These methods generally relied on the gradients of the model to identify the effect specific data points, either in the pretraining or the finetuning stage, have on the model's predictions. Our method for identifying cross-task neighbors is simpler because we do not use gradients and we do not even rely on the labels of the data. Results from Pezeshkpour et al. (2021) show that instance attribution based on similarity between the model's representations is comparable to gradient-based approaches in terms of finding the most important training data points.

Making use of auxiliary data Training on intermediate data has been shown to improve performance on target NLP tasks (Phang et al., 2018b). Recent work has shown that intermediate datasets can be selected by embedding-based methods (Vu et al., 2020; Poth et al., 2021; Kung et al., 2021). Most prior work relies on expensive embedding computation methods, either training a model to generate task embeddings, or using methods that are difficult to scale to large models.² In contrast, we use an extremely cheap embedding method (mean-pooling over an encoder), and additionally consider sample-wise selection over a massive pool of tasks, as opposed to selecting entire tasks.

3 Data Efficient Finetuning across Multiple Tasks

Given a large collection of labeled prompted data (i.e., data converted into a text-to-text form, with task instructions included in the input, e.g., P3), our core hypothesis is that some tasks in this massive

 $^{{}^{2}\}text{E.g.}$, the Fisher information matrix used by Vu et al. (2020).

pool of data are more similar to a given target task than others. Given a target task, we assume we have access to a small amount of *unlabeled* target task data, which is often much easier and cheaper to collect than labeled data (see Section 5.2). Our aim is to find a relevant subset of data from our pool given a single target task, ideally allowing us to train a model using this subset that outperforms a similar model trained on the entire pool of data.

Manually identifying the relevant subsets of these datasets is not feasible since task boundaries are usually not clearly defined in NLP, and it is hard to interpret what skills get transferred when a model is trained on one dataset and evaluated on other. Hence, we use the similarity between the pretrained model's representations to compute relevance. We encode all instances in the large pool of multitask data with a pretrained language model and build a search index over the resulting representations. Given small amounts of unlabeled target task data, we retrieve relevant multitask subsets from the index, which we call cross-task nearest neighbors of the target tasks. We then build taskspecific models by finetuning the pretrained models on the cross-task neighbors. We refer to this approach as **Data-Efficient FineTuning (DEFT)**.

We evaluate our approach both in cases where no labeled data is available, and when a few (20–70) annotated labels are available. In the former case, we simply use the unlabeled data for retrieval and evaluate the resulting DEFT model "zero-shot" on the target task. In the latter case, we first train a DEFT model and then perform parameter-efficient few-shot tuning using IA3 (Liu et al., 2022) to make use of the labeled data.

Retrieving cross-task nearest neighbors To retrieve the most similar instances to a given set of target task instances, we first build an index over the massive pool of multi-task data for efficient retrieval, encoding samples using a pretrained encoder. Then, given a set of query instances Q, we retrieve our subset of similar data by computing a union of the k-nearest neighbors to all $q \in Q$. Note that there may be an overlap between the sets of nearest neighbors retrieved for different queries, and hence $|R| \leq |Q| \cdot k$, where R is the retrieved subset. Empirically, we find |R| tends to be 5– $50 \times$ smaller than $|Q| \cdot k$ due to this overlap.

Data-Efficient FineTuning (DEFT) Given a retrieved set of data R, we can then finetune a pre-

trained language model on the mixture of data using a cross-entropy loss, as all data are in a unified text-to-text prompted format. This training is similar to the multitask prompted training of T0 (Sanh et al., 2021). We refer to models trained on R as DEFT models. In settings where we have no labeled data available, we directly evaluate these models on our target tasks.

Parameter-efficient few-shot finetuning For the case where a few annotated labels are available, we make use of parameter-efficient few-shot finetuning. For this, we take our multi-task trained DEFT checkpoints and finetune them using IA3 (Liu et al., 2022) on task-specific few-shot data. Concretely, given a trained transformer model, we introduce three vectors l_k , l_v , and $l_{\rm ff}$ into the attention and feed-forward mechanisms of each layer:

$$\begin{split} \operatorname{Attn}(Q,K,V) &= \operatorname{softmax}\left(\frac{Q(l_{\mathbf{k}} \odot K^T)}{\sqrt{d_k}}\right)(l_{\mathbf{v}} \odot V) & \text{ (1)} \\ \operatorname{FFN}(x) &= (l_{\mathrm{ff}} \odot f(W_1 x))W_2 & \text{ (2)} \end{split}$$

We initialize these vectors with all ones and only update them during the few-shot finetuning. This provides an efficient method of further training our DEFT models on task-specific data and has been shown to outperform full finetuning in the few-shot setting (Liu et al., 2022).

4 Experiments

4.1 Setup & Hyperparameters

Indexing P3 We construct an index of P3 data using FAISS (Johnson et al., 2019), a library for efficient similarity search over dense vectors. We use a Hierarchical Navigable Small World index (Malkov and Yashunin, 2020) to approximate the k-nearest neighbor search. To keep the size of the index manageable, we use Product Quantization (Jegou et al., 2010) and reduce the dimensionality of the encoded representations using an optimized product quantization transform (Ge et al., 2013). We encode our instances using the T5 v1.1 model with extra language model pretraining introduced by Lester et al. (2021). For all experiments, we match the size of the encoder used to index data and the size of downstream models trained on this data (e.g., if we train a T5-XL sized model, we use T5-XL to index and retrieve the data). We use the subset of P3 used to train T0 as our pool of multitask data unless otherwise stated.

DEFT Following T0, we start with the T5 v1.1 model with extra language model pretraining. Unless otherwise stated, we use the 'XL' variant with 3 billion parameters across our experiments. When training on cross-task nearest neighbors, we train for 5 epochs with a batch size of 8 using the Adam optimizer (Kingma and Ba, 2015) and a learning rate of 0.00005. We use a linear warmup schedule for the first 10% of the total training steps and linear decay for the rest of training.

Few-shot training We follow the settings suggested by Liu et al. (2022): training for 1000 steps with a batch size of 8. We use the Adafactor optimizer with a maximum learning rate of 0.003 and a linear decay schedule with 60 warmup steps. We only update the IA3 vectors during training.

Evaluation datasets We evaluate on the set of 11 datasets used to evaluate T0 (RTE, ANLI R1/2/3, CB, HellaSwag, Story Cloze, WinoGrande, WSC, COPA, WiC), which include natural language inference and commonsense reasoning datasets. In addition to the T0 evaluation datasets, we also evaluate on three additional datasets from diverse domains: CaseHold (Chalkidis et al., 2022; Zheng et al., 2021), a legal QA dataset, DROP (Dua et al., 2019), a QA dataset that requires discrete operations, and a subtask of Qasper (Dasigi et al., 2021), a QA dataset over entire NLP papers. Qasper has two subtasks—selecting paragraphs in the paper that provide evidence for answering the questions, and generating the answers. We focus on the former because it was shown to be the more difficult of the two, and convert it into a binary classification task where the inputs are combinations of questions and single paragraphs. We refer to this subtask as QasperEvidence henceforth and evaluate model performance in terms of document-level F1 as described by Dasigi et al. (2021). For evaluation and few-shot training, we convert all datasets to a prompted text-to-text format³ either using the prompt templates from P3 for the T0 evaluation datasets or an original prompt for the other datasets. For CaseHold, DROP, and QasperEvidence we randomly split out 1000 examples from the existing validation sets to use for retrieval, and use the remaining data for evaluation. For all other datasets, we retrieve using up to 1000 randomly chosen examples from the training splits (if a dataset has

less than 1000 training examples, we use all available training data for retrieval). We provide further details in Appendix B.

Model evaluation Following Sanh et al. (2021) and Brown et al. (2020), we calculate accuracy on all datasets except DROP using *rank classification*, where we pick the answer with lowest loss across possible answer choices given the instance input as the model prediction. As DROP is a QA dataset that requires selecting spans or generating numbers, and does not have answer choices, we generate the prediction using greedy decoding.

Baselines For zero-shot evaluation, we primarily compare against 4 baselines: 1) *T0-3B*, trained on about 10% of the P3 data,⁴ 2) *Random*, a model trained on a random selection of P3 data the same size as the subsets selected by DEFT, 3) *T5-XL* not finetuned any further, and 4) *BM25*, using BM25⁵ (Robertson and Zaragoza, 2009) for retrieval instead of dense representations. For few-shot settings, we compare T0-3B with additional few-shot training with DEFT checkpoints trained on subsets chosen using (a) 1000 unlabeled instances and (b) the instances used in the few-shot training without labels. This means (b) uses no additional data compared to T0-3B with few-shot finetuning.

4.2 Data-Efficient Fine-Tuning vs. Massive Multitask Training

We first assume we have access *only* to unlabeled task-specific data and cannot train on any target task labeled data. We sample 1000 unlabeled instances per dataset and retrieve the 500 nearest neighbors⁶ of each instance. We then train dataset-specific models on each of the retrieved sets. As seen in Table 1, our DEFT-XL models generally outperform⁷ T0-3B and other baselines, with a median relative improvement of 13% over T0-3B. We also see that base-sized models also improve over baselines in Table 1—the DEFT-base models have a median relative improvement of 8% over the random baseline. All DEFT models are trained on

³For example, ANLI instances were converted to '{premise} Question: {hypothesis} True, False, or Neither?', with the answers as 'true', 'false', or 'neither'.

⁴Sanh et al. (2021) report that they train T5-XL on at most 500K instances per prompted dataset in P3, which amounts to about 10% of the pool.

⁵We use Pyserini (Lin et al., 2021) with default settings for the BM25 index. We retrieve the same amount of data as the subsets retrieved by DEFT.

⁶We retrieve 2500 nearest neighbours for T5-base as more retrieved neighbors led to better performance.

⁷The exceptions WSC and RTE have small evaluation sets and large variance (see Appendix C), leading us to believe these differences are not significant.

Task	DEFT-XL	T0-3B	Rand-XL	Rand-Bal	T5-XL	BM25-XL	DEFT-base	Rand-base	T5-base	Maj. Class
CaseHold	37.2	30.9	19.0	38.7	11.4	27.9	18.9	17.5	11.4	6.6
DROP	31.0	27.4	24.3	27.6	11.3	22.6	21.3	18.0	4.0	-
QasperEv.	28.5	19.9	17.9	23.2	8.2	20.3	15.9	11.0	8.2	19.9
RTE	74.0	70.4	78.3	78.0	53.1	74.3	61.7	61.0	52.0	53.4
ANLI R1	39.8	35.0	35.3	40.0	32.9	37.5	29.6	33.3	32.9	33.4
ANLI R2	37.5	32.6	35.3	36.9	33.5	36.9	32.5	22.3	33.5	33.4
ANLI R3	41.4	35.3	38.0	41.7	33.8	41.1	31.6	33.1	32.7	33.5
CB	60.7	58.9	60.7	55.4	44.6	50.0	50.0	48.2	44.6	50.0
HellaSwag	33.1	28.2	27.4	29.3	23.0	28.7	25.9	25.0	23.0	25.7
StoryCloze	95.3	86.5	79.1	94.1	53.0	82.3	83.5	57.4	53.0	51.4
WinoGrande	50.6	50.0	49.2	49.2	50.8	50.1	50.8	50.1	50.8	50.4
WSC	39.4	50.0	47.1	46.2	36.3	36.5	42.3	36.5	36.3	63.5
COPA	95.0	74.0	80.0	88.0	60.0	79.0	66.0	44.0	60.0	55.0
WiC	54.9	51.1	51.4	57.5	51.7	51.9	49.4	50.0	51.7	50.0
Average	51.3	46.5	45.9	50.4	35.9	45.7	41.4	37.0	35.3	-

Table 1: Performance of XL (3B) and base size (~250 million) models across datasets. 'Rand' refers to performance of models trained on randomly chosen P3 subsets of equivalent size to the ones chosen by DEFT, with 'Rand-bal' using uniform random sampling across tasks for subset selection. 'T5' refers to performance of a non-finetuned T5 model. 'BM25' refers to models trained on subsets of equivalent size to DEFT subsets from P3 retrieved using BM25. DROP and QasperEv. Results are F1 scores, CaseHold micro F1, all else accuracy.

subsets of P3 consisting of 0.1–2% of all P3 data. This confirms our hypothesis that training on a well-chosen subset of P3 is more beneficial for target task performance than training on a uniform sample of all available data. We also note that using dense representations appears crucial, as using BM25 for retrieval underperforms most baselines. Our results suggest that a general language model encoder can still retrieve relevant cross-task neighbors, contrary to the claims made by Lin et al. (2022).

Remarkably, DEFT-XL outperforms the majority baselines on two target datasets (QasperEvidence, ANLI R2) where T0-3B does not, and DEFT-base on one (COPA). This observation further confirms that multitask models trained on uniformly sampled data might be suffering from negative interference between tasks.

We run a similar experiment with SuperNaturalInstructions (SNI; Wang et al., 2022), a recent instruction-tuning dataset, as our pool of multitask data⁸ and evaluate on a set of 12 diverse held-out test tasks. We use the same pool of data used to train Tk-Instruct (Wang et al., 2022), which consists of 100 examples from each English-language task in SNI. Notably, this means that DEFT has a much smaller pool of data to retrieve over compared to P3 (75K vs. 100M examples). We find in Table 2 that DEFT models are able to achieve performance similar to a model trained on all data,

Model	Avg. RougeL	Avg. # Training Sample				
DEFT-XL	49.2	3523				
Rand-XL	45.7	3523				
Tk-Instruct	50.7	75317				

Table 2: Performance of models over 12 held-out tasks from SNI. Models are trained on data retrieved from SNI (DEFT, Rand), or all SNI data (Tk-Instruct).

with each DEFT model only trained on 5% of the total available data. DEFT models also significantly outperform training on randomly-chosen subsets. See Appendix E for more details.

4.3 Few-shot Finetuning of DEFT Models

Next, we assume we are able to label a small number of task-specific examples, and further train our DEFT models. We reuse the XL-size models trained in Section 4.2 and further train them using the parameter-efficient IA3 on the few-shot data used by Liu et al. (2022). As seen in table 3, DEFT models with few-shot finetuning ('DEFT-Few (1kQ)') perform on average 7% better than T0-3B models with few-shot finetuning ('T0-3B+IA3'), with statistically significant gains on 5 datasets. This shows that DEFT models serve as better starting points for few-shot finetuning than T0-3B, providing similar or better performance across all datasets despite being exposed to much less training data. Notably, DEFT-Few significantly outperforms T0-3B+IA3 on WinoGrande, for which zero-shot DEFT did not significantly out-

⁸We use the split of SNI used by Wang et al. (2022) with only 100 train samples per task as our underlying pool for fair comparison with Tk-Instruct.

	T0-3B+IA3	T5+IA3	Rand+IA3	Rand-Bal+IA3	DEFT-Few (1kQ)	DEFT-Few (20-70Q)
RTE	$77.5_{2.0}$	$57.0_{4.3}$	$83.3_{1.1}$	82.9 _{1.0}	$79.4_{1.3}$	81.3 _{1.6}
ANLI R1	$44.9_{3.0}$	$39.6_{1.8}$	$43.3_{2.3}$	$46.5_{0.9}$	$47.3_{1.4}$	$47.3_{1.5}$
ANLI R2	$39.5_{1.7}$	$36.5_{1.4}$	$40.3_{1.6}$	$42.9_{1.8}$	$40.8_{2.8}$	$42.2_{2.7}$
ANLI R3	$40.2_{2.2}$	$34.8_{1.1}$	$39.3_{2.3}$	$\mathbf{44.3_{2.1}}$	$\mathbf{44.3_{2.1}}$	$42.9_{1.8}$
CB	$78.9_{3.9}$	$67.9_{2.5}$	$81.4_{3.5}$	$81.4_{2.0}$	$82.5_{2.6}$	$84.6_{4.3}$
HellaSwag	$34.7_{0.6}$	$27.5_{1.1}$	$38.1_{1.1}$	$42.1_{1.6}$	$42.5_{2.1}$	$45.9_{1.8}$
StoryCloze	$93.0_{0.6}$	$83.0_{3.1}$	$92.6_{0.8}$	$95.7_{0.3}$	$96.2_{0.2}$	$96.5_{0.2}$
WinoGrande	$50.6_{1.3}$	$49.8_{0.8}$	$51.4_{2.3}$	$54.0_{2.6}$	$\mathbf{55.9_{3.0}}$	$55.2_{3.1}$
WSC	$64.8_{3.5}$	$51.0_{1.0}$	$55.8_{3.0}$	$61.5_{5.3}$	$63.3_{5.2}$	$59.6_{3.8}$
COPA	$82.0_{2.7}$	$61.6_{4.2}$	$86.6_{1.7}$	$91.4_{3.0}$	$95.4_{1.5}$	$92.6_{2.2}$
WiC	$54.9_{1.9}$	$56.6_{3.0}$	$54.5_{2.4}$	$56.2_{2.2}$	$\mathbf{57.7_{2.9}}$	$57.4_{2.9}$
Average	60.1	51.4	60.6	63.6	64.1	64.1

Table 3: Performance of IA3 few-shot finetuned models using XL-size checkpoints. For all models we report the mean over 5 runs with the standard deviation as subscript. We report performance for DEFT-Few models using 1000 unlabeled queries ('1kQ') and few-shot queries ('20-70Q'). We find both iterations of DEFT-Few perform statistically significantly better (p < 0.5) than all baselines. See section 4.3 for details.

perform zero-shot T0-3B. These results suggest DEFT models are more amenable to few-shot fine-tuning than T0-3B. We also find that DEFT-few performs statistically significantly better than the strong Rand-Bal baseline with few-shot finetuning, further highlighting that DEFT is preferable for both zero and few-shot settings.

Few-shot retrieval In this experiment, we evaluate DEFT in a setting where we have access only to a small number of target-task labeled examples (exactly what is available to T0-3B+IA3), and no additional unlabeled examples. We construct 5 fewshot sets for each dataset, for each set retrieve crosstask neighbors using the few-shot data, finetune T5 models on the retrieved data, and then finally finetune using IA3 on the labeled few-shot data itself. To make up for the smaller query set, we retrieve the closest 2000 neighbors per query instance. As seen in Table 3, this still results in a model that outperforms T0-3B with few-shot tuning ('DEFT-Few (20-70Q)'), and overall achieves similar performance to DEFT-Few (1kQ). Crucially, this shows that DEFT followed by few-shot finetuning may be a better alternative to few-shot finetuning T0-3B even when both methods have exactly the same target-task information available.

5 Analysis

5.1 Cross-Task Retrieval

What gets retrieved? We analyse what source datasets get selected during retrieval for each evaluation dataset (see Appendix F, Figure 4). We find

that for most target datasets, the majority of source datasets are *not* selected, further strengthening our hypothesis that much of the massive multitask pool is not relevant to a given target task, and no single mixture of datasets is optimal for all target tasks. We additionally find that no more than 27% of all instances within any source dataset is retrieved, suggesting that our approach is also effective at finding relevant subsets of data *within* large datasets.

Retrieval hyperparameters When retrieving cross-task data, the amount and quality of data retrieved is highly dependent on the query size (i.e., the number of task-specific instances used for retrieval) and number of neighbors (i.e., the number of cross-task samples retrieved per task-specific instance). In Figure 2, we show the effect of varying both query size (sweeping from 32 to all training data) and the number of neighbors (sweeping from 1 to 5000) on dataset performance on RTE and CaseHold. We find that increasing the amount of data retrieved, whether through increasing the number of neighbors or query set size, results in improved performance up to a point, and then either plateaus or decreases, providing evidence for our hypothesis that using 'too much' data can result in reduced downstream performance due to negative interference.

What model should you use for retrieval? To determine the effect of of model size on indexing and retrieval, we train models using the cross-task neighbors retrieved by base and XL-size models when the query size and number of neighbors are

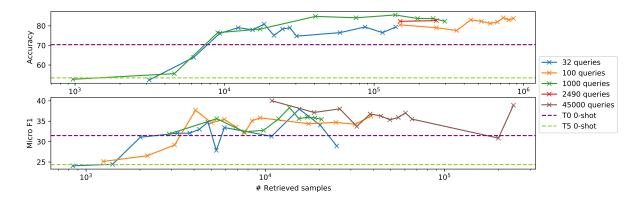


Figure 2: RTE accuracy (above) and CaseHold micro F1 (below) by number of P3 samples retrieved for DEFT-XL across a varying number of neighbors.

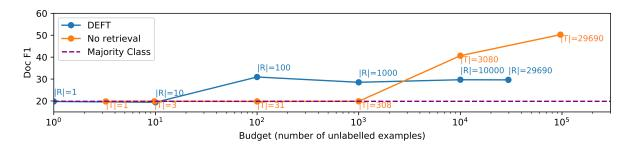


Figure 3: Performance of DEFT-XL and full-finetuning methods with the same annotation budget used for obtaining either labeled or unlabeled data for QasperEvidence. Unless one has a large annotation budget, collecting unlabeled examples is superior to collecting labelled ones. |R| and |T| refer to the size of the retrieval and train sets respectively. See Section 5.2 for details.

held constant. We find that using a larger (XL size) indexing model generally results in better performance, but this gap is much larger when training a base size model (8%) than when training XL-size models (1%), suggesting that smaller models benefit more from larger retrieval models. We provide detailed results in Appendix D.

Are prompts useful for retrieval? All P3 data is in a prompted format, where the input is made up of (a) the input instance and (b) a prompt that contains information about the task. Training on prompted data greatly aids zero-shot generalisation (Wei et al., 2021b; Sanh et al., 2021), but it is unclear how useful it is for retrieval. To examine this, we run experiments using SuperNaturalInstructions. We index and retrieve the data with and without instructions in the input and compare the performance after training on retrieved subsets. We find that retrieving without instructions outperforms retrieving with instructions by a small

margin, suggesting that DEFT relies more on instance information rather than task information for retrieval. We provide details in Appendix E.

5.2 Practicality of Assuming Access to Unlabeled Data

Contrary to prior work, our approach assumes access to unlabeled data. This is a practical assumption given that unlabeled data is often readily available or is far cheaper to acquire than labeled data. This is especially true for tasks such as Qasper or CaseHold, which require experts to carefully read (sometimes quite long) texts to provide labels. We argue that DEFT's use of unlabeled data can make it a cost-efficient method to obtain a well-performing task-specific model when the data labeling budget is limited.

We examine this by studying a scenario where QasperEvidence data was collected and assume we have access to P3 and DEFT to make efficient use of it. Obtaining labeled instances for QasperEvidence cost 3.25 times acquiring unlabeled (question-paragraph) instances.¹⁰ We com-

⁹We add instructions back into samples without them in order to isolate the effect of instructions on retrieval separate from their effect during finetuning.

¹⁰Based on an estimate provided by the authors of the

pare (Figure 3) performance on the test set of a T5-XL model trained on a varying number of labeled instances with a DEFT-XL model trained on cross-task nearest neighbors of 3.25 as many unlabeled instances. DEFT yields better results for smaller annotation budgets (< 1000 labelled examples), and underperforms models trained on thousands of labelled examples. This confirms our suggestion that DEFT is preferable to regular finetuning for limited data budgets. We also note the DEFT setup makes it easy to use target-task labeled data when available, as shown in Section 4.3.

6 Conclusion

In this work, we propose Data-Efficient FineTuning, a novel method for efficiently using multitask data by training task-specific models using only a small amount of unlabeled target task data. We use the unlabeled data to select subsets of the multitask data, and train models on these subsets. Our approach performs strongly even when as few as only 20 unlabeled examples are available, and is more effective than full-finetuning on labelled data when it is expensive to gather labelled data, or few (< 3000) labelled data points are available. DEFT models can outperform same-sized models trained on all available data (e.g., T0), despite being trained on significantly less data. Overall, our results strongly suggest that training on all available data, even with large models, is not always the optimal choice and that focusing on ways to better curate higherquality, smaller datasets is a better path forward.

Limitations

Our approach is based on the assumption of a limited data budget, and the observation that general multi-task training may not be the most efficient method when one cares about single target tasks. As such, DEFT is not applicable to "true" zero-shot settings where one has no information about the target task, since it relies on the existence of at least some unlabelled examples. Furthermore, for some tasks it may be possible to cheaply gather many examples for finetuning beyond the point where DEFT is useful. In some cases, gathering unlabelled examples may not be so much cheaper than gathering labelled examples that it is worth considering whether to gather unlabelled or labelled examples. Additionally, the recent rise of sparse

dataset. Questions were written after reading paper abstracts, and evidence selection required reading entire papers.

mixture-of-expert models (Shazeer et al., 2017; Fedus et al., 2022) may reduce the negative interference effect observed throughout our work, where DEFT models often outperform models trained on all multitask data and random subsets of the multitask data. Finally, we note that in pilot experiments we found that task diversity was a key element of strong held-out task performance. However, DEFT does not explicitly correct for task diversity, and we leave further exploration for extending DEFT to account for this to future work.

Ethics Statement

We believe that the impact of our work is largely positive, showing a case where we are able to achieve good results with significant reductions in the amount of data used to train a model. We hope that this encourages future work in data-efficiency, where we attempt to reduce the amount of data required to train an effective NLP model. Such research could aid in making the analysis of the data used to train models easier and cheaper, and reduce the training time and associated carbon cost (Strubell et al., 2020) of models. However, we note also that our work currently assumes access to a large pool of multitask data, making it data-efficient only when it comes to training models, and relies on large language models already pretrained over massive datasets.

References

Vamsi Aribandi, Yi Tay, Tal Schuster, Jinfeng Rao, Huaixiu Steven Zheng, Sanket Vaibhav Mehta, Honglei Zhuang, Vinh Q. Tran, Dara Bahri, Jianmo Ni, Jai Gupta, Kai Hui, Sebastian Ruder, and Donald Metzler. 2022. Ext5: Towards extreme multi-task scaling for transfer learning. In *International Conference on Learning Representations*.

Roy Bar Haim, Ido Dagan, Bill Dolan, Lisa Ferro, Danilo Giampiccolo, Bernardo Magnini, and Idan Szpektor. 2006. The second PASCAL recognising textual entailment challenge.

Luisa Bentivogli, Ido Dagan, Hoa Trang Dang, Danilo Giampiccolo, and Bernardo Magnini. 2009. The fifth PASCAL recognizing textual entailment challenge.

Tom Brown, Benjamin Mann, Nick Ryder, Melanie Subbiah, Jared D Kaplan, Prafulla Dhariwal, Arvind Neelakantan, Pranav Shyam, Girish Sastry, Amanda Askell, Sandhini Agarwal, Ariel Herbert-Voss, Gretchen Krueger, Tom Henighan, Rewon Child, Aditya Ramesh, Daniel Ziegler, Jeffrey Wu, Clemens Winter, Chris Hesse, Mark Chen, Eric Sigler, Mateusz Litwin, Scott Gray, Benjamin Chess, Jack

- Clark, Christopher Berner, Sam McCandlish, Alec Radford, Ilya Sutskever, and Dario Amodei. 2020. Language models are few-shot learners. In *Advances in Neural Information Processing Systems*, volume 33, pages 1877–1901. Curran Associates, Inc.
- Ilias Chalkidis, Abhik Jana, Dirk Hartung, Michael Bommarito, Ion Androutsopoulos, Daniel Martin Katz, and Nikolaos Aletras. 2022. Lexglue: A benchmark dataset for legal language understanding in english. In *Proceedings of the 60th Annual Meeting of the Association for Computational Linguistics*, Dubln, Ireland.
- Ido Dagan, Oren Glickman, and Bernardo Magnini. 2006. The PASCAL recognising textual entailment challenge. In *Machine learning challenges. evaluating predictive uncertainty, visual object classification, and recognising tectual entailment*, pages 177–190. Springer.
- Pradeep Dasigi, Kyle Lo, Iz Beltagy, Arman Cohan, Noah A. Smith, and Matt Gardner. 2021. A dataset of information-seeking questions and answers anchored in research papers. In *Proceedings of the 2021 Conference of the North American Chapter of the Association for Computational Linguistics: Human Language Technologies*, pages 4599–4610, Online. Association for Computational Linguistics.
- Marie-Catherine De Marneffe, Mandy Simons, and Judith Tonhauser. 2019. The Commitment-Bank: Investigating projection in naturally occurring discourse. To appear in proceedings of Sinn und Bedeutung 23. Data can be found at https://github.com/mcdm/CommitmentBank/.
- Dheeru Dua, Yizhong Wang, Pradeep Dasigi, Gabriel Stanovsky, Sameer Singh, and Matt Gardner. 2019. DROP: A reading comprehension benchmark requiring discrete reasoning over paragraphs. In Proceedings of the 2019 Conference of the North American Chapter of the Association for Computational Linguistics: Human Language Technologies, Volume 1 (Long and Short Papers), pages 2368–2378, Minneapolis, Minnesota. Association for Computational Linguistics.
- William Fedus, Barret Zoph, and Noam Shazeer. 2022. Switch transformers: Scaling to trillion parameter models with simple and efficient sparsity. *Journal of Machine Learning Research*, 23(120):1–39.
- Tiezheng Ge, Kaiming He, Qifa Ke, and Jian Sun. 2013. Optimized product quantization for approximate nearest neighbor search. In *Proceedings of the IEEE Conference on Computer Vision and Pattern Recognition*, pages 2946–2953.
- Danilo Giampiccolo, Bernardo Magnini, Ido Dagan, and Bill Dolan. 2007. The third PASCAL recognizing textual entailment challenge. In *Proceedings of the ACL-PASCAL workshop on textual entailment and paraphrasing*, pages 1–9. Association for Computational Linguistics.

- Suchin Gururangan, Ana Marasović, Swabha Swayamdipta, Kyle Lo, Iz Beltagy, Doug Downey, and Noah A. Smith. 2020. Don't stop pretraining: Adapt language models to domains and tasks. In *Proceedings of the 58th Annual Meeting of the Association for Computational Linguistics*, pages 8342–8360, Online. Association for Computational Linguistics.
- Kelvin Guu, Kenton Lee, Zora Tung, Panupong Pasupat, and Mingwei Chang. 2020. Retrieval augmented language model pre-training. In *International Conference on Machine Learning*, pages 3929–3938. PMI R
- Xiaochuang Han and Yulia Tsvetkov. 2022. Orca: Interpreting prompted language models via locating supporting data evidence in the ocean of pretraining data. *arXiv* preprint arXiv:2205.12600.
- Neil Houlsby, Andrei Giurgiu, Stanislaw Jastrzebski, Bruna Morrone, Quentin De Laroussilhe, Andrea Gesmundo, Mona Attariyan, and Sylvain Gelly. 2019. Parameter-efficient transfer learning for nlp. In *International Conference on Machine Learning*, pages 2790–2799. PMLR.
- Edward J Hu, Yelong Shen, Phillip Wallis, Zeyuan Allen-Zhu, Yuanzhi Li, Shean Wang, Lu Wang, and Weizhu Chen. 2021. Lora: Low-rank adaptation of large language models. *arXiv preprint arXiv:2106.09685*.
- Herve Jegou, Matthijs Douze, and Cordelia Schmid. 2010. Product quantization for nearest neighbor search. *IEEE transactions on pattern analysis and machine intelligence*, 33(1):117–128.
- Jeff Johnson, Matthijs Douze, and Hervé Jégou. 2019. Billion-scale similarity search with GPUs. *IEEE Transactions on Big Data*, 7(3):535–547.
- Urvashi Khandelwal, Omer Levy, Dan Jurafsky, Luke Zettlemoyer, and Mike Lewis. 2019. Generalization through memorization: Nearest neighbor language models. *arXiv preprint arXiv:1911.00172*.
- Daniel Khashabi, Sewon Min, Tushar Khot, Ashish Sabharwal, Oyvind Tafjord, Peter Clark, and Hannaneh Hajishirzi. 2020. UNIFIEDQA: Crossing format boundaries with a single QA system. In *Findings of the Association for Computational Linguistics: EMNLP 2020*, pages 1896–1907, Online. Association for Computational Linguistics.
- Diederik P. Kingma and Jimmy Ba. 2015. Adam: A method for stochastic optimization. In *ICLR* (*Poster*).
- Pang Wei Koh and Percy Liang. 2017. Understanding black-box predictions via influence functions. In *International conference on machine learning*, pages 1885–1894. PMLR.
- Po-Nien Kung, Sheng-Siang Yin, Yi-Cheng Chen, Tse-Hsuan Yang, and Yun-Nung Chen. 2021. Efficient multi-task auxiliary learning: Selecting auxiliary data

- by feature similarity. In *Proceedings of the 2021 Conference on Empirical Methods in Natural Language Processing*, pages 416–428, Online and Punta Cana, Dominican Republic. Association for Computational Linguistics.
- Brian Lester, Rami Al-Rfou, and Noah Constant. 2021. The power of scale for parameter-efficient prompt tuning. In *Proceedings of the 2021 Conference on Empirical Methods in Natural Language Processing*, pages 3045–3059, Online and Punta Cana, Dominican Republic. Association for Computational Linguistics.
- Hector J Levesque, Ernest Davis, and Leora Morgenstern. 2011. The Winograd schema challenge. In *AAAI Spring Symposium: Logical Formalizations of Commonsense Reasoning*, volume 46, page 47.
- Patrick Lewis, Ethan Perez, Aleksandra Piktus, Fabio Petroni, Vladimir Karpukhin, Naman Goyal, Heinrich Küttler, Mike Lewis, Wen-tau Yih, Tim Rocktäschel, et al. 2020. Retrieval-augmented generation for knowledge-intensive nlp tasks. *Advances in Neural Information Processing Systems*, 33:9459–9474.
- Bill Yuchen Lin, Kangmin Tan, Chris Miller, Beiwen Tian, and Xiang Ren. 2022. Unsupervised crosstask generalization via retrieval augmentation. *ArXiv*, abs/2204.07937.
- Jimmy Lin, Xueguang Ma, Sheng-Chieh Lin, Jheng-Hong Yang, Ronak Pradeep, and Rodrigo Nogueira. 2021. Pyserini: A Python toolkit for reproducible information retrieval research with sparse and dense representations. In *Proceedings of the 44th Annual International ACM SIGIR Conference on Research and Development in Information Retrieval (SIGIR 2021)*, pages 2356–2362.
- Haokun Liu, Derek Tam, Mohammed Muqeeth, Jay Mohta, Tenghao Huang, Mohit Bansal, and Colin Raffel. 2022. Few-shot parameter-efficient fine-tuning is better and cheaper than in-context learning. *arXiv* preprint arXiv:2205.05638.
- Yu A. Malkov and D. A. Yashunin. 2020. Efficient and robust approximate nearest neighbor search using hierarchical navigable small world graphs. *IEEE Transactions on Pattern Analysis and Machine Intelligence*, 42(4):824–836.
- Swaroop Mishra, Daniel Khashabi, Chitta Baral, and Hannaneh Hajishirzi. 2021. Natural instructions: Benchmarking generalization to new tasks from natural language instructions. *CoRR*, abs/2104.08773.
- Nasrin Mostafazadeh, Michael Roth, Annie Louis, Nathanael Chambers, and James Allen. 2017. Lsdsem 2017 shared task: The story cloze test. In Proceedings of the 2nd Workshop on Linking Models of Lexical, Sentential and Discourse-level Semantics, pages 46–51.

- Yixin Nie, Adina Williams, Emily Dinan, Mohit Bansal, Jason Weston, and Douwe Kiela. 2020. Adversarial NLI: A new benchmark for natural language understanding. In *Proceedings of the 58th Annual Meet*ing of the Association for Computational Linguistics, pages 4885–4901, Online. Association for Computational Linguistics.
- Pouya Pezeshkpour, Sarthak Jain, Byron C Wallace, and Sameer Singh. 2021. An empirical comparison of instance attribution methods for nlp. *arXiv preprint arXiv:2104.04128*.
- Jason Phang, Thibault Févry, and Samuel R. Bowman. 2018a. Sentence encoders on stilts: Supplementary training on intermediate labeled-data tasks. *ArXiv*, abs/1811.01088.
- Jason Phang, Thibault Févry, and Samuel R. Bowman. 2018b. Sentence encoders on stilts: Supplementary training on intermediate labeled-data tasks. *arXiv* preprint arXiv:1811.01088v2.
- Mohammad Taher Pilehvar and Jose Camacho-Collados. 2019. WiC: The word-in-context dataset for evaluating context-sensitive meaning representations. In *Proceedings of NAACL-HLT*.
- Clifton Poth, Jonas Pfeiffer, Andreas Rücklé, and Iryna Gurevych. 2021. What to pre-train on? Efficient intermediate task selection. In *Proceedings of the 2021 Conference on Empirical Methods in Natural Language Processing*, pages 10585–10605, Online and Punta Cana, Dominican Republic. Association for Computational Linguistics.
- Garima Pruthi, Frederick Liu, Satyen Kale, and Mukund Sundararajan. 2020. Estimating training data influence by tracing gradient descent. *Advances in Neural Information Processing Systems*, 33:19920–19930.
- Colin Raffel, Noam Shazeer, Adam Roberts, Katherine Lee, Sharan Narang, Michael Matena, Yanqi Zhou, Wei Li, Peter J Liu, et al. 2020. Exploring the limits of transfer learning with a unified text-to-text transformer. *Journal of Machine Learning Research*, 21(140):1–67.
- Stephen Robertson and Hugo Zaragoza. 2009. The probabilistic relevance framework: Bm25 and beyond. 3(4):333–389.
- Melissa Roemmele, Cosmin Adrian Bejan, and Andrew S. Gordon. 2011. Choice of plausible alternatives: An evaluation of commonsense causal reasoning. In 2011 AAAI Spring Symposium Series.
- Keisuke Sakaguchi, Ronan Le Bras, Chandra Bhagavatula, and Yejin Choi. 2021. Winogrande: An adversarial winograd schema challenge at scale. *Commun. ACM*, 64(9):99–106.
- Victor Sanh, Albert Webson, Colin Raffel, Stephen H Bach, Lintang Sutawika, Zaid Alyafeai, Antoine Chaffin, Arnaud Stiegler, Teven Le Scao, Arun

- Raja, et al. 2021. Multitask prompted training enables zero-shot task generalization. *arXiv preprint arXiv:2110.08207*.
- Noam Shazeer, *Azalia Mirhoseini, *Krzysztof Maziarz, Andy Davis, Quoc Le, Geoffrey Hinton, and Jeff Dean. 2017. Outrageously large neural networks: The sparsely-gated mixture-of-experts layer. In *International Conference on Learning Representations*
- Weijia Shi, Julian Michael, Suchin Gururangan, and Luke Zettlemoyer. 2022. Nearest neighbor zero-shot inference. *arXiv preprint arXiv:2205.13792*.
- Emma Strubell, Ananya Ganesh, and Andrew Mc-Callum. 2020. Energy and policy considerations for modern deep learning research. *Proceedings of the AAAI Conference on Artificial Intelligence*, 34(09):13693–13696.
- Tu Vu, Tong Wang, Tsendsuren Munkhdalai, Alessandro Sordoni, Adam Trischler, Andrew Mattarella-Micke, Subhransu Maji, and Mohit Iyyer. 2020. Exploring and predicting transferability across NLP tasks. In *Proceedings of the 2020 Conference on Empirical Methods in Natural Language Processing (EMNLP)*, pages 7882–7926, Online. Association for Computational Linguistics.
- Alex Wang, Yada Pruksachatkun, Nikita Nangia, Amanpreet Singh, Julian Michael, Felix Hill, Omer Levy, and Samuel R. Bowman. 2019. SuperGLUE: A stickier benchmark for general-purpose language understanding systems. *arXiv preprint* 1905.00537.
- Yizhong Wang, Swaroop Mishra, Pegah Alipoormolabashi, Yeganeh Kordi, Amirreza Mirzaei, Anjana Arunkumar, Arjun Ashok, Arut Selvan Dhanasekaran, Atharva Naik, David Stap, et al. 2022. Super-naturalinstructions:generalization via declarative instructions on 1600+ tasks. In *EMNLP*.
- Jason Wei, Maarten Bosma, Vincent Y Zhao, Kelvin Guu, Adams Wei Yu, Brian Lester, Nan Du, Andrew M Dai, and Quoc V Le. 2021a. Finetuned language models are zero-shot learners. *arXiv preprint arXiv:2109.01652*.
- Jason Wei, Chengyu Huang, Soroush Vosoughi, Yu Cheng, and Shiqi Xu. 2021b. Few-shot text classification with triplet networks, data augmentation, and curriculum learning. In *Proceedings of the 2021 Conference of the North American Chapter of the Association for Computational Linguistics: Human Language Technologies*, pages 5493–5500, Online. Association for Computational Linguistics.
- Chih-Kuan Yeh, Joon Kim, Ian En-Hsu Yen, and Pradeep K Ravikumar. 2018. Representer point selection for explaining deep neural networks. *Advances in neural information processing systems*, 31.
- Rowan Zellers, Ari Holtzman, Yonatan Bisk, Ali Farhadi, and Yejin Choi. 2019. Hellaswag: Can a machine really finish your sentence? In *Proceedings*

- of the 57th Annual Meeting of the Association for Computational Linguistics.
- Lucia Zheng, Neel Guha, Brandon R. Anderson, Peter Henderson, and Daniel E. Ho. 2021. When does pretraining help? assessing self-supervised learning for law and the casehold dataset of 53,000+ legal holdings. In *Proceedings of the Eighteenth International Conference on Artificial Intelligence and Law*, ICAIL '21, page 159–168, New York, NY, USA. Association for Computing Machinery.

A Compute Resources

We ran all experiments on a server with 8 80GB A100 GPUs. Most models took 7-10 hours to train on a single 80GB A100 GPU.

B Dataset Details

Sizes and Splits For each dataset used, we provide the number of retrieval and validation examples used in Table 4. We also indicate if the retrieval data was split from the validation or training split. Note any data used to retrieve is held out of the validation split to avoid information leakage. We additionally provide the number of shots used for each dataset. We follow the number of splits used by Liu et al. (2022) and use the data shared by the authors (available at https://github.com/r-three/t-few/tree/master/data/few_shot).

Prompts We list the prompts used for each dataset. $\{x\}$ indicates a space that is filled in by instance data.

- CaseHold: What is the correct holding statement for the following text? Text: {context}
 (A): {ending 1} (B): {ending 2} (C): {ending 3} (D): {ending 4} (E): {ending 5}
- **DROP**: Passage: {passage} Question: {question} Answer:
- **QasperEvidence**: Question: {question} Paragraph: {paragraph} Is the answer to the question in the paragraph? Answer Yes or No.
- RTE: {premise} Question: Does this imply that "{hypothesis}"? Yes or no?
- **ANLI**: {premise} Question: {hypothesis} True, False, or Neither?
- **CB**: {premise} Question: {hypothesis} True, False, or Neither?

Dataset	Retrieval	Eval	#Shots	Retrieval from
CaseHold (Zheng et al., 2021)	1000	2900	-	Validation
DROP (Dua et al., 2019)	1000	8535	-	Validation
QasperEvidence (Dasigi et al., 2021)	1000	43673	-	Validation
RTE*	1000	277	32	Train
ANLI R1 (Nie et al., 2020)	1000	1000	50	Train
ANLI R2 (Nie et al., 2020)	1000	1000	50	Train
ANLI R3 (Nie et al., 2020)	1000	1000	50	Train
CB (De Marneffe et al., 2019)	250	56	32	Train
HellaSwag (Zellers et al., 2019)	1000	10003	20	Train
StoryCloze (Mostafazadeh et al., 2017)	1000	1871	70	Train
WinoGrande (Sakaguchi et al., 2021)	1000	1767	50	Train
WSC (Levesque et al., 2011)	554	104	32	Train
COPA (Roemmele et al., 2011)	400	100	32	Train
WiC (Pilehvar and Camacho-Collados, 2019)	1000	638	32	Train

Table 4: Size of splits used for experiments across datasets. '#Shots' indicates the number of shots used in few-shot experiments, and 'retrieval from' indicates which split we selected retrieval data from. *Following SuperGLUE (Wang et al., 2019), RTE data is from RTE 1/2/3/5 (Dagan et al., 2006; Bar Haim et al., 2006; Giampiccolo et al., 2007; Bentivogli et al., 2009).

- HellaSwag: Complete the description with an appropriate ending: First, {context a} Then, {context b} ... (a) {ending 1} (b) {ending 2} (c) {ending 3} (d) {ending 4}
- **StoryCloze**: {input sentence 1} {input sentence 2} {input sentence 3} {input sentence 4} What is a possible continuation for the story given the following options? {answer 1} {answer 2}
- WinoGrande: {sentence} What does the _ in the above sentence refer to? {option1} or {option2}?
- WSC: Passage: {text} Question: In the passage above, does the pronoun '{span 1}' refer to '{span 2}'? Answer:
- COPA: {premise} As a consequence... Help me pick the more plausible option: - {choice 1} - {choice 2}
- WiC: {sentence 1} {sentence 2} Question: Is the word '{word}' used in the same sense in the two sentences above? Yes, No?

C Few-shot Results without IA3

For 'DEFT-Few (20-70Q)' in Table 3, we trained 5 models using DEFT (as we used 5 few-shot sets per dataset). In Table 5 we report the performance

of these models without IA3 training. Note we did not train few-shot models for CaseHold, QasperEvidence, or DROP, and so do not report results on these datasets. Notably, RTE, CB, and WSC all have quite large standard deviation (> 3.0), which suggests our improvements (or deterioration, for WSC) over T0-3B for these datasets may not be significant.

D Index Model Size Experiments

We explored mismatching the index model sizes, training XL size models on cross-task neighbor splits indexed and retrieved using T5-base, and vice-versa. We use a query size of 1000 and retrieve 500 neighbors per query instance. We present the results in Table 6.

E SuperNaturalInstructions Experiments

We use version 2.7 of the SuperNaturalInstructions dataset and use the official splits provided, with 100 samples per train and evaluation tasks. This results in a pool of 75,317 train examples. For evaluation, we randomly select one task per evaluation category in Table 5 of Wang et al. (2022). Task names are given in Table 7. We then generate **two** indices for retrieval: one where each sample is encoded including the task instruction, and one where each sample is encoded without any instruction. We then retrieve using the 100 unlabeled test

instances from each chosen evaluation task, matching the format used for the index (i.e., if we retrieve from the index with instructions, we encode our query data with instructions included). In order to isolate the effect of instructions on retrieval, after retrieving examples, we always train on the corresponding examples with instructions included (i.e., when we retrieve examples without using instructions, we add the instructions back into the inputs before finetuning). On average, we retrieve 3.5k training examples, roughly 5% of the total training data. Additionally, we finetune a T5-XL model using all available training data ('Tk-instruct'), and a random baseline using random subsets of the training data of the same size as the retrieved subsets ('Rand-XL').

We present our results in Table 8. We find that the instruction-augmented and no-instruction retrieval DEFT models achieve similar performance on average, although the no-instruction variant performs slightly higher. Both DEFT models significantly outperform the Rand-XL baseline, suggesting that the retrieval is still effective even when using a large pool of multitask data without instructions or prompts. However, we find that neither DEFT model significantly outperforms Tk-instruct, which we hypothesise is related to the significantly smaller size of SuperNaturalInstructions compared to P3. However, we note that our DEFT-XL models are trained on significantly less data than Tkinstruct, and training all 12 DEFT models is still cheaper than training the Tk-instruct model, using roughly 42,000 examples overall, roughly 56% of the data used to train Tk-instruct.

F Retrieved Data

We present a breakdown of the data retrieved for each task using DEFT in Figure 4.

Task	DEFT-Few (20-70Q)
RTE	$73.2_{4.0}$
ANLI R1	$36.1_{3.0}$
ANLI R2	$34.1_{0.9}$
ANLI R3	$40.6_{2.0}$
CB	$58.2_{10.5}$
HellaSwag	$34.1_{0.7}$
StoryCloze	$95.1_{0.3}$
WinoGrande	$50.6_{1.2}$
WSC	$51.0_{5.1}$
COPA	$87.8_{1.1}$
WiC	$50.8_{1.7}$
Average	55.6

Table 5: Performance of XL size models trained using DEFT with few-shot queries. We report the mean and standard deviation over 5 runs.

Train Model Size	Ba	ise	XL		
Index Model Size	Base	XL	Base	XL	
CaseHold	14.8	15.8	32.6	37.2	
DROP	20.8	21.3	30.4	31.0	
Qasper	15.7	18.0	23.3	28.5	
RTE	53.4	61.7	77.3	74.0	
ANLI R1	33.3	33.3	39.5	39.8	
ANLI R2	33.4	32.8	35.3	37.5	
ANLI R3	33.2	33.3	42.5	41.4	
CB	50.0	50.0	75.0	60.7	
HellaSwag	26.0	27.9	31.7	33.1	
StoryCloze	74.0	76.8	94.4	95.3	
WinoGrande	49.5	50.4	51.4	50.6	
WSC	41.4	42.3	43.3	39.4	
COPA	63.0	60.0	85.0	95.0	
WiC	48.8	48.3	49.5	54.9	
Average	39.8	42.8	50.8	51.3	

Table 6: Performance of DEFT models trained on cross-task neighbors retrieved using different-size models.

Evaluation Category	Task
Answerability	task020_mctaco_answerability_classification
Cause Effect Classification	task391_cod3s_cause_effect_classification
Coreference	task1391_winogrande_coreference_resolution
Data to Text	task957_e2e_data_to_text
Dialogue Act Recognition	task879_schema_guided_dstc8_dialogue_act_recognition
Entailment	task937_defeasible_nli_atomic_textual_entailment
Grammar Error Correction	task1557_jfleg_grammar_error_correction
Keyword Tagging	task613_liar_keyword_tagging
Overlap	task039_qasc_overlap_extraction
Question Rewriting	task670_ambigqa_question_rewriting
Title Generation	task1356_xlsum_title_generation
Word Analogy	task1155_bard_word_analogy

Table 7: List of tasks used for each evaluation category given in Table 8.

	DE	FT-XL			
Evaluation Category	Instr.	No Instr.	Rand	Tk-Instruct	
Answerability	48.0	48.0	49.0	47.0	
Cause Effect Classification	83.3	83.3	84.7	87.7	
Coreference	61.0	51.0	43.0	83.0	
Data to Text	34.0	34.4	33.4	37.9	
Dialogue Act Rec.	65.0	61.0	59.0	68.0	
Entailment	50.0	68.0	13.0	19.0	
Grammar Error Correction	86.3	84.8	84.7	84.8	
Keyword Tagging	17.4	17.6	19.2	13.3	
Overlap	17.7	20.2	22.3	17.8	
Question Rewriting	45.8	64.0	59.9	68.8	
Title Generation	21.4	20.9	20.3	20.4	
Word Analogy	60.0	41.0	60.0	61.3	
Average	49.2	49.5	45.7	50.7	

Table 8: Performance of XL-size models on 12 tasks from evaluation categories in Wang et al. (2022). All results are in RougeL. 'Instr.' and 'No Instr.' variants of DEFT-XL refer to models trained using subsets of SuperNaturalInstructions that were retrieved using instructions and without using instruction respectively.

				26	>			hellasw	<i>S</i>		96	1º	winograf	'ge	
	artii 1	anii Ji	anii 13	caseholi	%	colo	910B	ellasin	dasper	₹®	story cr	<i>v</i> ic	inogic	nec	⟨ ^o
															,
adversarial_qa	0.28	0.28	0.11	0.15	0.04	0.00	0.47	0.07	0.24	0.09	0.00	0.01	0.00	0.03	0.02
ag_news	0.02	0.03	0.15	0.00	0.03	0.00	0.01	0.00	0.00	0.27	0.00	0.00	0.00	0.00	0.04
amazon_polarity	0.04	0.03	0.03	0.01	0.02	0.00	0.00	0.08	0.04	0.02	0.00	0.00	0.00	0.00	0.04
app_reviews	0.00	0.00	0.00	0.00	0.00	0.00	0.00	0.00	0.00	0.00	0.00	0.00	0.00	0.00	0.04
cnn_dailymail_3.0.0	0.01	0.00	0.08	0.27	0.02	0.00	0.05	0.05	0.01	0.08	0.01	0.00	0.00	0.00	0.04
common_gen	0.00	0.00	0.00	0.00	0.00	0.00	0.00	0.00	0.00	0.00	0.00	0.03	0.05	0.01	0.04
cos_e_v1.11	0.00	0.00	0.00	0.00	0.02	0.53	0.00	0.01	0.01	0.00	0.00	0.01	0.02	0.01	0.01
cosmos_qa	0.00	0.00	0.07	0.00	0.26	0.02	0.00	0.22	0.01	0.00	0.32	0.00	0.02	0.18	0.04
dbpedia_14	0.09	0.10	0.01	0.00	0.00	0.00	0.00	0.00	0.00	0.00	0.00	0.00	0.00	0.00	0.04
dream	0.00	0.00	0.00	0.00	0.16	0.02	0.00	0.01	0.01	0.00	0.01	0.01	0.02	0.03	0.00
duorc_ParaphraseR(0.01	0.01	0.00	0.01	0.00	0.00	0.00	0.01	0.00	0.00	0.00	0.00	0.00	0.01	0.04
duorc_SelfRC	0.01	0.01	0.00	0.04	0.00	0.00	0.00	0.01	0.00	0.00	0.00	0.00	0.00	0.00	0.04
gigaword	0.00	0.00	0.00	0.00	0.00	0.00	0.00	0.00	0.00	0.01	0.00	0.00	0.00	0.00	0.04
glue_mrpc	0.00	0.00	0.01	0.00	0.00	0.00	0.00	0.00	0.00	0.03	0.00	0.05	0.02	0.02	0.00
glue_qqp	0.00	0.00	0.01	0.00	0.01	0.01	0.00	0.01	0.21	0.03	0.00	0.60	0.00	0.01	0.04
imdb	0.00	0.00	0.00	0.00	0.00	0.00	0.00	0.00	0.00	0.00	0.00	0.00	0.00	0.00	0.04
kilt_tasks_hotpotqa	0.18	0.19	0.06	0.00	0.00	0.00	0.00	0.00	0.00	0.01	0.00	0.00	0.00	0.00	0.04
multi_news	0.00	0.00	0.02	0.30	0.01	0.00	0.02	0.02	0.02	0.03	0.00	0.00	0.00	0.00	0.03
paws_labeled_final	0.08	0.06	0.03	0.00	0.02	0.00	0.00	0.00	0.05	0.09	0.00	0.11	0.09	0.13	0.04
qasc	0.00	0.00	0.01	0.00	0.03	0.02	0.00	0.00	0.03	0.02	0.00	0.06	0.06	0.05	0.01
quail	0.00	0.00	0.00	0.08	0.03	0.00	0.00	0.12	0.03	0.00	0.00	0.00	0.00	0.00	0.02
quarel	0.00	0.00	0.02	0.00	0.01	0.01	0.00	0.00	0.03	0.00	0.02	0.03	0.05	0.10	0.00
quartz	0.00	0.00	0.01	0.00	0.00	0.00	0.00	0.00	0.01	0.01	0.00	0.02	0.02	0.02	0.00
quoref	0.01	0.01	0.00	0.03	0.00	0.00	0.21	0.01	0.01	0.00	0.00	0.00	0.00	0.00	0.02
ropes	0.02	0.02	0.04	0.01	0.02	0.00	0.04	0.27	0.08	0.01	0.07	0.00	0.01	0.03	0.01
rotten_tomatoes	0.00	0.00	0.00	0.00	0.00	0.00	0.00	0.00	0.00	0.00	0.00	0.00	0.00	0.00	0.01
samsum	0.00	0.00	0.01	0.00	0.12	0.00	0.00	0.00	0.00	0.00	0.05	0.00	0.00	0.00	0.01
sciq	0.01	0.00	0.01	0.00	0.00	0.01	0.00	0.02	0.02	0.00	0.00	0.01	0.00	0.01	0.01
social_i_qa	0.00	0.00	0.05	0.00	0.17	0.39	0.00	0.05	0.01	0.01	0.52	0.03	0.62	0.32	0.02
trec	0.00	0.00	0.00	0.00	0.00	0.00	0.00	0.00	0.03	0.00	0.00	0.01	0.00	0.00	0.00
wiki_bio	0.00	0.01	0.00	0.00	0.00	0.00	0.00	0.00	0.00	0.00	0.00	0.00	0.00	0.00	0.04
wiki_hop_original	0.04	0.04	0.01	0.01	0.00	0.00	0.11	0.00	0.01	0.00	0.00	0.00	0.00	0.00	0.04
wiki_qa	0.17	0.18	0.11	0.01	0.02	0.00	0.00	0.00	0.15	0.13	0.00	0.01	0.00	0.01	0.01
wiqa	0.00	0.00	0.00	0.00	0.00	0.00	0.00	0.01	0.00	0.00	0.00	0.00	0.00	0.00	0.03
xsum	0.01	0.01	0.13	0.07	0.01	0.00	0.07	0.01	0.01	0.15	0.00	0.00	0.00	0.00	0.04
yelp_review_full	0.00	0.00	0.00	0.00	0.00	0.00	0.00	0.01	0.00	0.00	0.00	0.00	0.00	0.00	0.04

Figure 4: Proportion of the retrieved training data for each evaluation dataset (columns) that comes from each dataset in P3 (rows). The final column shows these values for all of P3.

G Retrieved Examples

For a single query from each dataset, we present the top two closest datapoints retrieved below. Content warning: some of these datapoints reference sensitive topics. Queries are chosen randomly. Answers are in *italics*.

RTE

Query: Thanks to a global ban on the ivory trade that was passed in 1989 by the Convention on International Trade in Endangered Species of Wild Fauna and Flora (CITES), the African elephant population may be reversing its spiral toward extinction\n Question: Does this imply that "The ban on ivory trade has been effective in protecting the elephant from extinction."? Yes or no?

Retrieved #1: Title: Dissappointed\n Review: The software works OK, but haven't gotten any more than three numbers on a draw six lottery after 8 months of trying. The biggest thing to watch out for is support, or lack of. If you rebuild your computer or buy a new one and have to re-install their software, you have to get another product ID from them. It took me almost two weeks of begging and a phone call (just an answering machine on their end) to get a response from them. I am coming up on a week of trying to get a response from them for a product ID for my new computer. Funny, because they responded the next day when I first baught the program and they had my money in hand!\n Does this product review convey a negative or positive sentiment? Negative Retrieved #2: You are considering whether to buy a product. You look at the reviews. Would the following review decrease or increase the chances of you buying the product?\n Review title: Amazon Rip Off\n Product review: What a huge waste of money. I paid \$\$\$ on this very site not but a month ago, now it is \$\$. Got it home, followed the instructions and the silly thing will not get but about a foot off the ground if that, and then it just falls over and beats itself into the ground. Don't waste your cash on this, give your kid a fifty dollar bill and let them light it on fire, they'll have for fun. decrease

ANLI R1

Query: Secrets of the Cryptkeeper's Haunted House was a children's Saturdaymorning game show that ran on CBS. It premiered on September 14, 1996 and lasted until August 23, 1997. It featured the Cryptkeeper of "Tales from the Crypt" (with John Kassir as the voice) now serving as an announcer. It is the last TV series in the "Tales From the Crypt" franchise.\n Question: The Secrets of the Crypt Keeper's House television show aired on CBS until 1997, and then was picked up and aired on NBC for an additional season. True, False, or Neither?

Retrieved #1: Is there a negative or positive tone to this product review?\n ===\n Title: Not quite as good as some others\n Review: This is a fair book, but it is not near as good as Peter O. Steiner's "Thursday Night Poker." Andy Nelson's book can't decide whether it is for beginners or advanced, so it tries to fit advanced technique into too short of space. It barely scratches the surface of any of the topics it brings up. When it doesn't do that, it simply says, "Play so tight that you don't even have to think. Fold 99% of your hands." That does not make for a fun night, in my opinion.\n Answer: Negative Retrieved #2: a delegation from the islamic resistance movement -lrb- hamas -rrb- left the gaza strip monday morning, heading for egypt to hear israel 's response regarding a cairo - mediated ceasefire. In a nutshell, hamas leaders leave to cairo for final ceasefire discussions

ANLI R2

Query: The Sea Wall (French: Un barrage contre le Pacifique) is a 2008 film by Cambodian director Rithy Panh in a French/Cambodian/Belgian co-production. The film opened on 7 January 2009 in France. It was adapted from the 1950 novel "The Sea Wall" by Marguerite Duras. The novel had previously been adapted as "This Angry Age" by René Clément in 1958.\n Question: Marguerite Duras directed the film. True, False, or Neither?

Retrieved #1: Title: Exactly what I had been looking for!\n Review: I've gone through two other iPod FM transmitters that I ended up giving away because the quality was less than desirable. After seeing this one pop up in my Quick Picks last week I decided to give it a try. I used it the very first evening I received it and I'm happy to say my search is over. As others noted, use a low FM frequency for the best results (87.9 in my area works well). I don't receive any interference and the music on my iPod comes through just like I expected. For the price, this is definitely the best deal out there.\n Is this product review negative? No

Retrieved #2: Based on this review, would the user recommend this product?\n===\n Review: My friend tried to commit suicide, and while he was bleeding to death, he was watching mtv, and the video for "Hold On" was playing, and he was like "yeah" and after he was done rocking out he got all inspired and called for an ambulance. And now he's still here, and he takes pills that make him tired, and everyone is careful to be very nice to him and be his best friend, even though we all secretly pity him. Thank you so much.\n Answer: *No*

ANLI R3

Query: Well, I think during the campaign, particularly now during this difficult period, we ought to be speaking with one voice, and I appreciate the way the administration has worked hard to calm the tensions. Like the vice president, I call on Chairman Arafat to have his people pull back to make the peace.\n Question: Chairman Arafat needs to pull back his people during this difficult time. True, False, or Neither?

Retrieved #1: Title: clinton pushes for greater diversity on wall street\n\n===\n\n Write an article with the given title: *u.s.* president bill clinton urged wall street brokers to pursue business in america 's economically distressed cities, saying it's an untapped market with more buying power than mexico.

Retrieved #2: You are considering whether to buy a product. You look at the reviews. Would the following review decrease or increase the chances of you buying the product?\n Review title: Mistake\n Product review: I didn't want to "purchase" Bars and Tones". It was a mistake to click on it. This review doesn't deserve so many words.\n decrease

WiC

Query: It may rain in which case the picnic will be canceled.\n A window case.\n Question: Is the word 'case' used in the same sense in the two sentences above? Yes, No?

Retrieved #1: Title: remains of ## exhumed from mass graves in eastern croatia\n\n===\n\n Write an article with the given title: thirty bodies believed to be croats killed by ethnic serbs at the outbreak of the ###-## serbo-croatian war in former yugoslavia have been exhumed from two mass graves in eastern croatia, an official said tuesday.

Retrieved #2: You are considering whether to buy a product. You look at the reviews. Would the following review decrease or increase the chances of you buying the product?\n Review title: For the 50-cent table\n Product review: My favorite author has run out of steam! His co-author does not, repete, does not have the Paterson style. After sampling this "tandemly"-written book, it becomes obvious that this is a time-waster. Even the editing is bad. I didn't feel guilty about not finishing it. It's headed for the community library's monthly book sale-fifty cent table.\n decrease

COPA

Query: The woman filed a restraining order against the man. As a consequence... \n Help me pick the more plausible option:\n- The man called her.\n- The man stalked her.

Retrieved #1: First sentence of the article: when christopher darden got a recent early-morning call from his publisher that his book "in contempt" had become no. # on the new york times best-seller list, he mumbled something like "ok," then rolled over and went back to sleep .\n\n Title: contempt does n't fill christopher darden

Retrieved #2: "Extract the answer to the following question from the movie plot. If the question isn't answerable, please output "Can't answer".\n Question: Who is the toy's leader and Andy's favorite toy?\n Title: Toy Story\n Movie plot: A boy called Andy Davis (voice: John Morris) uses his toys to act out a bank robbery. The bank is a cardboard box, the robber is Mr. Potato Head (voice: Don Rickles) assisted by Slinky Dog (voice: Jim Varney), and the bystanders include Bo Peep (voice: Annie Potts) and her sheep. The day is saved by cowboy doll Woody (voice: Tom Hanks) playing the sheriff, with help from Rex the dinosaur (voice: Wallace Shawn). Woody is the only toy who gets to say his own lines because he has a pull-string that makes him say things like "Reach for the sky!" and "You're my favorite deputy!"During the opening credits (soundtrack: Randy Newman's "You've Got a Friend in Me"), Andy takes Woody downstairs to find his mother (voice: Laurie Metcalf) decorating the dining room for his birthday party. He asks if they can leave the decorations up until they move, and his mom agrees. She says the guests will arrive soon and sends him back upstairs to get his baby sister Molly (voice: Hannah Unkrich), whose crib is in his room. Andy tosses Woody onto his bed before he pulls Molly out of her crib and carries her away. Woody and the other toys have seemed limp and inanimate up to this point, but as soon as Andy leaves the room, Woody sits up and expresses surprise that the birthday party is today. <cut for space> ...\n Woody

WSC

Query: Passage: Dan took the rear seat while Bill claimed the front because his "Dibs!" was quicker. \n Question: In the passage above, does the pronoun "his" refer to Dan?\n Answer:

Retrieved #1: Title: I want to READ it on my Kindle\n Review: Why can't I get the readable version of night for my kindle? I don't want the auidio version...Help! I downloaded it thinking that I would have the choice to read it or to listen to it but that was not the case at all. I'm extremely disappointed.\n Does this product review convey a negative or positive sentiment? Negative

Retrieved #2: You are considering whether to buy a product. You look at the reviews. Would the following review decrease or increase the chances of you buying the product?\n Review title: Look weird - feel great!\n Product review: These look so weird and also feel weird when you first put them on but they are so much fun. I love them for my yoga class, and sometimes wear them at night watching TV because the separation they give your toes is good for your feet overall. Try them... you'll become a fan too!\n increase

WinoGrande

Query: The phone of Donald is a lot better than Adam's because _ paid extra for his phone.\n What does the _ in the above sentence refer to? Donald or Adam?

Retrieved #1: Title: more than you expect\n Product review: The thing about these tillers is that they do things you might not think about. For instance, they're great for dealing with long-rooted weeds. You can hack your way down to the root, then pull up the plant and not leave a huge hole in the ground.\n Would you say this review depicts the product in a flattering or unflattering light?\n flattering

Retrieved #2: Title: purported statement from al-qaida-linked group says ultimatum against italy ends threatens attacks\n\===\n\n Write an article with the given title: a statement released sunday in the name of an al-qaida-linked group said the italian government has "dug its grave by its own hands" after it ignored a warning to withdraw its troops from iraq by aug. ##.

HellaSwag

Query: Complete the description with an appropriate ending:\n First, [header] How to make a butterfly out of plastic spoons [title] Gather the materials you will need for this project, listed below. [title] Put a craft cloth or some newspaper down on your working surface. [title] Cut the top portion of the four spoons off (leaving about half an inch of the handle left. Then, ...

Retrieved #1: Title: hmm...\n Review: I bought this costume in hopes of wearing for Halloween (last year). I had even separately purchased the duster (which I am now using to really dust things). Uhh... I tried it on (I got a X-Small) and its just big... the net piece (part of the dress with the dots) go all the way down to almost my knees. Which makes it awkward and not sexy at all- its just weird I tried tucking the net part in to my undies to hold it, but it just becomes supper puffyagain looks weird. I never wore it and its still brand new sitting in my closet somewhere. Maybe its just for my body- I am not sure, but the material isn't as great either compared to the picture. Def. does not look anything close to how the model looks in it. Sorry- this was not a good buy at all. The model sure looks good in it.\n Does this product review convey a negative or positive sentiment? Negative

Retrieved #2: What type of details about adolf heeb\n can be gathered from the following bio?\n\n Bio: adolf heeb -lrb- born 11 july 1940 -rrb- is a former cyclist and politician from liechtenstein \n he competed in the individual road race at the 1960 summer olympics \n he later served as a member of the landtag of liechtenstein and leader of the patriotic union party.

CB

Query: B: boy, he's a big one. A: he's pretty big. That's why it really surprises me, you know, that he hasn't come back, because, like I said, he's never gone away like this before, and, I would think, you know, I mean, he might could get hurt by a car or something. I don't know that he could really get killed that easily because he is so big.\n Question: he could really get killed that easily True, False, or Neither?

Summarize this doc-Retrieved #1: ument: Glen Water Limited also paid costs of \u00a31,600 to restore fish stocks in the Tall River near Richhill.\n About 250 metres of the river was affected when untreated sewage was discharged into it.\n It caused what was described as a moderatefish kill.\n Inspectors found a plume of untreated sewage coming from a discharge pipe at Richhill waste water treatment works in 2014.\n An investigation found that an üninterruptable power sourceät the plant had failed.\n In addition, a power cut to the alarm system meant staff were unaware of the problem.\n Glen Water Limited is based at Dartford in Kent.\n Under a 25-year public private partnership it has the contract for 25% of Northern Ireland's waste water treatment capacity.\n It operates and maintains nine treatment works or pumping stations up to 2032 in return for monthly payments.\n Summary: A company which treats sewage for NI Water under a public private partnership contract has been fined \u00a32,500 for polluting a County Armagh river.

Retrieved #2: Title: Good\n Review: Well, I'd say all of these songs are well constructed, dope lyrics whatever... but wth? all the basslines sound the same or what? Personally i prefer Violent By Design over this.\n Is this product review negative? *No*

StoryCloze

Query: Andy had always wanted a big kids bike. When he turned six Year's old he asked for a bike for his birthday. He did not know how to ride a bike. On Andy's birthday his mother gave him a bike. What is a possible continuation for the story given the following options ?\n - Andy cried for hours.\n - His dad taught him how to ride it.

Retrieved #1: Based on this review, would the user recommend this product?\n ===\n Review: I love most Neil Young but every fan knows that about one in three of his albums really sucks. After Greendale and Greatest hits, I'm very disapointed.\n Answer: *No*

Retrieved #2: hong kong share prices rose a mere #.## percent on late overseas buying thursday despite early profit-taking , dealers said .\n \n ===\n \n Given the above sentence, write its title: *hong kong shares close #.## percent firmer*

CaseHOLD

What is the correct holding Query: statement for the following text?\n Text: component of the res judicata doctrine. The Ohio Supreme Court held that the original criminal proceedings in Krahn were insufficient to invoke collateral estoppel in the later malpractice case because the claimed error by Krahn's criminal lawyer in plea negotiations was not " 'actually and necessarily litigated and determined' in the denial of her motion to vacate the criminal judgment against her." Krahn, 43 Ohio St.3d at 108, 538 N.E.2d 1058, quoting Goodson v. McDonough Power Equip., Inc. (1983), 2 Ohio St.3d 193, 195, 2 OBR 732, 443 N.E.2d 978. The Supreme Court by no means suggested that collateral estoppel was completely inapplicable in the context of a criminal conviction when, as here, matters genuinely were litigated and determined. Id. at 107, 538 N.E.2d 1058 (<HOLDING>). Decisions in Ohio other than Krahn relative \n (A): recognizing the doctrine of collateral estoppel in agency proceedings\n (B): holding that the facts prevent the invocation of collateral estoppel as a bar to krahns cause of action in this case\n (C): holding collateral estoppel elements met considering changed circumstances in the context of an exception to the general rule of collateral estoppel\n (D): recognizing the cause of action\n (E): holding that collateral estoppel applies to 1983 claims

Retrieved #1: Is there a negative or positive tone to this product review?\n ===\n Title: Too steep\n Review: I bought this for my dog who had back problems, it was way too steep and my dog had to jump about 3/4's of the way up to my bed because the measurement of the ramp on the description was incorrect. It totally defeated the purpose of my dog having to not jump. I had to go back to the stairs I had been using\n Answer: Negative

Retrieved #2: Write a title for this sentence: the fate of president barack obama 's top domestic priority – a remake of the u.s. health care system – now rests in the hands of a pivotal but deeply divided senate committee . \n \n Title: toughest test coming up for health care overhaul

DROP

Passage: Coming off their Query: overtime win at San Diego, the Broncos traveled to the Mall of America Field at the Hubert H. Humphrey Metrodome for an interconference duel with the Minnesota Vikings. The game's first points came from the Vikings, when defensive end Jared Allen tackled running back Willis McGahee in the end zone for a safety. The Broncos grabbed the lead when linebacker Mario Haggan returned an interception off Vikings' quarterback Christian Ponder 16 yards for a touchdown ... <cut for space> ... On the Broncos' next possession, McGahee rushed 24 yards for a touchdown and Tebow scrambled for a two-point conversion to tie the game at 29. The Vikings subsequently reclaimed the lead on Longwell's 39-yard field goal with 3:06 left in the game. The Broncos answered with kicker Matt Prater's 46-yard field goal with 1:33 left to tie the game at 32. On the Vikings' ensuing possession, Broncos' cornerback André Goodman returned an interception off Ponder to the Vikings' 15-yard line. Six plays later, Prater nailed the game-winning 23-yard field goal as time expired to give the Broncos their fifth consecutive win.\n Question: how many yards did longwell make?\n Answer:

Retrieved #2: Orton does not start against Ohio State Purdue quarterback Kyle Orton did not start Saturday #39;s game against Ohio State, though he was listed as available to play. Orton has been bothered by a right hip injury for the last month. \n \n Which of the following sections of a newspaper would this article likely appear in? World News, Sports, Business, or Science and Technology? *Sports*

Qasper

Query: Question: How big is Augmented LibriSpeech dataset? Paragraph: We introduce a multilingual speech-to-text translation corpus, CoVoST, for 11 languages into English, diversified with over 11,000 speakers and over 60 accents. We also provide baseline results, including, to our knowledge, the first end-to-end many-to-one multilingual model for spoken language translation. CoVoST is free to use with a CC0 license, and the additional Tatoeba evaluation samples are also CC-licensed. Is the answer to the question in the paragraph? Answer Yes or No.

Retrieved #1: Title: make your july # celebration sizzle\n \n ===\n \n Write an article with the given title: you have less than a week to get your fourth of july cookout menu set and we thought we'd help.

Retrieved #2: Title: A good idea...\n Review: that went terribly bad. I cannot comprehend how some of these "artists" were chosen for this. "Atlantic City" and "State Trooper" are embarrasing to say the least, but they sadly showcase what is now Nashville's finest. If Johnny Cash and Dar Williams recordings had not appeared on this CD, one star would have been too many. Thankfully, these mostly pathetic renderings cannot tarnish the greatness of Mr. Springsteen or his amazing album. Go get the original. You won't be sorry.\n Does this product review convey a negative or positive sentiment? Negative

A For every submission:

- ✓ A1. Did you describe the limitations of your work? Limitations section after conclusion (non-numbered).
- A2. Did you discuss any potential risks of your work? *Ethics Statement, non-numbered section.*
- A3. Do the abstract and introduction summarize the paper's main claims? *Abstract, Section 1 (introduction).*
- A4. Have you used AI writing assistants when working on this paper? *Left blank*.

B ☑ Did you use or create scientific artifacts?

Section 4, in which we discuss the models and indexes we create.

- ☑ B1. Did you cite the creators of artifacts you used? Primarily section 4.1, where we discuss experimental details.
- B2. Did you discuss the license or terms for use and / or distribution of any artifacts?

 All artefacts used were created and shared for research purposes, which we use them for. We refer readers to the papers introducing these artefacts for more details.
- B3. Did you discuss if your use of existing artifact(s) was consistent with their intended use, provided that it was specified? For the artifacts you create, do you specify intended use and whether that is compatible with the original access conditions (in particular, derivatives of data accessed for research purposes should not be used outside of research contexts)?

 We use these artefacts only for research purposes in this work.
- B4. Did you discuss the steps taken to check whether the data that was collected / used contains any information that names or uniquely identifies individual people or offensive content, and the steps taken to protect / anonymize it?
 - We do not create any new datasets or significantly alter the datasets we use, and make use only of extremely popular existing datasets.
- ☑ B5. Did you provide documentation of the artifacts, e.g., coverage of domains, languages, and linguistic phenomena, demographic groups represented, etc.?

 Some details are in Section 4.1, and more in Appendix B and F. We mainly report what tasks are in the multitask datasets we use.
- B6. Did you report relevant statistics like the number of examples, details of train / test / dev splits, etc. for the data that you used / created? Even for commonly-used benchmark datasets, include the number of examples in train / validation / test splits, as these provide necessary context for a reader to understand experimental results. For example, small differences in accuracy on large test sets may be significant, while on small test sets they may not be.

Some details are in Section 4.1, and more in Appendix B.

The Responsible NLP Checklist used at ACL 2023 is adopted from NAACL 2022, with the addition of a question on AI writing assistance.

C	Did	vou 1	·un	com	putation	al ex	periments	?
\mathbf{c}	 Diu	your	un	COIII	Julanon	ai ca	permitti	٠.

Primarily section 4

- C1. Did you report the number of parameters in the models used, the total computational budget (e.g., GPU hours), and computing infrastructure used? Section 4 contains experiments and their details, with details on the computing infrastructure in Appendix A.
- ✓ C2. Did you discuss the experimental setup, including hyperparameter search and best-found hyperparameter values?

 Section 4
- ☑ C3. Did you report descriptive statistics about your results (e.g., error bars around results, summary statistics from sets of experiments), and is it transparent whether you are reporting the max, mean, etc. or just a single run?

We report mean and standard deviation values for the few-shot experiments we run, and report this in section 4, and note statistically significant values. Due to the compute cost of full-finetuning 3B parameter models, we do not do this for our full-finetuning experiments

✓ C4. If you used existing packages (e.g., for preprocessing, for normalization, or for evaluation), did you report the implementation, model, and parameter settings used (e.g., NLTK, Spacy, ROUGE, etc.)?

Section 4.1 includes details on the packages and steps used for retrieval of the datasets we train on.

D Z Did you use human annotators (e.g., crowdworkers) or research with human participants? *Left blank*.

D1. Did you report the full text of instructions given to participants, including e.g., screenshots, disclaimers of any risks to participants or annotators, etc.? <i>No response.</i>
D2. Did you report information about how you recruited (e.g., crowdsourcing platform, students) and paid participants, and discuss if such payment is adequate given the participants' demographic (e.g., country of residence)? <i>No response.</i>
D3. Did you discuss whether and how consent was obtained from people whose data you're using/curating? For example, if you collected data via crowdsourcing, did your instructions to crowdworkers explain how the data would be used? <i>No response.</i>
D4. Was the data collection protocol approved (or determined exempt) by an ethics review board? <i>No response.</i>
D5. Did you report the basic demographic and geographic characteristics of the annotator population that is the source of the data? <i>No response.</i>