# Serial Contrastive Knowledge Distillation for Continual Few-shot Relation Extraction

# Xinyi Wang<sup>†</sup> Zitao Wang<sup>†</sup> Wei Hu<sup>†,‡,\*</sup>

† State Key Laboratory for Novel Software Technology, Nanjing University, China † National Institute of Healthcare Data Science, Nanjing University, China {xywang,ztwang}.nju@gmail.com, whu@nju.edu.cn

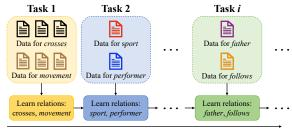
### **Abstract**

Continual few-shot relation extraction (RE) aims to continuously train a model for new relations with few labeled training data, of which the major challenges are the catastrophic forgetting of old relations and the overfitting caused by data sparsity. In this paper, we propose a new model, namely SCKD, to accomplish the continual few-shot RE task. Specifically, we design serial knowledge distillation to preserve the prior knowledge from previous models and conduct contrastive learning with pseudo samples to keep the representations of samples in different relations sufficiently distinguishable. Our experiments on two benchmark datasets validate the effectiveness of SCKD for continual few-shot RE and its superiority in knowledge transfer and memory utilization over stateof-the-art models.

# 1 Introduction

Relation extraction (RE) aims to recognize the semantic relations between entities in texts, which is widely applied in many downstream tasks such as language understanding and knowledge graph construction. Conventional studies (Zeng et al., 2014; Heist and Paulheim, 2017; Zhang et al., 2018) mainly assume a fixed pre-defined relation set and train on a fixed dataset. However, they cannot work well with the new relations that continue emerging in some real-world scenarios of RE. Continual RE (Wang et al., 2019; Han et al., 2020; Wu et al., 2021) was proposed as a new paradigm to solve this situation, which applies the idea of continual learning (Parisi et al., 2019) to the field of RE.

Compared with conventional RE, continual RE is more challenging. It requires the model to learn emerging relations while maintaining a stable and accurate classification of old relations, i.e., the so-called *catastrophic forgetting* problem (Thrun and Mitchell, 1995; French, 1999), which refers to the



Continually learn new relations

Figure 1: Continual few-shot RE paradigm

severe loss of prior knowledge during the model is learning new tasks. Recent continual learning works leverage the regularization-based models, the architecture-based models, and the memory-based models to alleviate catastrophic forgetting. Several studies (Wang et al., 2019; Sun et al., 2020) have shown that the memory-based models are more promising for NLP tasks, and a number of memory-based continual RE models (Cui et al., 2021; Zhao et al., 2022; Hu et al., 2022; Zhang et al., 2022) have made significant progress.

In real life, the shortage of labeled training data for relations is an unavoidable problem, especially severe in emerging relations. Therefore, the continual few-shot RE paradigm (Qin and Joty, 2022) was proposed to simulate real human learning scenarios, where new knowledge can be acquired from a small number of new samples. As illustrated in Figure 1, the continual few-shot RE paradigm expects the model to continuously learn new relations through abundant training data only for the first task, but through sparse training data for all subsequent tasks. Thus, the model needs to identify the growing relations well with few labeled data for them while retaining the knowledge on old relations without re-training from scratch. As relations grow, the confusion about relation representations leads to catastrophic forgetting. In continual fewshot RE, catastrophic forgetting becomes more severe since the few samples of new relations may

<sup>\*</sup> Corresponding author

not be representative for these relations. The possibility of confusion between relation representations greatly increases. Since the emerging relations are few-shot, the problem of *overfitting* becomes another key challenge in the continual few-shot RE task. The overfitting for samples in few-shot tasks aggravates the model's forgetting of prior knowledge as well. Existing few-shot learning works (Fan et al., 2019; Gao et al., 2019a; Obamuyide and Vlachos, 2019; Geng et al., 2020) are worthy of reference by continual few-shot RE models to ensure good generalization.

Inspired by knowledge distillation (Hinton et al., 2015) to transfer knowledge well and contrastive learning (Wu et al., 2018) to constrain representations explicitly, we propose SCKD, a model built with serial contrastive knowledge distillation for continual few-shot RE. Through it, we tackle the aforementioned two key challenges. First, how to alleviate the problem of catastrophic forgetting? SCKD follows the memory-based methods for continual learning and preserves a few typical samples from previous tasks. Furthermore, we present serial knowledge distillation to preserve the prior knowledge from previous models and conduct contrastive learning to keep the representations of samples in different relations sufficiently distinguishable. Second, how to mitigate the negative impact of overfitting caused by sparse samples? We leverage bidirectional data augmentation between memory and current tasks to obtain more samples for few-shot relations. The pseudo samples generated in serial contrastive knowledge distillation can help prevent overfitting as well.

In summary, our main contributions are twofold:

- We propose SCKD, a novel model built with serial contrastive knowledge distillation for resolving the continual few-shot RE task. With the proposed serial knowledge distillation and contrastive learning with pseudo samples, our SCKD can take full advantage of memory and effectively alleviate the problems of catastrophic forgetting and overfitting under considerably few memorized samples.
- We perform extensive experiments on two benchmark datasets FewRel (Han et al., 2018) and TACRED (Zhang et al., 2017). The results demonstrate the superiority of SCKD over the state-of-the-art continual (few-shot) RE models. Furthermore, the proposed data

augmentation, serial knowledge distillation, and contrastive learning all contribute to performance improvement.

#### 2 Related Work

In this section, we review related work on continual RE and few-shot RE.

**Continual RE.** The goal of continual learning is to accomplish new tasks sequentially without catastrophically forgetting the acquired knowledge from previous tasks. For continual RE, RP-CRE (Cui et al., 2021) refines sample embeddings for prediction with the generated relation prototypes from memory. However, its relation prototype calculation is sensitive to typical samples. CRL (Zhao et al., 2022) introduces supervised contrastive learning and knowledge distillation to generate sample representations when replaying memory. It narrows the representations of samples belonging to the same relation through supervised contrastive learning but fails to keep the representations of samples in different relations far away to avoid confusion. Besides, knowledge distillation between prototypes calculated by averaging sample representations may lose some features of specific samples. CRECL (Hu et al., 2022) contrasts a given sample with all the candidate relation prototypes stored in memory by a contrastive network. It faces the same problem as RP-CRE on typical samples for computing relation prototypes. Conducting contrastive learning only with relation prototypes may not guarantee the differences between sample representations belonging to different relations. KIP-Framework (Zhang et al., 2022) generates knowledge-infused relation prototypes to leverage the relational knowledge from pre-trained language models with prompt tuning. Compared with other models, KIP-Framework needs extra knowledge such as relation descriptions, and its overall procedure is more time-consuming. All these works rely on plenty of training data for learning new relations and large memory for retaining prior knowledge. In contrast, our model only needs a few training samples to learn new relations well through bidirectional data augmentation and the generated pseudo samples from relation prototypes. Furthermore, our model can avoid catastrophic forgetting under limited memory through serial knowledge distillation and contrastive learning.

As far as we know, ERDA (Qin and Joty, 2022) is the only work addressing continual few-shot RE.

It imposes relational constraints in the embedding space and generates new training data from unlabeled text. However, our model does not need to import extra data like ERDA. Instead, it generates pseudo samples from relation prototypes and augments training data by modifying original samples to alleviate the overfitting problem.

Few-shot RE. Few-shot learning aims to leverage only a few novel samples to adapt the model for solving tasks. For few-shot RE, its goal is to enable the model to quickly learn the characteristics of relations with very few samples, so as to accurately classify these relations. At present, there are two main lines of work: (1) The metric learning methods (Fan et al., 2019; Gao et al., 2019a) use various metric functions (e.g., the Euclidean or Cosine distance) learned from prior knowledge to map the input into a subspace so that they can distinguish similar and dissimilar sample pairs easily to assign the relation labels. (2) The meta-learning methods (Obamuyide and Vlachos, 2019; Geng et al., 2020) learn general relation classification experience from the meta-training stage and leverage the experience to quickly converge on specific relation extraction during the meta-testing stage. In this paper, our problem setting is different from the above few-shot RE works, as we expect the model to continuously learn new few-shot relations instead of conducting the few-shot relation learning just once. Furthermore, these few-shot RE works do not have the capacity for continual learning.

### 3 Methodology

#### 3.1 Task Definition

The objective of RE is to identify the relations between entity mentions in sentences. Continual RE aims to accomplish a sequence of J RE tasks  $\{T_1, T_2, \ldots, T_J\}$ , where each task  $T_j$  has its own dataset  $D_j$  and relation set  $R_j$ . The relation sets of different tasks are disjoint. Once finishing  $T_j$ ,  $D_j$  is no longer available for future learning, and the model is assessed on all previous tasks  $\{T_1, \ldots, T_j\}$  for identifying  $\tilde{R}_j = \bigcup_{i=1}^j R_i$ . Also, the trained model serves as the base model for the subsequent task  $T_{j+1}$ .

In real-world scenarios, labeled training data for new tasks are often limited. Therefore, we define the continual few-shot RE task in this paper, where only the first task  $T_1$  has abundant data for model training and the subsequent tasks are all few-shot.

Let N be the relation number of each few-shot task and K be the sample number of each relation, the task can be called N-way-K-shot. A continual few-shot RE model is expected to perform well on all historical few-shot and non-few-shot tasks.

#### 3.2 Our Framework

Algorithm 1 shows the end-to-end training for task  $T_j$ , with the model  $\Phi_{j-1}$  previously trained. Following the memory-based methods for continual learning (Lopez-Paz and Ranzato, 2017; Chaudhry et al., 2019), we use a memory  $\tilde{M}_{j-1}$  to preserve a few samples in all previous tasks  $\{T_1,\ldots,T_{j-1}\}$ .

- 1. **Initialization** (Line 1). The current model  $\Phi_j$  inherits the parameters of  $\Phi_{j-1}$ , except for  $\Phi_1$  randomly initialized. We adapt  $\Phi_j$  on  $D_j$  to learn the knowledge of new relations in  $T_k$ .
- 2. **Prototype generation** (Lines 2–6). Inspired by (Han et al., 2020; Cui et al., 2021), we apply the k-means algorithm to select L typical samples from  $D_j$  for every relation  $r \in R_j$ , which constitute a memory  $M_r$ . The memory for the current task is  $M_j = \bigcup_{r \in R_j} M_r$ , and the overall memory for all observed relations until now is  $\tilde{M}_j = \tilde{M}_{j-1} \cup M_j$ . Then, we generate a prototype  $\mathbf{p}_r$  for each  $r \in \tilde{R}_j$ .
- 3. **Data augmentation** (Line 7). To cope with the scarcity of samples, we conduct bidirectional data augmentation between  $D_j$  and  $\tilde{M}_j$ . By measuring the similarity between entities in samples, we generate an augmented dataset  $D_j^*$  and an augmented memory  $\tilde{M}_j^*$  by mutual replacement between similar entities.
- 4. Serial Contrastive Knowledge Distillation (Lines 8–10). We construct a set of pseudo samples based on the prototype set. Then, we carry out serial contrastive knowledge distillation with the pseudo samples on  $D_j^*$  and on  $\tilde{M}_j^*$ , respectively, making the sample representations in different relations distinguishable and preserve the prior knowledge for identifying the relations in previous tasks well.

We detail the procedure in the subsections below.

### 3.3 Initialization for New Task

To adapt the model for the new task  $T_j$ , we perform a simple multi-classification task on dataset  $D_j$ .

Specifically, for a sample x in  $T_j$ , we use special tokens  $[E_1]$  and  $[E_2]$  to denote the start positions of

# **Algorithm 1:** Training procedure for $T_j$

Input:  $\Phi_{j-1}$ ,  $\tilde{R}_{j-1}$ ,  $\tilde{M}_{j-1}$ ,  $D_j$ ,  $R_j$ Output:  $\Phi_j, M_j$ 

1 initialize  $\Phi_j$  from  $\Phi_{j-1}$ , and adapt it on  $D_j$ ;

2  $\tilde{M}_j \leftarrow \tilde{M}_{j-1};$ 3 foreach  $r \in R_j$  do

4 pick L samples in  $D_j$ , and add into  $\tilde{M}_j$ ;

5  $\tilde{R}_{j} \leftarrow \tilde{R}_{j-1} \cup R_{j}$ ;

6 generate prototype set  $\tilde{P}_j$  based on  $\tilde{M}_j$ ;

7 generate augmented dataset  $D_i^*$  and memory  $\tilde{M}_{i}^{*}$  by mutual replacement;

8 generate pseudo sample set  $\tilde{S}_i$  based on  $\tilde{P}_i$ ;

9 update  $\Phi_j$  by serial contrast. knowl. distill. // re-train current task on  $D_i^*, S_j$ ;

10 update  $\Phi_i$  by serial contrast. knowl. distill.

on  $\tilde{M}_{i}^{*}, \tilde{S}_{j}$ ; // memory replay

two entities in x, respectively. Then, we obtain the representations of special tokens using the BERT encoder (Devlin et al., 2019). Next, the feature of sample x, denoted by  $\mathbf{f}_x$ , is defined as the concatenation of token representations of  $[E_1]$  and  $[E_2]$ . We obtain the hidden representation  $h_x$  of x as

$$\mathbf{h}_x = \mathrm{LN}(\mathbf{W}\,\mathrm{Dropout}(\mathbf{f}_x) + \mathbf{b}),$$
 (1)

where  $\mathbf{W} \in \mathbb{R}^{d \times 2h}$  and  $\mathbf{b} \in \mathbb{R}^d$  are two trainable parameters. d is the dimension of hidden layers. h is the dimension of BERT hidden representations.  $LN(\cdot)$  is the layer normalization operation.

Finally, based on  $h_x$ , we use the linear softmax classifier to predict the relation label. The classification loss,  $\mathcal{L}_{csf}$ , is defined as

$$\mathcal{L}_{csf} = -\frac{1}{|D_j|} \sum_{x \in D_j} \sum_{r=1}^{|R_j|} y_{x,r} \cdot \log P_{x,r}, \quad (2)$$

where  $y_{x,r} \in \{0,1\}$  indicates whether x's true label is r.  $P_{x,r}$  denotes the r-th entry in x's probability distribution calculated by the classifier.

#### **Prototype Generation**

After the initial adaption above, we pick L typical samples for each relation  $r \in R_i$  to form memory  $M_r$ . We leverage the k-means algorithm upon the hidden representations of r's samples, where the number of clusters equals the number of samples that need to be stored for representing r. Then, in each cluster, the sample closest to the centroid is chosen as one typical sample.

To obtain the prototype  $\mathbf{p}_r$  for r, we average the hidden representations of L typical samples in  $M_r$ :

$$\mathbf{p}_r = \frac{1}{L} \sum_{x \in M_r} \mathbf{h}_x. \tag{3}$$

The prototype set  $\tilde{P}_j$  stores the prototypes of all relations in  $\tilde{R}_j$ , i.e.,  $\tilde{P}_j = \bigcup_{r \in \tilde{R}_j} \{\mathbf{p}_r\}$ .

# **Bidirectional Data Augmentation**

For a sample x in  $D_j$  or  $M_j$ , the token representations of  $[E_1]$  and  $[E_2]$  generated by BERT are used as the representations of corresponding entities. We obtain the entity representations from all samples and calculate the cosine similarity between the representations of any two different entities. Once the similarity exceeds a threshold  $\tau$ , we replace each of the two entities in the original sample with the other entity. Our intuition is that one certain entity in a sentence is replaced by its close entity with everything else unchanged, the relation represented by the sentence is unlikely to change much. For example, "The route crosses the Minnesota River at the Cedar Avenue Bridge." and "The route crosses the River MNR at the Cedar Avenue Bridge." have the same relation "crosses". We assign the same relation label to the new samples as their original samples and store them together as the augmented dataset  $D_i^*$  and the augmented memory  $M_i^*$ .

#### **Serial Contrastive Knowledge Distillation**

Knowledge distillation (Hinton et al., 2015; Cao et al., 2020) has demonstrated its effectiveness in transferring knowledge. In this paper, we propose a serial contrastive knowledge distillation method to leverage the knowledge from the previous RE model to guide the training of the current model. The procedure of serial contrastive knowledge distillation is depicted in Figure 2. We detail it below.

**Feature distillation.** In this step, we expect the encoder of the current model to extract similar features with the previous model. For a sample x, let  $\mathbf{f}_x^{j-1}$  and  $\mathbf{f}_x^j$  be x's features extracted by the previous model  $\Phi_{i-1}$  and the current model  $\Phi_i$ , respectively. We propose a feature distillation loss to enforce the extracted features unbiased towards new relations:

$$\mathcal{L}_{\text{fd}} = \frac{1}{|\tilde{M}_j^*|} \sum_{x \in \tilde{M}_j^*} \left( 1 - (\mathbf{f}_x^{j-1})^\top \mathbf{f}_x^j \right). \tag{4}$$

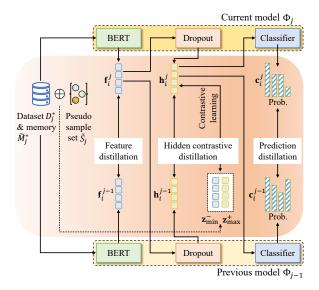


Figure 2: Procedure of serial contrastive knowledge distillation.

**Pseudo samples generation.** We attempt to construct pseudo samples for all the observed relations, which are used in the next hidden contrastive distillation step. Specifically, we assume the sample representations of relations follow the Gaussian distribution with the corresponding prototypes as their average values. The construction of pseudo samples is based on prototype set  $\tilde{P}_j$ , and one pseudo sample for r can be constructed as follows:

$$\mathbf{s}_r = \mathbf{p}_r + \eta \cdot \delta_r,\tag{5}$$

where  $\eta \sim \mathcal{N}(0,1)$  is a standard Gaussian noise, and  $\delta_r$  is the root of the diagonal covariance based on the hidden representations of all r's samples when r first appears in the relation set of one task. The diagonal covariance consists of the variance in each dimension, which can describe the differences in each dimension of the sample representations belonging to that relation. We multiply the Gaussian noise with the root of the diagonal covariance and add the result to the prototype representation for generating pseudo samples. In this way, the generated samples can more closely match the real samples of the relation rather than random. We repeat the above operation n times for each relation in  $\{T_1, \ldots, T_j\}$  and store the constructed pseudo samples in the pseudo sample set  $S_i$ .

**Hidden contrastive distillation.** In this step, we expect the current model to obtain similar hidden representations with the previous model. We also want to keep the hidden representations of samples in different relations distinguishable.

First, we consider the distillation between sample hidden representations. We feed a sample x's feature  $\mathbf{f}_x^j$  into the dropout layers of the previous model  $\Phi_{j-1}$  and the current model  $\Phi_j$  to obtain the hidden representations, which are denoted by  $\mathbf{h}_x^{j-1}$  and  $\mathbf{h}_x^j$ , respectively. Then, we formulate the representation distillation loss as follows:

$$\mathcal{L}_{\text{rd}} = \frac{1}{|\tilde{M}_j^*|} \sum_{x \in \tilde{M}_j^*} \left( 1 - (\mathbf{h}_x^{j-1})^\top \mathbf{h}_x^j \right). \quad (6)$$

Moreover, based on the previously-constructed pseudo samples and the real samples from the training data, we conduct contrastive learning to make the hidden representations of samples for different relations as distinct as possible, which can enhance the knowledge distillation. To achieve this, we mine hard positives and hard negatives with previous representations while contrasting them with current representations, which can ensure that the current model can obtain similar representations as the previous model. We put forward a distillation triplet loss function:

$$\mathcal{L}_{dtr} = \frac{1}{|\tilde{M}_{j}^{*}|} \sum_{x \in \tilde{M}_{j}^{*}} \max \left(0, ||\mathbf{h}_{x}^{j} - \mathbf{z}_{\max}^{+}||_{2} - ||\mathbf{h}_{x}^{j} - \mathbf{z}_{\min}^{-}||_{2}\right),$$

$$(7)$$

where  $\mathbf{z}_{\max}^+$  and  $\mathbf{z}_{\min}^-$  are selected through  $\mathbf{h}_x^{j-1}$ .  $\mathbf{z}_{\max}^+$  is the representation farthest from  $\mathbf{h}_x^{j-1}$  in all sample representations that belong to the same relation with x, and  $\mathbf{z}_{\min}^-$  is the representation nearest from  $\mathbf{h}_x^{j-1}$  in all sample representations that belong to the different relations with x.

Overall, the loss function for hidden contrastive distillation is defined as

$$\mathcal{L}_{hcd} = \mathcal{L}_{rd} + \mathcal{L}_{dtr}.$$
 (8)

**Prediction distillation.** In this step, we expect the classifier of the current model to predict similar probability distributions with the classifier of the previous model on the previous relation set. For a sample x's hidden representation  $\mathbf{h}_x^j$ , the output logits of the previous model are  $\mathbf{o}_x^{j-1} = \left[o_{x,1}^{j-1},\ldots,o_{x,|\tilde{R}_{j-1}|}^{j-1}\right]$  while the logits of the current model are  $\mathbf{o}_x^j = \left[o_{x,1}^j,\ldots,o_{x,|\tilde{R}_{j-1}|}^j,\ldots,o_{x,|\tilde{R}_{j-1}|}^j\right]$ .

We propose a prediction distillation loss function:

$$\mathcal{L}_{pd} = -\frac{1}{|\tilde{M}_{j}^{*}|} \sum_{x \in \tilde{M}_{j}^{*}} \sum_{r=1}^{|\tilde{R}_{j-1}|} \mathbf{c}_{x,r}^{j-1} \log \mathbf{c}_{x,r}^{j}, \tag{9}$$

$$\mathbf{c}_{x,r}^{j-1} = \frac{\exp\left(\frac{\mathbf{o}_{x,r}^{j-1}}{T}\right)}{\sum_{l=1}^{|\tilde{R}_{j-1}|} \exp\left(\frac{\mathbf{o}_{x,l}^{j-1}}{T}\right)}, \mathbf{c}_{x,r}^{j} = \frac{\exp\left(\frac{\mathbf{o}_{x,r}^{j}}{T}\right)}{\sum_{l=1}^{|\tilde{R}_{j-1}|} \exp\left(\frac{\mathbf{o}_{x,l}^{j}}{T}\right)},$$

$$(10)$$

where T is the temperature scalar. This prediction distillation loss encourages the predictions of the current model on previous relations to match the soft labels by the previous model.

The total distillation loss consists of the above three losses:

$$\mathcal{L}_{dst} = \alpha \cdot \mathcal{L}_{fd} + \beta \cdot \mathcal{L}_{hcd} + \gamma \cdot \mathcal{L}_{pd}, \qquad (11)$$

where  $\alpha$ ,  $\beta$  and  $\gamma$  are adjustment coefficients.

We optimize the classification loss and distillation loss with multi-task learning. Therefore, the final loss is

$$\mathcal{L} = \lambda_1 \cdot \mathcal{L}_{csf} + \lambda_2 \cdot \mathcal{L}_{dst}, \tag{12}$$

where  $\lambda_1$  and  $\lambda_2$  are also adjustment coefficients.

#### 4 Experiments

In this section, we assess the proposed SCKD and report our results. The datasets and source code for SCKD are accessible from GitHub.<sup>1</sup>

#### 4.1 Experiment Setup

**Datasets.** Our experiments are conducted on the following two benchmark RE datasets:

- FewRel (Han et al., 2018) is a popular dataset for few-shot RE containing 100 relations and 70,000 samples in total. Following (Qin and Joty, 2022), we adopt the version of 80 relations and split them into 8 tasks, where each task contains 10 relations (10-way). The first task  $T_1$  has 100 samples per relation while the subsequent tasks  $T_2, \ldots, T_8$  are all few-shot. We conduct 5-shot and 10-shot experiments.
- TACRED (Zhang et al., 2017) is a large-scale RE dataset with 42 relations and 106,264 samples from Newswire and Web documents. Following (Qin and Joty, 2022), we filter out

"no\_relation" and divide the remaining 41 relations into 8 tasks. The first task  $T_1$  has 6 relations and 100 samples per relation. All the other tasks have 5 relations (5-way), and we carry out 5-shot and 10-shot experiments.

**Evaluation metrics.** We measure average accuracy in our experiments. At task  $T_j$ , it can be calculated as  $ACC_j = \frac{1}{j} \sum_{i=1}^{j} ACC_{j,i}$ , where  $ACC_{j,i}$  denotes the accuracy (i.e., the number of correctly-labeled samples divided by all samples) on the test set of task  $T_i$  after training the model on task  $T_j$ . We repeat the experiments six times using random seeds, and report means and standard deviations.

Competing models. We compare SCKD against two baselines: The *finetuning* model trains the RE model only with the training data of the current task while inheriting the parameters of the model trained on the previous task. It serves as the lower bound. The *joint-training* model stores all samples from previous tasks in memory and uses all the memorized data to train the re-initialized model for the current task. It can be regarded as the upper bound.

We also compare SCKD with four recent open-source models for continual RE: RP-CRE (Cui et al., 2021), CRL (Zhao et al., 2022), CRECL (Hu et al., 2022), and ERDA (Qin and Joty, 2022). Since RP-CRE, CRL, and CRECL do not investigate the few-shot scenario while ERDA reported its results under the "loose" evaluation which picks no more than 10 negative labels from the observed labels, we re-run these models using their source code and report the new results. KIP-Framework (Zhang et al., 2022) has not released its source code, thus we cannot re-run it for comparison.

**Implementation details.** We develop our SCKD based on PyTorch 1.7.1 and Huggingface's Transformers 2.11.0 (Wolf et al., 2020). See Appendix A for the selected hyperparameter values.

For a fair comparison, we set the random seeds of the experiments identical to those in (Qin and Joty, 2022), so that the task sequence is exactly the same. We employ the "strict" evaluation method proposed in (Cui et al., 2021), which chooses the whole observed relation labels as negative labels for evaluation. We stipulate that the memory can only store one sample for each relation (L=1) when running all models.

<sup>1</sup>https://github.com/nju-websoft/SCKD

| FewRel                         | $T_1$   | $T_2$  | $T_3$  | $T_4$   | $T_5$  | $T_6$  | $T_7$  | $T_8$   |
|--------------------------------|---|--|--|---|--|--|--|---|
| Finetune<br>Joint-train        | $\begin{array}{ c c c c c }\hline 94.32_{\pm 0.21} \\ 94.87_{\pm 0.27} \\ \hline \end{array}$               | $43.54_{\pm 2.18} \\ 80.83_{\pm 3.79}$   | $\begin{array}{c} 28.19_{\pm 1.51} \\ 74.41_{\pm 2.32} \end{array}$            | $22.46_{\pm 0.64} \\ 71.73_{\pm 0.85}$                                      | $17.89_{\pm 0.92} \\ 70.12_{\pm 2.55}$   | $14.39_{\pm 0.91} \\ 67.37_{\pm 1.62}$   | $12.61_{\pm 0.65} \\ 65.67_{\pm 1.75}$   | $10.68_{\pm 0.64} \\ 64.48_{\pm 0.45}$  |
| RP-CRE<br>CRL<br>CRECL<br>ERDA | $\begin{array}{c} 93.97_{\pm 0.64} \\ 94.68_{\pm 0.33} \\ 93.93_{\pm 0.22} \\ 92.43_{\pm 0.32} \end{array}$ | $76.05_{\pm 2.36} \\ 80.73_{\pm 2.91} \\ 82.55_{\pm 6.95} \\ 64.52_{\pm 2.11}$ | $71.36_{\pm 2.83} \\ 73.82_{\pm 2.77} \\ 74.13_{\pm 3.59} \\ 50.31_{\pm 3.32}$ | $69.32_{\pm 3.98}$ $70.26_{\pm 3.18}$ $69.33_{\pm 3.87}$ $44.92_{\pm 3.77}$ | $64.95_{\pm 3.09} \\ 66.62_{\pm 2.74} \\ 66.51_{\pm 4.05} \\ 39.75_{\pm 3.34}$ | $61.99_{\pm 2.09} \\ 63.28_{\pm 2.49} \\ 64.60_{\pm 1.92} \\ 36.36_{\pm 3.12}$ | $60.59_{\pm 1.87} \\ 60.96_{\pm 2.63} \\ 62.97_{\pm 1.46} \\ 34.34_{\pm 1.83}$ | $\begin{array}{c} 59.57_{\pm 1.13} \\ 59.27_{\pm 1.32} \\ 59.99_{\pm 0.65} \\ 31.96_{\pm 1.91} \end{array}$ |
| SCKD                           | $94.77_{\pm0.35}$   | $82.83_{\pm 2.61}$   | $76.21_{\pm 1.61}$   | $72.19_{\pm 1.33}$  | $70.61_{\pm 2.24}$   | $67.15_{\pm 1.96}$   | $64.86_{\pm 1.35}$   | $62.98_{\pm0.88}$   |
|                                |   |  |  |   |  |  |  |   |
| TACRED                         | $T_1$   | $T_2$  | $T_3$  | $T_4$   | $T_5$  | $T_6$  | $T_7$  | $T_8$   |
| TACRED Finetune Joint-train    | $ \begin{array}{ c c c } \hline T_1 \\ 87.97_{\pm 0.53} \\ 87.93_{\pm 0.68} \\ \hline \end{array} $         | $T_2$ $25.81_{\pm 4.57}$ $78.02_{\pm 1.51}$                                    | $T_3$ $19.65_{\pm 4.75}$ $72.84_{\pm 1.38}$                                    | $T_4$ $18.38_{\pm 1.25}$ $68.23_{\pm 5.21}$                                 | $T_5$ $15.68_{\pm 1.31}$ $63.42_{\pm 4.98}$                                    | $T_6$ $11.88_{\pm 2.61}$ $62.01_{\pm 3.89}$                                    | $T_7$ $10.77_{\pm 2.49}$ $59.62_{\pm 2.33}$                                    | $T_8$ $9.69_{\pm 2.26}$ $57.63_{\pm 1.41}$  |
| Finetune                       | 87.97 <sub>±0.53</sub>  | $25.81_{\pm 4.57}$   | $19.65_{\pm 4.75}$   | $18.38_{\pm 1.25}$  | $15.68_{\pm 1.31}$   | $11.88_{\pm 2.61}$   | $10.77_{\pm 2.49}$   | $9.69_{\pm 2.26}$   |

Table 1: Result comparison on FewRel (10-way-5-shot) and TACRED (5-way-5-shot). Means  $\pm$  sids are reported.

| FewRel      | $T_1$                  | $T_2$                | $T_3$                | $T_4$          | $T_5$                | $T_6$                | $T_7$                | $T_8$                |
|-------------|------------------------|----------------------|----------------------|----------------|----------------------|----------------------|----------------------|----------------------|
| SCKD        | 94.77                  | 82.83                | 76.21                | 72.19          | 70.61                | 67.15                | 64.86                | 62.98                |
| w/o dst.    | 94.67                  | 82.47                | 74.13                | 68.59          | 66.31                | 63.43                | 61.36                | 58.96                |
| w/o aug.    | 94.77                  | 82.56                | 75.78                | 71.75          | 70.37                | 66.87                | 64.39                | 62.51                |
| w/o both    | 94.63                  | 82.39                | 73.96                | 68.14          | 65.97                | 62.92                | 60.62                | 58.41                |
|             |                        |                      |                      |                |                      |                      |                      |                      |
| TACRED      | $T_1$                  | $T_2$                | $T_3$                | $T_4$          | $T_5$                | $T_6$                | $T_7$                | $T_8$                |
| TACRED SCKD | T <sub>1</sub>   88.42 | T <sub>2</sub> 79.35 | T <sub>3</sub> 70.61 | T <sub>4</sub> | T <sub>5</sub> 60.47 | T <sub>6</sub> 58.05 | T <sub>7</sub> 54.41 | T <sub>8</sub> 52.11 |
|             |                        |                      |                      |                |                      |                      |                      |                      |
| SCKD        | 88.42                  | 79.35                | 70.61                | 66.78          | 60.47                | 58.05                | 54.41                | 52.11                |

Table 2: Ablation study on modules.

# 4.2 Results and Analyses

#### 4.2.1 Main Results

Table 1 lists the result comparison on the 10-way-5-shot setting on the FewRel dataset and the 5-way-5-shot setting on the TACRED dataset. We have the following findings: (1) Our proposed SCKD performs significantly better than the competing models on all tasks. After learning all tasks, SCKD outperforms the second-best model CRECL by 2.99% and 6.09% on FewRel and TACRED, respectively. (2) Regarding the two baselines, the finetuning model leads to rapid drops in average accuracy due to severe overfitting and catastrophic forgetting. The joint-training model may not always be the upper bound (e.g.,  $T_2$  to  $T_5$  on FewRel) due to the extremely imbalanced data distribution. Besides, after learning the final task of FewRel, SCKD can achieve close results to the joint-training model with considerably few memorized samples. (3) ERDA performs worst among the four competing models. This is because the extra training data from the unlabeled Wikipedia corpus for data augmentation may contain errors and noise, which makes the model unable to fit the emerging relations well. (4) RP-CRE, CRL, and CRECL can effectively acquire knowledge from new relations without catastrophic forgetting of prior knowledge. However, their performance is all affected by the limited memory size, since they all need more memorized samples for each relation to generate more representative relation prototypes.

See Appendix B.3 for the 10-way-10-shot results on FewRel and 5-way-10-shot results on TACRED.

#### 4.2.2 Ablation Study

We conduct an ablation study to validate the effectiveness of each module. Specifically, for "w/o distillation", we disable the serial contrastive knowledge distillation module. For "w/o augmentation", we use the original (not augmented) dataset and memory. For "w/o both", we update the model via the simple re-training on memory. From Table 2, we obtain several findings: (1) The average accuracy at each task reduces when we disable any modules, showing their usefulness. (2) If we remove the serial contrastive knowledge distillation module, the results drop drastically, which shows that knowledge distillation and contrastive learning can alleviate catastrophic forgetting and overfitting.

Furthermore, we conduct a fine-grained ablation study to investigate serial contrastive knowledge distillation. We disable  $\mathcal{L}_{fd}$ ,  $\mathcal{L}_{rd}$ ,  $\mathcal{L}_{dtr}$ ,  $\mathcal{L}_{pd}$  in the

| FewRel                                | T <sub>1</sub> | $T_2$                | $T_3$                | $T_4$                | $T_5$          | $T_6$                | $T_7$                | $T_8$                |
|---------------------------------------|----------------|----------------------|----------------------|----------------------|----------------|----------------------|----------------------|----------------------|
| SCKD                                  | 94.77          | 82.83                | 76.21                | 72.19                | 70.61          | 67.15                | 64.86                | 62.98                |
| w/o $\mathcal{L}_{\mathrm{fd}}$       | 94.75          | 82.78                | 75.95                | 71.89                | 69.93          | 66.74                | 64.04                | 62.59                |
| w/o $\mathcal{L}_{rd}$                | 94.67          | 82.37                | 75.58                | 71.84                | 69.96          | 66.93                | 64.19                | 62.44                |
| w/o $\mathcal{L}_{dtr}$               | 94.78          | 81.75                | 75.14                | 71.32                | 69.38          | 65.53                | 62.86                | 61.18                |
| w/o $\mathcal{L}_{pd}$                | 94.71          | 82.12                | 75.48                | 71.75                | 69.91          | 66.47                | 63.95                | 61.98                |
|                                       |                |                      |                      |                      |                |                      |                      |                      |
| TACRED                                | T <sub>1</sub> | $T_2$                | $T_3$                | $T_4$                | $T_5$          | $T_6$                | $T_7$                | $T_8$                |
| TACRED SCKD                           | T <sub>1</sub> | T <sub>2</sub> 79.35 | T <sub>3</sub> 70.61 | T <sub>4</sub> 66.78 | T <sub>5</sub> | T <sub>6</sub> 58.05 | T <sub>7</sub> 54.41 | T <sub>8</sub> 52.11 |
|                                       |                |                      |                      |                      |                | -                    |                      |                      |
| SCKD                                  | 88.42          | 79.35                | 70.61                | 66.78                | 60.47          | 58.05                | 54.41                | 52.11                |
| SCKD<br>w/o $\mathcal{L}_{\text{fd}}$ | 88.42<br>88.38 | 79.35<br>79.07       | 70.61<br>70.25       | 66.78<br>66.51       | 60.47<br>59.95 | 58.05<br>57.89       | 54.41<br>53.18       | 52.11<br>51.59       |

Table 3: Fine-grained ablation study on serial contrastive knowledge distillation.

| FewRel            | $T_2^*$                     | $T_3^*$                | $T_4^*$                | $T_5^*$                | $T_6^*$                | $T_7^*$                | $T_8^*$                |
|-------------------|-----------------------------|------------------------|------------------------|------------------------|------------------------|------------------------|------------------------|
| SCKD              | 86.08                       | 86.11                  | 89.88                  | 89.17                  | 87.67                  | 89.42                  | 87.71                  |
| GNN (CNN)         | 9.93                        | 9.50                   | 9.62                   | 9.60                   | 9.77                   | 9.93                   | 10.12                  |
| Proto (CNN)       | 12.78                       | 14.05                  | 14.87                  | 13.05                  | 13.77                  | 13.35                  | 12.78                  |
| Proto (BERT)      | 76.42                       | 77.65                  | 77.23                  | 75.93                  | 78.83                  | 84.28                  | 80.71                  |
| BERT-PAIR         | 82.03                       | 80.17                  | 80.73                  | 80.42                  | 81.78                  | 84.01                  | 81.70                  |
|                   |                             |                        |                        |                        |                        |                        |                        |
| TACRED            | $T_2^*$                     | $T_3^*$                | $T_4^*$                | $T_5^*$                | $T_6^*$                | $T_7^*$                | $T_8^*$                |
| TACRED SCKD       | T <sub>2</sub> *<br>  92.34 | T <sub>3</sub> * 93.06 | T <sub>4</sub> * 87.35 | T <sub>5</sub> * 84.97 | T <sub>6</sub> * 93.73 | T <sub>7</sub> * 86.94 | T <sub>8</sub> * 90.98 |
|                   |                             |                        |                        |                        |                        |                        |                        |
| SCKD              | 92.34                       | 93.06                  | 87.35                  | 84.97                  | 93.73                  | 86.94                  | 90.98                  |
| SCKD<br>GNN (CNN) | 92.34 23.14                 | 93.06<br>19.83         | 87.35<br>18.41         | 84.97<br>19.41         | 93.73<br>19.42         | 86.94<br>18.92         | 90.98<br>20.34         |

Table 4: Result comparison with few-shot RE models.

model update, to assess their influence. Table 3 shows the results, and we have several findings: (1) The results decline if we remove any losses, which demonstrates that each loss contributes to the overall performance. (2) The drops caused by disabling the distillation triplet loss  $\mathcal{L}_{dtr}$  are most obvious since SCKD cannot keep the hidden representations of samples in different relations sufficiently distinguishable without contrastive learning.

### 4.2.3 Comparison with Few-shot RE Models

We compare SCKD with classic few-shot RE models provided in (Gao et al., 2019b). For a fair comparison, the few-shot RE models treat the training and test sets of previous tasks as the support and query sets for training, respectively. The training set of the current task serves as the support set for testing. We test our model and the few-shot models using the accuracy on the test set of *current* task.

Table 4 presents the results, and we observe that SCKD is always superior to GNN (CNN), Proto (CNN), Proto (BERT), and BERT-PAIR, as it conducts contrastive learning with pseudo samples on the few-shot tasks, which maximizes the distance between the representations of different relations.

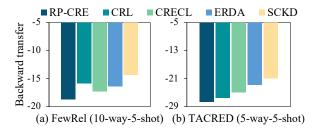


Figure 3: Results of BWT on FewRel and TACRED.

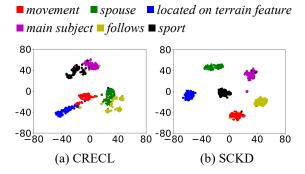


Figure 4: t-SNE plot of sample representations belonging to six relations from FewRel (10-way-5-shot)

### 4.2.4 Knowledge Transfer Capability

Backward transfer (BWT) measures how well the continual learning model can handle catastrophic forgetting. The BWT of accuracy after finishing all tasks is defined as follows:

BWT = 
$$\frac{1}{J-1} \sum_{i=1}^{J-1} \left( ACC_{J,i} - ACC_{i,i} \right)$$
. (13)

Figure 3 shows the BWT of SCKD and the competing models. Due to the overwriting of learned knowledge, BWT is always negative. The performance drops of SCKD are the lowest, showing its effectiveness in alleviating catastrophic forgetting. See Appendix B.1 for the 10-shot results on FewRel and TACRED.

#### 4.2.5 Sample Representation Discrimination

To investigate the effects on discriminating sample representations, we use t-SNE (van der Maaten and Hinton, 2008) to visualize the sample representations of six selected relations after the training of CRECL and SCKD.

From Figure 4, we see that, compared to CRECL, SCKD can make the representations of samples in different relations more distinguishable. For example, the two relations, "*spouse*" and "*follows*", with close sample representations in CRECL can be clearly separated by SCKD, which shows that SCKD has a better ability to maintain the differences between relations.

| L=2                         | $T_1$          | $T_2$                | $T_3$                | $T_4$                | $T_5$                | $T_6$                | $T_7$                | $T_8$                |
|-----------------------------|----------------|----------------------|----------------------|----------------------|----------------------|----------------------|----------------------|----------------------|
| RP-CRE                      | 95.22          | 83.27                | 79.62                | 75.84                | 73.86                | 70.12                | 69.06                | 67.41                |
| CRL                         | 95.21          | 84.21                | 80.97                | 76.77                | 74.49                | 71.44                | 69.39                | 67.03                |
| CRECL                       | 95.21          | 85.82                | 80.09                | 76.27                | 74.13                | 71.91                | 70.21                | 67.89                |
| ERDA                        | 92.67          | 68.63                | 61.64                | 55.69                | 47.81                | 43.72                | 41.91                | 39.80                |
| SCKD                        | 95.25          | 87.83                | 81.56                | 77.59                | 75.91                | 73.04                | 70.96                | 68.82                |
|                             |                |                      |                      |                      |                      |                      |                      |                      |
| L=3                         | $T_1$          | $T_2$                | $T_3$                | $T_4$                | $T_5$                | $T_6$                | $T_7$                | $T_8$                |
| $\frac{L=3}{\text{RP-CRE}}$ | 94.88          | T <sub>2</sub> 84.73 | T <sub>3</sub> 82.67 | T <sub>4</sub> 79.79 | T <sub>5</sub> 74.73 | T <sub>6</sub> 71.96 | T <sub>7</sub> 71.05 | T <sub>8</sub> 69.31 |
|                             |                |                      |                      |                      |                      |                      |                      |                      |
| RP-CRE                      | 94.88          | 84.73                | 82.67                | 79.79                | 74.73                | 71.96                | 71.05                | 69.31                |
| RP-CRE<br>CRL               | 94.88<br>95.11 | 84.73<br>85.32       | 82.67<br>81.46       | 79.79<br>79.65       | 74.73<br>76.14       | 71.96<br>73.28       | 71.05<br>72.12       | 69.31<br>69.85       |

Table 5: Results w.r.t. memory size on FewRel (10-way-10-shot).

### 4.2.6 Influence of Memory Size

For the memory-based continual RE models, memory size has an important impact on performance. Due to the limited samples in the few-shot scenario, the models only store one sample per relation (L=1) in the previous experiments. In this experiment, we conduct experiments on the 10-way-10-shot setting of FewRel with different memory sizes (L=2,3). We choose this setting because it ensures that the memorized data only occupy a small fraction of all samples.

The comparison results are shown in Table 5, and we can see that: (1) With memory size growing, all the models perform better, confirming that memory size is a key factor that affects continual learning. (2) SCKD maintains the best performance with different memory sizes, which demonstrates the effectiveness of SCKD in leveraging the memory for continual few-shot RE. See Appendix B.2 for the results on TACRED.

#### 5 Conclusion

In this paper, we propose SCKD for continual few-shot RE. To alleviate the problems of catastrophic forgetting and overfitting, we design the serial contrastive knowledge distillation, making prior knowledge from previous models sufficiently preserved while the representations of samples in different relations remain distinguishable. Our experiments on FewRel and TACRED validate the effectiveness of SCKD for continual few-shot RE and its superiority in knowledge transfer and memory utilization. For future work, we plan to investigate how to apply the serial contrastive knowledge distillation to other classification-based continual few-shot learning tasks.

#### 6 Limitations

The work presented here has a few limitations: (1) The proposed model belongs to the memory-based methods for continual learning, which requires a memory that costs extra storage. In some extremely storage-sensitive cases, there may be restrictions on the usage of our model. (2) The proposed model has currently been evaluated under the RE setting. It is better to transfer it to other continual few-shot learning settings (e.g., event detection and even image classification) for a comprehensive study.

### Acknowledgments

This work was supported by the National Natural Science Foundation of China (No. 62272219) and the Collaborative Innovation Center of Novel Software Technology & Industrialization.

#### References

Pengfei Cao, Yubo Chen, Jun Zhao, and Taifeng Wang. 2020. Incremental event detection via knowledge consolidation networks. In *EMNLP*, pages 707–717.

Arslan Chaudhry, Marc'Aurelio Ranzato, Marcus Rohrbach, and Mohamed Elhoseiny. 2019. Efficient lifelong learning with A-GEM. In *ICLR*.

Li Cui, Deqing Yang, Jiaxin Yu, Chengwei Hu, Jiayang Cheng, Jingjie Yi, and Yanghua Xiao. 2021. Refining sample embeddings with relation prototypes to enhance continual relation extraction. In *ACL*, pages 232–243.

Jacob Devlin, Ming-Wei Chang, Kenton Lee, and Kristina Toutanova. 2019. BERT: Pre-training of deep bidirectional transformers for language understanding. In NAACL, pages 4171–4186.

Miao Fan, Yeqi Bai, Mingming Sun, and Ping Li. 2019. Large margin prototypical network for few-shot relation classification with fine-grained features. In *CIKM*, pages 2353–2356.

Robert M. French. 1999. Catastrophic forgetting in connectionist networks. *Trends in Cognitive Sciences*, 3:128–135.

Tianyu Gao, Xu Han, Zhiyuan Liu, and Maosong Sun. 2019a. Hybrid attention-based prototypical networks for noisy few-shot relation classification. In *AAAI*, pages 6407–6414.

Tianyu Gao, Xu Han, Hao Zhu, Zhiyuan Liu, Peng Li, Maosong Sun, and Jie Zhou. 2019b. FewRel 2.0: Towards more challenging few-shot relation classification. In *EMNLP-IJCNLP*, pages 6250–6255.

- Xiaoqing Geng, Xiwen Chen, Kenny Q. Zhu, Libin Shen, and Yinggong Zhao. 2020. Mick: A metalearning framework for few-shot relation classification with small training data. In *CIKM*, pages 415–424.
- Xu Han, Yi Dai, Tianyu Gao, Yankai Lin, Zhiyuan Liu, Peng Li, Maosong Sun, and Jie Zhou. 2020. Continual relation learning via episodic memory activation and reconsolidation. In *ACL*, pages 6429–6440.
- Xu Han, Hao Zhu, Pengfei Yu, Ziyun Wang, Yuan Yao, Zhiyuan Liu, and Maosong Sun. 2018. FewRel: A large-scale supervised few-shot relation classification dataset with state-of-the-art evaluation. In *EMNLP*, pages 4803–4809.
- Nicolas Heist and Heiko Paulheim. 2017. Language-agnostic relation extraction from wikipedia abstracts. In *ISWC*, pages 383–399.
- Geoffrey Hinton, Oriol Vinyals, and Jeffrey Dean. 2015. Distilling the knowledge in a neural network. *CoRR*, abs/1503.02531.
- Chengwei Hu, Deqing Yang, Haoliang Jin, Zhen Chen, and Yanghua Xiao. 2022. Improving continual relation extraction through prototypical contrastive learning. In *COLING*, pages 1885–1895.
- David Lopez-Paz and Marc'Aurelio Ranzato. 2017. Gradient episodic memory for continual learning. In *NeurIPS*, volume 30, pages 6467–6476.
- Abiola Obamuyide and Andreas Vlachos. 2019. Modelagnostic meta-learning for relation classification with limited supervision. In *ACL*, pages 5873–5879.
- German I. Parisi, Ronald Kemker, Jose L. Part, Christopher Kanan, and Stefan Wermter. 2019. Continual lifelong learning with neural networks: A review. *Neural Networks*, 113:54–71.
- Chengwei Qin and Shafiq Joty. 2022. Continual fewshot relation learning via embedding space regularization and data augmentation. In *ACL*, pages 2776– 2789.
- Fan-Keng Sun, Cheng-Hao Ho, and Hung-Yi Lee. 2020. LAMOL: language modeling for lifelong language learning. In *ICLR*.
- Sebastian Thrun and Tom M. Mitchell. 1995. Lifelong robot learning. *Robotics and Autonomous Systems*, 15:25–46.

- Laurens van der Maaten and Geoffrey Hinton. 2008. Visualizing data using t-sne. *Journal of Machine Learning Research*, 9:2579–2605.
- Hong Wang, Wenhan Xiong, Mo Yu, Xiaoxiao Guo, Shiyu Chang, and William Yang Wang. 2019. Sentence embedding alignment for lifelong relation extraction. In *NAACL*, pages 796–806.
- Thomas Wolf, Lysandre Debut, Victor Sanh, Julien Chaumond, Clement Delangue, Anthony Moi, Pierric Cistac, Tim Rault, Remi Louf, Morgan Funtowicz, Joe Davison, Sam Shleifer, Patrick von Platen, Clara Ma, Yacine Jernite, Julien Plu, Canwen Xu, Teven Le Scao, Sylvain Gugger, Mariama Drame, Quentin Lhoest, and Alexander Rush. 2020. Transformers: State-of-the-art natural language processing. In *EMNLP*, pages 38–45.
- Tongtong Wu, Xuekai Li, Yuan-Fang Li, Gholamreza Haffari, Guilin Qi, Yujin Zhu, and Guoqiang Xu. 2021. Curriculum-meta learning for order-robust continual relation extraction. In *AAAI*, pages 10363–10369.
- Zhirong Wu, Yuanjun Xiong, Stella Yu, and Dahua Lin. 2018. Unsupervised feature learning via non-parametric instance discrimination. In *CVPR*, pages 3733–3742.
- Daojian Zeng, Kang Liu, Siwei Lai, Guangyou Zhou, and Jun Zhao. 2014. Relation classification via convolutional deep neural network. In *COLING*, pages 2335–2344.
- Han Zhang, Bin Liang, Min Yang, Hui Wang, and Ruifeng Xu. 2022. Prompt-based prototypical framework for continual relation extraction. *IEEE/ACM Transactions on Audio, Speech, and Language Pro*cessing, 30:2801–2813.
- Yuhao Zhang, Peng Qi, and Christopher D. Manning. 2018. Graph convolution over pruned dependency trees improves relation extraction. In *EMNLP*, pages 2205–2215.
- Yuhao Zhang, Victor Zhong, Danqi Chen, Gabor Angeli, and Christopher D. Manning. 2017. Position-aware attention and supervised data improve slot filling. In *EMNLP*, pages 35–45.
- Kang Zhao, Hua Xu, Jiangong Yang, and Kai Gao. 2022. Consistent representation learning for continual relation extraction. In *Findings of ACL*, pages 3402–3411.

# A Environment and Hyperparameters

We run all the experiments on an X86 server with two Intel Xeon Gold 6326 CPUs, 512 GB memory, four NVIDIA RTX A6000 GPU cards, and Ubuntu 20.04 LTS. The training procedure is optimized with Adam. Following the convention, we conduct a grid search to choose the hyperparameter values. Specifically, the search space of important hyperparameters is as follows:

- 1. The search range for the dropout ratio is [0.2, 0.6] with a step size of 0.1.
- 2. The search range for the threshold  $\tau$  is [0.80, 0.99] with a step size of 0.01.
- 3. The search range for the number of pseudo samples per relation is [5, 20] with a step size of 5.
- 4. The search range for  $\alpha, \beta, \gamma$  and  $\lambda_1, \lambda_2$  is [0.1, 1] with a step size of 0.1.

The selection is illustrated in Table 6.

| Hyperparameters                     | Values        |
|-------------------------------------|---------------|
| Batch size                          | 16            |
| Dropout ratio                       | 0.5           |
| Gradient accumulation steps         | 4             |
| Learning rate for the encoder       | 0.00001       |
| Learning rate for the dropout layer | 0.00001       |
| Learning rate for the classifier    | 0.001         |
| Dim. of BERT representations        | 768           |
| Dim. of hidden representations      | 768           |
| Threshold $	au$ for augmentation    | 0.95          |
| No. of pseudo samples per relation  | 10            |
| Temperature scalar                  | 0.08          |
| $lpha,eta,\gamma$                   | 0.5, 1.0, 0.5 |
| $\lambda_1, \lambda_2$              | 1,1           |

Table 6: Hyperparameter setting in our model.

For all the competing models ERDA (Qin and Joty, 2022), RP-CRE (Cui et al., 2021), CRL (Zhao et al., 2022) and CRECL (Hu et al., 2022), we just assign the same memory size as ours, and retain other hyperparameter settings reported in their original papers.

#### **B** More Experimental Results

### **B.1** Knowledge Transfer Capability

Figure 5 presents the 10-way-10-shot BWT results on FewRel and the 5-way-10-shot BWT results

on TACRED. From this figure as well as Figure 3 in the main text, we can observe that: (1) SCKD achieves the best BWT scores again under this different shot setting. (2) Compare with the competing models, the performance of SCKD declines lowest, which shows that SCKD alleviates catastrophic forgetting effectively.

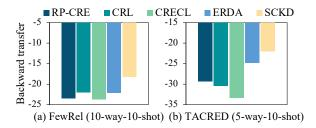


Figure 5: Results of BWT on FewRel (10-way-10-shot) and TACRED (5-way-10-shot).

### **B.2** Influence of Memory Size

To enrich the experimental results on the influence of memory size, we also conduct an experiment on TACRED with different memory sizes and show the results in Table 7. Based on these results and the results listed in Table 5 of the main text, we can find that: SCKD maintains the best performance with different memory sizes not only on FewRel but also on TACRED. This demonstrates that our model is effective and versatile in making good use of memory.

| L=2           | $T_1$          | $T_2$                | $T_3$                | $T_4$                | $T_5$                | $T_6$                | $T_7$                | $T_8$                |
|---------------|----------------|----------------------|----------------------|----------------------|----------------------|----------------------|----------------------|----------------------|
| RP-CRE        | 86.42          | 78.69                | 70.41                | 62.73                | 58.37                | 55.79                | 52.55                | 50.43                |
| CRL           | 86.71          | 77.48                | 68.02                | 61.65                | 59.18                | 56.55                | 53.45                | 52.18                |
| CRECL         | 84.58          | 74.83                | 66.80                | 57.57                | 56.58                | 55.26                | 52.26                | 52.01                |
| ERDA          | 79.69          | 54.06                | 40.40                | 34.41                | 33.34                | 29.47                | 28.43                | 26.51                |
| SCKD          | 88.27          | 79.07                | 71.11                | 64.88                | 62.14                | 58.91                | 56.41                | 54.84                |
|               |                |                      |                      |                      |                      |                      |                      |                      |
| L=3           | T <sub>1</sub> | $T_2$                | $T_3$                | $T_4$                | $T_5$                | $T_6$                | $T_7$                | $T_8$                |
| L = 3 RP-CRE  | T <sub>1</sub> | T <sub>2</sub> 78.98 | T <sub>3</sub> 70.57 | T <sub>4</sub> 63.25 | T <sub>5</sub> 60.68 | T <sub>6</sub> 57.24 | T <sub>7</sub> 55.78 | T <sub>8</sub> 51.89 |
|               | -              |                      |                      |                      |                      | -                    |                      |                      |
| RP-CRE        | 87.19          | 78.98                | 70.57                | 63.25                | 60.68                | 57.24                | 55.78                | 51.89                |
| RP-CRE<br>CRL | 87.19<br>87.01 | 78.98<br>79.35       | 70.57<br>69.94       | 63.25<br>62.96       | 60.68<br>61.01       | 57.24<br>58.72       | 55.78<br>56.61       | 51.89<br>53.76       |

Table 7: Results w.r.t. memory size on TACRED (5-way-10-shot).

#### **B.3** Results with Different Shots

Table 8 shows the 10-way-10-shot results on the FewRel dataset and the 5-way-10-shot results on the TACRED dataset. Based on these results and the experimental results on memory size listed in Table 5 of the main text, we have the following findings: (1) Compared with the competing models, our model still performs best. It gains a significant

| FewRel                      | $T_1$   | $T_2$                                       | $T_3$  | $T_4$  | $T_5$  | $T_6$  | $T_7$  | $T_8$                                      |
|-----------------------------|---|---|--|--|--|--|--|--|
| Finetune<br>Joint-train     | $\begin{array}{ c c c c c c c c c c c c c c c c c c c$  | $46.64_{\pm 2.22}$<br>$87.17_{\pm 5.11}$    | $29.68_{\pm 1.98}$<br>$80.73_{\pm 5.95}$                   | $22.41_{\pm 1.48}$ $77.75_{\pm 5.33}$                | $18.47_{\pm 0.58} \\ 76.77_{\pm 3.74}$               | $14.84_{\pm 0.99} \\ 74.26_{\pm 2.14}$                     | $13.02_{\pm 0.59}$ $72.96_{\pm 1.81}$                      | $11.23_{\pm 0.72} \\ 71.57_{\pm 0.39}$     |
| RP-CRE                      | $95.19_{\pm 0.21}$  | $79.21_{\pm 6.35}$                          | $74.72_{\pm 4.18}$   | $71.39_{\pm 5.11}$                                   | $67.62_{\pm 3.83}$                                   | $\frac{64.43_{\pm 2.72}}{64.43_{\pm 2.72}}$                | $63.08_{\pm 2.59}$   | $61.46_{\pm 1.19}$                         |
| CRL<br>CRECL                | $95.01_{\pm 0.31}$<br>$95.63_{\pm 0.28}$  | $82.08_{\pm 6.91}$<br>$83.81_{\pm 3.69}$    | $79.52_{\pm 4.85}$<br>$78.06_{\pm 5.91}$                   | $75.48_{\pm 4.91}$<br>$71.28_{\pm 4.54}$             | $69.41_{\pm 3.05}$<br>$68.32_{\pm 3.52}$             | $66.49_{\pm 2.23}$<br>$66.76_{\pm 3.84}$                   | $64.86_{\pm 1.45}$<br>$64.95_{\pm 1.40}$                   | $62.95_{\pm 0.59}$<br>$63.01_{\pm 1.62}$   |
| ERDA                        | $92.68_{\pm 0.57}$  | $66.59_{\pm 8.29}$                          | $56.33_{\pm 6.23}$   | $48.62_{\pm 5.96}$                                   | $40.51_{\pm 2.22}$                                   | $37.21_{\pm 2.25}$   | $36.39_{\pm 3.17}$   | $33.51_{\pm 1.47}$                         |
| SCKD                        | $95.45_{\pm0.34}$   | $86.64_{\pm 4.72}$                          | $80.06_{\pm 6.73}$   | $76.02_{\pm 5.96}$                                   | $73.82_{\pm 4.33}$                                   | $70.57_{\pm 3.22}$   | $68.34_{\pm 2.34}$   | $66.66_{\pm0.75}$                          |
|                             |   |   |  |  |  |  |  |  |
| TACRED                      | $T_1$   | $T_2$                                       | $T_3$  | $T_4$  | $T_5$  | $T_6$  | $T_7$  | $T_8$                                      |
| TACRED Finetune Joint-train | $ \begin{array}{ c c c } \hline T_1 \\ \hline 85.84_{\pm 1.95} \\ 86.56_{\pm 1.12} \\ \hline \end{array} $                | $T_2$ $25.63_{\pm 3.75}$ $80.14_{\pm 2.17}$ | $T_3$ $21.49_{\pm 4.63}$ $74.67_{\pm 2.86}$                | $T_4$ $17.45_{\pm 2.05}$ $70.31_{\pm 2.79}$          | $T_5$ $14.32_{\pm 1.95}$ $70.04_{\pm 2.96}$          | $T_6$ $13.14_{\pm 3.01}$ $67.31_{\pm 2.19}$                | $T_7$ $11.34_{\pm 2.59}$ $65.42_{\pm 2.03}$                | $T_8$ $9.21_{\pm 1.59}$ $61.59_{\pm 1.19}$ |
| Finetune                    | $ \begin{vmatrix} 85.84_{\pm 1.95} \\ 86.56_{\pm 1.12} \end{vmatrix} $ $ \begin{vmatrix} 86.68_{\pm 1.72} \end{vmatrix} $ | $25.63_{\pm 3.75}$                          | $21.49_{\pm 4.63} \\ 74.67_{\pm 2.86} \\ 69.43_{\pm 6.22}$ | $17.45_{\pm 2.05} 70.31_{\pm 2.79} 60.71_{\pm 4.34}$ | $14.32_{\pm 1.95} 70.04_{\pm 2.96} 55.84_{\pm 5.28}$ | $13.14_{\pm 3.01} \\ 67.31_{\pm 2.19} \\ 51.17_{\pm 4.24}$ | $11.34_{\pm 2.59} \\ 65.42_{\pm 2.03} \\ 47.27_{\pm 3.49}$ | $9.21_{\pm 1.59}$                          |
| Finetune<br>Joint-train     | $ \begin{vmatrix} 85.84_{\pm 1.95} \\ 86.56_{\pm 1.12} \end{vmatrix} $  | $25.63_{\pm 3.75} \\ 80.14_{\pm 2.17}$      | $21.49_{\pm 4.63} \\ 74.67_{\pm 2.86}$                     | $17.45_{\pm 2.05} \\ 70.31_{\pm 2.79}$               | $14.32_{\pm 1.95} \\ 70.04_{\pm 2.96}$               | $13.14_{\pm 3.01} \\ 67.31_{\pm 2.19}$                     | $11.34_{\pm 2.59} \\ 65.42_{\pm 2.03}$                     | $9.21_{\pm 1.59} \\ 61.59_{\pm 1.19}$      |

Table 8: Result comparison on FewRel (10-way-10-shot) and TACRED (5-way-10-shot). Means  $\pm$  stds are reported.

accuracy improvement over the second-best model by 3.65% on FewRel and 5.79% on TACRED at last. (2) Our model achieves a close performance with L=1 (62.98% on FewRel and 52.11% on

TACRED) to the competing models with L=2. This demonstrates that our model can make better use of memory.

### **ACL 2023 Responsible NLP Checklist**

### A For every submission:

- ✓ A1. Did you describe the limitations of your work? *Section 6*
- ★ A2. Did you discuss any potential risks of your work?

  Our paper is foundational research.
- A3. Do the abstract and introduction summarize the paper's main claims? *Section 1*
- A4. Have you used AI writing assistants when working on this paper? *Left blank*.

## B ✓ Did you use or create scientific artifacts?

Section 3 and Section 4

- ☑ B1. Did you cite the creators of artifacts you used? Section 4
- B2. Did you discuss the license or terms for use and / or distribution of any artifacts?

  The artifacts that we used are all public.
- ☑ B3. Did you discuss if your use of existing artifact(s) was consistent with their intended use, provided that it was specified? For the artifacts you create, do you specify intended use and whether that is compatible with the original access conditions (in particular, derivatives of data accessed for research purposes should not be used outside of research contexts)?

  Section3 and Section 4
- B4. Did you discuss the steps taken to check whether the data that was collected / used contains any information that names or uniquely identifies individual people or offensive content, and the steps taken to protect / anonymize it?
  - The datasets we used are all public and they do not contain any information that names or uniquely identifies individual people or offensive content.
- ☑ B5. Did you provide documentation of the artifacts, e.g., coverage of domains, languages, and linguistic phenomena, demographic groups represented, etc.?

  Section 4
- ☑ B6. Did you report relevant statistics like the number of examples, details of train / test / dev splits, etc. for the data that you used / created? Even for commonly-used benchmark datasets, include the number of examples in train / validation / test splits, as these provide necessary context for a reader to understand experimental results. For example, small differences in accuracy on large test sets may be significant, while on small test sets they may not be.

  Section 4

# **C** ✓ **Did** you run computational experiments?

Section 4

☑ C1. Did you report the number of parameters in the models used, the total computational budget (e.g., GPU hours), and computing infrastructure used?

Appendix A

The Responsible NLP Checklist used at ACL 2023 is adopted from NAACL 2022, with the addition of a question on AI writing assistance.

| C2. Did you discuss the experimental setup, including hyperparameter search and best-found hyperparameter values? Section 4 and Appendix A   |
|--|
| ☑ C3. Did you report descriptive statistics about your results (e.g., error bars around results, summary statistics from sets of experiments), and is it transparent whether you are reporting the max, mean, etc. or just a single run?  Section 4          |
| ✓ C4. If you used existing packages (e.g., for preprocessing, for normalization, or for evaluation), did you report the implementation, model, and parameter settings used (e.g., NLTK, Spacy, ROUGE, etc.)?  Section 4                                      |
| D  |
| Left blank.  |
| □ D1. Did you report the full text of instructions given to participants, including e.g., screenshots, disclaimers of any risks to participants or annotators, etc.?  No response.   |
| □ D2. Did you report information about how you recruited (e.g., crowdsourcing platform, students) and paid participants, and discuss if such payment is adequate given the participants' demographic (e.g., country of residence)?  No response.             |
| □ D3. Did you discuss whether and how consent was obtained from people whose data you're using/curating? For example, if you collected data via crowdsourcing, did your instructions to crowdworkers explain how the data would be used? <i>No response.</i> |
| ☐ D4. Was the data collection protocol approved (or determined exempt) by an ethics review board? <i>No response.</i>  |
| <ul> <li>D5. Did you report the basic demographic and geographic characteristics of the annotator population that is the source of the data?</li> <li>No response.</li> </ul>  |