Isotropic Representation Can Improve Zero-Shot Cross-Lingual Transfer on Multilingual Language Models

Yixin Ji¹, Jikai Wang¹, Juntao Li¹*, Hai Ye², Min Zhang¹

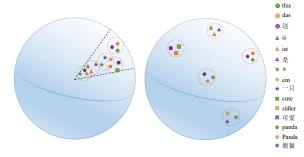
¹Institute of Computer Science and Technology, Soochow University, China
²Department of Computer Science, National University of Singapore
{jiyixin169, risus254}@gmail.com;
yehai@comp.nus.edu.sg;
{ljt,minzhang}@suda.edu.cn

Abstract

With the development of multilingual pretrained language models (mPLMs), zero-shot cross-lingual transfer shows great potential. To further improve the performance of crosslingual transfer, many studies have explored representation misalignment caused by morphological differences but neglected the misalignment caused by the anisotropic distribution of contextual representations. In this work, we propose enhanced isotropy and constrained code-switching for zero-shot crosslingual transfer to alleviate the problem of misalignment caused by the anisotropic representations and maintain syntactic structural knowledge. Extensive experiments on three zeroshot cross-lingual transfer tasks demonstrate that our method gains significant improvements over strong mPLM backbones and further improves the state-of-the-art methods.¹

1 Introduction

Cross-lingual transfer aims to utilize the rich semantics and syntactic knowledge in high-resource source languages to improve the performance of low-resource target languages. Benefiting from the "scaling effect", language models pre-trained on hundreds of languages have dominated crosslingual transfer for years owing to their superior performance and generalization capability, which can learn a unified representation space through self-supervised learning (Devlin et al., 2019; Conneau and Lample, 2019; Conneau et al., 2020a; Xue et al., 2020; Chi et al., 2021, 2022; Scao et al., 2022a). These powerful multilingual pre-trained language models (mPLMs) not merely improve task performance with full supervised learning but even the zero-shot cross-lingual transfer (Wu and Dredze, 2019a; Hsu et al., 2019; Li et al., 2021; Sherborne and Lapata, 2022).



(a) anisotropic representa- (b) isotropic representations tions

Figure 1: An illustration of anisotropic and ideally isotropic multilingual representations.

The core of cross-lingual transfer is to align representations among different languages (Lample et al., 2018b; Cao et al., 2020; Pan et al., 2021; Dou and Neubig, 2021). Existing mPLMs can align the representation well for myriads of the cross-lingual transfer scenarios but fail to handle these language pairs differed significantly under the zero-shot setting, especially for languages with distinct morphological features (Ahmad et al., 2019a,b). Therefore, many works have explored the key factors affecting the alignment of language representations (Pires et al., 2019; Karthikeyan et al., 2020; Libovický et al., 2019; de Vries et al., 2022) and proposed solutions accordingly (Cao et al., 2020; Chi et al., 2021; Pan et al., 2021; Zhao et al., 2021; Huang et al., 2021b). Existing methods can be roughly divided into three categories: 1) using parallel corpus (Chi et al., 2021; Wei et al., 2021; Feng et al., 2022) or bilingual dictionary (Cao et al., 2020; Qin et al., 2021) to better align contextualized word embedding spaces; 2) utilizing morphological or syntactic features (Ahmad et al., 2021; Yu et al., 2021; Zhao et al., 2021) to eliminate misalignment; 3) leveraging robust training methods (Huang et al., 2021b) to tolerate misaligned representations.

However, additional parallel corpora are difficult to obtain for many extremely low-resource

^{*}Corresponding author.

¹Our code is available at https://github.com/ Dereck0602/IsoZCL.

languages, while annotating morphological or syntactic features requires considerable human effort. Though the robust training methods are free from additional supervision signals, they ignore the misalignment caused by the distributional properties of representation. As found by Rajaee and Pilehvar (2022), the representation distribution of mPLMs is highly anisotropic, where most words are squeezed into a narrow region in the representation space. As shown in Figure 1a, even semantically irrelevant representations can appear in the neighborhood. Thus, there are reasons to believe that highly anisotropic representations hurt cross-lingual alignment in the representation space.

To alleviate the aforementioned obstacles, we propose an isotropy enhancement strategy that can improve the representation alignment at the semantic level while maintaining the essential syntactic knowledge, which is indispensable for crosslingual transfer (Ahmad et al., 2021). As an excessively isotropic representation space is risky to pull apart representations that should be aligned, we also introduce a constrained code-switching method to better utilize the readily available bilingual dictionaries. To verify the effectiveness of our proposed method, we launch experiments on three zero-shot cross-lingual tasks, i.e., paraphrase identification, natural language inference, and sentiment classification. Experimental results demonstrate that our proposed method significantly improves the performance of zero-shot cross-lingual transfer upon strong mPLMs. Further analytical exploration confirms that our method can alleviate the anisotropy problem of pre-trained representations while preserving syntactic knowledge implicit in the representations as much as possible.

2 Preliminary

In this section, we briefly introduce the anisotropic problem of representation learning and the risk of undermining knowledge of syntactic structures in existing methods of mitigating anisotropy.

2.1 Anisotropic Problem of Contextual Representations

Anisotropy is a geometrical property of contextual representations. As defined by Li et al. (2020), anisotropic representations occupy a narrow cone in the vector space. Conversely, isotropic representations are uniformly dispersed in the vector space. It is widely believed that anisotropy lim-

its the expressiveness of contextual representations (Gao et al., 2019; Wang et al., 2020; Li et al., 2020; Su et al., 2021; Rajaee and Pilehvar, 2021a). Next, we will introduce two different metrics for measuring isotropy quantitatively.

Cosine Similarity. Since the word vectors are squeezed together, the external manifestation of anisotropic representations is that for any two words, the cosine similarity is large. If representations are isotropic, cosine similarities of random representations are close to zero (Gao et al., 2019; Ethayarajh, 2019). The metric can be formulated as follows:

$$I_{Cos}(\mathcal{W}) = \frac{1}{N} \sum_{i,j,x_i \neq x_j}^{N} \operatorname{Cos}(x_i, x_j)$$
 (1)

where x_i , x_j are randomly sampled representations. N is the number of sampled representation pairs. $I_{Cos}(W)$ closer to 0 indicates that the representations are more isotropic.

Principal Components. Following Mu and Viswanath (2019), we use a partition function (Arora et al., 2016) to measure the isotropy:

$$F(u) = \sum_{i=1}^{N} \exp\left(u^T w_i\right) \tag{2}$$

where $w_i \in W$ is a contextual word embedding, N is the number of embeddings in the representation space, $u \in U$ is the eigenvector of the embedding matrix W^TW . According to Arora et al. (2016), if representations are isotropic, F(u) could be approximated using a constant. Thus, Mu and Viswanath (2019) propose a metric based on principal components:

$$I_{PC}(W) \approx \frac{\min_{u \in U} F(u)}{\max_{u \in U} F(u)}$$
 (3)

 $I_{PC}(W)$ closer to 1 indicates representations are more isotropic.

2.2 Syntactic Knowledge Probing of Existing Isotropy Enhancement Methods

Currently, research on enhancing the isotropy of contextual representations focuses on feature-based learning or training from scratch. For fine-tuning the pre-trained language model, although the fine-tuned model still has severe anisotropy, directly applying existing methods to enhance isotropy cannot effectively improve the performance and may even degrade it (Rajaee and Pilehvar, 2021b; Zhang

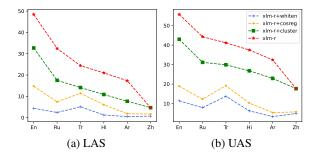


Figure 2: Depprobe results on the vanilla fine-tuned model and three isotropic enhancement methods.

et al., 2022). Because the fine-tuning has changed the distribution of linguistic and task-specific representations in the pre-trained language model, existing methods may destroy task-essential knowledge (Rajaee and Pilehvar, 2021b).

We analyze that most methods are applied to semantic-level tasks, such as sentence representation and semantic textual similarity. Thus they neglect to consider the structural syntactic knowledge implicit in the representation. However, structured syntactic knowledge implicit in representations is essential for many natural language understanding tasks, especially for cross-lingual transfer (Ahmad et al., 2021). To verify our suspicions, we use the recently proposed Depprobe (Müller-Eberstein et al., 2022), a linear probe that can extract labeled and directed dependency parse trees from contextual representations, to measure the structural knowledge of fine-tuned representations.

In experiments, we train the Depprobe on the English treebank and evaluate on six target languages. We report two representative metrics in dependency parsing, labeled attachment scores (LAS) and unlabeled attachment scores (UAS), which measure the accuracy of predicted dependency graphs. All these datasets are from Universal Dependencies v2.8². The mPLM used has been fine-tuned on the XNLI dataset. We compare the impact of three representative isotropic enhancement methods (whitening transformation (Su et al., 2021), cluster-based methods (Rajaee and Pilehvar, 2021a), and CosReg (Gao et al., 2019)) on structural knowledge. Figure 2 shows the LAS and UAS of six languages on XLM-R. We can observe that all these methods lead to a sharp drop in the results of the syntactic probe experiments. Therefore, it is necessary to devise an isotropic enhanced method for pre-trained models while preserving knowledge at semantic

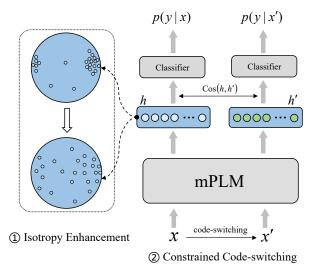


Figure 3: Overview of our proposed method which includes isotropy enhanced fine-tune and constrained code-switching.

and structural levels.

3 Method

In this section, we introduce our method for zero-shot cross-lingual transfer, which comprises of isotropy enhancement and constrained code-switching. Figure 3 shows the overview of our proposed method. Before elaborating our method in detail, we first present some necessary notations. Given the training dataset $\mathcal{D} = \{(x_i, y_i)\}_{i=1}^n$, the loss of fine-tuning can be written by:

$$\mathcal{L}_{\mathcal{D}}^{ft} = \sum_{(x_i, y_i) \in \mathcal{D}} l(f(x_i; \theta), y_i)$$
 (4)

where x_i is a token sequence (e.g., a sentence), and y_i is its label. $f(\cdot;\theta)$ is the model to be optimized, and $l(\cdot;\cdot)$ is the loss function to learn a task-specific model on the source language. For classification tasks, $l(\cdot;\cdot)$ is usually the cross-entropy loss. We denote the contextual representation of x_i as $h_i \in \mathbb{R}^{L \times d}$, where L is the length of the sample and d is the dimension of the mPLM.

3.1 Isotropy Enhancement

To enhance the isotropy of the token representation space of the multilingual pre-trained language model and meanwhile maintain semantic and syntactic features as much as possible, we introduce an isotropy-aware loss as a regular term to force the representation distribution H to be close to an isotropic distribution. For feasibility, we suppose H obeys a normal distribution $\mathcal{N}(\mu, \Sigma)$, which is

²http://hdl.handle.net/11234/1-3687

a reasonable assumption and has also acquiesced in other methods such as whitening transformation. As we all know, the zero-mean isotropic normal distribution $\mathcal{N}(\mathbf{0}, \sigma^2 \mathbf{I})$ is a perfect isotropic distribution, thus we can use the Wasserstein distance between the two normal distributions to measure the isotropy degree of \mathbf{H} (Salmona et al., 2021):

$$\mathcal{W} = \|\boldsymbol{\mu}\|_2^2 + Tr(\boldsymbol{\Sigma} + \sigma^2 \boldsymbol{I} - 2\sigma^2 \boldsymbol{\Sigma}^{\frac{1}{2}}) \quad (5)$$

When \mathcal{W} is used as a regular term, to ensure the stability of the optimization process, the value of \mathcal{W} should be on the same order of magnitude as $\mathcal{L}_{\mathcal{D}}^{ft}$ by setting the σ to a small value. Therefore, σ is a very sensitive hyperparameter. To avoid tedious hyperparameter search, we calculate the Wasserstein distance between the normalized representation distribution and $\mathcal{N}\left(\mathbf{0},\frac{1}{d}\mathbf{I}\right)$, which has been proved to be equivalent to (5) by Fang et al. (2023):

$$\mathcal{W} = \|\boldsymbol{\mu}\|_2^2 + 1 + Tr(\boldsymbol{\Sigma}) - \frac{2}{\sqrt{d}}Tr(\boldsymbol{\Sigma}^{\frac{1}{2}}) \quad (6)$$

For a given batch of samples, the mean and covariance matrix of representations are as follows:

$$\mu = \frac{1}{N} \sum_{i=1}^{N} \frac{\mathbf{h}_i}{\|\mathbf{h}_i\|_2}$$
 (7)

$$\Sigma = \frac{1}{N} \sum_{i=1}^{N} \left(\frac{h_i}{\|h_i\|_2} - \mu \right)^T \left(\frac{h_i}{\|h_i\|_2} - \mu \right) (8)$$

where $\|\cdot\|_2$ denotes L_2 norm, N is the number of token representations in the given batch. The proposed isotropy-aware loss can be formulated as:

$$\mathcal{L}^{iso} = \lambda_1 \mathcal{W} \tag{9}$$

where λ_1 is a hyperparameter which controls the degree of isotropy.

3.2 Constrained Code-switching

Isotropy enhancement provides a suitable representation space property for multilingual alignment, making unrelated representations not misaligned due to representation space degradation. However, an excessively isotropic representation space is risky to pull apart representations that should be aligned. Thus, we align representations with similar semantics by constraining code-switch data. Code-switching means that more than one language alternates in a sentence, which is widely considered to provide anchor points for aligning multilingual

representations (Conneau et al., 2020b; Yang et al., 2020; Qin et al., 2021). We randomly select words in the source language text, query bilingual dictionaries, and replace them with target language words to obtain code-switching data. More details can be found in §4.2.

Consistency Constraints. We denote the original and corresponding code-switching data as $x = \{w_1, w_2, \ldots, w_L\}$ and $x' = \{w_1, w_2', \ldots, w_L\}$, where w_i' means the replaced source language token by target languages. For a sample $x_i \in \mathcal{D}$ and its code-switching data $x_i' \in \mathcal{D}'$, the mPLM will produce two different representations $h_i, h_i' \in \mathbb{R}^{L \times d}$. To further promote the alignment among representations with similar semantic in different languages, we utilize the following consistency constraints between the original and its code-switching data:

$$\mathcal{L}^{reg} = \lambda_2 \sum_{\substack{x_i \in \mathcal{D} \\ x_i' \in \mathcal{D}'}} \text{Cos}(\boldsymbol{h_i}, \boldsymbol{h_i}')$$
 (10)

where $Cos(\cdot, \cdot)$ is the cosine similarity between two representations and λ_2 is a hyper-parameter.

3.3 Training

As mentioned above, the whole training process is divided into two stages. Our method first improves the spatial distribution of multilingual representations via isotropic enhancement, and then promotes representation alignment via constrained code-switching. For the first stage, the loss function takes the form of:

$$\mathcal{L}_1 = \mathcal{L}_{\mathcal{D}}^{ft} + \mathcal{L}^{iso} \tag{11}$$

where $\mathcal{L}_{\mathcal{D}}^{ft}$ is to learn a task-specific model on the source language. \mathcal{L}_{iso} is to enhance the isotropy of contextual representations during fine-tuning by narrowing the difference between the representation space and the standard normal distribution. In the second stage, the loss function is:

$$\mathcal{L}_2 = \frac{1}{2} (\mathcal{L}_{\mathcal{D}}^{ft} + \mathcal{L}_{\mathcal{D}'}^{ft}) + \mathcal{L}^{reg}$$
 (12)

where $\mathcal{L}_{\mathcal{D}}^{ft}$, $\mathcal{L}_{\mathcal{D}'}^{ft}$ are the fine-tuning loss on original data and code-switching, respectively, \mathcal{L}^{reg} is for aligning constraints between the representations of code-switching samples and the original data. We split training into two stages for two reasons. First, these losses may interfere with each other because isotropy enhancement widens the

distance between representations so that representations are distributed more evenly, while constrained code-switching makes multilingual representations with the same semantics close. When optimizing, achieving a delicate balance is challenging. Also, simultaneous optimizations add more cost (Eq.5 has more computational cost than Eq.10).

4 Experiments

4.1 Datasets

We conduct our experiments on three different cross-lingual tasks, including paraphrase identification (PAWS-X; Yang et al., 2019), natural language inference (XNLI; Conneau et al., 2018) and sentiment classification (MARC³; Keung et al., 2020). For MARC, following Keung et al.(2020), we splice the "review title" and "product category" after the review. Due to the limitations of computing resources, we sampled 25% of the original training set as training set. The data characteristics are shown in Appendix A.

4.2 Experimental Setup

Our experiments are based on two mPLMs, mBERT (Devlin et al., 2019) and XLM-R-large (Conneau et al., 2020a). On each task, we finetune the mPLM for five epochs with batch size 32 on the English training set, select the best model on the English development set, and then evaluate the cross-lingual performance on test sets of all target languages. We run 2 epochs in the first stage and 3 epochs in the second stage for PAWS-X and MARC. For XNLI, the epochs of the two stages is 1 and 4. For PAWS-X and XNLI, we tune the learning rate in {1e-6, 2e-6, 5e-6, 1e-5, 2e-5}; for MARC, learning rate in {8e-7, 1e-6, 2e-6, 1e-5, 2e-5}. We tune coefficient λ_1 and λ_2 in {0.5, 1.0}. We report details of all hyper-parameters in Appendix B. When constructing code-switching data, we set the probability that each token in a sample is replaced with a target language token to 0.5. The bilingual dictionaries we used are from MUSE (Lample et al., 2018a)⁴. We report the average score on the test set of 5 runs with different seeds. We conduct the experiments on one NVIDIA GTX3090 GPU.

4.3 Baselines

We compare our methods with the following isotropy enhancement methods and strong zero-shot cross-lingual transfer baselines:

Fine-tune. We fine-tune all the parameters of the mPLM with the English training set and then evaluate on test sets of all target languages.

BN. Zhao et al. (2021) propose a vector space normalization method. They apply batch normalization to the last layer representations of mPLM to induce language-agnostic representations and increase the discriminativeness of embeddings.

IsoBN. Zhou et al. (2021) explore the isotropy of the pre-trained [CLS] embeddings and propose isotropic batch normalization (IsoBN). They assume that the absolute correlation matrix of embeddings is block-diagonal.

CosReg. The high cosine similarity between word representations is an extrinsic indication of representation degeneracy. Thus, Gao et al. (2019) add a CosReg loss to minimize the cosine similarities between any two contextual token embeddings.

NoisyTune. Wu et al. (2022) inject noise into the parameters of the pre-trained model when fine-tuning, preventing the pre-trained model from over-fitting on the source language.

DA. Huang et al. (2021b) improve zero-shot cross-lingual transfer through robust training based on data augmentation. They use a predefined synonym set to generate augmentation examples. For a fair comparison with our method, we set the number of augmented examples to 2 for all datasets.

4.4 Main Results

Table 1 shows zero-shot cross-lingual results on three datasets using two mPLMs. Following He et al. (2021), to better compare cross-lingual transfer to languages of different language families, we show the average results for three cases, including all languages (All), target languages other than English (Target), and non-Indo-European languages (Distant). We find that existing methods for enhancing isotropy in the fine-tuning stage do not significantly improve cross-lingual transfer performance. BN, IsoBN, and CosReg even perform worse than the vanilla fine-tuning on some datasets. In comparison, our method has consistent and significant performance gains on all these datasets and mPLMs. Especially for non-Indo-European languages, our method has better transfer ability. Then, our method achieves comparable or even better per-

³https://github.com/awslabs/open-datadocs/blob/main/docs/amazon-reviews-ml/license.txt ⁴https://github.com/facebookresearch/MUSE

Models		PAWS-2	K		XNLI			MARC	,	Avg.
	All	Target	Distant	All	Target	Distant	All	Target	Distant	1116
mBERT	83.51	81.77	76.22	66.34	65.20	61.43	45.80	42.68	38.18	65.22
mBERT+BN	82.99	81.14	75.40	66.39	65.23	61.40	44.43	40.98	36.39	64.60
mBERT+IsoBN	83.34	81.57	75.96	66.60	65.47	61.88	45.38	42.13	37.56	65.11
mBERT+CosReg	83.18	81.38	75.42	66.28	65.11	61.55	46.72	43.51	38.63	65.39
mBERT+NoisyTune	83.86	82.22	76.83	66.44	65.27	61.54	46.34	43.32	38.86	65.55
mBERT+DA	84.86	83.40	78.79	66.32	65.23	61.52	46.98	44.04	38.93	66.05
mBERT+ours	85.29	83.81	78.76	67.27	66.17	62.96	47.90	44.83	39.52	66.79
mBERT+DA+ours	85.50	84.19	79.67	67.47	66.51	63.19	48.21	45.34	39.73	67.06
XLM-R	87.01	85.63	81.09	79.35	78.71	76.94	58.88	57.52	53.99	75.08
XLM-R+BN	87.45	86.11	81.49	79.46	78.81	77.10	59.29	57.97	54.57	75.40
XLM-R+IsoBN	87.60	86.30	81.84	79.66	79.03	77.36	59.21	57.90	54.59	75.49
XLM-R+CosReg	87.73	86.42	81.66	79.27	78.63	76.90	59.46	58.11	54.55	75.49
XLM-R+NoisyTune	87.53	86.22	81.56	79.73	79.10	77.43	58.99	57.71	54.31	75.42
XLM-R+DA	88.86	87.74	83.89	81.10	80.60	79.10	59.48	58.05	54.28	76.48
XLM-R+ours	89.03	87.93	83.86	80.90	80.31	78.71	59.71	58.34	54.54	76.50
XLM-R+DA+ours	89.48	88.37	84.51	81.40	80.90	79.21	59.89	58.56	54.92	76.92

Table 1: Overall comparison of zero-shot cross-lingual performance between our proposed model and baseline models. **All** is the average result of all languages. **Target** is the average result of target languages other than English. **Distant** is the average result of non-Indo-European languages. **Avg.** is the average result of three datasets.

Models	En	De	Es	Fr	Ja	Ko	Zh	Avg.
XLM-R	95.57	89.77	90.19	90.57	80.30	79.80	83.17	87.01
XLM-R+ours	95.64	91.37	91.98	92.61	83.19	83.15	85.25	89.03
only isotropy	95.86	91.25	91.64	92.23	82.42	81.52	84.31	88.46
only constrained	95.43	90.90	91.05	91.25	82.38	82.50	84.13	88.23
one stage	95.78	91.00	91.46	92.29	82.06	81.50	85.41	88.50

Table 2: Ablation results on PAWS-X based on XLM-R. **only isotropy** means only using isotropy enhancement, **only constrained** means only using constrained code-swtching, and **one stage** means using isotropy enhancement and constrained code-switching together.

formance than the state-of-art model. Combining our method with DA can lead to a new state-of-art model. In conclusion, all the results confirm the effectiveness of our method for zero-shot cross-language transfer tasks. The results for each target language are detailed in the Appendix D.

5 Analysis and Discussion

5.1 Ablation Study

We conduct ablation experiments to analyze the contributions of isotropy enhancement, constrained code-switching and two-stage training. From the results in Table 2, we can see that both isotropy enhancement and constrained code-switching significantly impact the cross-lingual transfer performance. Using only isotropy enhancement consistently increases the performance of all languages in the test set, suggesting that anisotropic represen-

tations hurt both high-resource and low-resource languages. However, using only constrained codeswitching sacrifices a little source language performance. We think this is because code-switching inevitably introduces some noisy samples. After removing the constrained code-switching, the performance of Japanese, Korean and Chinese, which belongs to a different language family than the source language, is severely degraded. It indicates that for target languages that are different from the source language, constrained code-switching can play a great role. We also investigate the necessity of two-stage training, and the experimental results provide a positive affirmation. We can observe that although the one-stage training has a significant performance improvement compared to the baseline, it still lags behind the two-stage training.

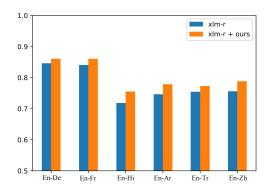


Figure 4: CKA scores on the XNLI test set.

5.2 Cross-lingual Representation Discrepancy

Cross-lingual representation discrepancy quantitatively measures the degree of divergence between source and target language representations in the same embedding space. Yang et al. (2022) demonstrate that the cross-lingual transfer performance is highly related to the cross-lingual representation discrepancy. The smaller cross-lingual representation discrepancy correlates to better cross-lingual transfer performance. Following Conneau et al. (2020b), we utilize the linear centered kernel alignment (CKA) (Kornblith et al., 2019) score to indicate the cross-lingual representation discrepancy:

$$CKA(X,Y) = \frac{\|Y^{\top}X\|_{F}^{2}}{\|X^{\top}X\|_{F}^{2} \|Y^{\top}Y\|_{F}^{2}}$$
(13)

where X and Y are features of parallel sequences from the source and target languages. A higher CKA score means a smaller cross-lingual representation discrepancy. We use the cross-lingual representation discrepancy as a quantitative measure of sentence-level representation alignment. We conduct vanilla fine-tuning and our method on XNLI and evaluate CKA scores on test sets. Figure 4 shows CKA scores for six language pairs. We can observe that our method achieves a higher CKA score. Thus, we claim that our method helps induce better aligned multilingual representations.

5.3 Isotropy Measuring

To verify whether our proposed isotropy enhancement method can induce an isotropic representation space, we measure the isotropy of contextual representations on the test sets of XNLI using two metrics introduced in $\S 2.1$. As shown in Figure 5, whether it is I_{Cos} or I_{PC} , our proposed method can obtain more isotropic contextual representations on mBERT and XLM-R model than the vanilla fine-

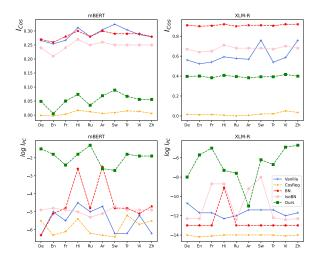


Figure 5: The isotropy metric on XNLI.

tuning and baselines. We note that although Cos-Reg can obtain a near-perfect I_{Cos} by constraining the cosine similarity between word representations, it exhibits a high degree of anisotropy under the I_{PC} . Rajaee and Pilehvar (2021b) find cosine similarity might fail in high-dimensional space. Although the cosine similarity is close to zero, it's only isotropic in some dimensions and remains highly anisotropic from a global perspective. Therefore, we consider that using the CosReg method during fine-tuning does not inherently correct the anisotropic distribution of the representation.

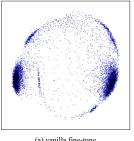
5.4 Visualization


To demonstrate the effectiveness of our method on the representation distribution, we utilize PCA to reduce the contextual representations of XLM-R on PAWS-X to two dimensions⁵. Specifically, we randomly sample 10,000 token representations from the source language. As presented in Figure 6, each data point in the plots represents a contextual representation. We can observe from the left plot that after vanilla fine-tuning, most representations are concentrated in two regions of space, which reflects the highly anisotropic distribution of these representations. In contrast, the representations on the right plot are more evenly distributed throughout the space. The PCA visualization demonstrates that our isotropy enhancement method can produce a more uniformly distributed representation.

5.5 Syntax Probing

Through the discussion in §5.2, our method narrows the representation discrepancy between multi-

⁵https://projector.tensorflow.org/





(a) vanilla fine-tune (b) our isotropy enhancement met

Figure 6: PCA visualization of representations in vanilla fine-tuned XML-R and fine-tuned by our method.

Model	Ar	En	Hi	Ru	Tr	Zh
LAS						
XLM-R	17.4	48.5	21.0	32.5	24.4	4.7
+BN	4.5	19.2	5.7	7.4	9.4	4.1
+IsoBN	4.8	18.1	6.4	7.7	10.7	3.8
+ours	23.6	54.6	21.7	34.6	26.9	5.8
UAS						
XLM-R	32.4	55.7	37.5	44.3	41.2	17.7
+BN	15.8	32.1	19.3	19.0	24.3	14.3
+IsoBN	15.7	30.5	19.5	18.9	25.5	12.9
+ours	37.2	61.0	39.5	47.0	43.8	18.8

Table 3: Depprobe results on vanilla fine-tuned models and our proposed isotropy enhencement methods.

ple languages at the semantic level. As we saw in §2.2, many existing isotropic transformation methods do not preserve knowledge at the structural level, and we also conduct dependency syntax probe experiments on our proposed method with the same setting. Table 3 shows the LAS and UAS on XLM-R. Our proposed method can exceed the performance of the vanilla fine-tuning method on both metrics in all languages. In summary, the experimental results show that our proposed isotropy enhancement method enhances the isotropy of the representation distribution while maintaining the structural knowledge of the original representation. This may be because the distribution transformation by optimizing the Wasserstein distance can preserve some geometric characteristics of the original distribution (Panaretos and Zemel, 2019).

6 Related Work

Anisotropy of Contextual Representation. Nowadays, contextual representation (Peters et al., 2018; Devlin et al., 2019) often performs better than static representation in many NLP tasks. However, several studies (Gao et al., 2019; Ethayarajh, 2019; Cai et al., 2021) find contextual representations exhibit severe anisotropy in geometric properties. Their experiments show that

representations with high anisotropy negatively affect downstream tasks. Furthermore, Rajaee and Pilehvar (2022) find multilingual pre-trained language models have a higher degree of anisotropy than the corresponding monolingual ones.

Currently, a number of methods have been proposed to mitigate the degradation of contextual representations. Gao et al. (2019), Zhang et al. (2020) and Wang et al. (2020) tackle this problem by adding additional loss function constraints in the pre-training phase. In addition, there has been some work to enhance isotropy through post-processing methods. Li et al. (2020) utilize flow-based generative model to map contextual representations into isotropy standard normal distribution. Su et al. (2021) and Huang et al. (2021a) achieve the same effect by the whitening transformation. Rajaee and Pilehvar (2021a) propose a local cluster-based method. However, Rajaee and Pilehvar (2021b) find that though fine-tuning pre-trained language models can achieve a considerable performance boost, the representation space of fine-tuned models is still highly anisotropic. Unfortunately, many existing methods for adjusting the fine-tuned representation space for isotropy will hurt its performance. Our study finds that existing methods destroy the syntactic knowledge implied by original representations when applied to fine-tuning. In contrast, our proposed isotropy enhancement method can preserve as much important syntactic knowledge as possible in the fine-tuning stage.

Zero-shot Cross-lingual Transfer. Owing to the significant progress in multilingual pre-trained language models (mPLMs) (Devlin et al., 2019; Conneau and Lample, 2019; Conneau et al., 2020a; Xue et al., 2021; Chi et al., 2021, 2022; Scao et al., 2022b), zero-shot cross-lingual transfer achieves surprising performance in various NLP tasks (Hsu et al., 2019; Li et al., 2021; Sherborne and Lapata, 2022; Zheng et al., 2021).

However, to date, researchers have not been able to figure out what factors influence the ability of zero-shot cross-lingual transfer. Wu and Dredze (2019b) observe the sub-word overlap between the source and target languages has positive effects on the zero-shot performance. In contrast, some researchers (Pires et al., 2019; Karthikeyan et al., 2020) show no direct relationship between lexical overlap and cross-lingual transfer effects. de Vries et al. (2022) confirm the impact of some typological features, such as lexical-phonetic distances,

word order differences, and writing systems. Meanwhile, Chai et al. (2022) further find that word composition plays a more important role in crosslingual transfer than other language properties. Additionally, some studies have focused on the representation level and proposed many methods to align representations and induce language-agnostic representations (Cao et al., 2020; Libovický et al., 2019; Zhao et al., 2021; Tanti et al., 2021). Huang et al. (2021b) considered the difference in representation between the source and target languages as noise in the contextual embedding and utilized robust training methods to tolerate noise.

7 Conclusion

In this paper, we propose a simple but effective method to improve the performance of zero-shot cross-lingual transfer. By introducing the isotropy enhanced fine-tuning and constrained code-switching, our proposed method can induce moderate isotropic representation and align multilingual representation. Experimental results on three zero-shot cross-lingual transfer tasks demonstrate the performance superiority of our method over existing methods. Extensive analytical experiments further confirm the effectiveness of our method for enhancing isotropic representations and reducing cross-lingual representation discrepancy.

Limitations

Even though our work improves cross-lingual performance effectively, some limitations are still listed below:

- Our method is based on a widely accepted assumption: multilingual pre-trained language models can map the semantics of different languages to the same representation space, and representation alignment significantly affects crosslingual generalization ability. However, a pretrained model cannot cover all languages worldwide. For languages not seen in the pre-training stage, they may not be in the same representation space as the source language, and our method may have little effect.
- We conduct experiments on two strong masked language models. However, we have not successfully applied our method to the most promising generative pre-training models, such as BLOOM, and we will continue to explore in the future.
- Compared with the original fine-tuning, our method increases the training phase's time cost,

especially since calculating Wasserstein distance requires more computation. We will explore more efficient isotropy enhancement methods for cross-lingual transfer in the future.

Acknowledgements

This work is supported by the National Science Foundation of China (NSFC No. 62206194), the Natural Science Foundation of Jiangsu Province, China (Grant No. BK20220488).

References

Wasi Ahmad, Haoran Li, Kai-Wei Chang, and Yashar Mehdad. 2021. Syntax-augmented multilingual BERT for cross-lingual transfer. In *Proceedings of the 59th Annual Meeting of the Association for Computational Linguistics and the 11th International Joint Conference on Natural Language Processing (Volume 1: Long Papers)*, pages 4538–4554, Online. Association for Computational Linguistics.

Wasi Ahmad, Zhisong Zhang, Xuezhe Ma, Eduard Hovy, Kai-Wei Chang, and Nanyun Peng. 2019a. On difficulties of cross-lingual transfer with order differences: A case study on dependency parsing. In Proceedings of the 2019 Conference of the North American Chapter of the Association for Computational Linguistics: Human Language Technologies, Volume 1 (Long and Short Papers), pages 2440–2452, Minneapolis, Minnesota. Association for Computational Linguistics.

Wasi Uddin Ahmad, Zhisong Zhang, Xuezhe Ma, Kai-Wei Chang, and Nanyun Peng. 2019b. Cross-lingual dependency parsing with unlabeled auxiliary languages. In *Proceedings of the 23rd Conference on Computational Natural Language Learning (CoNLL)*, pages 372–382, Hong Kong, China. Association for Computational Linguistics.

Sanjeev Arora, Yuanzhi Li, Yingyu Liang, Tengyu Ma, and Andrej Risteski. 2016. A latent variable model approach to pmi-based word embeddings. *Transactions of the Association for Computational Linguistics*, 4:385–399.

Xingyu Cai, Jiaji Huang, Yuchen Bian, and Kenneth Church. 2021. Isotropy in the contextual embedding space: Clusters and manifolds. In *International Conference on Learning Representations*.

Steven Cao, Nikita Kitaev, and Dan Klein. 2020. Multilingual alignment of contextual word representations. In *International Conference on Learning Representa*tions.

Yuan Chai, Yaobo Liang, and Nan Duan. 2022. Crosslingual ability of multilingual masked language models: A study of language structure. In *Proceedings* of the 60th Annual Meeting of the Association for

- Computational Linguistics (Volume 1: Long Papers), pages 4702–4712, Dublin, Ireland. Association for Computational Linguistics.
- Zewen Chi, Li Dong, Furu Wei, Nan Yang, Saksham Singhal, Wenhui Wang, Xia Song, Xian-Ling Mao, Heyan Huang, and Ming Zhou. 2021. InfoXLM: An information-theoretic framework for cross-lingual language model pre-training. In *Proceedings of the 2021 Conference of the North American Chapter of the Association for Computational Linguistics: Human Language Technologies*, pages 3576–3588, Online. Association for Computational Linguistics.
- Zewen Chi, Shaohan Huang, Li Dong, Shuming Ma, Bo Zheng, Saksham Singhal, Payal Bajaj, Xia Song, Xian-Ling Mao, Heyan Huang, and Furu Wei. 2022. XLM-E: Cross-lingual language model pre-training via ELECTRA. In *Proceedings of the 60th Annual Meeting of the Association for Computational Linguistics (Volume 1: Long Papers)*, pages 6170–6182, Dublin, Ireland. Association for Computational Linguistics.
- Alexis Conneau, Kartikay Khandelwal, Naman Goyal, Vishrav Chaudhary, Guillaume Wenzek, Francisco Guzmán, Edouard Grave, Myle Ott, Luke Zettlemoyer, and Veselin Stoyanov. 2020a. Unsupervised cross-lingual representation learning at scale. In *Proceedings of the 58th Annual Meeting of the Association for Computational Linguistics*, pages 8440–8451, Online. Association for Computational Linguistics.
- Alexis Conneau and Guillaume Lample. 2019. Crosslingual language model pretraining. *Advances in neural information processing systems*, 32.
- Alexis Conneau, Ruty Rinott, Guillaume Lample, Adina Williams, Samuel Bowman, Holger Schwenk, and Veselin Stoyanov. 2018. XNLI: Evaluating crosslingual sentence representations. In *Proceedings of the 2018 Conference on Empirical Methods in Natural Language Processing*, pages 2475–2485, Brussels, Belgium. Association for Computational Linguistics.
- Alexis Conneau, Shijie Wu, Haoran Li, Luke Zettlemoyer, and Veselin Stoyanov. 2020b. Emerging cross-lingual structure in pretrained language models. In *Proceedings of the 58th Annual Meeting of the Association for Computational Linguistics*, pages 6022–6034, Online. Association for Computational Linguistics.
- Wietse de Vries, Martijn Wieling, and Malvina Nissim. 2022. Make the best of cross-lingual transfer: Evidence from POS tagging with over 100 languages. In *Proceedings of the 60th Annual Meeting of the Association for Computational Linguistics (Volume 1: Long Papers)*, pages 7676–7685, Dublin, Ireland. Association for Computational Linguistics.
- Jacob Devlin, Ming-Wei Chang, Kenton Lee, and Kristina Toutanova. 2019. BERT: Pre-training of

- deep bidirectional transformers for language understanding. In *Proceedings of the 2019 Conference of the North American Chapter of the Association for Computational Linguistics: Human Language Technologies, Volume 1 (Long and Short Papers)*, pages 4171–4186, Minneapolis, Minnesota. Association for Computational Linguistics.
- Zi-Yi Dou and Graham Neubig. 2021. Word alignment by fine-tuning embeddings on parallel corpora. In Proceedings of the 16th Conference of the European Chapter of the Association for Computational Linguistics: Main Volume, pages 2112–2128, Online. Association for Computational Linguistics.
- Kawin Ethayarajh. 2019. How contextual are contextualized word representations? Comparing the geometry of BERT, ELMo, and GPT-2 embeddings. In Proceedings of the 2019 Conference on Empirical Methods in Natural Language Processing and the 9th International Joint Conference on Natural Language Processing (EMNLP-IJCNLP), pages 55–65, Hong Kong, China. Association for Computational Linguistics.
- Xianghong Fang, Jian Li, Xiangchu Feng, and Benyou Wang. 2023. Rethinking uniformity in self-supervised representation learning.
- Fangxiaoyu Feng, Yinfei Yang, Daniel Cer, Naveen Arivazhagan, and Wei Wang. 2022. Language-agnostic BERT sentence embedding. In *Proceedings of the 60th Annual Meeting of the Association for Computational Linguistics (Volume 1: Long Papers)*, pages 878–891, Dublin, Ireland. Association for Computational Linguistics.
- Jun Gao, Di He, Xu Tan, Tao Qin, Liwei Wang, and Tieyan Liu. 2019. Representation degeneration problem in training natural language generation models. In *International Conference on Learning Representa*tions.
- Ruidan He, Linlin Liu, Hai Ye, Qingyu Tan, Bosheng Ding, Liying Cheng, Jiawei Low, Lidong Bing, and Luo Si. 2021. On the effectiveness of adapter-based tuning for pretrained language model adaptation. In Proceedings of the 59th Annual Meeting of the Association for Computational Linguistics and the 11th International Joint Conference on Natural Language Processing (Volume 1: Long Papers), pages 2208–2222, Online. Association for Computational Linguistics.
- Tsung-Yuan Hsu, Chi-Liang Liu, and Hung-yi Lee. 2019. Zero-shot reading comprehension by cross-lingual transfer learning with multi-lingual language representation model. In *Proceedings of the 2019 Conference on Empirical Methods in Natural Language Processing and the 9th International Joint Conference on Natural Language Processing (EMNLP-IJCNLP)*, pages 5933–5940, Hong Kong, China. Association for Computational Linguistics.
- Junjie Huang, Duyu Tang, Wanjun Zhong, Shuai Lu, Linjun Shou, Ming Gong, Daxin Jiang, and Nan

- Duan. 2021a. WhiteningBERT: An easy unsupervised sentence embedding approach. In *Findings of the Association for Computational Linguistics: EMNLP 2021*, pages 238–244, Punta Cana, Dominican Republic. Association for Computational Linguistics.
- Kuan-Hao Huang, Wasi Ahmad, Nanyun Peng, and Kai-Wei Chang. 2021b. Improving zero-shot crosslingual transfer learning via robust training. In *Proceedings of the 2021 Conference on Empirical Methods in Natural Language Processing*, pages 1684–1697, Online and Punta Cana, Dominican Republic. Association for Computational Linguistics.
- K Karthikeyan, Zihan Wang, Stephen Mayhew, and Dan Roth. 2020. Cross-lingual ability of multilingual bert: An empirical study. In *International Conference on Learning Representations*.
- Phillip Keung, Yichao Lu, György Szarvas, and Noah A. Smith. 2020. The multilingual Amazon reviews corpus. In *Proceedings of the 2020 Conference on Empirical Methods in Natural Language Processing (EMNLP)*, pages 4563–4568, Online. Association for Computational Linguistics.
- Simon Kornblith, Mohammad Norouzi, Honglak Lee, and Geoffrey Hinton. 2019. Similarity of neural network representations revisited. In *International Conference on Machine Learning*, pages 3519–3529. PMLR.
- Guillaume Lample, Alexis Conneau, Ludovic Denoyer, and Marc'Aurelio Ranzato. 2018a. Unsupervised machine translation using monolingual corpora only. In *International Conference on Learning Representa*tions.
- Guillaume Lample, Alexis Conneau, Marc'Aurelio Ranzato, Ludovic Denoyer, and Hervé Jégou. 2018b. Word translation without parallel data. In *International Conference on Learning Representations*.
- Bohan Li, Hao Zhou, Junxian He, Mingxuan Wang, Yiming Yang, and Lei Li. 2020. On the sentence embeddings from pre-trained language models. In *Proceedings of the 2020 Conference on Empirical Methods in Natural Language Processing (EMNLP)*, pages 9119–9130, Online. Association for Computational Linguistics.
- Juntao Li, Ruidan He, Hai Ye, Hwee Tou Ng, Lidong Bing, and Rui Yan. 2021. Unsupervised domain adaptation of a pretrained cross-lingual language model. In *Proceedings of the Twenty-Ninth International Conference on International Joint Conferences on Artificial Intelligence*, pages 3672–3678.
- Jindřich Libovický, Rudolf Rosa, and Alexander Fraser. 2019. How language-neutral is multilingual bert? arXiv preprint arXiv:1911.03310.
- Jiaqi Mu and Pramod Viswanath. 2019. All-but-the-top: Simple and effective postprocessing for word representations. In *International Conference on Learning Representations*.

- Max Müller-Eberstein, Rob van der Goot, and Barbara Plank. 2022. Probing for labeled dependency trees. In *Proceedings of the 60th Annual Meeting of the Association for Computational Linguistics (Volume 1: Long Papers)*, pages 7711–7726, Dublin, Ireland. Association for Computational Linguistics.
- Lin Pan, Chung-Wei Hang, Haode Qi, Abhishek Shah, Saloni Potdar, and Mo Yu. 2021. Multilingual BERT post-pretraining alignment. In *Proceedings of the 2021 Conference of the North American Chapter of the Association for Computational Linguistics: Human Language Technologies*, pages 210–219, Online. Association for Computational Linguistics.
- Victor M Panaretos and Yoav Zemel. 2019. Statistical aspects of wasserstein distances. *Annual review of statistics and its application*, 6:405–431.
- Matthew E. Peters, Mark Neumann, Mohit Iyyer, Matt Gardner, Christopher Clark, Kenton Lee, and Luke Zettlemoyer. 2018. Deep contextualized word representations. In *Proceedings of the 2018 Conference of the North American Chapter of the Association for Computational Linguistics: Human Language Technologies, Volume 1 (Long Papers)*, pages 2227–2237, New Orleans, Louisiana. Association for Computational Linguistics.
- Telmo Pires, Eva Schlinger, and Dan Garrette. 2019. How multilingual is multilingual BERT? In *Proceedings of the 57th Annual Meeting of the Association for Computational Linguistics*, pages 4996–5001, Florence, Italy. Association for Computational Linguistics.
- Libo Qin, Minheng Ni, Yue Zhang, and Wanxiang Che. 2021. Cosda-ml: multi-lingual code-switching data augmentation for zero-shot cross-lingual nlp. In *Proceedings of the Twenty-Ninth International Conference on International Joint Conferences on Artificial Intelligence*, pages 3853–3860.
- Sara Rajaee and Mohammad Taher Pilehvar. 2021a. A cluster-based approach for improving isotropy in contextual embedding space. In *Proceedings of the 59th Annual Meeting of the Association for Computational Linguistics and the 11th International Joint Conference on Natural Language Processing (Volume 2: Short Papers)*, pages 575–584, Online. Association for Computational Linguistics.
- Sara Rajaee and Mohammad Taher Pilehvar. 2021b. How does fine-tuning affect the geometry of embedding space: A case study on isotropy. In *Findings of the Association for Computational Linguistics: EMNLP 2021*, pages 3042–3049, Punta Cana, Dominican Republic. Association for Computational Linguistics.
- Sara Rajaee and Mohammad Taher Pilehvar. 2022. An isotropy analysis in the multilingual BERT embedding space. In *Findings of the Association for Computational Linguistics: ACL 2022*, pages 1309–1316, Dublin, Ireland. Association for Computational Linguistics.

- Antoine Salmona, Julie Delon, and Agnès Desolneux. 2021. Gromov-wasserstein distances between gaussian distributions. *arXiv preprint arXiv:2104.07970*.
- Teven Le Scao, Angela Fan, Christopher Akiki, Ellie Pavlick, Suzana Ilić, Daniel Hesslow, Roman Castagné, Alexandra Sasha Luccioni, François Yvon, Matthias Gallé, et al. 2022a. Bloom: A 176b-parameter open-access multilingual language model. arXiv preprint arXiv:2211.05100.
- Teven Le Scao, Thomas Wang, Daniel Hesslow, Lucile Saulnier, Stas Bekman, M Saiful Bari, Stella Bideman, Hady Elsahar, Niklas Muennighoff, Jason Phang, et al. 2022b. What language model to train if you have one million gpu hours? *arXiv preprint arXiv:2210.15424*.
- Tom Sherborne and Mirella Lapata. 2022. Zero-shot cross-lingual semantic parsing. In *Proceedings of the 60th Annual Meeting of the Association for Computational Linguistics (Volume 1: Long Papers)*, pages 4134–4153, Dublin, Ireland. Association for Computational Linguistics.
- Jianlin Su, Jiarun Cao, Weijie Liu, and Yangyiwen Ou. 2021. Whitening sentence representations for better semantics and faster retrieval. *arXiv preprint arXiv:2103.15316*.
- Marc Tanti, Lonneke van der Plas, Claudia Borg, and Albert Gatt. 2021. On the language-specificity of multilingual BERT and the impact of fine-tuning. In *Proceedings of the Fourth BlackboxNLP Workshop on Analyzing and Interpreting Neural Networks for NLP*, pages 214–227, Punta Cana, Dominican Republic. Association for Computational Linguistics.
- Lingxiao Wang, Jing Huang, Kevin Huang, Ziniu Hu, Guangtao Wang, and Quanquan Gu. 2020. Improving neural language generation with spectrum control. In *International Conference on Learning Representa*tions.
- Xiangpeng Wei, Rongxiang Weng, Yue Hu, Luxi Xing, Heng Yu, and Weihua Luo. 2021. On learning universal representations across languages. In *International Conference on Learning Representations*.
- Chuhan Wu, Fangzhao Wu, Tao Qi, and Yongfeng Huang. 2022. NoisyTune: A little noise can help you finetune pretrained language models better. In *Proceedings of the 60th Annual Meeting of the Association for Computational Linguistics (Volume 2: Short Papers)*, pages 680–685, Dublin, Ireland. Association for Computational Linguistics.
- Shijie Wu and Mark Dredze. 2019a. Beto, bentz, becas: The surprising cross-lingual effectiveness of bert. In Proceedings of the 2019 Conference on Empirical Methods in Natural Language Processing and the 9th International Joint Conference on Natural Language Processing (EMNLP-IJCNLP), pages 833–844.

- Shijie Wu and Mark Dredze. 2019b. Beto, bentz, becas: The surprising cross-lingual effectiveness of BERT. In Proceedings of the 2019 Conference on Empirical Methods in Natural Language Processing and the 9th International Joint Conference on Natural Language Processing (EMNLP-IJCNLP), pages 833–844, Hong Kong, China. Association for Computational Linguistics.
- Linting Xue, Noah Constant, Adam Roberts, Mihir Kale, Rami Al-Rfou, Aditya Siddhant, Aditya Barua, and Colin Raffel. 2020. mt5: A massively multilingual pre-trained text-to-text transformer. In *North American Chapter of the Association for Computational Linguistics*.
- Linting Xue, Noah Constant, Adam Roberts, Mihir Kale, Rami Al-Rfou, Aditya Siddhant, Aditya Barua, and Colin Raffel. 2021. mt5: A massively multilingual pre-trained text-to-text transformer. In *Proceedings of the 2021 Conference of the North American Chapter of the Association for Computational Linguistics: Human Language Technologies*, pages 483–498.
- Huiyun Yang, Huadong Chen, Hao Zhou, and Lei Li. 2022. Enhancing cross-lingual transfer by manifold mixup. In *International Conference on Learning Representations*.
- Jian Yang, Shuming Ma, Dongdong Zhang, Shuangzhi Wu, Zhoujun Li, and Ming Zhou. 2020. Alternating language modeling for cross-lingual pre-training. In *Proceedings of the AAAI Conference on Artificial Intelligence*, volume 34, pages 9386–9393.
- Yinfei Yang, Yuan Zhang, Chris Tar, and Jason Baldridge. 2019. PAWS-X: A cross-lingual adversarial dataset for paraphrase identification. In *Proceedings of the 2019 Conference on Empirical Methods in Natural Language Processing and the 9th International Joint Conference on Natural Language Processing (EMNLP-IJCNLP)*, pages 3687–3692, Hong Kong, China. Association for Computational Linguistics.
- Sicheng Yu, Hao Zhang, Yulei Niu, Qianru Sun, and Jing Jiang. 2021. COSY: COunterfactual SYntax for cross-lingual understanding. In Proceedings of the 59th Annual Meeting of the Association for Computational Linguistics and the 11th International Joint Conference on Natural Language Processing (Volume 1: Long Papers), pages 577–589, Online. Association for Computational Linguistics.
- Haode Zhang, Haowen Liang, Yuwei Zhang, Li-Ming Zhan, Xiao-Ming Wu, Xiaolei Lu, and Albert Lam. 2022. Fine-tuning pre-trained language models for few-shot intent detection: Supervised pre-training and isotropization. In *Proceedings of the 2022 Conference of the North American Chapter of the Association for Computational Linguistics: Human Language Technologies*, pages 532–542, Seattle, United States. Association for Computational Linguistics.

Zhong Zhang, Chongming Gao, Cong Xu, Rui Miao, Qinli Yang, and Junming Shao. 2020. Revisiting representation degeneration problem in language modeling. In *Findings of the Association for Computational Linguistics: EMNLP 2020*, pages 518–527, Online. Association for Computational Linguistics.

Wei Zhao, Steffen Eger, Johannes Bjerva, and Isabelle Augenstein. 2021. Inducing language-agnostic multilingual representations. In *Proceedings of *SEM 2021: The Tenth Joint Conference on Lexical and Computational Semantics*, pages 229–240, Online. Association for Computational Linguistics.

Bo Zheng, Li Dong, Shaohan Huang, Wenhui Wang, Zewen Chi, Saksham Singhal, Wanxiang Che, Ting Liu, Xia Song, and Furu Wei. 2021. Consistency regularization for cross-lingual fine-tuning. In *Proceedings of the 59th Annual Meeting of the Association for Computational Linguistics and the 11th International Joint Conference on Natural Language Processing (Volume 1: Long Papers)*, pages 3403–3417.

Wenxuan Zhou, Bill Yuchen Lin, and Xiang Ren. 2021. Isobn: fine-tuning bert with isotropic batch normalization. In *Proceedings of the AAAI Conference on Artificial Intelligence*, volume 35, pages 14621–14629.

A The characteristics of datasets

Table 4 shows the detailed characteristics of datasets.

Dataset	PAWS-X	XNLI	MARC
Task	Paraphrase	NLI	Sentiment
Class	2	3	5
lLangl	7	15	6
Metric	Acc.	Acc.	Acc.
Train	49,401	392,702	50,000
Dev	2,000	2,490	5,000
Test	2,000	5,010	5,000

Table 4: Characteristics of datasets

B Hyper-parameters

Table 5 shows the detail of hyper-parameters.

	PAWS-X		XN	ILI	MARC		
	mBERT	XLM-R	mBERT	XLM-R	mBERT	XLM-R	
lr	2e-5	5e-6	1e-5	5e-6	2e-5	2e-6	
λ_1	0.5	0.5	0.5	1.0	0.5	0.5	
λ_2	1.0	1.0	1.0	1.0	1.0	1.0	

Table 5: Details of hyper-parameters.

C Confidence interval

Table 6 shows the 95% confidence interval of the vanilla fine-tuning and our method.

	PAWS-X	XNLI	MARC
mBERT	83.51±0.07	66.34±0.48	45.80±2.00
mBERT+ours	85.29±0.29	67.20±0.15	47.90±0.78
mBERT+DA+ours	85.50±0.16	67.47±0.13	48.21±0.93
XLM-R	87.01±0.80	79.35±0.19	58.88 ± 0.18
XLM-R+ours	89.03±0.13	80.90±0.56	59.71 ± 0.13
XLM-R+DA+ours	89.48±0.28	81.40±0.08	59.89 ± 0.12

Table 6: The 95% confidence interval of results.

D Results for each task and language

Table 7-9 show detailed results for each language in PAWS-X, XNLI and MARC.

Models	en	de	es	fr	ja	ko	zh	avg
mBERT	93.97	85.92	88.16	87.85	75.16	74.34	79.17	83.51
mBERT+BN	94.07	85.90	87.69	87.07	75.09	72.77	78.34	82.99
mBERT+IsoBN	93.98	85.76	88.12	87.64	74.97	73.77	79.14	83.34
mBERT+CosReg	93.96	85.75	88.60	87.70	74.28	73.30	78.67	83.18
mBERT+NoisyTune	93.69	86.59	88.22	88.02	76.42	74.23	79.85	83.86
mBERT+DA	93.47	88.3	88.27	88.33	77.90	77.04	80.71	84.86
mBERT+ours	94.16	87.53	89.70	89.35	78.06	77.30	80.91	85.29
mBERT+DA+ours	93.40	87.91	88.90	89.29	79.35	77.87	81.79	85.50
XLM-R	95.57	89.77	90.19	90.57	80.30	79.80	83.17	87.01
XLM-R+BN	95.46	90.38	90.82	91.02	80.63	80.25	83.59	87.45
XLM-R+IsoBN	95.42	90.64	90.86	90.75	81.51	80.66	83.36	87.60
XLM-R+CosReg	95.59	90.79	90.99	91.75	80.95	80.22	83.82	87.73
XLM-R+NoisyTune	95.39	90.58	90.90	91.17	80.80	80.61	83.26	87.53
XLM-R+DA	95.56	91.21	91.51	92.06	82.71	83.70	85.27	88.86
XLM-R+ours	95.64	91.37	91.98	92.61	83.19	83.15	85.25	89.03
XLM-R+DA+ours	96.09	92.00	92.13	92.59	83.66	84.26	85.60	89.48

Table 7: Detailed results in different languages on PAWS-X.

Models	en	ar	bg	de	el	es	fr	hi
mBERT	82.36	65.21	69.03	71.54	67.30	74.84	74.00	60.09
mBERT+BN	82.61	65.04	68.89	71.53	67.27	74.99	74.44	60.07
mBERT+IsoBN	82.38	64.98	69.25	71.46	67.37	74.55	74.06	60.56
mBERT+CosReg	82.68	64.89	68.36	71.55	67.17	74.48	73.99	59.91
mBERT+NoisyTune	82.73	65.03	68.89	71.72	67.05	74.57	74.07	60.74
mBERT+DA	81.63	64.73	68.48	71.22	66.39	74.77	73.71	60.08
mBERT+ours	82.73	65.47	68.74	72.34	67.67	75.67	74.72	61.62
mBERT+DA+ours	80.97	66.04	68.88	72.24	67.90	75.13	74.40	63.27
XLM-R	88.34	77.71	82.43	82.87	81.41	83.81	82.60	75.74
XLM-R+BN	88.60	77.99	82.42	82.90	81.53	83.92	82.61	75.82
XLM-R+IsoBN	88.52	78.30	82.63	82.90	81.79	84.08	82.75	75.95
XLM-R+CosReg	88.26	77.62	82.21	82.78	81.43	83.58	82.75	75.62
XLM-R+NoisyTune	88.61	78.11	82.97	82.96	81.80	83.96	82.75	76.20
XLM-R+DA	88.13	80.35	84.61	83.28	83.04	84.80	83.82	77.85
XLM-R+ours	89.13	80.33	84.06	83.55	82.84	85.22	83.79	77.90
XLM-R+DA+ours	88.42	81.07	84.83	83.44	83.78	85.10	84.49	79.05
Models	ru	sw	th	tr	ur	vi	zh	avg
mBERT	69.28	49.42	53.56	61.06	58.10	70.07	69.24	66.34
mBERT mBERT+BN	69.28 69.50	49.42 49.61	53.56 52.91	61.06 61.51	58.10 58.15	70.07 70.24	69.24 69.09	66.34 66.39
mBERT+BN	69.50	49.61	52.91	61.51	58.15	70.24	69.09	66.39
mBERT+BN mBERT+IsoBN	69.50 69.46	49.61 49.71	52.91 54.25	61.51 61.82	58.15 58.64	70.24 70.82	69.09 69.69	66.39 66.60
mBERT+BN mBERT+IsoBN mBERT+CosReg	69.50 69.46 68.92	49.61 49.71 50.19	52.91 54.25 53.36	61.51 61.82 61.41	58.15 58.64 57.83	70.24 70.82 70.27	69.09 69.69 69.19	66.39 66.60 66.28
mBERT+BN mBERT+IsoBN mBERT+CosReg mBERT+NoisyTune	69.50 69.46 68.92 69.45	49.61 49.71 50.19 49.04	52.91 54.25 53.36 54.02	61.51 61.82 61.41 61.00	58.15 58.64 57.83 58.14	70.24 70.82 70.27 70.57	69.09 69.69 69.19 69.58	66.39 66.60 66.28 66.44
mBERT+BN mBERT+IsoBN mBERT+CosReg mBERT+NoisyTune mBERT+DA	69.50 69.46 68.92 69.45 69.60	49.61 49.71 50.19 49.04 48.66	52.91 54.25 53.36 54.02 53.89	61.51 61.82 61.41 61.00 60.70	58.15 58.64 57.83 58.14 59.78	70.24 70.82 70.27 70.57 70.58	69.09 69.69 69.19 69.58 70.58	66.39 66.60 66.28 66.44 66.32
mBERT+BN mBERT+IsoBN mBERT+CosReg mBERT+NoisyTune mBERT+DA mBERT+ours	69.50 69.46 68.92 69.45 69.60 69.15	49.61 49.71 50.19 49.04 48.66 51.35 50.90 71.38	52.91 54.25 53.36 54.02 53.89 55.03	61.51 61.82 61.41 61.00 60.70 63.57	58.15 58.64 57.83 58.14 59.78 58.68	70.24 70.82 70.27 70.57 70.58 71.80	69.09 69.69 69.19 69.58 70.58 70.55	66.39 66.60 66.28 66.44 66.32 67.27
mBERT+BN mBERT+IsoBN mBERT+CosReg mBERT+NoisyTune mBERT+DA mBERT+ours mBERT+DA+ours	69.50 69.46 68.92 69.45 69.60 69.15 69.26	49.61 49.71 50.19 49.04 48.66 51.35 50.90	52.91 54.25 53.36 54.02 53.89 55.03 54.89	61.51 61.82 61.41 61.00 60.70 63.57 62.96	58.15 58.64 57.83 58.14 59.78 58.68 60.92	70.24 70.82 70.27 70.57 70.58 71.80 72.28	69.09 69.69 69.19 69.58 70.58 70.55 72.06	66.39 66.60 66.28 66.44 66.32 67.27 67.47
mBERT+BN mBERT+IsoBN mBERT+CosReg mBERT+NoisyTune mBERT+DA mBERT+ours mBERT+DA+ours XLM-R	69.50 69.46 68.92 69.45 69.60 69.15 69.26	49.61 49.71 50.19 49.04 48.66 51.35 50.90 71.38	52.91 54.25 53.36 54.02 53.89 55.03 54.89	61.51 61.82 61.41 61.00 60.70 63.57 62.96	58.15 58.64 57.83 58.14 59.78 58.68 60.92	70.24 70.82 70.27 70.57 70.58 71.80 72.28	69.09 69.69 69.19 69.58 70.58 70.55 72.06	66.39 66.60 66.28 66.44 66.32 67.27 67.47
mBERT+BN mBERT+IsoBN mBERT+CosReg mBERT+NoisyTune mBERT+DA mBERT+ours mBERT+DA+ours XLM-R XLM-R	69.50 69.46 68.92 69.45 69.60 69.15 69.26 79.94 79.90	49.61 49.71 50.19 49.04 48.66 51.35 50.90 71.38 71.59 71.87 71.34	52.91 54.25 53.36 54.02 53.89 55.03 54.89 76.41 76.71	61.51 61.82 61.41 61.00 60.70 63.57 62.96 78.39 78.26	58.15 58.64 57.83 58.14 59.78 58.68 60.92 71.49 71.60	70.24 70.82 70.27 70.57 70.58 71.80 72.28 79.22 79.35	69.09 69.69 69.19 69.58 70.58 70.55 72.06 78.51 78.70	66.39 66.60 66.28 66.44 66.32 67.27 67.47 79.35 79.46
mBERT+BN mBERT+IsoBN mBERT+CosReg mBERT+NoisyTune mBERT+DA mBERT+ours mBERT+DA+ours XLM-R XLM-R XLM-R+IsoBN	69.50 69.46 68.92 69.45 69.60 69.15 69.26 79.94 79.90 80.20	49.61 49.71 50.19 49.04 48.66 51.35 50.90 71.38 71.59 71.87	52.91 54.25 53.36 54.02 53.89 55.03 54.89 76.41 76.71 76.92	61.51 61.82 61.41 61.00 60.70 63.57 62.96 78.39 78.26 78.67	58.15 58.64 57.83 58.14 59.78 58.68 60.92 71.49 71.60 71.90	70.24 70.82 70.27 70.57 70.58 71.80 72.28 79.22 79.35 79.65	69.09 69.69 69.19 69.58 70.55 72.06 78.51 78.70 78.77	66.39 66.60 66.28 66.44 66.32 67.27 67.47 79.35 79.46 79.66
mBERT+BN mBERT+IsoBN mBERT+CosReg mBERT+NoisyTune mBERT+DA mBERT+ours mBERT+DA+ours XLM-R XLM-R XLM-R+IsoBN XLM-R+CosReg	69.50 69.46 68.92 69.45 69.60 69.15 69.26 79.94 79.90 80.20 79.65	49.61 49.71 50.19 49.04 48.66 51.35 50.90 71.38 71.59 71.87 71.34	52.91 54.25 53.36 54.02 53.89 55.03 54.89 76.41 76.71 76.92 76.45	61.51 61.82 61.41 61.00 60.70 63.57 62.96 78.39 78.26 78.67 78.38	58.15 58.64 57.83 58.14 59.78 58.68 60.92 71.49 71.60 71.90 71.36	70.24 70.82 70.27 70.57 70.58 71.80 72.28 79.22 79.35 79.65 79.28	69.09 69.69 69.19 69.58 70.55 72.06 78.51 78.70 78.77 78.34	66.39 66.60 66.28 66.44 66.32 67.27 67.47 79.35 79.46 79.66 79.27
mBERT+BN mBERT+IsoBN mBERT+CosReg mBERT+NoisyTune mBERT+DA mBERT+ours mBERT+DA+ours XLM-R XLM-R+SN XLM-R+IsoBN XLM-R+CosReg XLM-R+NoisyTune	69.50 69.46 68.92 69.45 69.60 69.15 69.26 79.94 79.90 80.20 79.65 80.18	49.61 49.71 50.19 49.04 48.66 51.35 50.90 71.38 71.59 71.87 71.34 72.17	52.91 54.25 53.36 54.02 53.89 55.03 54.89 76.41 76.71 76.92 76.45 77.20	61.51 61.82 61.41 61.00 60.70 63.57 62.96 78.39 78.26 78.67 78.38 78.89	58.15 58.64 57.83 58.14 59.78 58.68 60.92 71.49 71.60 71.90 71.36 71.93	70.24 70.82 70.27 70.57 70.58 71.80 72.28 79.22 79.35 79.65 79.28 79.34	69.09 69.69 69.19 69.58 70.55 72.06 78.51 78.70 78.77 78.34 78.88	66.39 66.60 66.28 66.44 66.32 67.27 67.47 79.35 79.46 79.66 79.27 79.73

Table 8: Detailed results in different languages on XNLI.

Models	en	de	es	fr	ja	zh	avg
mBERT	61.37	45.39	44.81	46.86	39.15	37.22	45.80
mBERT+BN	61.69	44.52	42.88	44.71	38.63	34.15	44.43
mBERT+IsoBN	61.65	44.85	44.38	46.27	38.11	37.02	45.38
mBERT+CosReg	62.75	47.51	45.91	46.88	39.79	37.48	46.72
mBERT+NoisyTune	61.44	46.60	45.23	47.06	39.57	38.15	46.34
mBERT+DA	61.69	48.40	46.70	47.22	39.26	38.61	46.98
mBERT+ours	63.25	48.99	47.94	48.18	39.68	39.36	47.90
mBERT+DA+ours	62.60	50.58	48.14	48.51	39.84	39.63	48.21
XLM-R	65.64	63.62	57.68	58.34	55.13	52.85	58.88
XLM-R+BN	65.90	64.35	57.82	58.54	56.03	53.10	59.29
XLM-R+IsoBN	65.78	63.98	57.58	58.74	55.88	53.30	59.21
XLM-R+CosReg	66.23	64.29	58.22	58.93	55.66	53.43	59.46
XLM-R+NoisyTune	65.41	63.90	57.72	58.28	56.06	52.57	58.99
XLM-R+DA	66.62	64.37	58.54	58.80	54.68	53.87	59.48
XLM-R+ours	66.53	64.54	58.90	59.22	56.28	52.81	59.71
XLM-R+DA+ours	66.54	65.15	58.84	58.97	56.77	53.08	59.89

Table 9: Detailed results in different languages on MARC.