Instances and Labels: Hierarchy-aware Joint Supervised Contrastive Learning for Hierarchical Multi-Label Text Classification

Simon Chi Lok U^{1*} Jie He^{1*} Víctor Gutiérrez-Basulto 2 Jeff Z. Pan 1† 1 University of Edinburgh 2 Cardiff University c.l.u@sms.ed.ac.uk, j.he@ed.ac.uk gutierrezbasultov@cardiff.ac.uk, j.z.pan@ed.ac.uk

Abstract

Hierarchical multi-label text classification (HMTC) aims at utilizing a label hierarchy in multi-label classification. Recent approaches to HMTC deal with the problem of imposing an overconstrained premise on the output space by using contrastive learning on generated samples in a semi-supervised manner to bring text and label embeddings closer. However, the generation of samples tends to introduce noise as it ignores the correlation between similar samples in the same batch. One solution to this issue is supervised contrastive learning, but it remains an underexplored topic in HMTC due to its complex structured labels. To overcome this challenge, we propose HJCL, a Hierarchy-aware Joint Supervised Contrastive Learning method that bridges the gap between supervised contrastive learning and HMTC. Specifically, we employ both instance-wise and label-wise contrastive learning techniques and carefully construct batches to fulfill the contrastive learning objective. Extensive experiments on four multi-path HMTC datasets demonstrate that HJCL achieves promising results and the effectiveness of Contrastive Learning on HMTC. Code and data are available at https://github.com/simonucl/HJCL.

1 Introduction

Text classification is a fundamental problem in natural language processing (NLP), which aims to assign one or multiple categories to a given document based on its content. The task is essential in many NLP applications, e.g. in discourse relation recognition (Chan et al., 2023), scientific document classification (Sadat and Caragea, 2022), or e-commerce product categorization (Shen et al., 2021). In practice, documents might be tagged with multiple categories that can be organized in a concept hierarchy, such as a taxonomy of a knowledge graph (Pan et al., 2017b,a), cf. Figure 1. The

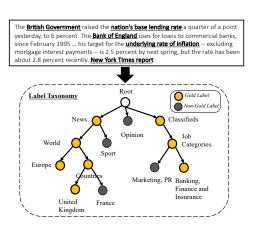


Figure 1: Example of an input sample and its annotated labels from the New York Times dataset (Sandhaus, 2008). The Label Taxonomy is a subgraph of the actual hierarchy.

task of assigning multiple hierarchically structured categories to documents is known as *hierarchical multi-label text classification* (HMTC).

A major challenge for HMTC is how to semantically relate the input sentence and the labels in the taxonomy to perform classification based on the hierarchy. Recent approaches to HMTC handle the hierarchy in a global way by using graph neural networks to incorporate the hierarchical information into the input text to pull together related input embeddings and label embeddings in the same latent space (Zhou et al., 2020; Deng et al., 2021; Chen et al., 2021; Wang et al., 2022b; Jiang et al., 2022). At the inference stage, most global methods reduce the learned representation into level-wise embeddings and perform prediction in a top-down fashion to retain hierarchical consistency. However, these methods ignore the correlation between labels at different paths (with varying lengths) and different levels of abstraction.

To overcome these challenges, we develop a method based on contrastive learning (CL) (Chen et al., 2020). So far, the application of contrastive learning in hierarchical multi-label classification

^{*}The first two authors contributed equally.

[†] Corresponding author.

has received very little attention. This is because it is difficult to create meaningful positive and negative pairs: given the dependency of labels on the hierarchical structure, each sample could be characterized with multiple labels, which makes it hard to find samples with the exact same labels (Zheng et al., 2021). Previous endeavors in text classification with hierarchically structured labels employ data augmentation methods to construct positive pairs (Wang et al., 2022a; Long and Webber, 2022). However, these approaches primarily focus on pushing apart inter-class labels within the same sample but do not fully utilize the intra-class labels across samples. A notable exception is the work by Zhang et al. (2022a) in which CL is performed across hierarchical samples, leading to considerable performance improvements. However, this method is restricted by the assumption of a fixed depth in the hierarchy i.e., it assumes all paths in the hierarchy have the same length.

To tackle the above challenges, we introduce a supervised contrastive learning method, HJCL, based on utilising in-batch sample information for establishing the label correlations between samples while retaining the hierarchical structure. Technically, HJCL aims at achieving two main goals: 1) For instance pairs, the representations of intra-class should obtain higher similarity scores than interclass pairs, meanwhile intra-class pairs at deeper levels obtain more weight than pairs at higher levels. 2) For label pairs, their representations should be pulled close if their original samples are similar. This requires careful choices between positive and negative samples to adjust the contrastive learning based on the hierarchical structure and label similarity. To achieve these goals, we first adopt a text encoder and a label encoder to map the embeddings and hierarchy labels into a shared representation space. Then, we utilize a multi-head mechanism to capture different aspects of the semantics to label information and acquire label-specific embeddings. Finally, we introduce two contrastive learning objectives that operate at the instance level and the label level. These two losses allow HJCL to learn good semantic representations by fully exploiting information from in-batch instances and labels. We note that the proposed contrastive learning objectives are aligned with two key properties related to CL: uniformity and alignment (Wang and Isola, 2020). Uniformity favors feature distribution that preserves maximal mutual information between the

representations and task output, i.e., the hierarchical relation between labels. Alignment refers to the encoder being able to assign similar features to closely related samples/labels. We also emphasize that unlike previous methods (Zhang et al., 2022a), our approach has no assumption on the depth of the hierarchy.

Our main contributions are as follows:

- We propose HJCL, a representation learning approach that bridges the gap between supervised contrastive learning and Hierarchical Multi-label Text Classification.
- We propose a novel supervised contrastive loss on hierarchical structure labels that weigh based on both hierarchy and sample similarity, which resolves the difficulty of applying vanilla contrastive in HMTC and fully utilizes the label information between samples.
- We evaluate HJCL on four multi-path datasets.
 Experimental results show its effectiveness.
 We also carry out extensive ablation studies.

2 Related Work

Hierarchical Multi-label Text Classification Existing HMTC methods can be divided into two groups based on how they utilize the label hierarchy: local or global approaches. The local approach (Kowsari et al., 2017; Banerjee et al., 2019) reuses the idea of flat multi-label classification tasks and trains unique models for each level of the hierarchy. In contrast, global methods treat the hierarchy as a whole and train a single model for classification. The main objective is to exploit the semantic relationship between the input and the hierarchical labels. Existing methods commonly use reinforcement learning (Mao et al., 2019), meta-learning (Wu et al., 2019), attention mechanisms (Zhou et al., 2020), information maximization (Deng et al., 2021), and matching networks (Chen et al., 2021). However, these methods learn the input text and label representations separately. Recent works have chosen to incorporate stronger graph encoders (Wang et al., 2022a), modify the hierarchy into different representations, e.g. text sequences (Yu et al., 2022), or directly incorporate the hierarchy into the text encoder (Jiang et al., 2022; Wang et al., 2022b). To the best of our knowledge, HJCL is the first work to utilize supervised contrastive learning for the HMTC task.

Contrastive Learning In HMTC, there are two major constraints that make challenging for *su*-

pervised contrastive learning (SCL) (Gunel et al., 2020) to be effective: multi-label and hierarchical labels. Indeed, SCL was originally proposed for samples with single labels, and determining positive and negative sets becomes difficult. Previous methods resolved this issue mainly by reweighting the contrastive loss based on the similarity to positive and negative samples (Suresh and Ong, 2021; Zheng et al., 2021). Note that the presence of a hierarchy exacerbates this problem. ContrastiveIDRR (Long and Webber, 2022) performed semi-supervised contrastive learning on hierarchystructured labels by contrasting the set of all other samples from pairs generated via data augmentation. Su et al. (2022b) addressed the sampling issue using a kNN strategy on the trained samples. In contrast to previous methods, HJCL makes further progress by directly performing supervised contrastive learning on in-batch samples. In a recent study in computer vision, HiMulConE (Zhang et al., 2022a) proposed a method similar to ours that focused on hierarchical multi-label classification with a hierarchy of fix depth. However, HJCL does not impose constraints on the depth of the hierarchy and achieves this by utilizing a multi-headed attention mechanism.

3 Background

Task Formulation Let $\mathcal{Y} = \{y_1, \dots, y_n\}$ be a set of labels. A hierarchy $\mathcal{H} = (T, \tau)$ is a labelled tree with T = (V, E) a tree and $\tau : V \to \mathcal{Y}$ a labelling function. For simplicity, we will not distinguish between the node and its label, i.e. a label y_i will also denote the corresponding node. Given an input text $\mathcal{X} = \{\mathbf{x}_1, \dots, \mathbf{x}_m\}$ and a hierarchy H, the hierarchical multi-label text classification (HMTC) problem aims at categorizing the input text into a set of labels $Y \subseteq \mathcal{Y}$, i.e., at finding a function \mathcal{F} such that given a hierarchy, it maps a document \mathbf{x}_i to a label set $Y \subseteq \mathcal{Y}$. Note that, as shown in Figure 1, a label set Y could contain elements from different paths in the hierarchy. We say that a label set Y is *multi-path* if we can partition Y (modulo the root) into sets $Y^1, \ldots, Y^k, k \geq 2$, such that each Y^i is a path in \mathcal{H} .

Multi-headed Attention Vaswani et al. (2017) extended the standard attention mechanism (Luong et al., 2015) to allow the model to jointly attend to information from different representation subspaces at different positions. Instead of computing a single attention function, this method first

projects the query Q, key K and value V onto h different heads and an attention function is applied individually to these projections. The output is a linear transformation of the concatenation of all attention outputs: The multi-headed attention is defined as follows (Lee et al., 2018):

$$\begin{aligned} \textit{Multihead}(Q,K,V) &= W^O\left[O_1||O_2||\dots||O_h\right] \\ \text{where } O_j &= \textit{Attention}(QW_j^q,KW_j^k,VW_j^v), \text{ and } \\ W_j^q,W_j^k &\in \mathbb{R}^{d_q\times d_q^h},\ W_j^v \in \mathbb{R}^{d_v\times d_v^h} \text{ and } W^O \in \\ \mathbb{R}^{hd_v^h\times d} \text{ are learnable parameters in the multi-head attention. } ||\text{ represents the concatenation operation,} \\ d_q^h &= d_q/h \text{ and } d_v^h = d_v/h. \end{aligned}$$

Supervised Contrastive Learning Given a mini-batch with m samples and n labels, we define the set of label embeddings as $Z = \{z_{ij} \in \mathbb{R}^d \mid i \in [1,m], j \in [1,n]\}$ and the set of ground-truth labels as $Y = \{y_{ij} \in \{0,1\} \mid i \in [1,m], j \in [1,n]\}$. Each label embedding can be seen as an independent instance and can be associated to a label $\{(z_{ij},y_{ij})\}_{ij}$. We further define $I = \{z_{ij} \in Z \mid y_{ij} = 1\}$ as the gold label set. Given an anchor sample z_{ij} from I, we define its positive set as $\mathcal{P}_{ij} = \{z_{kj} \in I \mid y_{kj} = y_{ij} = 1\}$ and its negative set as $\mathcal{N}_{ij} = I \setminus \{\{z_{ij}\} \cup \mathcal{P}_{ij}\}$. The supervised contrastive learning loss (SupCon) (Khosla et al., 2020) is formulated as follows:

$$\mathcal{L}_{con} = \sum_{z_{ij} \in I} \frac{-1}{|\mathcal{P}_{ij}|} \sum_{z_p \in \mathcal{P}_{ij}} log \frac{\exp(z_{ij} \cdot z_p / \tau)}{\sum_{z_a \in \mathcal{P}_{ij} \cup \mathcal{N}_{ij}} \exp(z_{ij} \cdot z_a / \tau)}$$
(2)

4 Methodology

The overall architecture of HJCL is shown in Fig. 2. In a nutshell, HJCL first extracts a label-aware embedding for each label and the tokens from the input text in the embedding space. HJCL combines two distinct types of supervised contrastive learning to jointly leverage the hierarchical information and the label information from in-batch samples.: (i) Instance-level Contrastive Learning and (ii) Hierarchy-aware Label-enhanced Contrastive Learning (HiLeCon).

4.1 Label-Aware Embedding

In the context of HMTC, a major challenge is that different parts of the text could contain information related to different paths in the hierarchy. To overcome this problem, we first design and extract label-aware embeddings from input texts, with the

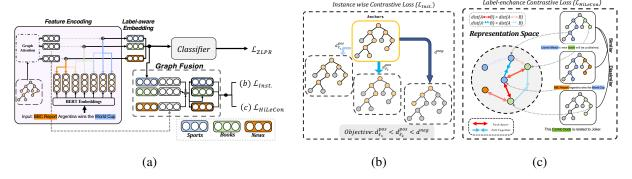


Figure 2: The model architecture for HJCL. The model is split into three parts: (a) shows the multi-headed attention and the extraction of label-aware embeddings; parts (b) and (c) show the instance-wise and label-wise contrastive learning. The legend on the lower left of (a) shows the labels corresponding to each color. We use different colors to identify the strength of contrast: the lighter the color, the less pushing/pulling between two instances/labels.

objective of learning the unique label embeddings between labels and sentences in the input text.

Following previous work (Wang et al., 2022a; Jiang et al., 2022), we use BERT (Devlin et al., 2019) as text encoder, which maps the input tokens into the embedding space: $H = \{h_1, \ldots, h_m\}$, where h_i is the hidden representation for each input token x_i and $H \in \mathbb{R}^{m \times d}$. For the label embeddings, we initialise them with the average of the BERT-embedding of their text description, $Y' = \{y'_1, \ldots, y'_n\}, Y' \in \mathbb{R}^{n \times d}$. To learn the hierarchical information, a graph attention network (GAT) (Velickovic et al., 2018) is used to propagate the hierarchical information between nodes in Y'.

After mapping them into the same representation space, we perform multi-head attention as defined at Eq. 1, by setting the i^{th} label embedding y_i as the query Q, and the input tokens representation H as both the key and value. The label-aware embedding g_i is defined as follows: $\mathbf{g}_i = Multihead(\mathbf{y}_i', H, H)$, where $i \in [1, n]$ and $\mathbf{g}_i \in \mathbb{R}^d$. Each \mathbf{g}_i is computed by the attention weight between the label y_i and each input token in H, then multiplied by the input tokens in H to get the label-aware embeddings. The label-aware embedding \mathbf{g}_i can be seen as the pooled representation of the input tokens in H weighted by its semantic relatedness to the label y_i .

4.2 Integrating with Contrastive Learning

Following the general paradigm for contrastive learning (Khosla et al., 2020; Wang et al., 2022a), the learned embedding g_i has to be projected into a new subspace, in which contrastive learning takes place. Taking inspiration from Wang et al. (2018) and Liu et al. (2022), we fuse the label representa-

tions and the learned embeddings to strengthen the label information in the embeddings used by contrastive learning, $a_i = [\mathbf{g}_i || \mathbf{y}_i'] \in \mathbb{R}^{2d}$. An attention mechanism is then applied to the final representation $z_i = \alpha_i^T H$, where $z_i \in \mathbb{R}^d$, $\alpha_i \in \mathbb{R}^{m \times 1}$, $\alpha_i = softmax(H(\mathbf{W}_a a_i + \mathbf{b}_a))$ ($\mathbf{W}_a \in \mathbb{R}^{d \times 2d}$ and $\mathbf{b}_a \in \mathbb{R}^d$ are trainable parameters)

Instance-level Contrastive Learning For instance-wise contrastive learning, the objective is simple: the anchor instances should be closer to the instances with similar label-structure than to the instances with unrelated labels, cf. Fig. 2. Moreover, the anchor nodes should be closer to positive instance pairs at deeper levels in the hierarchy than to positive instance pairs at higher levels. Following this objective, we define a distance inequality: $dist_{\ell_1}^{pos} < dist_{\ell_2}^{pos} < dist^{neg}$, where $1 \le \ell_2 < \ell_1 \le L$ and $dist_{\ell}^{pos}$ is the distance between the anchor instance X_i and X_{ℓ} , which have the same labels at level ℓ .

Given a mini-batch for instances $\{(Z_i,Y_i)\}_n$, where $Z_i=\{z_{ij}\mid j\in[0,n]\}, Z_i\in\mathbb{R}^{n\times d}$ contains the label-aware embeddings for sample i, we define their subsets at level ℓ as $Z_i^\ell=\{z_{ij}\mid z_{ij}\in Z_i, depth(y_{ij})\leq \ell\}, Y_i^\ell=\{y_{ij}\mid depth(y_{ij})\leq \ell\}.$

$$\mathcal{L}^{level}(Z_i^\ell, Z_j^\ell) = \mathrm{log} \frac{\exp(X_i^\ell \cdot X_j^\ell/\tau)}{\sum_{Z_k \in \mathcal{N}_\ell \backslash i} \exp(X_i^\ell \cdot X_k^\ell/\tau)}$$

where $X_i^\ell = average(Z_i^\ell)$ and $X_i^\ell \in \mathbb{R}^d$ is the mean pooling representation of $Z_i^\ell \in \mathbb{R}^{n^\ell \times d}$.

$$\mathcal{L}_{\text{Inst.}} = \frac{1}{L} \sum_{l}^{L} \frac{-1}{|\mathcal{P}_{\ell}|} \sum_{i \in I} \sum_{Z_{j} \in \mathcal{P}_{\ell}} \mathcal{L}^{\textit{level}}(Z_{i}^{\ell}, Z_{j}^{\ell}) \cdot exp(\frac{1}{|L| - \ell})$$

where $L = \{1, \dots, \ell_h\}$ is the set of levels in the taxonomy, |L| is the maximum depth and the term

 $exp(\frac{1}{|L|-\ell})$ is a penalty applied to pairs constructed from deeper levels in the hierarchy, forcing them to be closer than pairs constructed from shallow levels.

Label-level Contrastive Learning We will also introduce label-wise contrastive learning. This is possible due to our extraction of label-aware embeddings in Section 4.1, which allows us to learn each label embedding independently. Although Equation 2 performs well in multi-class classification (Zhang et al., 2022b), it is not the case for multi-label classification with hierarchy. (1) It ignores the semantic relation from their original sample $\{\mathcal{X}_i, \mathcal{X}_k\}$. (2) \mathcal{N}_{ij} contains the label embeddings from the same samples but with different classes, z_{ik} . Pushing apart labels that are connected in the hierarchy could damage the classification performance. To bridge this gap, we propose a Hierarchy-aware Label-Enhanced Contrastive Loss Function (HiLeCon), which carefully weighs the contrastive strength based on the relatedness of the positive and negative labels with the anchor labels. The basic idea is to weigh the degree of contrast between two label embeddings z_i , z_j by their samples' label similarity, $Y_i, Y_j \in \{0, 1\}^n$. In particular, in supervised contrastive learning, the gold labels for the samples from where the label pairs come can be used for their similarity measurement. We will use a variant of the Hamming metric that treats differently labels occurring at different levels of the hierarchy, such that pairs of labels at higher level should have a larger semantic difference than pairs of labels at deeper levels. Our metric between Y_i and Y_j is defined as follows:

$$\rho(Y_i, Y_j) = \sum_{k=0}^{n} dist(y_{ik}, y_{jk})$$

$$dist(y_{ik}, y_{jk}) = \begin{cases} |L| - \ell_k + 1 & y_{ik} \neq y_{jk} \\ 0 & \text{Otherwise} \end{cases}$$

where ℓ_i is the level of the *i*-th label in the hierarchy. For example, the distance between *News* and *Classifields* in Figure 1 is 4, while the distance between *United Kingdom* and *France* is only 1. Intuitively, this is the case because *United Kingdom* and *France* are both under *Countries*, and samples with these two labels could still share similar contexts relating to the *World News*.

We can now use our metric to set the weight between positive pairs $z_{ij} \in \mathcal{P}_{ij}$ and negative pairs $z_{ik} \in \mathcal{N}_{ij}$ in Eq. 2:

$$\sigma_{ij} = 1 - \frac{\rho(Y_i, Y_j)}{C}, \gamma_{ik} = \rho(Y_i, Y_k) \quad (3)$$

where $C = \rho(\mathbf{0}_n, \mathbf{1}_n)^1$ is used to normalize the σ_{ij} values. HiLeCon is then defined as

$$\mathcal{L}_{\text{HiLeCon}} = \frac{1}{N} \sum_{z_{ij} \in I} \frac{-1}{|\mathcal{P}_{ij}|} \sum_{z_p \in \mathcal{P}_{ij}}$$
(4)

$$[\log \frac{\sigma_{ij} f(z_{ij}, z_p)}{\sum_{z_a \in \mathcal{P}_{ij}} \sigma_{ij} f(z_{ij}, z_a) + \sum_{z_k \in \mathcal{N}_{ij}} \gamma_{ik} f(z_{ij}, z_k)}]$$

where n is the number of labels and $f(\cdot, \cdot)$ is the exponential cosine similarity measure between two embeddings. Intuitively, in $\mathcal{L}_{\text{HiLeCon}}$ the label embeddings with similar gold label sets should be close to each other in the latent space, and the magnitude of the similarity is determined based on how similar their gold labels are. Conversely, for dissimilar labels.

4.3 Classification and Objective Function

At the inference stage, we flatten the label-aware embeddings and pass them through a linear layer to get the logits s_i for label i:

$$S = (W_s([\mathbf{g}_1||\mathbf{g}_2||\dots||\mathbf{g}_n]) + b_s)$$
 (5)

where $W_s \in \mathbb{R}^{n \times nd}$, $b_s \in \mathbb{R}^n$, $S \in \mathbb{R}^{n \times 1}$ and $S = \{s_1, \ldots, s_n\}$. Instead of Binary Cross-entropy, we use the novel loss function "Zero-bounded Log-sum-exp & Pairwise Rank-based" (ZLPR) (Su et al., 2022a), which captures label correlation in multi-label classification:

$$\mathcal{L}_{\text{ZLPR}} = \log \left(1 + \sum_{i \in \Omega_{pos}} e^{-s_i} \right) + \log \left(1 + \sum_{j \in \Omega_{neg}} e^{s_j} \right)$$

where s_i , $s_j \in \mathbb{R}$ are the logits output from the Equation (5). The final prediction is as follows:

$$\mathbf{y}_{pred} = \{y_i | s_i > 0\} \tag{6}$$

Finally, we define our overall training loss function:

$$\mathcal{L} = \mathcal{L}_{ZLPR} + \lambda_1 \cdot \mathcal{L}_{Inst.} + \lambda_2 \cdot \mathcal{L}_{HiLeCon}$$
 (7)

where λ_1 and λ_2 are the weighting factors for the Instance-wise Contrastive loss and HiLeCon.

¹The maximum value for ρ , i.e. the distance between the empty label sets and label sets with all labels.

Model	В	GC	AA	APD	RCV	1-V2	N	YT
	Micro-F1	Macro-F1	Micro-F1	Macro-F1	Micro-F1	Macro-F1	Micro-F1	Macro-F1
			Hierarchy-	-Aware Models	5			
TextRCNN	-	-	-	-	81.57	59.25	70.83	56.18
HiAGM	77.22	57.91	-	-	83.96	63.35	74.97	60.83
HTCInfoMax	76.84	58.01	79.64	54.48	83.51	62.71	74.84	59.47
HiMatch	76.57	58.34	80.74	56.16	84.73	64.11	74.65	58.26
		Ir	struction-Tun	ed Language N	Model			
ChatGPT	57.17	35.63	45.82	27.98	51.35 _{±0.18}	$32.20_{\pm 0.30}$	-	-
			Pretrained I	anguage Mod	els			
BERT	78.84	61.19	80.88	57.17	85.65	67.02	78.24	65.62
HiAGM (BERT)	79.48	62.84	80.68	59.47	85.58	67.93	78.64	66.76
HTCInfoMax (BERT)	79.16	62.94	80.76	59.46	85.83	67.09	78.75	67.31
HiMatch (BERT)	78.89	63.19	80.42	59.23	86.33	68.66	-	-
Seq2Tree (T5)	<u>79.72</u>	63.96	80.55	59.58	86.88	70.01	-	-
HiMulConE (BERT) [△]	79.19	60.85	80.98	57.75	85.89	66.65	77.53	61.08
$\operatorname{HGCLR}\left(\operatorname{BERT}\right)^{\triangle}$	79.22	<u>64.04</u>	80.95	59.34	86.49	68.31	<u>78.86</u>	<u>67.96</u>
HJCL (BERT)	81.30 $^{\uparrow 1.58}_{\pm 0.29}$	66.77 $^{\uparrow 2.73}_{\pm 0.37}$	81.91 $^{\uparrow 0.96}_{\pm 0.18}$	61.59 $^{\uparrow 2.01}_{\pm 0.23}$	87.04 $^{\uparrow 0.16}_{\pm 0.24}$	70.49 $_{\pm 0.32}^{\uparrow 0.48}$	80.52 $^{\uparrow 1.66}_{\pm 0.28}$	70.02 $^{\uparrow 2.06}_{\pm 0.31}$

Table 1: Experimental results on the four HMTC datasets. The best results are in bold and the second-best is underlined. We report the mean results across 5 runs with random seeds. Models with $^{\triangle}$ are those using contrastive learning. For HiAGM, HTCInfoMax and HiMatch, their works used TextRCNN (Zhou et al., 2020) as encoder in their paper, we replicate the results by replacing it with BERT. The \uparrow represents the improvement to the second best model; the \pm represent the *std*. between experiments.

5 Experiments

Datasets and Evaluation Metrics We conduct experiments on four widely-used HMTC benchmark datasets, all of them consisting of multi-path labels: Blurb Genre Collection (BGC)², Arxiv Academic Papers Dataset (AAPD) (Yang et al., 2018), NY-Times (NYT) (Shimura et al., 2018), and RCV1-V2 (Lewis et al.). Details for each dataset are shown in Table 5. We adopt the data processing method introduced in Chen et al. (2021) to remove stopwords and use the same evaluation metrics: Macro-F1 and Micro-F1.

Baselines We compare HJCL with a variety of strong hierarchical text classification baselines, such as HiAGM (Zhou et al., 2020), HTCInfoMax (Deng et al., 2021), HiMatch (Chen et al., 2021), Seq2Tree (Raffel et al., 2019), HGCLR (Wang et al., 2022a). Specifically, HiMulConE (Zhang et al., 2022a) also uses contrastive learning on the hierarchical graph. More details about their implementation are listed in A.2. Given the recent advancement in Large Language Models (LLMs), we also consider ChatGPT gpt-turbo-3.5 (Brown et al., 2020) with zero-shot prompting as a baseline. The prompts and examples of answers from ChatGPT can be found in Appendix C.

5.1 Main Results

Table 1 presents the results on hierarchical multilabel text classification. More details can be found in Appendix A. From Table 1, one can observe that HJCL significantly outperforms the baselines. This shows the effectiveness of incorporating supervised contrastive learning into the semantic and hierarchical information. Note that although HG-CLR (Wang et al., 2022a) introduces a stronger graph encoder and perform contrastive learning on generated samples, it inevitably introduces noise into these samples and overlooks the label correlation between them. In contrast, HJCL uses a simpler graph network (GAT) and performs contrastive learning on in-batch samples only, yielding significant improvements of 2.73% and 2.06% on Macro-F1 in BGC and NYT. Despite Seq2Tree's use of a more powerful encoder, T5, HJCL still shows promising improvements of 2.01% and 0.48% on Macro-F1 in AAPD and RCV1-V2, respectively. This demonstrates the use of contrastive model better exploits the power of BERT encoder. HiMul-ConE shows a drop in the Macro-F1 scores even when compared to the BERT baseline, especially on NYT, which has the most complex hierarchical structure. This demonstrates that our approach to extracting label-aware embedding is an important step for contrastive learning for HMTC. For the instruction-tuned model, ChatGPT performs poorly, particularly suffering from minority class

²https://www.inf.uni-hamburg.de/en/inst/ab/lt/resources/data/blurb-genre-collection.html

performance. This shows that it remains challenging for LLMs to handle complex hierarchical information, and that representation learning is still necessary.

5.2 Ablation Study

A 1-1-4 M - J-1-	RCV	/1-V2	NYT		
Ablation Models	Micro-F1	Macro-F1	Micro-F1	Macro-F1	
Ours	87.04	70.49	80.52	70.02	
r.m. Label con.	86.67	69.26	79.90	69.15	
r.m. Instance con.	86.83	68.38	79.71	69.28	
r.m. Both con.	86.39	68.06	79.23	68.21	
r.p. BCE Loss	86.42	69.24	79.74	69.26	
r.m. Graph Fusion	85.15	67.61	79.03	67.25	

Table 2: Ablation study when removing components on the RCV1-V2 and NYT datasets. *r.m.* stands for removing the component; *r.p.* stands for replace with.

To better understand the impact of the different components of HJCL on performance, we conducted an ablation study on both the RCV1-V2 and NYT datasets. The RCV1-V2 dataset has a substantial testing set, which helps to minimise experimental noise. In contrast, the NYT dataset has the largest depth. One can observe in Table 2 that without label contrastive the Macro-F1 drops notably in both datasets, 1.23% and 0.87%. The removal of HiLeCon reduces the potential for label clustering and majorly affects the minority labels. Conversely, Micro-F1 is primarily affected by the omission of the sample contrast, which prevents the model from considering the global hierarchy and learning label features from training instances of other classes, based on their hierarchical interdependencies. When both loss functions are removed, the performance declines drastically. This demonstrates the effectiveness of our dual loss ap-

Additionally, replacing the ZMLR loss with BCE loss results in a slight performance drop, showcasing the importance of considering label correlation during the prediction stage. Further analysis between BCE loss and ZLPR is shown in Appendix B.3. Finally, as shown in the last row in Table 2, the removal of the graph label fusion has a significant impact on the performance. The projection is shown to affect the generalization power without the projection head in CL (Gupta et al., 2022). Ablation results on other datasets can be found in Appendix B.1.

5.3 Effects of the Coefficients λ_1 and λ_2

As shown in Equation (7), the coefficients λ_1 and λ_2 control the importance of the instance-wise and




Figure 3: Effects of λ_1 (left) and λ_2 (right) on NYT and RCV1. The step size for λ_1 is 0.1 and λ_2 is 0.2. λ_1 has a smaller step size since it is more sensitive to changes.

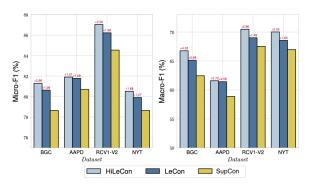


Figure 4: F1 scores on 4 different datasets with different contrastive methods. The texts above the bar show the offset between the models to the SupCon model.

label-wise contrastive loss, respectively. Figure 3 illustrates the changes on Macro-F1 when varying the values of λ_1 and λ_2 . The left part of Figure 3 shows that the performance peaks with small λ_1 values and drops rapidly as these values continue to increase. Intuitively, assigning too much weight to the instance-level CL pushes apart similar samples that have slightly different label sets, preventing the models from fully utilizing samples that share similar topics. For λ_2 , the F1 score peaks at 0.6 and 1.6 for NYT and RCV1-V2, respectively. We attribute this difference to the complexity of the NYT hierarchy, which is deeper. Even with the assistance of the hierarchy-aware weighted function (Eq. 3), increasing λ_2 excessively may result in overwhelmingly high semantic similarities among label embeddings (Gao et al., 2019). The remaining results are provided in Appendix B.1.

5.4 Effect of the Hierarchy-Aware Label Contrastive loss

To further evaluate the effectiveness of HiLeCon in Eq. 4, we conduct experiments by replacing it with the traditional SupCon (Khosla et al., 2020) or dropping the hierarchy difference by replacing the $\rho(\cdot,\cdot)$ at Eq. 3 with Hamming distance, LeCon. Figure 4 presents the obtained results and detailed

Method	BGC	AAPD	Micro-F1 RCV1-V2	NYT	p-value	BGC	AAPD	Macro-F1 RCV1-V2	NYT	p-value
HiLeCon	81.30	81.91	87.04	80.52	-	66.77	61.59	70.49	70.02	-
LeCon	80.63	81.78	86.23	79.91	3.3e-2	65.12	61.42	69.01	68.57	4.0e-2
SupCon	78.64	80.70	84.54	78.64	8.3e-3	62.44	58.86	67.53	66.97	2.8e-3

Table 3: Comparison results on different Contrastive Learning approaches on the Label embedding, performed on the 4 datasets. HiLeCon denotes our proposed method. The *p-value* is calculated by two-tailed t-tests.

Dataset	Model	Acc_P	Acc_D
NYT	HJCL HJCL (w/o con) HGCLR BERT	75.22 70.94 <u>71.26</u> 70.48	71.96 67.62 70.47 65.65
RCV1	HJCL HJCL (w/o con) HGCLR BERT	63.61 60.50 62.99 61.90	79.26 75.83 <u>78.62</u> 75.60

Table 4: Measurement for Acc_P and Acc_D on NYT and RCV1. The best scores are in bold and the second best is underlined. The formula and results on BGC and AAPD are shown in Appendix B.4.

results are shown in Table 3. HiLeCon outperforms the other two methods in all four datasets with a substantial threshold. Specifically, HiLeCon significantly outperforms the traditional SupCon in the four datasets by an absolute gain of 2.06% and 3.27% in Micro-F1 and Macro-F1, respectively. As shown in Table 3, the difference in both metrics is statistically significant with *p-value* 8.3e-3 and 2.8e-3 by a two-tailed t-test. Moreover, the improvement from LeCon in F1 scores by considering the hierarchy is 0.56% and 1.19% which are statistically significant (*p-value* = 0.033, 0.040). This shows the importance of considering label granularity with depth information.

5.5 Results on Multi-Path Consistency

One of the key challenges in hierarchical multilabel classification is that the input texts could be categorized into more than one path in the hierarchy. In this section, we analyze how HJCL leverages contrastive learning to improve the coverage of all meanings from the input sentence. For HMTC, the multi-path consistency can be viewed from two perspectives. First, some paths from the gold labels were missing from the prediction, meaning that the model failed to attribute the semantic information about that path from the sentences; and even if all the paths are predicted correctly, it is only able to predict the coarse-grained labels at upper levels but missed more fine-grained labels at lower levels. To compare the performance on these problems, we measure path accuracy (Acc_P) and depth accuracy (Acc_D), which are the ratio of testing samples that have their path number and all their depth correctly predicted. (Their definitions are given in the Appendix B.4). As shown in Table 4, HJCL (and its variants) outperformed the baselines, with an offset of 2.4% on average compared with the second-best model HGCLR. Specifically, the Acc_P for HJCL outperforms HGCLR with an absolute gain of 5.5% in NYT, in which the majority of samples are multi-path (cf. Table 9 in the Appendix). HJCL shows performance boosts for multi-path samples, demonstrating the effectiveness of contrastive learning.

5.6 Qualitative Analysis




Figure 5: Case study on a sample from the NYT dataset. **Orange** represents true positive labels; **Green** represents false negative labels; **Red** represents false positive labels; **Blue** represents true negative labels. The \leftarrow -indicates that two nodes are skipped. Part of the input texts is shown at the bottom, the full text and prediction results are in Appendix B.6.

HJCL better exploits the correlation be-

tween labels in different paths in the hierarchy with contrastive learning. For an intuition see the visualization in Figure 9, Appendix B.5. For example, the F_1 score of Top/Features/Travel/Guides/Destinations/North America/United States is only 0.3350 for the HG-CLR method (Wang et al., 2022a). In contrast, our methods that fully utilised the label correlation information improved the F_1 score to 0.8176. Figure 5 shows a case study for the prediction results from different models. Although HGCLR is able to classify U.S. under News (the middle path), it fails to take into account label similarity information to identify the *United States* label under the Features path (the left path). In contrast, our models correctly identify U.S. and Washington while addressing the false positive for Sports under the *News* category.

6 Conclusion

We introduce HJCL, a combination of two novel contrastive methods that better learn the representation for embedding in Hierarchical Multi-Label Text Classification (HMTC). Our method has the following features: (1) It demonstrates that contrastive learning can help retain the hierarchy information between samples. (2) By weighting both label similarity and depth information, applying supervised contrastive learning directly at the label level shows promising improvement. (3) Evaluation on four multi-path HMTC datasets demonstrates that HJCL significantly outperforms previous baselines and shows that in-batch contrastive learning notably enhances performance. Overall, HJCL bridges the gap between supervised contrastive learning in hierarchical structured label classification tasks in general and demonstrates that better representation learning is feasible for improving HMTC performance.

In the future, we plan to look into applying our approach in some special kinds of texts, such as arguments (Saadat-Yazdi et al., 2022, 2023; Chausson et al., 2023), news (Pan et al., 2018; Liu et al., 2021; Long et al., 2020a,b) and events (Guan et al., 2023). Furthermore, we will also further develop our approach in the setting of multi-modal (Kiela et al., 2018; Chen et al., 2022b; Huang et al., 2023; Chen et al., 2022a) classification, involving both texts and images.

Acknowledgements

This work is partially supported by the Chang Jiang Scholars Program (J2019032). We are grateful to Andrej Jovanović for helpful discussions, and to anonymous reviewers for their valuable feedback.

Limitations

Our method is based on the extraction of a labelaware embedding for each label in the given taxonomy through multi-head attention and performs contrastive learning on the learned embeddings. Although our method shows significant improvements, the use of label-aware embeddings scales according to the number of labels in the taxonomy. Thus, our methods may not be applicable for other HMTC datasets which consist of a large number of labels. Recent studies (Ni et al., 2023) show the possible improvement of Multi-Headed Attention (MHA), which is to reduce the over-parametrization posed by the MHA. Further work should focus on reducing the number of labelaware embeddings but still retaining the comparable performance.

Ethics Statement

An ethical consideration arises from the underlying data used for experiments. The datasets used in this paper contain news articles (e.g. NYT & RCV1-V2), books abstract (BGC) and scientific paper abstract (AAPD). These data could contain bias (Baly et al., 2018) but were not being preprocessed to address this. Biases in the data can be learned by the model, which can have significant societal impact. Explicit measures to debias data through reannotation or restructuring the dataset for adequate representation is necessary.

References

Ramy Baly, Georgi Karadzhov, Dimitar Alexandrov, James Glass, and Preslav Nakov. 2018. Predicting factuality of reporting and bias of news media sources. In *Proceedings of the 2018 Conference on Empirical Methods in Natural Language Processing*, pages 3528–3539, Brussels, Belgium. Association for Computational Linguistics.

Siddhartha Banerjee, Cem Akkaya, Francisco Perez-Sorrosal, and Kostas Tsioutsiouliklis. 2019. Hierarchical Transfer Learning for Multi-label Text Classification. In *Proceedings of the 57th Annual Meeting of the Association for Computational Linguistics*, pages 6295–6300, Florence, Italy. Association for Computational Linguistics.

- Yejin Bang, Samuel Cahyawijaya, Nayeon Lee, Wenliang Dai, Dan Su, Bryan Wilie, Holy Lovenia, Ziwei Ji, Tiezheng Yu, Willy Chung, Quyet V. Do, Yan Xu, and Pascale Fung. 2023. A multitask, multilingual, multimodal evaluation of chatgpt on reasoning, hallucination, and interactivity. *ArXiv*, abs/2302.04023.
- Tom B. Brown, Benjamin Mann, Nick Ryder, Melanie Subbiah, Jared Kaplan, Prafulla Dhariwal, Arvind Neelakantan, Pranav Shyam, Girish Sastry, Amanda Askell, Sandhini Agarwal, Ariel Herbert-Voss, Gretchen Krueger, T. J. Henighan, Rewon Child, Aditya Ramesh, Daniel M. Ziegler, Jeff Wu, Clemens Winter, Christopher Hesse, Mark Chen, Eric Sigler, Mateusz Litwin, Scott Gray, Benjamin Chess, Jack Clark, Christopher Berner, Sam McCandlish, Alec Radford, Ilya Sutskever, and Dario Amodei. 2020. Language models are few-shot learners. *ArXiv*, abs/2005.14165.
- Chunkit Chan, Xin Liu, Cheng Jiayang, Zihan Li, Yangqiu Song, Ginny Y. Wong, and Simon Chong Wee See. 2023. Discoprompt: Path prediction prompt tuning for implicit discourse relation recognition. *ArXiv*, abs/2305.03973.
- Sandrine Chausson, Ameer Hassan Saadat-Yazdi, Xue Li, Jeff Z. Pan, Vaishak Belle, Nadin Kökciyan, and Björn Ross. 2023. A web-based tool for detecting argument validity and novelty. In *Adaptive Agents and Multi-Agent Systems*.
- Haibin Chen, Qianli Ma, Zhenxi Lin, and Jiangyue Yan. 2021. Hierarchy-aware label semantics matching network for hierarchical text classification. In *Proceedings of the 59th Annual Meeting of the Association for Computational Linguistics and the 11th International Joint Conference on Natural Language Processing (Volume 1: Long Papers)*, pages 4370–4379, Online. Association for Computational Linguistics.
- Ting Chen, Simon Kornblith, Mohammad Norouzi, and Geoffrey E. Hinton. 2020. A simple framework for contrastive learning of visual representations. *ArXiv*, abs/2002.05709.
- Zhuo Chen, Jiaoyan Chen, Wen Zhang, Lingbing Guo, Yin Fang, Yufen Huang, Yuxia Geng, Jeff Z. Pan, Wenting Song, and Hua zeng Chen. 2022a. Meaformer: Multi-modal entity alignment transformer for meta modality hybrid. *ArXiv*, abs/2212.14454.
- Zhuo Chen, Yufen Huang, Jiaoyan Chen, Yuxia Geng, Wen Zhang, Yin Fang, Jeff Z. Pan, Wenting Song, and Huajun Chen. 2022b. Duet: Cross-modal semantic grounding for contrastive zero-shot learning. In *AAAI Conference on Artificial Intelligence*.
- Zhongfen Deng, Hao Peng, Dongxiao He, Jianxin Li, and Philip Yu. 2021. HTCInfoMax: A global model for hierarchical text classification via information maximization. In *Proceedings of the 2021 Conference of the North American Chapter of the Association for Computational Linguistics: Human Lan-*

- guage Technologies, pages 3259–3265, Online. Association for Computational Linguistics.
- Jacob Devlin, Ming-Wei Chang, Kenton Lee, and Kristina Toutanova. 2019. BERT: Pre-training of deep bidirectional transformers for language understanding. In *Proceedings of the 2019 Conference of the North American Chapter of the Association for Computational Linguistics: Human Language Technologies, Volume 1 (Long and Short Papers)*, pages 4171–4186, Minneapolis, Minnesota. Association for Computational Linguistics.
- Jun Gao, Di He, Xu Tan, Tao Qin, Liwei Wang, and Tie-Yan Liu. 2019. Representation degeneration problem in training natural language generation models. *ArXiv*, abs/1907.12009.
- Yong Guan, Jiaoyan Chen, Freddy Lécué, Jeff Z. Pan, Juan Li, and Ru Li. 2023. Trigger-argument based explanation for event detection. In *Annual Meeting of the Association for Computational Linguistics*.
- Beliz Gunel, Jingfei Du, Alexis Conneau, and Ves Stoyanov. 2020. Supervised contrastive learning for pre-trained language model fine-tuning. *ArXiv*, abs/2011.01403.
- Kartik Gupta, Thalaiyasingam Ajanthan, Anton van den Hengel, and Stephen Gould. 2022. Understanding and improving the role of projection head in self-supervised learning. *ArXiv*, abs/2212.11491.
- Y. Huang, Z. Chen, J. Chen, J. Z. Pan, Z. Yao, and W. Zhang. 2023. Target-Oriented Sentiment Classification with Sequential Cross-Modal Semantic Graph. In *ICANN*, pages 587–599.
- Ting Jiang, Deqing Wang, Leilei Sun, Zhongzhi Chen, Fuzhen Zhuang, and Qinghong Yang. 2022. Exploiting global and local hierarchies for hierarchical text classification. In *Proceedings of the 2022 Conference on Empirical Methods in Natural Language Processing*, pages 4030–4039, Abu Dhabi, United Arab Emirates. Association for Computational Linguistics.
- Prannay Khosla, Piotr Teterwak, Chen Wang, Aaron Sarna, Yonglong Tian, Phillip Isola, Aaron Maschinot, Ce Liu, and Dilip Krishnan. 2020. Supervised contrastive learning. *ArXiv*, abs/2004.11362.
- Douwe Kiela, Edouard Grave, Armand Joulin, and Tomas Mikolov. 2018. Efficient large-scale multimodal classification. In *AAAI Conference on Artificial Intelligence*.
- Kamran Kowsari, Donald E Brown, Mojtaba Heidarysafa, Kiana Jafari Meimandi, Matthew S Gerber, and Laura E Barnes. 2017. Hdltex: Hierarchical deep learning for text classification. In 2017 16th IEEE International Conference on Machine Learning and Applications (ICMLA), pages 364–371.

- Juho Lee, Yoonho Lee, Jungtaek Kim, Adam R. Kosiorek, Seungjin Choi, and Yee Whye Teh. 2018.
 Set transformer: A framework for attention-based permutation-invariant neural networks. In *International Conference on Machine Learning*.
- David D Lewis, Yiming Yang, Tony G Rose, and Fan Li. RCV1: A New Benchmark Collection for Text Categorization Research.
- Han Liu, Feng Zhang, Xiaotong Zhang, Siyang Zhao, Ju Sun, Hong Yu, and Xianchao Zhang. 2022. Label-enhanced prototypical network with contrastive learning for multi-label few-shot aspect category detection. *Proceedings of the 28th ACM SIGKDD Conference on Knowledge Discovery and Data Mining.*
- Jinshuo Liu, Chenyang Wang, Chenxi Li, Ningxi Li, Juan Deng, and Jeff Z. Pan. 2021. DTN: Deep triple network for topic specific fake news detection. *Journal of Web Semantics*.
- Wanqiu Long, Xinyi Cai, James Reid, Bonnie Lynn Webber, and Deyi Xiong. 2020a. Shallow discourse annotation for chinese ted talks. In *International Conference on Language Resources and Evaluation*.
- Wanqiu Long and Bonnie Webber. 2022. Facilitating contrastive learning of discourse relational senses by exploiting the hierarchy of sense relations. In *Proceedings of the 2022 Conference on Empirical Methods in Natural Language Processing*, pages 10704–10716, Abu Dhabi, United Arab Emirates. Association for Computational Linguistics.
- Wanqiu Long, Bonnie Webber, and Deyi Xiong. 2020b. TED-CDB: A large-scale Chinese discourse relation dataset on TED talks. In *Proceedings of the 2020 Conference on Empirical Methods in Natural Language Processing (EMNLP)*, pages 2793–2803, Online. Association for Computational Linguistics.
- Ilya Loshchilov and Frank Hutter. 2017. Decoupled weight decay regularization. In *International Conference on Learning Representations*.
- Thang Luong, Hieu Pham, and Christopher D. Manning. 2015. Effective approaches to attention-based neural machine translation. In *Proceedings of the 2015 Conference on Empirical Methods in Natural Language Processing*, pages 1412–1421, Lisbon, Portugal. Association for Computational Linguistics.
- Yuning Mao, Jingjing Tian, Jiawei Han, and Xiang Ren. 2019. Hierarchical text classification with reinforced label assignment. In *Proceedings of the 2019 Conference on Empirical Methods in Natural Language Processing and the 9th International Joint Conference on Natural Language Processing (EMNLP-IJCNLP)*, pages 445–455, Hong Kong, China. Association for Computational Linguistics.
- Jinjie Ni, Rui Mao, Zonglin Yang, Han Lei, and E. Cambria. 2023. Finding the pillars of strength for multihead attention. *ArXiv*, abs/2305.14380.

- Jeff Z. Pan, Diego Calvanese, Thomas Eiter, Ian Horrocks, Michael Kifer, Fangzhen Lin, and Yuting Zhao. 2017a. Reasoning web: Logical foundation of knowledge graph construction and query answering -12th international summer school 2016, aberdeen, uk, september 5-9, 2016, tutorial lectures. In *Reasoning Web*.
- Jeff Z. Pan, Siyana Pavlova, Chenxi Li, Ningxi Li, Yangmei Li, and Jinshuo Liu. 2018. Content based fake news detection using knowledge graphs. In *International Semantic Web Conference* (1), volume 11136 of *Lecture Notes in Computer Science*, pages 669–683. Springer.
- Jeff Z. Pan, Guido Vetere, José Manuél Gómez-Pérez, and Honghan Wu. 2017b. Exploiting linked data and knowledge graphs in large organisations. Springer International Publishing.
- Colin Raffel, Noam M. Shazeer, Adam Roberts, Katherine Lee, Sharan Narang, Michael Matena, Yanqi Zhou, Wei Li, and Peter J. Liu. 2019. Exploring the limits of transfer learning with a unified text-to-text transformer. *J. Mach. Learn. Res.*, 21:140:1–140:67.
- Ameer Hassan Saadat-Yazdi, Xue Li, Sandrine Chausson, Vaishak Belle, Björn Ross, Jeff Z. Pan, and Nadin Kökciyan. 2022. Kevin: A knowledge enhanced validity and novelty classifier for arguments. In *Workshop on Argument Mining*.
- Ameer Hassan Saadat-Yazdi, Jeff Z. Pan, and Nadin Kokciyan. 2023. Uncovering implicit inferences for improved relational argument mining. In *Conference of the European Chapter of the Association for Computational Linguistics*.
- Mobashir Sadat and Cornelia Caragea. 2022. Hierarchical multi-label classification of scientific documents. In *Proceedings of the 2022 Conference on Empirical Methods in Natural Language Processing*, pages 8923–8937, Abu Dhabi, United Arab Emirates. Association for Computational Linguistics.
- Evan Sandhaus. 2008. The New York Times Annotated Corpus. Artwork Size: 3250585 KB Pages: 3250585 KB Type: dataset.
- Jiaming Shen, Wenda Qiu, Yu Meng, Jingbo Shang, Xiang Ren, and Jiawei Han. 2021. TaxoClass: Hierarchical multi-label text classification using only class names. In *Proceedings of the 2021 Conference of the North American Chapter of the Association for Computational Linguistics: Human Language Technologies*, pages 4239–4249, Online. Association for Computational Linguistics.
- Kazuya Shimura, Jiyi Li, and Fumiyo Fukumoto. 2018. HFT-CNN: Learning hierarchical category structure for multi-label short text categorization. In *Proceedings of the 2018 Conference on Empirical Methods in Natural Language Processing*, pages 811–816, Brussels, Belgium. Association for Computational Linguistics.

- Jianlin Su, Min Zhu, Ahmed Murtadha, Shengfeng Pan, Bo Wen, and Yunfeng Liu. 2022a. Zlpr: A novel loss for multi-label classification. *ArXiv*, abs/2208.02955.
- Xi'ao Su, Ran Wang, and Xinyu Dai. 2022b. Contrastive learning-enhanced nearest neighbor mechanism for multi-label text classification. In *Proceedings of the 60th Annual Meeting of the Association for Computational Linguistics (Volume 2: Short Papers)*, pages 672–679, Dublin, Ireland. Association for Computational Linguistics.
- Varsha Suresh and Desmond Ong. 2021. Not all negatives are equal: Label-aware contrastive loss for fine-grained text classification. In *Proceedings of the 2021 Conference on Empirical Methods in Natural Language Processing*, pages 4381–4394, Online and Punta Cana, Dominican Republic. Association for Computational Linguistics.
- Laurens van der Maaten and Geoffrey Hinton. 2008. Visualizing data using t-sne. *Journal of Machine Learning Research*, 9(86):2579–2605.
- Ashish Vaswani, Noam M. Shazeer, Niki Parmar, Jakob Uszkoreit, Llion Jones, Aidan N. Gomez, Lukasz Kaiser, and Illia Polosukhin. 2017. Attention is all you need. In *Neural Information Processing Systems*.
- Petar Velickovic, Guillem Cucurull, Arantxa Casanova, Adriana Romero, Pietro Lio', and Yoshua Bengio. 2018. Graph attention networks. In *International Conference on Learning Representations (ICLR)*.
- Guoyin Wang, Chunyuan Li, Wenlin Wang, Yizhe Zhang, Dinghan Shen, Xinyuan Zhang, Ricardo Henao, and Lawrence Carin. 2018. Joint embedding of words and labels for text classification. In *Proceedings of the 56th Annual Meeting of the Association for Computational Linguistics (Volume 1: Long Papers)*, pages 2321–2331, Melbourne, Australia. Association for Computational Linguistics.
- Tongzhou Wang and Phillip Isola. 2020. Understanding contrastive representation learning through alignment and uniformity on the hypersphere. In *International Conference on Machine Learning*.
- Weiqi Wang, Tianqing Fang, Wenxuan Ding, Baixuan Xu, Xin Liu, Yangqiu Song, and Antoine Bosselut. 2023. Car: Conceptualization-augmented reasoner for zero-shot commonsense question answering. ArXiv, abs/2305.14869.
- Zihan Wang, Peiyi Wang, Lianzhe Huang, Xin Sun, and Houfeng Wang. 2022a. Incorporating hierarchy into text encoder: a contrastive learning approach for hierarchical text classification. In *Proceedings of the 60th Annual Meeting of the Association for Computational Linguistics (Volume 1: Long Papers)*, pages 7109–7119, Dublin, Ireland. Association for Computational Linguistics.
- Zihan Wang, Peiyi Wang, Tianyu Liu, Binghuai Lin, Yunbo Cao, Zhifang Sui, and Houfeng Wang. 2022b. HPT: Hierarchy-aware prompt tuning for hierarchical

- text classification. In *Proceedings of the 2022 Conference on Empirical Methods in Natural Language Processing*, pages 3740–3751, Abu Dhabi, United Arab Emirates. Association for Computational Linguistics.
- Jiawei Wu, Wenhan Xiong, and William Yang Wang. 2019. Learning to learn and predict: A meta-learning approach for multi-label classification. In *Proceedings of the 2019 Conference on Empirical Methods in Natural Language Processing and the 9th International Joint Conference on Natural Language Processing (EMNLP-IJCNLP)*, pages 4354–4364, Hong Kong, China. Association for Computational Linguistics.
- Pengcheng Yang, Xu Sun, Wei Li, Shuming Ma, Wei Wu, and Houfeng Wang. 2018. SGM: Sequence generation model for multi-label classification. In *Proceedings of the 27th International Conference on Computational Linguistics*, pages 3915–3926, Santa Fe, New Mexico, USA. Association for Computational Linguistics.
- Chao Yu, Yi Shen, Yue Mao, and Longjun Cai. 2022. Constrained sequence-to-tree generation for hierarchical text classification. *Proceedings of the 45th International ACM SIGIR Conference on Research and Development in Information Retrieval*.
- Shu Zhang, Ran Xu, Caiming Xiong, and Chetan Ramaiah. 2022a. Use all the labels: A hierarchical multi-label contrastive learning framework. 2022 *IEEE/CVF Conference on Computer Vision and Pattern Recognition (CVPR)*, pages 16639–16648.
- Zhenyu Zhang, Yuming Zhao, Meng Chen, and Xiaodong He. 2022b. Label anchored contrastive learning for language understanding. In *Proceedings of the 2022 Conference of the North American Chapter of the Association for Computational Linguistics: Human Language Technologies*, pages 1437–1449, Seattle, United States. Association for Computational Linguistics.
- Lecheng Zheng, Jinjun Xiong, Yada Zhu, and Jingrui He. 2021. Contrastive learning with complex heterogeneity. *Proceedings of the 28th ACM SIGKDD Conference on Knowledge Discovery and Data Mining*.
- Jie Zhou, Chunping Ma, Dingkun Long, Guangwei Xu, Ning Ding, Haoyu Zhang, Pengjun Xie, and Gongshen Liu. 2020. Hierarchy-aware global model for hierarchical text classification. In *Proceedings of the 58th Annual Meeting of the Association for Computational Linguistics*, pages 1106–1117, Online. Association for Computational Linguistics.

Dataset		D	$Avg(L_i)$	Train	Dev	Test
BGC	146	4	3.01	58,715	14,785	18,394
AAPD	61	2	4.09	53,840	1,000	1,000
RCV1-V2	103	4	3.24	20,833	2,316	781,265
NYT	166	8	7.60	23,345	5,834	7,292

Table 5: Dataset statistics. L is the number of classes. D is the maximum level of hierarchy. $Avg(L_i)$ is the average number of classes per sample. Note that the commonly used WOS dataset (Kowsari et al., 2017) was not used as its labels are single-path only.

A Appendix for Experiment Settings

A.1 Implementation Details

We implement our model using PyTorch-Lightning³ since it is suitable for our large batches used for contrastive learning. For fair comparison, we employ the bert-base-uncased model which was used by other HMTC models to implement HJCL. The batch size is set to 80 for all datasets. Unless noted otherwise, the λ_1 and λ_2 at Eq. 7 are fixed to 0.1 and 0.5 for all datasets without any hyperparameter searching. The temperature τ is fixed at 0.1. The number of heads for multi-head attention is set to 4. We use 2 layers of GAT for hierarchy injection to BGC, AAPD and RCV1-V2; and 4 layers for NYT due to its depth. The optimizer is AdamW (Loshchilov and Hutter, 2017) with a learning rate of $3e^{-5}$. The early stopping is set to suspend training after Macro-F1 in the validation dataset and does not increase for 10 epochs. Since contrastive learning imposed stochasticity, we performed experiments with 5 random seeds. between experiments. For the baseline models, we use the hyperparameters from the original paper to replicate their results. For HiMulConE (Zhang et al., 2022a), as the model was used on the image domain, we replaced its ResNet-50 feature encoder with BERT and replicated its experiment by first training the encoder with the proposed loss and the classifier with BCE loss, with $5e^{-5}$ learning rate.

A.2 Baseline Models

To show the effectiveness of our proposed method, HJCL, we compared it with previous HMTC works. In this section, we mainly describe baselines in recent work with strong performance.

• HiAGM (Zhou et al., 2020) proposes

Ablation Models	AA	APD	BGC		
Adiation Models	Micro-F1	Macro-F1	Micro-F1	Macro-F1	
Ours	81.91	61.59	81.30	66.77	
r.m. Label con.	80.86	59.06	80.72	65.68	
r.m. Instance con.	81.79	60.47	80.85	65.89	
r.m. Both con.	80.47	58.88	80.57	65.12	
r.p. BCE Loss	80.95	59.73	80.48	65.87	
r.m. Graph Fusion	80.42	58.38	79.53	64.17	

Table 6: Ablation study when removing components of on the AAPD and BGC. *r.m.* stands for removing the component; *r.p.* stands for replace with.

hierarchy-aware attention mechanism to obtain the text-hierarchy representation.

- **HTCInfoMax** (Deng et al., 2021) utilises information maximization to model the interactions between text and hierarchy.
- **HiMatch** (Chen et al., 2021) turns the problem into a matching problem by grouping the text representation with its hierarchical label representation.
- **Seq2Tree** (Yu et al., 2022) introduces a sequence-to-tree framework and turns the problem into a sequence generation task using the T5 Model (Raffel et al., 2019).
- **HiMulConE** (Zhang et al., 2022a) is the closest to our work, also performs contrastive learning on hierarchical labels, where their hierarchy has fixed height and labels are singlepath only.
- **HGCLR** (Wang et al., 2022a) incorporates the hierarchy directly into BERT and performs contrastive learning on the generated positive samples.

B Appendix for Evaluation Result and Analysis

B.1 Ablation study for BGC and AAPD

The ablation results for BGC and AAPD are presented in Table 6. It is worth noting that in the case of AAPD, the removal of label contrastive loss significantly affects the Micro-F1 and Macro-F1 scores in both datasets. Conversely, when the instance contrastive loss is removed, only minor changes are observed in comparison to the other three datasets. This can be primarily attributed to the shallow hierarchy of AAPD, which consists of only two levels, resulting in smaller differences

³https://github.com/Lightning-AI/lightning

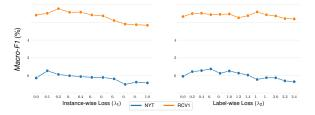


Figure 6: Effects of λ_1 (left) and λ_2 (right) on the Micro-F1 for NYT and RCV1-V2.

between instances. Furthermore, the results in Table 1 demonstrate that the substantial improvement in Macro-F1 for AAPD can be attributed to HiLe-Con, further highlighting the effectiveness of our Hierarchy-Aware label contrastive method. On the other hand, the results for BGC follow a similar trend as RCV1-V2 where both have similar hierarchy structure (c.f. Table 5), where the removal of either loss leads to a comparable drop in performance. The findings presented in the last two rows of Table 6 are consistent with the performance observed in the ablation study for NYT and RCV1-V2, underscoring the importance of both ZMLR loss and graph label fusion.

B.2 Appendix for Hyperparameter Analysis

The hyperparameter analysis for Micro-F1 scores for NYT and RCV1-V2 is shown in Figure 6. The results are aligned with the observations for Macro-F1. Moreover, the hyperparameter analysis for BGC and AAPD regarding λ_1 and λ_2 is presented in Figure 7. Consistent with the observations from the previous ablation study section, the instance loss has a minor influence on AAPD, with performance peaking at $\lambda_1 = 0.2$ and subsequently dropping. Conversely, for any value of λ_2 , the performance outperforms the baseline at $\lambda_2 = 0$, highlighting its effectiveness in shallow hierarchy labels. Additionally, the changes in BGC is consistent with those observed in RCV1-V2, as depicted in Figure 3.

Loss	В	CE	ZLPR		
Model	Micro-F1	Macro-F1	Micro-F1	Macro-F1	
BERT	78.24	65.62	78.75	66.24	
HiMatch	-	-	-	-	
HGCLR	78.86	67.96	79.11	68.37	
HJCL	79.74	69.26	80.52	70.02	

Table 7: Experimental results on NYT dataset with traditional BCE and ZLPR loss. Best results are in **bold**.

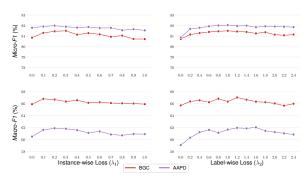


Figure 7: Effects of λ_1 (left) and λ_2 (right) on both Micro- and Macro-F1 scores among the testing set for BGC and AAPD.

Loss	В	CE	ZLPR		
Model	Micro-F1	Macro-F1	Micro-F1	Macro-F1	
BERT	85.65	67.02	86.05	67.42	
HiMatch	86.33	68.66	86.47	68.98	
HGCLR	86.49	68.31	86.76	68.34	
HJCL	86.42	69.24	87.04	70.49	

Table 8: Experimental results on RCV-1 dataset with traditional BCE and ZLPR loss. Best results are in **bold**.

B.3 BCE v.s ZLPR

In this paper, we replaced the commonly-used BCE by new loss function, ZLPR (Su et al., 2022a), as it presents a more balanced loss function for the multi-label classification task, achieving this by leveraging the softmax function and considering the correlations between labels, in contrast to the Sigmoid + BCE approach proposed in the original paper (Zhang et al., 2022a). We consider this characteristic to be fundamental as it aligns with our approach of emphasizing label correlations across different paths on the hierarchy.

To provide a fairer comparison, we conducted additional experiments on strong baselines, in line with our ablation study settings. We replaced their BCE loss with the ZLPR loss on the NYT and RCV1 datasets. As shown in Tables 7 and 8, ZLPR consistently demonstrated improvements across different methods, further highlighting its effectiveness in enhancing multi-label classification. On the other side, even with the integration of the ZLPR loss function, our method continues to outperform other baseline models. This shows that it is not only the adoption of the ZLPR loss function, but the overall design that allows our model to outperform the state-of-the-art.

Dataset \ #Path	1	2	3	4	5
BGC	94.36	5.49	0.15	-	-
AAPD	57.68	6.79	35.13	0.36	0.04
RCV1-V2	85.16	12.2	2.59	0.05	-
NYT	49.74	34.27	15.97	0.03	-

Table 9: Path statistics (%) among all datasets.

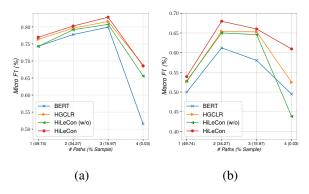


Figure 8: (a) Micro-F1 and (b) Macro-F1 scores on testing data of NYT, grouped by paths in the hierarchy. HiLeCon is our proposed method and HiLeCon (w/o) dropped the contrastive learning function.

B.4 Performance on Multi-Path Samples

Statistics for the number of path distributions on the four multi-path HMTC datasets are shown in Table 9. Figure 8 presents the results of the performance on samples with different paths in NYT dataset.

Before we formalize Acc_P and Acc_D , we give the definition of some auxiliary functions. Given the testing datasets $D = \{(X_i, \hat{\mathbf{y}}_i)\}^N$ and the prediction results $\mathbf{y}_i, \forall i \leq N$, where $\hat{\mathbf{y}}_i, \mathbf{y}_i \subseteq \mathcal{Y}$, the true positive labels for each sample is defined as $\mathbf{y}_i^{Pos} = \mathbf{y}_i \cap \hat{\mathbf{y}}_i$. Then we decompose both label sets $\hat{\mathbf{y}}_i$ and \mathbf{y}_i^{Pos} into disjoint sets where each set contains labels from a single path: $Path(\hat{\mathbf{y}}_i) = \{Y^i|Y^i \cap Y^j = \emptyset\}$. We say that the gold label $\hat{\mathbf{y}}_i$ and prediction \mathbf{y}_i are path consistent when:

$$\textit{Path}_{\textit{consistent}}(\hat{\mathbf{y}}_i, \mathbf{y}_i) = \begin{cases} 1 & |\textit{Path}(\hat{\mathbf{y}}_i)| = |\textit{Path}(\mathbf{y}_i)| \\ 0 & \text{Otherwise} \end{cases}$$

and we say a path Y_i is consistent in the predictions as:

$$Depth_{consistent}(Y^j, \mathbf{y}_i) = \begin{cases} 1 & \{Y^j \cap \mathbf{y}_i\} = Y^j \\ 0 & \text{Otherwise} \end{cases}$$

With these two definitions, we can calculate the ratio of samples and paths that are consistent with the following formulas:

$$Acc_{P} = \frac{\sum_{i=1}^{N} Path_{consistent}(\hat{\mathbf{y}}_{i}, \mathbf{y}_{i}^{Pos})}{N}$$
(8)

$$Acc_{D} = \frac{\sum_{i=1}^{N} \sum_{Y^{j} \in Path(\hat{\mathbf{y}}_{i})} Depth_{consistent}(Y^{j}, \mathbf{y}_{i}^{Pos})}{\sum_{i=1}^{N} |Path(\hat{\mathbf{y}}_{i})|}$$
(9)

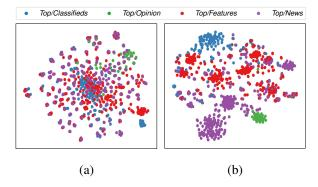


Figure 9: T-SNE visualisation (van der Maaten and Hinton, 2008) (a) HiLeCon without contrastive (b) HiLeCon. Each color represent label-aware embeddings from different path.

The Acc_P is the measure for the ratio of predictions that has all the path corrected predicted; the Acc_D is the measure for the ratio of paths that the prediction got it all correct. The results on multipath consistency for BGC and AAPD are shown in Table 10.

Dataset	Model	Acc_P	Acc_D
BGC	HJCL HJCL w/o con HGCLR BERT	63.79 60.42 61.46 52.99	72.30 68.38 <u>70.93</u> 68.85
AAPD	HJCL HJCL w/o con HGCLR BERT	81.42 80.11 <u>80.76</u> 77.10	71.62 70.76 71.59 68.89

Table 10: Measurement for Path Accuracy and Depth Accuracy on BGC and AAPD.

B.5 T-SNE visualisation

To qualitatively analyse the HiLeCon, we plot the T-SNE visualisation with learned label embedding across the path, as shown in Figure 9.

B.6 Case study details

The complete news report in the NYT dataset used for the case study is shown in Figure 10. The complete set of labels for the four hierarchy plots (Figure 5) is shown in Table 11. Note that to save space, the ascendants of leaf labels are omitted since they are already self-contained within the names of the leaf labels themselves.

C Discussion and Case Example for ChatGPT

For each prompt, the LLM is presented with input texts, label words structured in a hierarchical

Last time we had Pat Robertson and Pat Buchanan. We had the Republican Chairman, Rich Bond, warning that if Bill Clinton was elected as the U.S. President, Jane Fonda would be sleeping in the White House "as guest of honor at a state dinner 'for Fidel Castro. "If you liked the 1992 Republican National Convention, with "its bashing of the un-Christian, you'll love the 1996 convention. Assuming, that is, that the party wins as big as it expects in 'the upcoming midterm elections. Next time the powerful new committee chairmen in a Republican-controlled Senate will surely be featured. Among them will be Jesse Helms, chairman of the Foreign Relations "Committee, and Alfonse D'Amato, chairman of Banking, Housing and Urban" Affairs. The Speaker of the House, Newt Gingrich, will be on the platform, expanding on his theme that Democrats are "the enemy of normal Americans."

Top/News/U.S.

New York Times, 1994

Figure 10: The complete input text sample used for the
case study in Section 5.6.

Gold Labels

	 Top/News/Washington Top/Features/Travel/Guides/Destinations/ North America/United States Top/Opinion/Opinion/Op-Ed/Contributors
Models	Predictions
HJCL	 Top/News/U.S. Top/News/Washington Top/Features/Travel/Guides/Destinations/ North America/United States Top/Opinion/Opinion/Op-Ed/Contributors
HJCL (w/o Con)	 Top/News/Sports Top/Features/Travel/Guides/Destinations/ North America/United States Top/Opinion/Opinion/Op-Ed
HGCLR	 Top/News/Sports Top/News/U.S. Top/Opinion

Table 11: Complete labels set for the case study diagram shown in Figure 5. *Orange* represent labels that are in the gold label set but some of its decedents were missing; *Red* represents the incorrect labels.

format, and a natural language command that asks it to classify the correct labels related to the texts (Wang et al., 2023). We flatten the hierarchy labels following the method used by Chan et al. (2023) in their prompt tuning approach for Discourse Relation Recognition with hierarchical structured labels. This method maintains the hierarchy dependency by connecting labels with an arrow (\rightarrow). For example, taking the label from BGC, the label "World History" appears at level-3 in the hierarchy with ascendants "History" and "Nonfiction". This label is flattened into words as "Nonfiction \rightarrow History \rightarrow World History". This dependency relation is also explicitly mentioned within the prompt. Three examples for AAPD, BGC, and RCV1-V2 are given

Dataset	Micro-P	Micro-R	Macro-P	Macro-R	OOD
AAPD BGC RCV1 NYT	50.97 50.82 42.15 _{±0.26}	41.61 65.33 65.67 _{±0.14}	36.89 35.65 29.84 _{±0.34}	30.75 45.02 46.59 _{±0.28}	6.113 12.03 7.213

Table 12: gpt-turbo-3.5 performance details on HMTC datasets. The Micro/Macro-P and Micro/Macro-R refers to the precision and recall for each metric respectively. The OOD refer to the ratio of "Out-of-Domain" labels in the returned answers.

in Tables 13, 14, and 15. In the experimental stage, since RCV1-V2 contains a huge testing dataset, we performed random sampling with 30,000 samples $(3 \times 10,000)$ without replacement, using a random seed of 42. The performance in Table 1 for RCV1-V2 records the mean and standard deviation (std) for the three runs. As shown in Table 12, ChatGPT mainly struggles in predicting minority labels, leading to significantly lower results in Macro Precision. Meanwhile, Hallucination is a well-known problem in ChatGPT (Bang et al., 2023), and this issue also occurs in text classification, as demonstrated in the last column of Table 12, which represents the ratio of returned answers that are not within the provided categories list. Although Few-shot In-context Learning (Brown et al., 2020) may be able to mitigate this problem by providing a small subset of training samples, the flatten hierarchical labels occupy most of the tokens, and the training samples may not fit within the maximum token limit (4096 tokens). Future work on HMTC for in-context learning should focus on finding better ways to decompose and shorten the hierarchy la-

Prompt Template	Classifiy the given text into the following categories, which could belong to single or multiple categories: ['Computer Science', 'Computer Science -> Performance', 'Computer Science -> Formal Languages and Automata Theory' 'Computer Science -> Robotics',, 'Mathematics -> Logic'] Rules: 1. The label prediction must be consistent, which means predicting "A -> B" also needs to predict "A" 2. No explanation is needed, output only the categories Texts: [Input]
Input Texts	In this paper we investigate the descriptional complexity of knot theoretic problems and show upper bounds for planarity problem of signed and unsigned knot diagrams represented by Gauss words We study these problems in a context of automata models over an infinite alphabet.
Answer	Computer Science -> Formal Languages and Automata Theory, Mathematics -> Combinatorics.
Gold Labels	['cs.fl', 'cs.cc', 'cs']

Table 13: Example for Question and Answer from gpt-turbo-3.5 from AAPD

Prompt Template	Classifiy the given text into the following categories, which could belong to single or multiple categories: ['Children's Books', 'Poetry', 'Fiction', 'Nonfiction' 'Teen & Young Adult', 'Classics', 'Humor', 'Nonfiction -> History -> World History -> Asian World History'] Rules: 1. The label prediction must be consistent, which means predicting "A -> B" also needs to predict "A" 2. No explanation is needed, output only the categories Texts: [Input]
Input Texts	Title: Jasmine Is My Babysitter (Disney Princess). Text: An original Disney Princess Little Golden Book starring Jasmine as a super-fun babysitter! each Disney Princess and shows how they relate to today's girl
Answer	<pre>['Children's Books', 'Fiction', Children's Books -> Step Into Reading']</pre>
Gold Labels	['Children's Books']

Table 14: Example for Question and Answer from gpt-turbo-3.5 from BGC

Prompt Template	Classifiy the given text into the following categories, which could belong to single or multiple categories: ['CORPORATE/INDUSTRIAL', 'ECONOMICS', 'GOVERNMENT/SOCIAL', 'MARKETS', 'CORPORATE/INDUSTRIAL -> STRATEGY/PLANS', 'CORPORATE/INDUSTRIAL -> LEGAL/JUDICIAL' Rules: 1. The label prediction must be consistent, which means predicting "A -> B" also needs to predict "A" 2. No explanation is needed, output only the categories Texts: [Input]
Input Texts	A stand in a circus collapsed during a show in northern France on Friday, injuring about 40 people, most of them children, rescue workers said. About 25 children were injured and another 10 suffered from shock when their seating fell from under them in the big top of the Zavatta circus. One of the five adults injured was seriously hurt.
Answer	GOVERNMENT/SOCIAL -> DISASTERS AND ACCIDENTS
Gold Labels	[GOVERNMENT/SOCIAL, DISASTERS AND ACCIDENTS]

Table 15: Example for Question and Answer from gpt-turbo-3.5 for RCV1-V2