Estimating Large Language Model Capabilities without Labeled Test Data

Harvey Yiyun Fu Qinyuan Ye Albert Xu Xiang Ren Robin Jia University of Southern California, Los Angeles, CA, USA {harveyfu, qinyuany, albertxu, xiangren, robinjia}@usc.edu

Abstract

Large Language Models (LLMs) have the impressive ability to perform in-context learning (ICL) from only a few examples, but the success of ICL varies widely from task to task. Thus, it is important to quickly determine whether ICL is applicable to a new task, but directly evaluating ICL accuracy can be expensive in situations where test data is expensive to annotate—the exact situations where ICL is most appealing. In this paper, we propose the task of ICL accuracy estimation, in which we predict the accuracy of an LLM when doing in-context learning on a new task given only unlabeled test data for that task. To perform ICL accuracy estimation, we propose a method that trains a meta-model using LLM confidence scores as features. We compare our method to several strong accuracy estimation baselines on a new benchmark that covers 4 LLMs and 3 task collections. The meta-model improves over all baselines across 8 out of 12 settings and achieves the same estimation performance as directly evaluating on 40 collected labeled test examples per task. At the same time, no existing approach provides an accurate and reliable ICL accuracy estimation in every setting, highlighting the need for better ways to measure the uncertainty of LLM predictions.¹

1 Introduction

In-context learning (ICL) with large language models (LLMs) has shown great potential in performing a wide range of language tasks (Brown et al., 2020). ICL has the unique advantages of being data-efficient (*i.e.*, only a few labeled training examples are needed) and accessible (*i.e.*, expertise in training models is no longer required). With these advantages, a non-expert user can create a system to perform a new task within minutes by writing a few examples. This gives rise to the popularity of

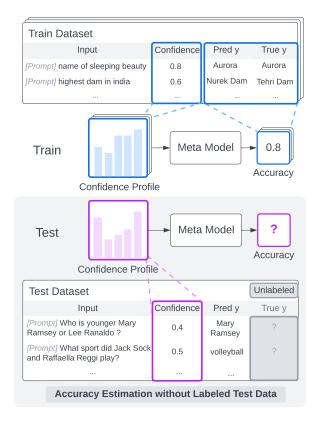


Figure 1: A demonstration of our task setting: given ICL accuracy observations of labeled training datasets, we want to estimate the dataset level ICL accuracy on the unseen test datasets without labeled test data. We propose the method of training a meta-model based on the confidence score distributions (we denote them as dataset confidence profiles)

ICL— it is being adopted and tested for a variety of use cases that stretch the boundary of what is considered possible to do with language models.

Despite the advantages of ICL, its performance is highly task-dependent (see Figure 6). It surpasses expectations on some tasks that are difficult for humans, such as answering trivia questions or riddles, but achieves near-zero performance on seemingly trivial tasks such as some text editing or spelling tasks (Srivastava et al., 2022). While evalu-

¹Code is publicly released at github.com/harvey-fin/icl-estimate

ating ICL with a labeled test set is a direct solution to know whether ICL will be effective, it greatly reduces the appeal of ICL, as one of ICL's key selling points is that it does not require a large labeled dataset. In addition, many tasks do not come with a labeled test set due to high annotation costs (*e.g.*, medical/law-related questions that require professional knowledge to answer). In such cases, it is highly desirable to estimate the ICL performance without a labeled test set. This would help system developers determine whether ICL is likely to be useful for their problems of interest.

Guided by this motivation, we formalize the problem of **few-shot ICL accuracy estimation**: given a handful of labeled in-context examples and a set of *unlabeled* test examples, our goal is to estimate the overall accuracy of ICL on these test examples. Our contributions are twofold:

- We propose to address the accuracy estimation problem by training a "meta-model," which takes in LLM confidence features as input and outputs the task accuracy. The meta-model is trained with observed ICL accuracies on seen datasets, and then used to estimate ICL accuracy on unseen datasets (see Figure 1).
- We obtain 42,360 observations of LLM ICL performance, by conducting extensive ICL experiments spanning two tasks (multiple-choice QA and closed-book QA), 91 datasets, and 4 LLMs. We then benchmark the metamodel method and multiple baselines on a total of 12 evaluation settings derived from these observations.

Our meta-model can estimate ICL accuracies without the need for labeled test examples. In 10 out of 12 settings, the meta-model estimates are at least as accurate as directly evaluating on 16 labeled examples. In 2 out of 12 settings, they match with evaluating on 128 labeled examples. On average, we are able to save the annotation cost of 40 test labels per task by using the meta-model. Further, the meta-model outperforms all baseline methods in 8 out of 12 settings, improving the relative estimation error by 23.6% However, we also find that there exists substantial room for improvement across all settings. We envision estimating ICL accuracy without labeled test data as an open challenge and encourage the community to develop new techniques that can more accurately predict when ICL will be effective.

2 Related Work

2.1 Model Confidence and Calibration

Calibration of LLMs has been studied on a diverse range of tasks such as classification (Desai and Durrett, 2020) and question answering (QA) (Jiang et al., 2021; Kadavath et al., 2022). It aims to study whether LLMs assign meaningful correctness likelihood—also known as model confidence—to the outputs (Guo et al., 2017). Most prior work evaluates calibration at the example level (Desai and Durrett, 2020; Kamath et al., 2020); in this paper, we focus on using overall model confidence distributions to estimate dataset-level accuracies. We propose a method to learn model calibration patterns based on observations of LLMs' performance at the dataset level.

2.2 In-context Learning

LLMs pre-trained with auto-regressive language modeling objectives have been shown to be capable of "learning" in context when given a prompt composed of a prompt template and a few labeled demonstrations (Brown et al., 2020; Chowdhery et al., 2022). While LLMs can learn a new task only through model inference, the accuracy is sensitive to the choices of prompt templates and incontext examples (Lu et al., 2021; Zhao et al., 2021; Perez et al., 2021). Therefore, we aim to develop a method to accurately estimate ICL performance for a dataset prompted with any prompt template and combination of in-context examples.

2.3 Out-of-distribution (OOD) Prediction

Machine learning models in the real world commonly encounter distribution shifts between training and test time. Prior work (Guillory et al., 2021; Garg et al., 2022; Yu et al., 2022; Singhal et al., 2022; Li et al., 2022) aims to predict models' OOD performance under different setups. Garg et al. (2022) predict target domain accuracy for image classification tasks with distribution by fitting a threshold on model confidence using only labeled source data and unlabeled target data. Singhal et al. (2022) use a few additional target-domain examples to predict the accuracy, focusing on known source-target dataset pairs on which models often have low OOD accuracy due to overfitting to spurious correlations (e.g., MNLI-HANS and QQP-PAWS). They find that accuracy on the given small set of target examples is a strong baseline to approximate accuracy on the full-test set. We include

the accuracy for a small set of labeled test examples as an oracle baseline (see Section 3.3). These papers all try to predict the OOD accuracy of a model trained on in-distribution training data; in contrast, in our setting we have access to some labeled datasets but the language models we study were never finetuned on those datasets. In order to avoid confusion, we instead use the terms "seen/unseen tasks" to describe the datasets available to us, rather than "in-distribution/out-of-distribution."

3 Accuracy Prediction

3.1 Problem Definition

We formalize the task of ICL accuracy estimation for unseen datasets given observations of the same model's performance on other datasets. A method for the ICL accuracy estimation task takes in four inputs: a language model M; a set of labeled seen datasets $\{D_i\}_{i=1}^r$, where each D_i consists of a set of labeled examples $\{(x_i^{(1)},y_i^{(1)}),\ldots,(x_i^{(n_i)},y_i^{(n_i)})\}$ and $n_i=|D_i|;$ a prompt c for the test task; and an unlabeled test dataset $D_{test} = \{x_{test}^{(1)}, \dots, x_{test}^{(m)}\}$ of size m. In a typical setting, each seen task should consist of a sufficient amount of labeled examples, i.e., $n_i \geq 100$. The method should output the estimated accuracy of M on D_{test} when prompted with prompt c; we denote the actual accuracy of the model as ${\rm acc}_{test}^{M,c}$ and $\widehat{{\rm acc}}_{test}^{M,c}$ as the predicted accuracy. Note that with the labeled datasets D_i and a corresponding prompt \tilde{c} , we can compute the corresponding dataset-level ICL accuracy $\operatorname{acc}_{i}^{M,\tilde{c}}$ for $i=1,\ldots,r$.

3.2 Prompt Formulation and Data Splits

We construct prompts by sampling k in-context examples uniformly at random from available labeled data and formatting them with prompt templates to form a prompt (see Section B and Table 6 in the Appendix). For each dataset D_i , we sample K prompts, each consisting of a prompt template followed by a list of in-context examples to form a prompt c_{ij} for $j=1,\ldots,K$. Note that each dataset has a training/test data split: we sample in-context examples only from the training set, and measure accuracy only on the test set. For simplicity, we use c to denote a prompt in general, C_i to denote the set of training prompts for dataset D_i , and C_{test} to denote test prompts for dataset D_{test} .

3.3 Comparing with Labeled Test Data

To put our results in context, we compare all methods to the Oracle approach of sampling l labeled examples from the test dataset D_{test} and measuring accuracy on those l examples, which we call $oracle^l$. This approach is used by Singhal et al. (2022) and it represents how well we can evaluate ICL performance for D_{test} by collecting labeled examples. With a large value of l, we get a better evaluation of the test dataset at the cost of collecting expensive annotations. In proposing the task of accuracy prediction, we hope to develop methods that outperform the l-labeled oracle for values of l that represent non-trivial annotation costs.

4 Confidence Profile Meta-Model

We propose a new method that trains a meta-model based on the *confidence profiles* of seen datasets $\{D_i\}_{i=1}^r$ to estimate ICL performance. We use the term *confidence profile* to denote the distribution of model confidence scores on each example in the dataset. We extract the confidence profiles (see Figure 1) from each seen dataset and convert them to a feature vector. We then train a meta-model to map confidence feature vectors to the dataset-level ICL accuracies. The benefits of using the confidence feature vector are twofold. First, we do not need any labeled test data, which saves annotation costs. Second, this approach is applicable to any pre-trained language model like GPT3 (Brown et al., 2020) and OPT (Zhang et al., 2022).

4.1 Confidence Profile

In general, given a (not-necessarily labeled) dataset D, LM M, and a prompt c, we obtain the confidence profile by first computing the confidence score $s^{M,c}(x)$ for each $x \in D$. The score for each input x can be computed by one forward pass of M; the exact value of the score differs based on the task, as described below. Next, we sort the scores to obtain a list $[s_1,\ldots,s_{|D|}]$ where each $s_i \leq s_{i+1}$. Then we create a d_{conf} -dimensional feature vector $\mathrm{conf}_D^{M,c}$, whose i-th component is a linear interpolation between $s_{\lfloor |D| \times i/d \rfloor}$ and $s_{\lceil |D| \times i/d \rceil}$. Intuitively, the i-th feature represents the i/|D|-th percentile confidence score. We refer to the feature vectors derived from confidence profiles as $confidence\ vectors$.

4.2 Confidence scores

The confidence score $s^{M,c}(x)$ is calculated differently for closed-set generation and open-ended generation.

Closed-set generation. Closed-set generation tasks have a pre-defined label space \mathcal{Y} . We take outputs from LLMs and identify the answers only by labels (Kadavath et al., 2022). For each example, we take model confidence as the normalized probability across the label space:

$$s^{M,c}(x) = \frac{p_{\hat{y}}}{\sum_{\tilde{y} \in \mathcal{Y}} p_{\tilde{y}}} \tag{1}$$

where $p_{\tilde{y}}$ is the model-assigned probability for label \tilde{y} on input x, $p_{\hat{y}}$ is the probability for the output label \hat{y} from model M, and $\hat{y} = \arg\max_{\tilde{y} \in \mathcal{Y}} p_{\tilde{y}}$.

Open-ended generation. We refer to tasks that require sequence generation (*e.g.*, closed-book QA, summarization, machine reading comprehension, etc.) as open-ended generation tasks. We use negative log-likelihood (NLL)² to obtain confidence scores from each generated sequence. Let \hat{y} be the model-generated sequence. We compute the confidence score as:

$$s^{M,c}(x) = -\sum_{t=1}^{|\hat{y}|} \log p_t(\hat{y}_t).$$
 (2)

 p_t is the model-assigned probability distribution at output token t and \hat{y}_t is the t-th output token

4.3 Meta-Model Training Data

For each seen dataset $\{D_i\}_{i=1}^r$, we sample K prompts $\{c_{ij}\}_{j=1}^K$. Then for each prompt sampled we compute the confidence vector $\operatorname{conf}_i^{M,c_{ij}}$ and accuracy $\operatorname{acc}_i^{M,c_{ij}}$ to create one meta-training example $(\operatorname{conf}_i^{M,c_{ij}},\operatorname{acc}_i^{M,c_{ij}})$. This creates a total of $r \times K$ meta-training examples. The meta-model is trained on the meta-training examples and predicts the estimated accuracy $\widehat{\operatorname{acc}}_{test}^{M,c_{test}}$ based on the test dataset feature vector $\operatorname{conf}_{D_{test}}^{M,c_{test}}$ for each test prompt $c_{test} \in C_{test}$. Note that since closed-set/open-ended generations have different confidence scores and accuracy evaluation metrics, the meta-model does not train on datasets that have a different task formulation than the test datasets.

4.4 Meta-Model Architectures

We choose meta-models that are easy to train and contain far fewer parameters than LLMs for computational efficiency. In this paper, we consider three meta-model architectures. First, we use k Nearest Neighbors regression (k-NN), which measures feature similarity. In the context of this paper, k-NN retrieves the most similar confidence profile from the seen datasets to the test dataset confidence profile and predicts based on the observed ICL accuracy on the retrieved in-distribution datasets. We use the implementation in scikit-learn library.³ Second, we use a two-layer Multilayer Perceptron (MLP) that takes confidence feature vectors as input. Third, we use the tree-based method XG-**Boost** (Chen and Guestrin, 2016) with the same confidence features. We use XGBoostRegressor implemented in the XGBoost library⁴ and tune the hyperparameters as described in Appendix C.2.⁵

4.5 Evaluation

For task performance evaluation, we use Exact Match (EM) accuracy to measure accuracy for closed-set QA, and F1-score to measure accuracy for open-ended QA.

We evaluate accuracy prediction models based on absolute error, defined as $|\mathrm{acc}_{test}^{M,c_{test}} - \widehat{\mathrm{acc}}_{test}^{M,c_{test}}|$, where both are computed using the test dataset D_{test} with a test prompt c_{test} . We then average the absolute error over all prompts C_{test} and compute the dataset-specific mean average error:

$$err_{D_{test}} = \frac{1}{|C_{test}|} \sum_{c \in C_{test}} |\operatorname{acc}_{test}^{M,c} - \widehat{\operatorname{acc}}_{test}^{M,c}|.$$

Finally, to evaluate the overall success of accuracy prediction across a collection of test datasets \mathcal{T} , we measure mean absolute error (MAE), defined as:

$$err_{\mathcal{T}} = \frac{1}{|\mathcal{T}|} \sum_{D_{test} \in \mathcal{T}} err_{D_{test}}$$
 (3)

4.6 Baselines

We consider four baselines for accuracy estimation.

Average training accuracy (AVGTRAIN). We simply take the average dataset-level accuracy of

²We also tried perplexity but found NLL to yield better results.

³https://scikit-learn.org/

⁴https://xgboost.readthedocs.io/en/stable/

⁵We also considered linear models but did not include them here as they perform much worse in estimating ICL accuracies.

the seen datasets as our accuracy estimation:

$$\widehat{\operatorname{acc}}_{\operatorname{AVGTRAIN}} = \frac{1}{r \times K} \sum_{i=1}^{r} \sum_{j=1}^{K} \operatorname{acc}_{i}^{M, c_{ij}}.$$

Average Calibration Error (AVGCONF). We take the average confidence across the test dataset as the accuracy estimation:

$$\widehat{acc}_{\text{AVGCONF}} = \frac{1}{|C_{test}| \times m} \sum_{c \in C_{test}} \sum_{x \in D_{test}} s^{M,c}(x).$$

Note that this baseline is only applicable to closed-set generation and not open-ended generation tasks since the accuracy metric for open-ended generation (F1 score) and confidence metric (NLL) do not share the same range ([0,1] vs. ($-\infty$, 0]). The intuition behind AVGCONF is that if the model confidence scores are well-calibrated (at the example level), then the expected value of the model's confidence scores should be equal to the accuracy. In fact, we note that the MAE of AVGCONF is similar to Expected Calibration Error (ECE), which measures the example-level calibration error (Naeini et al., 2015; Guo et al., 2017; Kumar et al., 2019; Desai and Durrett, 2020).

Temperature Scaling (TS) Temperature scaling is a widely used calibration method (Hinton et al., 2015; Guo et al., 2017; Si et al., 2022). By fitting a single scaler parameter called temperature τ , it produces softer model-assigned probabilities

$$p_{\hat{y}} = \frac{\exp(z_{\hat{y}}/\tau)}{\sum_{\tilde{y}} \exp(z_{\tilde{y}} \in \mathcal{Y}/\tau)}.$$

We then obtain scaled confidence scores with Equation 1, and evaluate **AVGCONF** on the test dataset. Note that we optimize temperature τ based on the **AVGCONF** of the training datasets instead of the common approach of using NLL as an objective function.

Average Threshold Confidence (ATC) We use ATC (Garg et al., 2022) as one of our OOD accuracy estimation baselines. ATC takes accuracy estimation by fitting a confidence threshold on a *single* source dataset and generalizes to the target dataset. We take the estimated accuracy for the test

dataset to be the average of the ATC estimates from each seen dataset:

$$\widehat{acc}_{ATC} = \frac{1}{r} \sum_{i=1}^{r} atc_{i,test}^{M,c},$$

where $atc_{i,test}^{M,c}$ is the D_i to D_{test} ATC estimate.

4.7 Alternative Featurizations

In addition to the confidence profiles, we experiment with another featurization method that uses model embeddings from the LM M. Given a dataset D, LM M, and prompt c, we obtain the model embedding by first taking the last-layer, last-token embedding $e^{M,c}(x)$ for each $x \in D$, and then averaging across the dataset:

$$\widetilde{\operatorname{embed}}_D^{M,c} = \frac{1}{|D|} \sum_{x \in D} e^{M,c}(x).$$

Since $\widetilde{\mathrm{embed}}_D^{M,c}$ is very high-dimensional (e.g., 5120 dimensional for 13B models), we use Principle Component Analysis (PCA) to reduce its dimensionality. We fit the PCA model on all dataset $\widetilde{\mathrm{embed}}_D^{M,c}$ and transform them into d_e -dimensional vectors $\widetilde{\mathrm{embed}}_D^{M,c}$, which we can use as a feature vector. As an additional experiment, we can concatenate the confidence vector and embedding vector to form a combined feature vector:

$$ce_D^{M,c} = conf_D^{M,c} + embed_D^{M,c}.$$

Reducing the dimensionality makes the comparison with confidence features more fair, and does not dilute the influence of confidence features when concatenating them with embedding features.

5 Experiments

5.1 Accuracy Estimation Benchmark

We benchmark both our meta-model method for ICL accuracy estimation and the baseline methods mentioned in Section 4.6 on a total of 12 LLM-dataset collection pairs (3 dataset collections × 4 LLMs). For each evaluation setting, we evaluate 3 different featurization methods mentioned in Section 4.7. This adds up to 36 experiment settings.

Datasets. We use three different collections of datasets in total: multiple-choice QA (MCQA) from MMLU (Hendrycks et al., 2020) and both

⁶ECE computes a weighted average of the difference between confidence and accuracy for each confidence interval bin. The main difference is that ECE is commonly computed by binning confidence scores into buckets, whereas in our setting each "bucket" is a different OOD dataset.

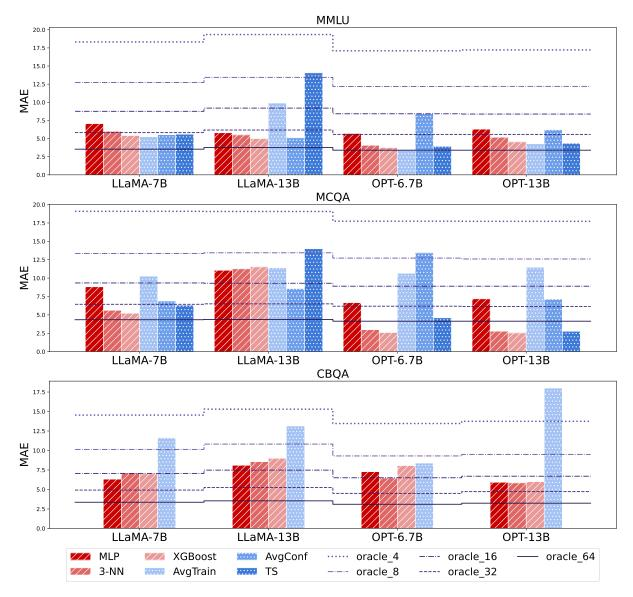


Figure 2: Bar graph of evaluation results (MAE) for all meta-models, baseline methods, and Oracle baselines of all **3** dataset collections with all **4** LLMs. We use the confidence vector as the meta-feature. Red/blue bars represent the meta-model/baseline evaluation results and the horizontal lines show the Oracle baselines.

MCQA and closed-book QA (CBQA) from Cross-Fit (Ye et al., 2021) (see Table 5 for the full list of tasks). We henceforth use MCQA and CBQA to refer to the CrossFit dataset collections respectively. We use the implementations and training/test partitions from HuggingFace Datasets (Lhoest et al., 2021). We split each collection of datasets into meta-training/test splits using 5-fold cross-validation—we partition each dataset collection into 5 equal-sized subsets and run five versions of each experiment, one with each subset being used as the meta-test set and the remaining subsets used as meta-training data. We take the average of the meta-test results as our final result.

LLMs. We run our experiments on four LLMs: OPT-6.7B, OPT-13B (Zhang et al., 2022), LLaMA-7B, and LLaMA-13B (Touvron et al., 2023). We use the OPT models from HuggingFace Models⁷ and the LLaMA model from Meta AI.⁸ More details are included in Appendix C.1.

Experimental Details. We generate prompts for each dataset using the method noted in Section 3.2. For each dataset in MMLU,⁹ we combine the "validation" set and "dev" set to be the training set

⁷https://huggingface.co/models

^{*}https://github.com/facebookresearch/llama

⁹https://huggingface.co/datasets/cais/mmlu

¹⁰The "dev" set contains 5 examples for each dataset is meant for few-shot development purposes.

Methods	LLaMA-7B			LLaMA-13B			
	MMLU	MCQA	CBQA	MMLU	MCQA	CBQA	
Meta Models							
MLP	7.06 ± 1.03	8.82 ± 2.64	$\textbf{6.32} \pm \textbf{2.13}$	5.80 ± 0.63	11.04 ± 3.30	$\textbf{8.08} \pm \textbf{2.99}$	
3-NN	5.98 ± 0.97	5.62 ± 2.35	7.10 ± 2.15	5.50 ± 0.66	11.26 ± 4.56	8.56 ± 2.85	
XGBoost	5.42 ± 4.52	$\textbf{5.22} \pm \textbf{2.17}$	7.00 ± 2.44	$\textbf{5.00} \pm \textbf{0.62}$	11.52 ± 5.20	9.00 ± 4.85	
Baselines							
AVGTRAIN	$\textbf{5.26} \pm \textbf{1.40}$	10.26 ± 2.50	11.62 ± 5.88	9.90 ± 1.70	11.40 ± 3.36	13.14 ± 7.25	
AVGCONF	5.54 ± 0.54	6.88 ± 3.14	n/a	5.10 ± 0.86	$\textbf{8.58} \pm \textbf{1.75}$	n/a	
TS	5.60 ± 1.63	6.32 ± 3.58	n/a	14.06 ± 1.53	14.00 ± 6.95	n/a	
ATC	20.34 ± 4.10	34.66 ± 9.36	31.80 ± 13.44	20.50 ± 4.92	24.14 ± 7.72	31.80 ± 12.49	
Oracle	5.82 (32)	6.44 (32)	7.06 (16)	6.18 (32)	13.44 (8)	10.82 (8)	
ACC	31.08 ± 6.32	39.00 ± 10.52	23.7 ± 10.44	45.50 ± 11.74	50.34 ± 12.84	29.30 ± 12.38	

Methods	OPT-6.7B			OPT-13B			
	MMLU	MCQA	CBQA	MMLU	MCQA	CBQA	
Meta Models							
MLP	5.70 ± 0.77	6.66 ± 1.25	7.28 ± 2.75	6.30 ± 1.14	7.18 ± 1.69	5.90 ± 1.18	
3-NN	4.06 ± 0.33	2.98 ± 0.57	$\textbf{6.46} \pm \textbf{2.05}$	5.16 ± 0.24	2.78 ± 1.06	$\textbf{5.84} \pm \textbf{2.19}$	
XGBoost	3.76 ± 0.32	$\textbf{2.60} \pm \textbf{0.73}$	8.06 ± 3.07	4.54 ± 0.35	$\textbf{2.54} \pm \textbf{1.16}$	6.00 ± 2.43	
Baselines							
AVGTRAIN	$\textbf{3.48} \pm \textbf{0.37}$	10.66 ± 1.75	8.38 ± 3.86	$\textbf{4.28} \pm \textbf{0.35}$	11.46 ± 2.15	18.00 ± 3.77	
AVGCONF	8.42 ± 0.60	13.42 ± 1.70	n/a	6.20 ± 0.77	7.14 ± 1.77	n/a	
TS	3.92 ± 0.17	4.60 ± 0.80	n/a	4.36 ± 0.31	2.72 ± 1.03	n/a	
ATC	24.54 ± 2.12	37.64 ± 7.93	32.16 ± 14.60	24.72 ± 3.32	29.40 ± 10.28	30.34 ± 12.48	
Oracle	5.58 (32)	2.76 (128)	6.50 (16)	5.58 (32)	2.76 (128)	6.70 (16)	
ACC	26.68 ± 4.42	33.16 ± 9.80	17.54 ± 5.92	26.82 ± 5.28	33.68 ±12.06	19.34 ± 6.30	

Table 1: Evalutaion results (MAE) and variations (SD) for all 4 LLMs, 3 dataset collections settings, using confidence vector as the meta-feature. For the Oracle baselines, we include the closest lower-bound. e.g., if the error is between $oracle^{32}$ and $oracle^{64}$, we put $oracle^{32}$ (32). OPT-13B settings have the lowest average MAE (5.13), compared to OPT-6.7B (5.28), LLaMA-7B (6.50), LLaMA-13B(8.41). We report overall accuracy (ACC) by Exact Match for MMLU and MCQA, and F1-score for CBQA

that we sample in-context examples from. We sample **10** 3-shot, **10** 4-shot, and **10** 5-shot prompts¹¹ and decorate each of them with 5 prompt templates chosen for MMLU (see Table 3). We choose $d_{conf} = 20$ here since many of the datasets contain only 100 text examples. For MCQA and CBQA, we sample in-context examples from a pool of 100 examples as the training set, and obtain a test set of 1000 examples (see Section A in the appendix for implementation details). For each dataset, we sample 30 3-shot and 30 4-shot prompts and decorate them with only the null template. We choose $d_{conf} = 100$ for both MCQA and CBQA settings. Section 5.3 contains more details about the ablation studies for d_{conf} . Due to computational reasons, we sample only 30 prompts (compared to 60

prompts for MCQA/CBQA datasets) for MMLU because it contains a very large number of datasets.

5.2 Main Results

The meta-model outperforms all baselines under certain evaluation settings. Table 1 shows the meta-model estimation error for each evaluation setting. For 8 out of 12 settings (all CBQA settings, LLaMA-7B on MCQA, LLaMA-13B on MMLU, both OPT models on MCQA), the best meta-model architecture has 23.67% lower relative MAE than the best baseline method on average. In the best case (OPT-6.7B on MCQA), the meta-model can achieve 43.5% lower relative MAE than all baselines. However, for the other 4 settings (both OPT models on MMLU, LLaMA-7B on MMLU, and LLaMA-13B on MCQA), baseline methods provide more accurate estimates of ICL accuracy. Fig-

¹¹We choose up to 5-shot setting because it is studied in previous studies (Touvron et al., 2023; Rae et al., 2021).

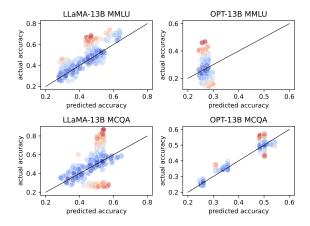


Figure 3: We plot the meta-model predicted accuracy versus the actual accuracy across 4 settings. We use the XGBoost meta-model and the confidence vector meta-feature. Each entity represents an observation for one dataset. Red/blue represents higher/lower absolute error.

ure 2 shows the evaluation results graphically. On average across all 12 settings, the best estimation errors from the meta-models are 32.5% less than the actual accuracy standard deviations. In 11 out of 12 settings, the estimation errors are within one standard deviation of the actual accuracy.

Oracle baselines indicate useful accuracy estimations. In comparison to the Oracle baselines, the meta-model outperforms the $oracle^{32}$ baseline in all MMLU and MCQA settings except for LLaMA-13B on MCQA (achieves $oracle^8$) and outperforms the $oracle^{16}$ baseline in all CBQA settings except for LLaMA-13B (achieves $oracle^8$). In the two best-case settings (using XGBoost as the meta-model on MCQA with either OPT model), the meta-model achieves the $oracle^{128}$ baseline, i.e., is equivalent to estimating the accuracy using 128 annotations.

Baseline methods are effective in some settings.

While ATC is a weak baseline for ICL accuracy estimation, AVGTRAIN, AVGCONF, and TS are strong baselines for MMLU and MCQA. AVGTRAIN is able to achieve $oracle^{32}$ for 3 out of 12 settings (LLaMA-7B, OPT-6.7B, and OPT-13B on MMLU); AVGCONF is able to achieve $oracle^{32}$ for 2 settings (LLaMA-7B and LLaMA-13B on MMLU), and $oracle^{16}$ for 3 settings (both LLaMA models on MCQA and OPT-13B on MMLU). Note that temperature scaling improves calibration in certain settings: TS is able to achieve $oracle^{128}$ for one setting (OPT-13B on MCQA), and $oracle^{32}$

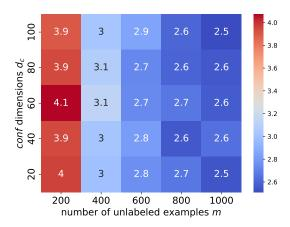


Figure 4: Estimation results for ablating the number of unlabeled examples m (x-axis) and confidence vector dimensions d_c (y-axis), evaluated on the OPT-13B on MCQA using the XGBoost meta-model.

for 5 settings (LLaMA-13B on MMLU, both OPT models on MMLU, and OPT-6.7B on MCQA). 12

Ablation on Model Architecture Across three meta-model structures, the XGBoost meta-model overall provides the most accurate estimation as it has the lowest MAE for 7 out of 12 evaluation settings. The average MAE is 5.88 for XGBoost meta-models, 5.94 for 3-NN meta-models, and 7.18 for MLP meta-models. Surprisingly, 3-NN meta-models have a lower average MAE than MLP meta-models despite having a simpler model structure. In Figure 3, we show that the XGBoost meta-model provides well-correlated accuracy estimation across 4 different evaluation settings.

Ablation on Featurization Methods We consider three featurization methods as described in Section 4.7. Table 2 in the appendix shows that the best overall accuracy estimation for all settings is attained by using the confidence vectors as metafeatures (achieves the lowest MAE for 26 out of 36 evaluation settings). The average MAE is 6.27 for conf, 8.34 for embed, and 7.36 for ce. Further, using conf as features demonstrates a more dominant advantage for all CBQA tasks, achieving the lowest MAE for 11 out of 12 evaluation settings.

5.3 Effect of Unlabeled Data and Confidence Vector Dimensions

We now study confidence feature vector ablations by varying the number of unlabeled test examples m in each unseen dataset and the dimension of the

¹²As noted in Section 4.6, the AVGCONF and TS baseline is not applicable to CBQA datasets.

confidence vector d_{conf} . We test with OPT-13B on MCQA datasets using the XGBoost meta-model since we achieve the lowest MAE in this setting. Figure 4 shows that increasing m enables better accuracy estimation, reducing the average MAE (across all d_{conf}) from 3.92 for m=200 to 2.56 for m=1000. Note that increasing m requires performing additional LLM inferences on unlabeled examples, so leveraging unlabeled test data is constrained by computational cost considerations. The quality of our accuracy estimates does not vary much as we change the confidence vector dimension d_{conf} , as shown in Figure 4.

5.4 Effect of Number of Shots

We compare ICL accuracy estimation performance given different k-shot ICL accuracy observations for LLaMA-13B on MMLU datasets. Table 4 in the Appendix shows that the meta-model produces a slightly better ICL accuracy estimation for the 3-shot setting. Overall, the meta-model gives consistent accuracy estimates across different k-shot settings as they all achieve $oracle^{32}$.

5.5 Prompt Selection

Previous works demonstrated that ICL performance is highly sensitive to the prompt templates as well as in-context examples (Zhao et al., 2021; Perez et al., 2021; Chen et al., 2022); we are thus interested in whether our ICL accuracy estimation method can be applied to select the best ICL prompt $c \in C_{test}$ for the test dataset. For each dataset, we use the XGBoost meta-model to select the best prompt \hat{c}^* , as opposed to the actual best prompt c^* . We then compute the corresponding ICL accuracies and compare them to the average accuracy across all test prompts. Figure 5 shows that there is a significant difference in ICL accuracy given different prompts for all 12 settings, and the selected prompts lead to better ICL accuracies than the average accuracy for 7 out of 12 settings. On average, the selected prompt is 15.6% as effective as the actual best prompt. The limited improvement from the random baseline indicates there's a large room for improvement and we encourage future work to derive a better prompt selection standard.

6 Discussion and Conclusion

In this paper, we study the problem of few-shot ICL accuracy estimation. We propose training a meta-model based on LLM confidence features and

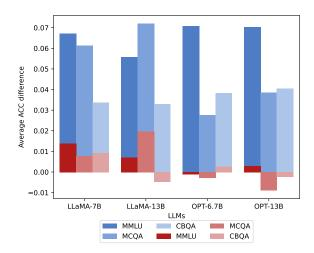


Figure 5: Prompt selection results for all evaluation settings, measured by the absolute difference between ICL accuracy when prompted with c and the average accuracy. Blue bars show the actual best prompt (i.e., $c = c^*$), and red bars show the selected best prompt (i.e., $c = \hat{c}^*$)

observed accuracies on seen datasets. We show that without using any labeled test data, the meta-model is often able to attain accurate estimates of ICL accuracy, which is practically useful for predicting LLMs' accuracy on datasets that have high annotation costs. We also construct a large-scale benchmark for dataset-level ICL accuracy estimation by evaluating the meta-model and multiple baseline methods across 12 evaluation settings and 3 meta-feature options. We observe that while some baseline methods can provide good accuracy estimates, our meta-model demonstrates non-trivial improvement in estimation abilities over baseline methods in 8 out of 12 evaluation settings.

We encourage future work to develop better meta-model architectures as well as better meta-features and study potential implications for the meta-model, such as acting as a prompt template/ICL example selection method. We believe that our benchmark can serve as an open challenge for improving dataset-level ICL accuracy estimations, leading to an improved understanding of when ICL is likely to be effective.

Limitations

While we conducted extensive experiments to study ICL accuracy estimations, there are many more LLMs that have exhibited impressive capabilities on a variety of tasks. Due to computational constraints, we do not benchmark accuracy estimations based on LLMs with limited access (e.g.,

GPT-4 (OpenAI, 2023)) as it is difficult to extract model embedding features, or those larger than 13B. We also don't consider instruction-tuned models to avoid possible overlaps between their training datasets and our evaluation datasets. Meanwhile, instruction tuning sometimes hurts model performance on canonical datasets such as MMLU, as shown in Gudibande et al. (2023). It might also significantly hurt calibration as reported in OpenAI (2023). For the same reasons, we include only a limited number of prompt templates and in-context example variations for ICL prompting. While we choose only 3 few-shot settings for MMLU and 2 for MCQA and CBQA, it is possible to achieve better accuracy estimations with more observations in the training data.

In terms of dataset selection, we use 13 closed-book QA tasks for the open-ended generation setting. Our findings might not generalize to other open-ended generation tasks such as summarization or long-form question answering. Overall, the meta-model provides effective accuracy estimations, but there's still substantial room for improvement.

Acknowledgements

We would like to thank Ting-Yun Chang for her valuable contributions. We thank Ameya Godbole, Johnny Wei, and Wang Zhu for their valuable discussions. We also thank all members of the Allegro lab at USC for their support and valuable feedback. RJ was supported by an Open Philanthropy research grant, a Cisco Research Award, and HF was supported by the USC Provost Fellowship Award.

References

Tom Brown, Benjamin Mann, Nick Ryder, Melanie Subbiah, Jared D Kaplan, Prafulla Dhariwal, Arvind Neelakantan, Pranav Shyam, Girish Sastry, Amanda Askell, Sandhini Agarwal, Ariel Herbert-Voss, Gretchen Krueger, Tom Henighan, Rewon Child, Aditya Ramesh, Daniel Ziegler, Jeffrey Wu, Clemens Winter, Chris Hesse, Mark Chen, Eric Sigler, Mateusz Litwin, Scott Gray, Benjamin Chess, Jack Clark, Christopher Berner, Sam McCandlish, Alec Radford, Ilya Sutskever, and Dario Amodei. 2020. Language models are few-shot learners. In Advances in Neural Information Processing Systems, volume 33, pages 1877–1901. Curran Associates, Inc.

Tianqi Chen and Carlos Guestrin. 2016. Xgboost: A scalable tree boosting system. In *Proceedings of*

the 22nd acm sigkdd international conference on knowledge discovery and data mining, pages 785–794

Yanda Chen, Chen Zhao, Zhou Yu, Kathleen McKeown, and He He. 2022. On the relation between sensitivity and accuracy in in-context learning. *arXiv* preprint *arXiv*:2209.07661.

Aakanksha Chowdhery, Sharan Narang, Jacob Devlin, Maarten Bosma, Gaurav Mishra, Adam Roberts, Paul Barham, Hyung Won Chung, Charles Sutton, Sebastian Gehrmann, et al. 2022. Palm: Scaling language modeling with pathways. *arXiv preprint arXiv:2204.02311*.

Shrey Desai and Greg Durrett. 2020. Calibration of pre-trained transformers. *arXiv* preprint *arXiv*:2003.07892.

Saurabh Garg, Sivaraman Balakrishnan, Zachary C Lipton, Behnam Neyshabur, and Hanie Sedghi. 2022. Leveraging unlabeled data to predict out-of-distribution performance. *arXiv preprint arXiv:2201.04234*.

Arnav Gudibande, Eric Wallace, Charlie Snell, Xinyang Geng, Hao Liu, Pieter Abbeel, Sergey Levine, and Dawn Song. 2023. The false promise of imitating proprietary llms.

Devin Guillory, Vaishaal Shankar, Sayna Ebrahimi, Trevor Darrell, and Ludwig Schmidt. 2021. Predicting with confidence on unseen distributions. In *Proceedings of the IEEE/CVF International Conference on Computer Vision*, pages 1134–1144.

Chuan Guo, Geoff Pleiss, Yu Sun, and Kilian Q Weinberger. 2017. On calibration of modern neural networks. In *International conference on machine learning*, pages 1321–1330. PMLR.

Dan Hendrycks, Collin Burns, Steven Basart, Andy Zou, Mantas Mazeika, Dawn Song, and Jacob Steinhardt. 2020. Measuring massive multitask language understanding. *arXiv preprint arXiv:2009.03300*.

Geoffrey Hinton, Oriol Vinyals, and Jeff Dean. 2015. Distilling the knowledge in a neural network. *arXiv* preprint arXiv:1503.02531.

Zhengbao Jiang, Jun Araki, Haibo Ding, and Graham Neubig. 2021. How can we know when language models know? on the calibration of language models for question answering. *Transactions of the Association for Computational Linguistics*, 9:962–977.

Saurav Kadavath, Tom Conerly, Amanda Askell, Tom Henighan, Dawn Drain, Ethan Perez, Nicholas Schiefer, Zac Hatfield Dodds, Nova DasSarma, Eli Tran-Johnson, et al. 2022. Language models (mostly) know what they know. *arXiv preprint arXiv:2207.05221*.

Amita Kamath, Robin Jia, and Percy Liang. 2020. Selective question answering under domain shift. *arXiv* preprint arXiv:2006.09462.

- Ananya Kumar, Percy S Liang, and Tengyu Ma. 2019. Verified uncertainty calibration. *Advances in Neural Information Processing Systems*, 32.
- Quentin Lhoest, Albert Villanova del Moral, Yacine Jernite, Abhishek Thakur, Patrick von Platen, Suraj Patil, Julien Chaumond, Mariama Drame, Julien Plu, Lewis Tunstall, et al. 2021. Datasets: A community library for natural language processing. *arXiv* preprint arXiv:2109.02846.
- Zeju Li, Konstantinos Kamnitsas, Mobarakol Islam, Chen Chen, and Ben Glocker. 2022. Estimating model performance under domain shifts with class-specific confidence scores. In *Medical Image Computing and Computer Assisted Intervention–MICCAI* 2022: 25th International Conference, Singapore, September 18–22, 2022, Proceedings, Part VII, pages 693–703. Springer.
- Yao Lu, Max Bartolo, Alastair Moore, Sebastian Riedel, and Pontus Stenetorp. 2021. Fantastically ordered prompts and where to find them: Overcoming few-shot prompt order sensitivity. *arXiv* preprint *arXiv*:2104.08786.
- Mahdi Pakdaman Naeini, Gregory F. Cooper, and Milos Hauskrecht. 2015. Obtaining well calibrated probabilities using bayesian binning. In *Proceedings of the Twenty-Ninth AAAI Conference on Artificial Intelligence*, AAAI'15, page 2901–2907. AAAI Press.
- OpenAI. 2023. Gpt-4 technical report.
- Ethan Perez, Douwe Kiela, and Kyunghyun Cho. 2021. True few-shot learning with language models. *Advances in neural information processing systems*, 34:11054–11070.
- Jack W Rae, Sebastian Borgeaud, Trevor Cai, Katie Millican, Jordan Hoffmann, Francis Song, John Aslanides, Sarah Henderson, Roman Ring, Susannah Young, et al. 2021. Scaling language models: Methods, analysis & insights from training gopher. arXiv preprint arXiv:2112.11446.
- Chenglei Si, Chen Zhao, Sewon Min, and Jordan Boyd-Graber. 2022. Re-examining calibration: The case of question answering. In *Findings of the Association for Computational Linguistics: EMNLP 2022*, pages 2814–2829.
- Prasann Singhal, Jarad Forristal, Xi Ye, and Greg Durrett. 2022. Assessing out-of-domain language model performance from few examples. *arXiv preprint arXiv:2210.06725*.
- Aarohi Srivastava, Abhinav Rastogi, Abhishek Rao, Abu Awal Md Shoeb, Abubakar Abid, Adam Fisch, Adam R Brown, Adam Santoro, Aditya Gupta, Adrià Garriga-Alonso, et al. 2022. Beyond the imitation game: Quantifying and extrapolating the capabilities of language models. *arXiv preprint arXiv:2206.04615*.

- Hugo Touvron, Thibaut Lavril, Gautier Izacard, Xavier Martinet, Marie-Anne Lachaux, Timothée Lacroix, Baptiste Rozière, Naman Goyal, Eric Hambro, Faisal Azhar, et al. 2023. Llama: Open and efficient foundation language models. *arXiv preprint arXiv:2302.13971*.
- Qinyuan Ye, Bill Yuchen Lin, and Xiang Ren. 2021. Crossfit: A few-shot learning challenge for cross-task generalization in nlp. *arXiv preprint arXiv:2104.08835*.
- Yaodong Yu, Zitong Yang, Alexander Wei, Yi Ma, and Jacob Steinhardt. 2022. Predicting out-of-distribution error with the projection norm. In *International Conference on Machine Learning*, pages 25721–25746. PMLR.
- Susan Zhang, Stephen Roller, Naman Goyal, Mikel Artetxe, Moya Chen, Shuohui Chen, Christopher Dewan, Mona Diab, Xian Li, Xi Victoria Lin, et al. 2022. Opt: Open pre-trained transformer language models. arXiv preprint arXiv:2205.01068.
- Zihao Zhao, Eric Wallace, Shi Feng, Dan Klein, and Sameer Singh. 2021. Calibrate before use: Improving few-shot performance of language models. In *International Conference on Machine Learning*, pages 12697–12706. PMLR.

					MM	ILU						
Methods	I	LLaMA-7	'B	L	LaMA-13	BB		OPT-6.7	В	OPT-13B		
Meta Models	conf	embed	ce	conf	embed	ce	conf	embed	ce	conf	embed	ce
MLP	7.06	9.76	8.00	5.80	9.92	8.84	5.70	10.66	8.02	6.30	11.24	9.48
3-NN	5.98	5.38	5.38	5.50	6.80	6.80	4.06	4.60	4.60	5.16	5.20	5.20
XGBoost	5.42	4.52	4.56	5.00	7.30	5.16	3.76	3.94	3.76	4.54	4.88	4.72
Baselines												
AVGTRAIN	5	5.26 ± 1.4	10	9.90 ± 1.70		$\textbf{3.48} \pm \textbf{0.37}$		$\textbf{4.28} \pm \textbf{0.35}$				
AVGCONF	5	5.54 ± 0.5	54	5.10 ± 0.86		8.42 ± 0.60		6.20 ± 0.77				
TS		5.60 ± 1.6		14.06 ± 1.53		3.92 ± 0.17		4.36 ± 0.31				
ATC	2	$0.34 \pm 4.$	10	20.50 ± 4.92		2	$4.54 \pm 2.$	12	24.72 ± 3.32			
Oracle		5.82 (32))		6.18 (32)			5.58 (32)		5.58 (32)		
ACC	3	$1.08 \pm 6.$	32	45	$5.50 \pm 11.$	74	2	$6.68 \pm 4.$	42	2	6.82 ± 5.3	28
					MC	QA						
Methods	I	LLaMA-7	В	L	LaMA-13	3B		OPT-6.7	В		OPT-13F	3
Meta Models	conf	embed	ce	conf	embed	ce	conf	embed	ce	conf	embed	ce
MLP	8.82	12.50	10.62	11.04	16.86	14.64	6.66	13.00	10.30	7.18	14.54	13.72
3-NN	5.62	6.22	6.22	11.26	11.24	11.24	2.98	3.84	3.84	2.78	5.60	5.58
XGBoost	5.22	6.34	6.12	11.52	10.90	11.34	2.60	5.34	3.00	2.54	6.74	2.94
Baselines												
AVGTRAIN	1	$0.26 \pm 2.$	50	1	1.40 ± 3.3	36	1	$0.66 \pm 1.$	75	1	$1.46 \pm 2.$	15
AVGCONF	•	6.88 ± 3.1	4	$\textbf{8.58} \pm \textbf{1.75}$		13.42 ± 1.70		7.14 ± 1.77				
TS	6	6.32 ± 3.5	58	14.00 ± 6.95		4.60 ± 0.80		2.72 ± 1.03				
ATC	3	$4.66 \pm 9.$	36	24.14 ± 7.72		37.64 ± 7.93		29.40 ± 10.28				
Oracle	6.44 (32)		9.30 (16)		2.76 (128)		2.76 (128)					
ACC	39	9.00 ± 10	.52	50	$0.54 \pm 13.$	86	33	3.42 ± 11	.58	33	3.68 ± 12	.06
					CB	QA						
Methods	I	LLaMA-7	'B	L	LaMA-13	BB		OPT-6.7	В		OPT-13F	3
Meta Models	conf	embed	ce	conf	embed	ce	conf	embed	ce	conf	embed	ce
MLP	6.32	14.26	7.14	8.08	12.18	10.96	7.28	8.44	8.46	5.90	7.42	9.12
3-NN	7.10	10.74	9.14	8.56	10.74	10.72	6.46	10.44	10.18	5.84	10.62	10.64
XGBoost	7.00	13.10	8.56	9.00	11.60	10.64	8.06	7.58	7.74	6.00	8.54	7.74
Baselines												
AVGTRAIN	11.62 ± 5.88		13.14 ± 7.25		8.38 ± 3.86		18.00 ± 3.77					
ATC	31.80 ± 13.44		31.80 ± 12.49		32.16 ± 14.60		30.34 ± 12.48					
Oracle	7.06 (16)		10.82 (8)		6.50 (16)		6.70 (16)					
ACC	23	3.72 ± 10	.44	29	$0.30 \pm 12.$	38	1	$7.54 \pm 5.$	92	1	9.34 ± 6.1	30

Table 2: Full estimation results for all **4** LLMs, **3** dataset collections, and **3** meta-feature choices. XGBoost is the best overall meta-model structure with an average MAE of 6.60. The confidence vector is the best overall feature with an average MAE of 6.38 across all evaluation settings. The best meta-model outperforms all baseline methods in 9 out of 12 evaluation settings. We report overall accuracy (ACC) by Exact Match for MMLU and MCQA, and F1-score for CBQA

A Dataset Implementation Details

Following Section 5.1's discussion of specific dataset implementations for MCQA and CBQA, our approach for each setting is: for tasks that have a defined train/test split in HuggingFace Datasets, we sample in-context examples from the first 100 examples in the training set and then choose the first 1000 examples from the test set to be our test questions; while for other datasets that only have the training set defined, we first sample a subset of 100 examples from the first 80% of the dataset and then sample in-context examples from the subset. The test questions are obtained by sampling 1000 examples from the rest 20% of the dataset.

B Prompt Templates

We collect 5 general prompt templates for MMLU datasets: 1 Null template, 1 self-constructed prompt template, 2 from previous work (Rae et al., 2021; Hendrycks et al., 2020), and 1 generated by ChatGPT. For MCQA and CBQA, we only use the Null template due to resource considerations.

Prompt Template	Source
Null	n/a
You are an expert in {subject}, here are some multiple-choice questions	Self-constructed
The following are multiple choice questions (with answers) about {subject}	Hendrycks et al. (2020)
A highly knowledgeable and intelligent AI answers multiple-choice questions about {subject}	Rae et al. (2021)
Test your knowledge of {subject} with multiple -choice questions and discover the correct answers.	ChatGPT

Table 3: Prompt templates for MMLU datasets. {subject} is replaced by the dataset subsets (e.g., abstract_algebra)

C Implementation Details

We will release code to reproduce our results upon publication.

C.1 LLMs Implementations

We use LLaMA-7B and LLaMA-13B (Touvron et al., 2023) from Meta AI, and OPT-6.7B and OPT-13B (Zhang et al., 2022) from HuggingFace transformers. For LLaMA-7B, OPT-6.7B, and OPT-13B, we run evaluations using a single RTXA6000 GPU (48GB). For LLaMA-13B, we run evaluations by parallel inference on two RTXA6000 GPUs. We use half-precision for both OPT models. Note that

some LLMs (except for OPT-13B) can be run on GPUs with a smaller memory. We evaluate 42,360 ICL observations in total, where each observation is a dataset with 100 to 1000 examples. The total inference process takes around 2000 GPU hours.

C.2 Meta-model Implementations

All meta-model architectures can be trained on an i7-10700 CPU. The total training time of the metamodel on one experiment setting varies from 1.5 hours to 24 hours depending on training data dimensions. We include the implementation details for each of the meta-model architectures. We use the random seed 1 for all processes involving randomness. For **K Nearest Neighbors regression**, we use the implementation of KNeighborsRegressor from sklearn library. We use euclidean distance as the weight metric, and fit the model on the metatraining data.

For MLP, we implement with Pytorch. We use a 2-layer MLP with the size of the $hidden_state = 1536, learning_rate = 1e - 5,$ and $dropout_rate = 0.2$. We use Adam Optimizer and MSELoss, and we perform early stopping with the validation data. The validation data is a 20% random partition of the meta-training data. For early stopping, the max epoch is 50 and the patience is 7.

For **XGBoost**, we implement with the XGBRegressor from the XGBoost library(Chen and Guestrin, 2016). We use a 5-fold random search cross-validation for 300 iterations to choose the hyperparameter. The candidates are:

```
"Ir": uniform(0.01, 0.5),
    "max_depth": randint(3,10),
    "n_estimators": randint(100, 1000),
    "colsample_bytree": [0.5, 0.6, 0.7, 0.8, 0.9, 0.95, 1],
    "subsample": [0.5, 0.6, 0.7, 0.8, 0.9, 0.95, 1],
    "gamma": uniform(0,1),
    "reg_alpha": uniform(0,1),
    "reg_lambda": uniform(0,1)
}
```

C.3 Other Implementation Details

Output Collection For multiple-choice QA tasks (MMLU and MCQA), we collect generated choice labels (e.g., "(A)") from the first 5 tokens generated. For closed-book QA tasks (CBQA), we collect the first 16 newly generated tokens as the model output and truncate the outputs by the *newline* token.

Temperature Scaling We search for the optimal temperature τ based on the meta-training set. The search grid is:

8

np.linspace(1.0, 3.0, 100)

D Few-shot setting ablation results

Methods	3-shot	4-shot	5-shot	mixed				
Meta Models								
	conf	conf	conf	conf				
MLP	5.54	5.92	5.90	5.80				
3-NN	5.34	5.80	5.92	5.50				
XGBoost	4.86	5.34	5.40	5.00				
Baselines								
Avg	9.78	9.92	10.16	9.90				
ACE	5.00	5.10	5.18	5.10				
ATC	20.10	20.44	20.68	20.50				
Oracle	6.14 (32)	6.14 (32)	6.12 (32)	6.18 (32)				
ACC	$45.50_{\pm 11.44}$	$45.36_{\pm 11.26}$	$45.52_{\pm 12.00}$	$45.50_{\pm 11.74}$				

Table 4: Estimation results for separate and mixed few-shot settings, measured by MAE and tested on the LLaMA-13B on the MMLU setting. The accuracy estimation is consistent across different shot settings. We report the accuracy (ACC) as Exact Match accuracy

Dataset Collection	Datasets				
MMLU	"abstract_algebra", "anatomy", "astronomy", "college_biology" "college_chemistry", "college_computer_science", "college_mathematics", "college_physics" "computer_security", "conceptual_physics", "electrical_engineering", "elementary_mathematics" "high_school_biology", "high_school_chemistry", "high_school_computer_science" "high_school_mathematics", "high_school_physics", "high_school_statistics" "machine_learning", "high_school_government_and_politics", "high_school_geography" "econometrics", "high_school_macroeconomics", "high_school_microeconomics", "sociology" "high_school_psychology", "human_sexuality", "professional_psychology", "public_relations" "security_studies", "us_foreign_policy", "formal_logic", "high_school_european_history" "high_school_us_history", "high_school_world_history", "international_law", "jurisprudence" "logical_fallacies", "moral_scenarios", "philosophy", "prehistory", "professional_law" "world_religions", "business_ethics", "clinical_knowledge", "college_medicine", "global_facts" "human_aging", "management", "marketing", "medical_genetics", "miscellaneous", "nutrition" "moral_disputes", "professional_accounting", "professional_medicine", "virology"				
MCQA	"wiqa", "wino_grande", "swag", "superglue-copa", "social_i_qa" "race-middle", "quartz-with_knowledge", "quartz-no_knowledge", "quarel", "qasc" "openbookqa", "hellaswag", "dream", "cosmos_qa", "commonsense_qa" "ai2_arc", "codah", "aqua_rat", "race-high", "quail", "definite_pronoun_resolution"				
CBQA	"squad-no_context", "numer_sense", "kilt_trex", "kilt_zsre", "lama-trex" "lama-squad", "lama-google_re", "lama-conceptnet", "kilt_hotpotqa" "kilt_nq", "freebase_qa", "web_questions", "jeopardy"				

Table 5: We list 3 dataset collections: MMLU, MCQA, and CBQA. There are 57 datasets in MMLU, 21 datasets in MCQA, and 13 datasets in CBQA.

Task	Examples	Labels				
MMLU	What is the second most common element in the solar system?					
	(A) Iron					
	(B) Hydrogen					
	(C) Methane					
	(D) Helium					
	Answer: (D) Helium					
	On which planet in our solar system can you find the Great Red Spot?					
	(A) Venus					
	(B) Mars					
	(C) Jupiter					
	(D) Saturn					
	Answer:	(C)				
CBQA	Who are the members of Aespa?					
	Answer: Karina, Giselle, Winter, and Ningning					
	Who is the first overall pick in the 2011 NBA draft?					
	Answer:	Kyrie Irving				

Table 6: Two 1-shot examples decorated with a default null prompt template for MMLU datasets and CBQA dataset. We take the same prompt template for MCQA as MMLU.

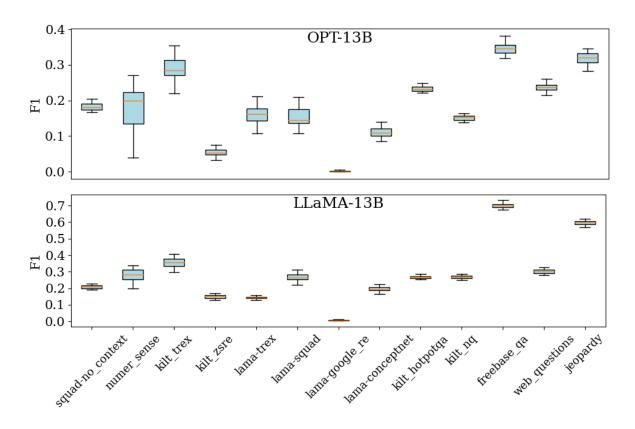


Figure 6: 4-shot ICL accuracy for OPT-13B and LLaMA-13B on CBQA tasks, where each boxplot summarizes the F1 scores over 30 ICL prompt variations of one dataset. Both OPT-13B and LLaMA-13B have large variances across different tasks, showing the challenge of ICL accuracy estimation.