BotPercent: Estimating Bot Populations in Twitter Communities

Zhaoxuan Tan^{*} Shangbin Feng^{*} Melanie Sclar[♠] Herun Wan[♡] Minnan Luo[♡] Yejin Choi[♠] Yulia Tsvetkov[♠]

University of Notre Dame^{*}, University of Washington^{*}

Xi'an Jiaotong University $^{\heartsuit}$, Allen Institute for AI $^{\diamondsuit}$

ztan3@nd.edu; shangbin@cs.washington.edu

Abstract

Twitter bot detection is vital in combating misinformation and safeguarding the integrity of social media discourse. While malicious bots are becoming more and more sophisticated and personalized, standard bot detection approaches are still agnostic to social environments (henceforth, communities) the bots operate at. In this work, we introduce communityspecific bot detection, estimating the percentage of bots given the context of a community. Our method—BotPercent—is an amalgamation of Twitter bot detection datasets and feature-, text-, and graph-based models, adjusted to a particular community on Twitter. We introduce an approach that performs confidence calibration across bot detection models, which addresses generalization issues in existing community-agnostic models targeting individual bots and leads to more accurate community-level bot estimations. Experiments demonstrate that BotPercent achieves state-ofthe-art performance in community-level Twitter bot detection across both balanced and imbalanced class distribution settings, presenting a less biased estimator of Twitter bot populations within the communities we analyze. We then analyze bot rates in several Twitter groups, including users who engage with partisan news media, political communities in different countries, and more. Our results reveal that the presence of Twitter bots is not homogeneous, but exhibiting a spatial-temporal distribution with considerable heterogeneity that should be taken into account for content moderation and social media policy making. The implementation of BotPercent is available at https://github.com/TamSiuhin/BotPercent.

1 Introduction

Twitter accounts controlled by automated programs, also known as Twitter *bots*, have become a widely recognized, concerning, and studied phenomenon (Ferrara et al., 2016a; Aiello et al., 2012).

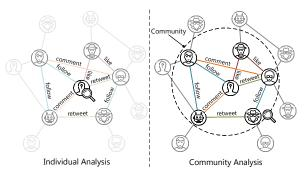


Figure 1: Beyond individual bot detection, our work proposes a socially contextualized community-level bot detection and analysis of bot populations within different communities on Twitter.

Twitter bots have been deployed with malicious intents, such as disinformation spread (Cui et al., 2020; Wang et al., 2020; Lu and Li, 2020; Huang et al., 2022), interference in elections (Howard et al., 2016; Bradshaw et al., 2017; Ferrara et al., 2016a; Rossi et al., 2020), promotion of extremism (Ferrara et al., 2016b; Marcellino et al., 2020), and the spread of conspiracy theories (Ferrara, 2020; Ahmed et al., 2020). These triggered the development of automatic Twitter bot detection models aiming at mitigating harms from bots' malicious interference (Cresci, 2020).

Prior work has mainly focused on bot detection at the individual account level (Yang et al., 2020; Echeverria et al., 2018; Feng et al., 2022a), whereas community-level estimates of bot population and activity are under-explored, where "community" is defined as network proximity in line with prior works (Feng et al., 2021b, 2022b). Our work posits that the social context in which a bot operates is essential for accurate detection, with major implications for both the social media platform and users. From the platform side, it can allow decisionmakers to efficiently distribute content moderation resources among communities, as well as inform community members about the risks of inauthen-

^{*}These authors contributed equally to this work.

tic content. From a user perspective, it can enhance awareness of potential opinion manipulation by clearly indicating the anticipated level of inauthentic content within a social network. Finally, community-level bot detection can help alleviate privacy concerns by presenting collective statistics per-community, rather than probing or tracking individual users within the community, as required by existing approaches to individual bot detection (Guerid et al., 2013). These and other commercial and legal concerns have led to an increased interest in understanding the percentage of Twitter bots from groups to crowds (Varol, 2022).

Although state-of-the-art Twitter bot detection methods have achieved impressive results, their individual-bot focus renders them unsuitable for out-of-the-box population-level predictions. Current approaches often employ models that analyze a single modality of user information in a single dataset, overfitting to certain types of Twitter bots (Echeverria et al., 2018; Yang et al., 2020). Such individual-bot detection approaches are often poorly calibrated and thus cannot be easily adapted to estimating bot populations, since robust community-level bot detection requires having an unbiased estimator of bot probability.

To this end, we propose BotPercent, a framework for community-oriented bot detection that aggregates and calibrates multiple existing models and datasets to devise accurate and generalizable estimations of Twitter bot populations from groups to crowds. BotPercent combines feature, text, and graph-based approaches with complementary inductive biases, which facilitates robustness to shifting user domains. This ensemble aims to balance the over-specialization of single-modality models. Since our analysis shows that community-agnostic models are often miscalibrated. BotPercent also conducts model calibration for individual models (Guo et al., 2017) and combines their predictions while dynamically learning the weights of individual models in shifting contexts for more accurate bot percentage estimation. For training data, BotPercent merges multiple available Twitter bot detection datasets with 1,216,758 users to enhance generalization and overcome the data limitations of existing community-agnostic approaches.

We first evaluate BotPercent with the 10 Twitter community datasets of the TwiBot-22 benchmark (Feng et al., 2022b) through both balanced and imbalanced class distribution community settings. Extensive experiments demonstrate that BotPercent achieves state-of-the-art performance for community-level bot detection, presenting consistently more accurate and calibrated bot population estimations across both settings in ten diverse Twitter communities. Armed with BotPercent, we investigate the bot populations in real-world Twitter communities of varying sizes and contexts, including political groups, news-sharing communities, celebrity-centric cliques, and more. We find that (1) around 8-14% of interactions with Elon Musk's Twitter poll¹ to reinstate Donald Trump were carried out by bots; (2) online communities that focus on politics and cryptocurrency are witnessing an elevated level of bot interference; (3) news media that are more partisan often face higher rates of bot-generated comments; (4) bot populations in the democratic discourse around political issues (e.g., abortion and immigration) often wax and wane due to major socio-political events. Together our experiments and results demonstrate that the distribution of Twitter bots is not homogeneous, but rather has spatial-temporal patterns with significant implications for bot behavior understanding, navigating socio-political events, social media moderation, and more.

The contribution of BotPercent is the largest and most comprehensive combination of existing bot detection models and datasets with confidence calibration, addressing a novel problem of community-level bot detection which provides better aggregated estimates of bot populations within social networks, leading to new findings while avoiding the privacy risks of tracking individual accounts.

2 BotPercent Methodology

We propose **BotPercent**, a novel system for community-level Twitter bot detection. As illustrated in Figure 2, BotPercent first trains multiple models on a mixture of datasets, then leverages confidence calibration to perform unbiased bot percentage estimation, and finally combines predictions with learnable weights.

2.1 Model Components

Motivated by the fact that different types of bot detection models have their strengths and weaknesses in the face of customized bots in different

¹https://twitter.com/elonmusk/status/ 1593767953706921985

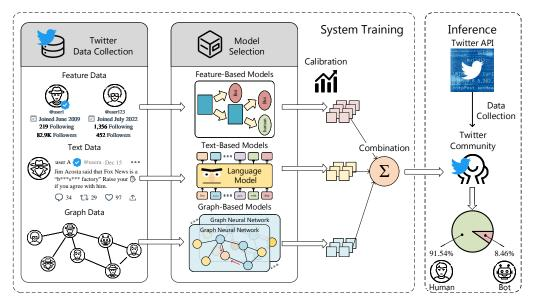


Figure 2: Overview of BotPercent. BotPercent first trains multiple models on merged datasets and then uses confidence calibration to conduct accurate bot percentage estimation. Finally, it combines the predictions with learnable weights to obtain the final result.

communities (Sayyadiharikandeh et al., 2020), we propose a unified framework that adopts representative approaches. Existing Twitter bot detection approaches could be categorized based on their input data: feature-, text-, and graph-based models use different kinds of user features, adopt different classifier architectures, and have respective inductive biases (Feng et al., 2022b). We combine and calibrate these as modular components of BotPercent, enhancing individual models' performance and generalizability.

Feature-based models extract user features and adopt traditional classifiers (Varol et al., 2017). To construct a comprehensive feature-based model as part of BotPercent, we summarize features introduced in existing feature-based models and obtain a more comprehensive feature set consisting of 12 direct and 14 derived user features. Following previous works (Yang et al., 2020; Knauth, 2019), BotPercent leverages random forest (Ho, 1995) and AdaBoost (Freund and Schapire, 1997) as two efficient feature-based classifiers and obtains binary prediction logits $p_f \in \mathbb{R}^{1\times 2}$ for each Twitter user representing its probabilities as bot or human.

Text-based bot detection models leverage users' tweets and descriptions to identify Twitter bots and malicious content (Wei and Nguyen, 2019). Similarly, BotPercent leverages pretrained RoBERTa (Liu et al., 2019a) and T5 (Raffel et al., 2020) language models to encode user descriptions and 20 latest tweets while using a linear layer Linear for

classification:

$$p_t = \operatorname{Linear}([\operatorname{LM}(\{\mathbf{t}_i\}_{i=1}^{L_t}) || \operatorname{LM}(\{\mathbf{d}_i\}_{i=1}^{L_d})]),$$

where $p_t \in \mathbb{R}^{1 \times 2}$ denotes the prediction logits, $[\cdot || \cdot]$ denotes vector concatenation, \mathbf{t}_i and \mathbf{d}_i represent tweet and user description tokens respectively, and LM denotes one of the language models with a mean pooling feature extractor over the final layer. These text-based models are optimized with the cross entropy loss function.

Graph-based bot detection models leverage the Twitter network structure with graph neural networks (GNNs) to analyze the contextual user interactions through local neighborhood information aggregation (Ali Alhosseini et al., 2019; Feng et al., 2022a). For graph-based models, we employ four graph neural network-based approaches to bot detection: SimpleHGN (Lv et al., 2021), HGT (Hu et al., 2020), BotRGCN (Feng et al., 2021c), and RGT (Feng et al., 2022a) in BotPercent since these models take into account the intrinsic heterogeneity in social networks and have shown promising bot detection performance (Feng et al., 2022b). The message-passing paradigm of these models could be summarized as:

$$\mathbf{h}_{i}^{(l)} = \underset{\forall j \in \mathcal{N}_{i}, \forall e \in \mathcal{E}(i,j)}{\operatorname{Agg.}^{(l)}}(\operatorname{Extr.}^{(l)}(\mathbf{h}_{i}^{(l-1)}, \mathbf{h}_{j}^{(l-1)}, \mathbf{e})),$$

where $\mathbf{h}_{i}^{(l)}$ denotes the *i*-th user's representation in the *l*-th GNN layer, \mathcal{N}_{i} represents the neighbor nodes of user *i*, and $\mathcal{E}(i, j)$ denotes all the edges from user j to i. Extr.^(l) represents the neighbor information extractor in *i*-th layer, which extracts user information from source user's representation $\mathbf{h}_{i}^{(l-1)}$, with the target user representation $\mathbf{h}_{i}^{(l-1)}$ and the edge *e* between two users as propagated message. Agg.^(l) gathers the neighborhood information of source users via aggregation operators. Different GNNs use different aggregation and extraction functions. SimpleHGN uses the attention mechanism with consideration of edge type as Agg.^(l) and an MLP as $Extr.^{(l)}$. HGT adopts the attention mechanism with regard to edge type as Agg.^(l) and takes the edge type as different projection matrixes in Extr.^(l). BotRGCN takes the mean pooling as $Agg.^{(l)}$ and processes the edge type with different aggregation matrixes in $Extr.^{(l)}$. RGT propagates message under different relation types as $Extr.^{(l)}$ and aggregate representation from different relation types with the attention mechanism in Agg.^(l). With these different GNN architectures and message-passing mechanisms, we aim to capture the diverse interaction patterns between multi-faceted bots and users.

After modeling the Twitter network with L layers of GNNs, we obtain the representation $\mathbf{h}_i^{(L)}$ for user i. BotPercent then employs a linear layer for two-way classification as $p_g = \text{Linear}(\mathbf{h}_i^{(L)})$. Graph-based approaches are optimized with cross entropy loss function.

A unique challenge of employing graph-based approaches for community-level bot detection is that they face scalability issues at inference time due to data dependency: when BotPercent analyzes a specific user, it needs to encode its multihop following/follower neighborhood, which leads to exponential inference costs. Motivated by Zhang et al. (2021), we use knowledge distillation (Hinton et al., 2015) to transfer the knowledge of graphbased detectors to efficient linear layers. The distillation training loss could be written as:

$$L_d = \lambda \sum_{v \in \mathcal{V}} \operatorname{CE}(\hat{y}_v, y_v) + (1 - \lambda) \sum_{v \in \mathcal{V}} \operatorname{KL}(\hat{y}_v || p_g^v),$$

where \mathcal{V} denotes a batch of users, CE denotes the cross entropy loss, KL denotes the KLdivergence, λ is a hyperparameter, \hat{y}_v , p_g^v , and y_v denotes the prediction of the linear layer, GNNs, and the ground truth label. In this way, stateof-the-art graph-based approaches are distilled into high-quality linear layers that serve as proxies for the computation-heavy GNNs, improving BotPercent's efficiency and scalability for the large-scale real-time analysis of social network communities.

2.2 Confidence Calibration

Existing bot detection models generally leverage one dataset as training data, and existing datasets are limited in user domains, Twitter communities, and data collection times (Feng et al., 2021b). Thus, current models generalize poorly to new user communities and emerging bots (Echeverria et al., 2018). In contrast, community-level bot detection should generalize to diverse communities and time periods. To this end, we propose an approach to combining existing datasets for BotPercent training. Specifically, we merge a wide variety of publicly available Twitter bot detection datasets², and train models on the resulting dataset. By jointly leveraging diverse and representative existing Twitter bot detection datasets as training data, BotPercent presents a community-level bot detection system designed for better generalization.

Although individual models provide scores indicating the likelihood of each account being a bot, they could not be trivially aggregated for community-level estimation since binary classifiers often produce scores that do not accurately reflect true probabilities (Platt et al., 1999; Guo et al., 2017), i.e., models are often miscalibrated. To accurately estimate the probability of a Twitter account to be a bot and obtain percentages of bots within communities, BotPercent performs confidence calibration for all sub-models to ensure alignment between estimated and true probabilities. Specifically, we leverage temperature scaling (Guo et al., 2017), a post-processing method that rescales confidence predictions by tuning a single scaling parameter over a held-out validation set. By repeating this calibration process for each and every modular component covering the three modalities, BotPercent results in calibrated and less biased estimators for bot population results.

2.3 Prediction Combination

After obtaining the calibrated results of all submodels, BotPercent combines their predictions

²Dataset details are presented in Appendix I, datasets include CRESCI-15 (Cresci et al., 2015), GILANI-17 (Gilani et al., 2017), CRESCI-17 (Cresci et al., 2017), MIDTERM-18 (Yang et al., 2020), CRESCI-STOCK-18 (Cresci et al., 2018, 2019), CRESCI-RTBUST-19 (Mazza et al., 2019), BOTOMETER-FEEDBACK-19 (Yang et al., 2019), TWIBOT-20 (Feng et al., 2021b), and TWIBOT-22 (Feng et al., 2022b).

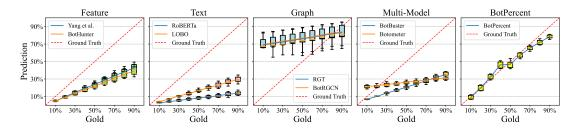


Figure 3: Predicted bot percentages on resampled communities from the TwiBot-22 benchmark that simulate imbalanced settings, with bot percentages ranging from 10% to 90%. BotPercent consistently yields accurate population estimations, while baselines severely under- or over-estimate bot populations across Twitter communities.

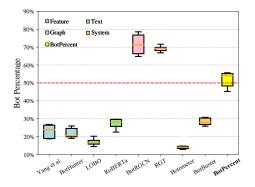


Figure 4: BotPercent and existing models' communitylevel bot population estimation for the 10 balanced community datasets in TwiBot-22 (ground truth is 50% for all communities). BotPercent is significantly more accurate for all communities analyzed.

through weighted summation:

$$p = \frac{1}{\mathcal{D}} \sum_{i=1}^{\mathcal{D}} \operatorname{argmax}_{\{0,1\}} \left(\sum_{j=1}^{\{f,t,g\}} \sum_{k=1}^{K_j} \alpha_{jk} \cdot p_{jk}^i \right)$$

where \mathcal{D} denotes the number of accounts in a given Twitter community, f, t, g respectively denote feature-, text-, and graph-based approaches, K_j denotes the number of sub-models under the *j*-th modality, and α_{jk} denotes the learnable weight of the *k*-th sub-model under category *j*, which is optimized using the negative log likelihood (NLL) loss on the validation set with weights of sub-models kept frozen. The resulting *p* is the BotPercent's bot population estimation for a community.

3 Experiments

3.1 Balanced Twitter Communities

We first evaluate BotPercent in balanced settings by leveraging the 10 Twitter communities presented in a recent TwiBot-22 benchmark (Feng et al., 2022b). Each community contains 10,000 users with an even split between genuine users and bots. As a result, the correct estimation of Twitter bot populations in these communities would be 50%. We conduct community-level bot detection with BotPercent and compare with different types of existing bot detectors: Yang et al. (2020), BotHunter (Gu et al., 2007), LOBO (Echeverria et al., 2018), RoBERTa (Liu et al., 2019b), BotRGCN (Feng et al., 2021c), RGT (Feng et al., 2022a), Botometer (Yang et al., 2022a), and Bot-Buster (Ng and Carley, 2022)³. Figure 4 shows that BotPercent is significantly more accurate at predicting the true bot percentage for the 10 populations analyzed, including state-of-the-art individual bot detection methods such as RGT. In addition, feature- and text-based methods generally underestimate the bot population, while graph-based methods generally overestimate the percentage of bots.

3.2 Imbalanced Twitter Communities

То better understand the performance of BotPercent, and ensure it does not simply learn the balanced bot distribution, we further resample imbalanced communities of 5,000 users from the TwiBot-22 (Feng et al., 2022b) benchmark based on network proximity with bot percentages ranging from 10% to 90%. We then conduct community-level bot detection on these resampled communities and compare BotPercent with representative bot detectors. Figure 3 demonstrate that BotPercent consistently outperforms baseline models by offering consistent Twitter bot population estimations that are close to the y = x ground truth. These results, along with the balanced settings performance, demonstrate the importance of BotPercent as a multi-dataset multi-model pipeline to combine their inductive biases and improve generalization, as well as confidence calibration's effectiveness for accurate bot percentage estimation.

³Baseline details are presented in Appendix O.

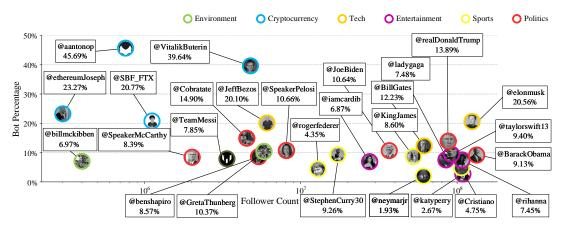


Figure 5: Bot percentage within the comment sections of celebrities from different interest domains. Celebritycentric communities in cryptocurrency, tech, and politics are generally witnessing a larger extent of bot manipulation.

4 Analysis of Twitter Bots

Section 3 demonstrates that BotPercent achieves state-of-the-art performance on community-level bot detection and produces well-calibrated bot percentage estimation for diverse Twitter communities. We now investigate diverse real-world Twitter communities and estimate their bot populations by leveraging BotPercent.

4.1 Bot Population among User Interactions

Comment sections of famous users' tweets are battlegrounds of public opinion (Weber, 2014). As a result, we investigate the bot percentage in these comment sections and understand the extent to which celebrity-centric and news-sharing groups are compromised by Twitter bots.

4.1.1 Celebrities

We examine 28 celebrities from 6 interest domains: sports, entertainment, tech, politics, crypto, and environmentalism. We collect all accounts that commented on these users' tweets from December 23rd to 31st, 2022. Results show that the bot percentage in the comment sections of cryptocurrency celebrities is significantly higher than in other domains, and the bot percentage in tech is also generally above average (see Figure 5). This suggests a non-uniform spatial distribution of bots on social networks. Although previous works mainly focused on Twitter bots in the political domain (Woolley, 2016; Forelle et al., 2015), our findings reveal that Twitter bots are heavily active in various domains, particularly cryptocurrency and technology. This highlights the importance of studying bot impacts beyond politics, with implications for financial fraud, market manipulation, and more.

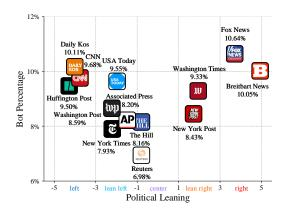


Figure 6: Bot percentage within the comment sections of news media with respect to their political leaning. Bot interference is higher in more partisan news media.

4.1.2 News Media

With the advent of online social networks, traditional news media have also used social media to report on current events and provide political commentary. Although previous research has shed light on bot involvement in news media (Shao et al., 2017), it remains unclear to which extent the Twitter accounts of news outlets are targeted by bots for amplification or rebuttal, which could in turn cloud the judgment of social media users. To this end, we select the official Twitter accounts of news media with different political leanings as evaluated by AllSides.⁴ As shown in Figure 6, there is a strong correlation between the political stance of news media and the percentage of bot accounts in their Twitter account's comment section. Specifically, centrist news media generally have the lowest proportion of bot accounts in their comment section. As the political stance becomes more polarized,

⁴https://www.allsides.com

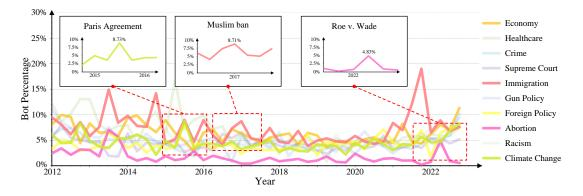


Figure 7: Temporal bot percentage trend in 11 important political issues of the past decade. Bot activity is highly correlated with major socio-political events such as Trump's Muslim ban and Roe v. Wade' overturning leaks.

the proportion of bot accounts increases, and bot percentage within the comment sections of rightleaning media is slightly higher than that of leftleaning counterparts. Based on the above analysis, we infer that news media with a centrist stance are less susceptible to interference from bot accounts in their comment section, while media with more partisan political stances are more susceptible to manipulation from bot accounts. This suggests that social media users should practice more caution when reading and interacting with hyperpartisan online news media.

4.2 Bot Population Changes through Time

Twitter and social media in general have become an important medium for political discourse. Worryingly, Twitter bots are often operated by malicious actors to interfere with political discussions (Caldarelli et al., 2020). To better understand the patterns of political interference from Twitter bots, we investigate 11 political topics and use political keywords presented in Flores-Saviaga et al. (2022) to search for tweets posted during different time periods and analyze the corresponding Twitter users. For each political topic, we collect tweets from 1000 users per quarter in the past decade from January 2012 to December 2022. As shown in Figure 7, the proportion of bot accounts changes in line with major socio-political events. For example, the spikes in bot participation regarding immigration in spring 2017 coincides with Trump's Muslim ban (Pierce and Meissner, 2017). Bots discussing climate change peaked in the summer of 2015, which could be attributed to the negotiations and signing of the Paris Agreement, and the sudden spike regarding abortion in early 2022 could be attributed to the Supreme Court leaks concerning

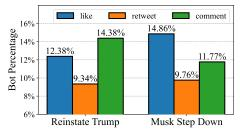


Figure 8: Bot percentage among users that interacted with the two social media moderation votes held by Elon Musk. These votes witnessed substantial interference from Twitter bots, casting doubt on Elon Musk's "Vox Populi, Vox Dei" principle.

Roe v. Wade. In addition to temporal trends, Figure 7 demonstrates that bot participation in immigration and healthcare discussions is generally higher than other topics (6.89% and 6.66%, on average). Together, these results show that Twitter bot behavior exhibits variable temporal patterns and spikes in response to major socio-political events, suggesting that content moderators and day-to-day users should practice extra caution when moderating and engaging in discussions of emerging events.

4.3 Bot Presence in Content Moderation Votes

Since Elon Musk's takeover of Twitter in 2022, he has held numerous votes on his personal account, with two of them having consequential content moderation outcomes: one vote to decide whether to reinstate Donald Trump⁵ on Twitter and another vote to decide whether Musk should step down as Twitter CEO.⁶ While the policy of direct democracy for content moderation seems straightforward,

⁵https://twitter.com/elonmusk/status/ 1593767953706921985

⁶https://twitter.com/elonmusk/status/ 1604617643973124097

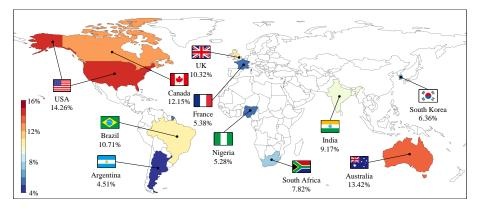


Figure 9: Bot populations within the political landscapes of different countries. The United States has the highest percentage of bots in the political community, while bot populations in English-speaking countries are generally above average.

it has numerous concerns, one of them being the interference from malicious actors through Twitter bots. We investigate the bot percentage in users that retweeted, commented, or liked the two votes (the specific voting data is not publicly available). Figure 8 shows that $\sim 8\%$ to 14% of users that interacted with the two content moderation votes are bots. Given the close results of both votes (51.8% v. 48.2%, 57.5 % v. 42.5%), this suggests that bots could have changed the outcome, putting into question the validity of the "Vox Populi, Vox Dei" principle of social media moderation.

5 Bot Population in Different Countries' Politics

Existing research on the Twitter bot population mostly focuses on bots in U.S. politics (Bessi and Ferrara, 2016; Yang et al., 2020) while neglecting the political landscape of other countries that could have similar problems. We complement the scarce literature by investigating the bot population in different countries' political communities. Specifically, we use the president or prime minister's Twitter account as a starting point and sample their followers to serve as a proxy for the politically engaged communities in different countries. Figure 9⁷ illustrates that the percentage of bots in U.S. politics is the highest, while other English-speaking countries also witness higher levels of bot interference. In addition, the percentages of bots in the political communities of Argentina, France, and Nigeria are the lowest, indicating a more genuine and authentic political discourse. These results again reaffirm that Twitter bots have spatial pat-

Method	Indiv	Community	
Method	Accuracy	F1-score	Bot %
BotPercent	0.731	0.726	+3.9%
- W/O FEAT-BASED MODELS	0.649	0.698	+15.2%
- W/O TEXT-BASED MODELS	0.627	0.701	+9.3%
- W/O GRAPH-BASED MODELS	0.659	0.639	-33.8%
- W/O CALIBRATION	0.653	0.693	+23.8%
- MEAN POOLING AS COMB.	<u>0.708</u>	<u>0.711</u>	<u>+7.05%</u>

Table 1: Ablation study of BotPercent. **Bold** indicates the best performance, <u>underline</u> indicates the second best. In community-level bot detection, we compare the model estimation to the ground truth bot percentage within 10 communities in the TwiBot-22 dataset. The ground truth is represented as 0%, with negative percentages indicating an underestimation of the bot population, and positive percentages indicating an overestimation.

terns across the whole Twitter network, while the impact of malicious Twitter bots in countries other than the U.S. warrants further research.

6 Ablation Study

As BotPercent outperforms various baselines in community-level bot detection tasks, we investigate the impact of each module in BotPercent to verify their effectiveness. More specifically, we perform ablation studies on feature-, text-, and graph-based modules and test the effectiveness of calibration and weighted sum combination, as is shown in Table 1. First, it is illustrated that full BotPercent outperforms 6 ablated models, proving our design choice's effectiveness. Second, we observe a significant bot percentage bias without the graph-based module version model, indicating its indispensable role in BotPercent's strong community-level bot detection performance. Finally, the communitylevel bot detection performance dropped dramatically without confidence calibration, indicating

⁷Country border source: https://www. naturalearthdata.com/

that confidence calibration plays an essential role in accurate bot percentage estimation.

7 Related Work

Existing Twitter bot detection models mainly fall into feature-based, text-based, and graph-based.

Feature-based bot detection methods extract features from user timelines and metadata while using traditional classification algorithms to identify bots. Features can be extracted from various sources such as metadata (Yang et al., 2020; Lee et al., 2011), user description (Hayawi et al., 2022), tweets (Miller et al., 2014), temporal tweeting patterns (Mazza et al., 2019), and the following relationship (Feng et al., 2021c, 2022a). Later research focused on improving the scalability of featurebased approaches (Yang et al., 2020), automatically discovering new bots (Chavoshi et al., 2016), and finding the optimal balance between precision and recall (Morstatter et al., 2016). However, as bot operators become more aware of the features used by feature-based methods, they try to alter them to evade detection (Cui et al., 2020), which makes it difficult for feature-based methods to effectively identify advanced bots.

Text-based methods propose to leverage techniques in natural language processing to analyze tweets and user descriptions. These methods employ word embeddings (Wei and Nguyen, 2019), recurrent neural networks (Kudugunta and Ferrara, 2018), the attention mechanism (Feng et al., 2022a), and pretrained language models (Dukić et al., 2020) to analyze Twitter text. Later research efforts combine tweet representations with user features (Cai et al., 2017), learn unsupervised user representations (Feng et al., 2021a), and address the issue of multilingual tweets (Knauth, 2019). However, advanced bots counter text-based approaches by diluting malicious tweets with content stolen from genuine users (Cui et al., 2020), while Feng et al. (2021a) found that relying solely on tweet content may not be robust or accurate enough to win the bot detection arms race.

Graph-based methods for Twitter bot detection interpret Twitter as a network and leverage concepts from network science and geometric deep learning. These approaches adopt node centrality (Dehghan et al., 2022), representation learning (Pham et al., 2022), graph neural networks (GNNs) (Ali Alhosseini et al., 2019; Alothali et al., 2022; Yang et al., 2022b), and heterogeneous GNNs (Feng et al., 2021c; Lei et al., 2022; Peng et al., 2022). Researchers have also explored combining graph- and text-based methods (Guo et al., 2021) or proposing new GNN architectures to take into account heterogeneities in the Twitter network (Feng et al., 2022a). These graph-based approaches have been effective in addressing the challenges such as bot clusters and bot disguises (Feng et al., 2021c).

There are also preliminary attempts to ensemble methods from different categories in bot detection. For example, Ng and Carley (2022) trains featureand text-based experts for ensemble, and Liu et al. (2023) further ensembles three models each from feature-, text-, and graph-based categories to boost community-agnostic bot detection. However, to improve stability and generalizability, the ensemble size for both data and model needs to be increased.

Although these community-agnostic approaches have advanced the understanding of Twitter bots and their behavior, **community-level bot detection**, aiming to understand the extent to which bots compromised a given Twitter community, remains an underexplored yet important problem. With great implications for both platform moderators and everyday users, we propose a novel community-level system BotPercent with multidataset training and the largest model ensemble to estimate the Twitter bot populations from groups to crowds.

8 Conclusion

We propose BotPercent, a multi-dataset multimodel Twitter bot detection system for estimating the Twitter bot populations from groups to crowds. Experiments on the TwiBot-22 benchmark demonstrate that BotPercent achieves state-of-theart performance on community-level bot detection while being significantly more robust to perturbations in user features. Armed with BotPercent, we investigate the bot populations in Twitter communities, such as news commentators, politically engaged accounts, and more. Together these results demonstrate that the existence of Twitter bots is not homogeneous, rather having spatial-temporal patterns that have great implications for social media moderation, warning of socio-political events, real-time monitoring, and BotPercent's potential to guide future research in specific communities rather than general-purpose.

Limitations

We identify three key limitations. Firstly, due to the limitations of the Twitter API, our estimation of Twitter bot populations is sometimes limited in scale and information completeness. For instance, Twitter API limits the tweet lookup rate to 900 per 15 minutes, and we do not have access to user information that participated in Twitter votes. However, our work presents BotPercent and a series of bot analysis proposals that are compatible with better API access and improved data sources. Secondly, BotPercent employed knowledge distillation to make graph-based models scalable to real-world analysis, while this approach may result in minor performance drops due to the absence of graph structure information in the inference stage. Finally, BotPercent may introduce bias in the cold start circumstance, where users who have not engaged with the platform for a long enough time are more likely to be identified as bot accounts.

Ethics Statement

We envision BotPercent as a large-scale prescreening tool and not as an ultimate decision maker. Importantly, BotPercent and any other automatic bot detection systems are imperfect proxies for bot detection and thus need to be used with care, in collaboration with human moderators to monitor or suspend suspicious accounts. Apart from that, as a combination of datasets and models, BotPercent may inherit the biases of its constituents. For example, pretrained language models could encode undesirable social biases and stereotypes (Nadeem et al., 2021; Liang et al., 2021; Bender et al., 2021), while graph neural networks could also discriminate against certain demographic groups (Dong et al., 2022) in decision-making. We leave to future work on how to incorporate the bias detection and mitigation techniques developed in ML research in bot detection systems.

Acknowledgements

We thank the reviewers and area chair for their comments and feedback. This research is supported in part by the Office of the Director of National Intelligence (ODNI), Intelligence Advanced Research Projects Activity (IARPA), via the HIATUS Program contract #2022-22072200004. This material is funded by the DARPA Grant under Contract No. HR001120C0124. We also gratefully acknowledge support from NSF CAREER Grant No. IIS2142739, and the Alfred P. Sloan Foundation Fellowship. The views and conclusions contained herein are those of the authors and should not be interpreted as necessarily representing the official policies, either expressed or implied, of ODNI, IARPA, or the U.S. Government. The U.S. Government is authorized to reproduce and distribute reprints for governmental purposes notwithstanding any copyright annotation therein.

References

- Wasim Ahmed, Francesc López Seguí, Josep Vidal-Alaball, Matthew S Katz, et al. 2020. Covid-19 and the "film your hospital" conspiracy theory: social network analysis of twitter data. *Journal of medical Internet research*, 22(10):e22374.
- Luca Maria Aiello, Martina Deplano, Rossano Schifanella, and Giancarlo Ruffo. 2012. People are strange when you're a stranger: Impact and influence of bots on social networks. In *Proceedings of the international AAAI conference on web and social media*, volume 6, pages 10–17.
- Seyed Ali Alhosseini, Raad Bin Tareaf, Pejman Najafi, and Christoph Meinel. 2019. Detect me if you can: Spam bot detection using inductive representation learning. In *Companion Proceedings of The 2019 World Wide Web Conference*, pages 148–153.
- Eiman Alothali, Motamen Salih, Kadhim Hayawi, and Hany Alashwal. 2022. Bot-mgat: A transfer learning model based on a multi-view graph attention network to detect social bots. *Applied Sciences*, 12(16):8117.
- Emily M Bender, Timnit Gebru, Angelina McMillan-Major, and Shmargaret Shmitchell. 2021. On the dangers of stochastic parrots: Can language models be too big? In *Proceedings of the 2021 ACM Conference on Fairness, Accountability, and Transparency*, pages 610–623.
- Alessandro Bessi and Emilio Ferrara. 2016. Social bots distort the 2016 us presidential election online discussion. *First monday*, 21(11-7).
- Samantha Bradshaw, Bence Kollanyi, Clementine Desigaud, and Gillian Bolsover. 2017. Junk news and bots during the french presidential election: What are french voters sharing over twitter? Technical report, COMPROP Data Memo.
- Chiyu Cai, Linjing Li, and Daniel Zeng. 2017. Detecting social bots by jointly modeling deep behavior and content information. In *Proceedings of the 2017 ACM on Conference on Information and Knowledge Management*, pages 1995–1998.
- Guido Caldarelli, Rocco De Nicola, Fabio Del Vigna, Marinella Petrocchi, and Fabio Saracco. 2020. The

role of bot squads in the political propaganda on twitter. *Communications Physics*, 3(1):1–15.

- Nikan Chavoshi, Hossein Hamooni, and Abdullah Mueen. 2016. Debot: Twitter bot detection via warped correlation. In 2016 IEEE 16th International Conference on Data Mining (ICDM), pages 817–822. IEEE Computer Society.
- Stefano Cresci. 2020. A decade of social bot detection. *Communications of the ACM*, 63(10):72–83.
- Stefano Cresci, Roberto Di Pietro, Marinella Petrocchi, Angelo Spognardi, and Maurizio Tesconi. 2015. Fame for sale: Efficient detection of fake twitter followers. *Decision Support Systems*, 80:56–71.
- Stefano Cresci, Roberto Di Pietro, Marinella Petrocchi, Angelo Spognardi, and Maurizio Tesconi. 2017. The paradigm-shift of social spambots: Evidence, theories, and tools for the arms race. In *Proceedings of the 26th international conference on world wide web companion*, pages 963–972.
- Stefano Cresci, Fabrizio Lillo, Daniele Regoli, Serena Tardelli, and Maurizio Tesconi. 2018. \$ fake: Evidence of spam and bot activity in stock microblogs on twitter. In *Twelfth international AAAI conference on web and social media*.
- Stefano Cresci, Fabrizio Lillo, Daniele Regoli, Serena Tardelli, and Maurizio Tesconi. 2019. Cashtag piggybacking: Uncovering spam and bot activity in stock microblogs on twitter. *ACM Transactions on the Web* (*TWEB*), 13(2):1–27.
- Limeng Cui, Haeseung Seo, Maryam Tabar, Fenglong Ma, Suhang Wang, and Dongwon Lee. 2020. Deterrent: Knowledge guided graph attention network for detecting healthcare misinformation. In *Proceedings of the 26th ACM SIGKDD international conference on knowledge discovery & data mining*, pages 492– 502.
- Ashkan Dehghan, Kinga Siuta, Agata Skorupka, Akshat Dubey, Andrei Betlen, David Miller, Wei Xu, Bogumil Kaminski, and Pawel Pralat. 2022. Detecting bots in social-networks using node and structural embeddings.
- Yushun Dong, Ninghao Liu, Brian Jalaian, and Jundong Li. 2022. Edits: Modeling and mitigating data bias for graph neural networks. In *Proceedings of the ACM Web Conference 2022*, pages 1259–1269.
- David Dukić, Dominik Keča, and Dominik Stipić. 2020. Are you human? detecting bots on twitter using bert. In 2020 IEEE 7th International Conference on Data Science and Advanced Analytics (DSAA), pages 631– 636. IEEE.
- Juan Echeverria, Emiliano De Cristofaro, Nicolas Kourtellis, Ilias Leontiadis, Gianluca Stringhini, and Shi Zhou. 2018. Lobo: Evaluation of generalization deficiencies in twitter bot classifiers. In *Proceedings of the 34th annual computer security applications conference*, pages 137–146.

- Shangbin Feng, Zhaoxuan Tan, Rui Li, and Minnan Luo. 2022a. Heterogeneity-aware twitter bot detection with relational graph transformers. In *Proceedings* of the AAAI Conference on Artificial Intelligence, volume 36, pages 3977–3985.
- Shangbin Feng, Zhaoxuan Tan, Herun Wan, Ningnan Wang, Zilong Chen, Binchi Zhang, Qinghua Zheng, Wenqian Zhang, Zhenyu Lei, Shujie Yang, et al. 2022b. Twibot-22: Towards graph-based twitter bot detection. In *Thirty-sixth Conference on Neural Information Processing Systems Datasets and Benchmarks Track.*
- Shangbin Feng, Herun Wan, Ningnan Wang, Jundong Li, and Minnan Luo. 2021a. Satar: A self-supervised approach to twitter account representation learning and its application in bot detection. In *Proceedings of the 30th ACM International Conference on Information & Knowledge Management*, pages 3808–3817.
- Shangbin Feng, Herun Wan, Ningnan Wang, Jundong Li, and Minnan Luo. 2021b. Twibot-20: A comprehensive twitter bot detection benchmark. In *Proceedings of the 30th ACM International Conference on Information & Knowledge Management*, pages 4485–4494.
- Shangbin Feng, Herun Wan, Ningnan Wang, and Minnan Luo. 2021c. Botrgen: Twitter bot detection with relational graph convolutional networks. In *Proceedings of the 2021 IEEE/ACM International Conference on Advances in Social Networks Analysis and Mining*, pages 236–239.
- Emilio Ferrara. 2020. What types of covid-19 conspiracies are populated by twitter bots? *First Monday*.
- Emilio Ferrara, Onur Varol, Clayton Davis, Filippo Menczer, and Alessandro Flammini. 2016a. The rise of social bots. *Communications of the ACM*, 59(7):96–104.
- Emilio Ferrara, Wen-Qiang Wang, Onur Varol, Alessandro Flammini, and Aram Galstyan. 2016b. Predicting online extremism, content adopters, and interaction reciprocity. In *International conference on social informatics*, pages 22–39. Springer.
- Matthias Fey and Jan Eric Lenssen. 2019. Fast graph representation learning with pytorch geometric. *arXiv preprint arXiv:1903.02428*.
- Claudia Flores-Saviaga, Shangbin Feng, and Saiph Savage. 2022. Datavoidant: An ai system for addressing political data voids on social media. *Proceedings of the ACM on Human-Computer Interaction*, 6(CSCW2):1–29.
- Michelle Forelle, Phil Howard, Andrés Monroy-Hernández, and Saiph Savage. 2015. Political bots and the manipulation of public opinion in venezuela. *arXiv preprint arXiv:1507.07109*.

- Yoav Freund and Robert E Schapire. 1997. A decisiontheoretic generalization of on-line learning and an application to boosting. *Journal of computer and system sciences*, 55(1):119–139.
- Zafar Gilani, Reza Farahbakhsh, Gareth Tyson, Liang Wang, and Jon Crowcroft. 2017. Of bots and humans (on twitter). In *Proceedings of the 2017 IEEE/ACM International Conference on Advances in Social Networks Analysis and Mining 2017*, pages 349–354.
- Guofei Gu, Phillip A Porras, Vinod Yegneswaran, Martin W Fong, and Wenke Lee. 2007. Bothunter: Detecting malware infection through ids-driven dialog correlation. In *USENIX Security Symposium*, volume 7, pages 1–16.
- Hachem Guerid, Karel Mittig, and Ahmed Serhrouchni. 2013. Privacy-preserving domain-flux botnet detection in a large scale network. In 2013 Fifth International Conference on Communication Systems and Networks (COMSNETS), pages 1–9. IEEE.
- Chuan Guo, Geoff Pleiss, Yu Sun, and Kilian Q Weinberger. 2017. On calibration of modern neural networks. In *International conference on machine learning*, pages 1321–1330. PMLR.
- Qinglang Guo, Haiyong Xie, Yangyang Li, Wen Ma, and Chao Zhang. 2021. Social bots detection via fusing bert and graph convolutional networks. *Symmetry*, 14(1):30.
- Charles R Harris, K Jarrod Millman, Stéfan J Van Der Walt, Ralf Gommers, Pauli Virtanen, David Cournapeau, Eric Wieser, Julian Taylor, Sebastian Berg, Nathaniel J Smith, et al. 2020. Array programming with numpy. *Nature*, 585(7825):357–362.
- Kadhim Hayawi, Sujith Mathew, Neethu Venugopal, Mohammad M Masud, and Pin-Han Ho. 2022. Deeprobot: a hybrid deep neural network model for social bot detection based on user profile data. *Social Network Analysis and Mining*, 12(1):1–19.
- Geoffrey Hinton, Oriol Vinyals, Jeff Dean, et al. 2015. Distilling the knowledge in a neural network. *arXiv* preprint arXiv:1503.02531, 2(7).
- Tin Kam Ho. 1995. Random decision forests. In *Proceedings of 3rd international conference on document analysis and recognition*, volume 1, pages 278–282. IEEE.
- Philip N Howard, Bence Kollanyi, and Samuel Woolley. 2016. Bots and automation over twitter during the us election. *Computational propaganda project: Working paper series*, 21(8).
- Ziniu Hu, Yuxiao Dong, Kuansan Wang, and Yizhou Sun. 2020. Heterogeneous graph transformer. In *Proceedings of The Web Conference 2020*, pages 2704– 2710.

- Zhen Huang, Zhilong Lv, Xiaoyun Han, Binyang Li, Menglong Lu, and Dongsheng Li. 2022. Social botaware graph neural network for early rumor detection. In Proceedings of the 29th International Conference on Computational Linguistics, pages 6680– 6690, Gyeongju, Republic of Korea. International Committee on Computational Linguistics.
- Clayton Hutto and Eric Gilbert. 2014. Vader: A parsimonious rule-based model for sentiment analysis of social media text. In *Proceedings of the international AAAI conference on web and social media*, volume 8, pages 216–225.
- Jürgen Knauth. 2019. Language-agnostic twitter-bot detection. In Proceedings of the International Conference on Recent Advances in Natural Language Processing (RANLP 2019), pages 550–558.
- Sneha Kudugunta and Emilio Ferrara. 2018. Deep neural networks for bot detection. *Information Sciences*, 467:312–322.
- Kyumin Lee, Brian Eoff, and James Caverlee. 2011. Seven months with the devils: A long-term study of content polluters on twitter. In *Proceedings of the international AAAI conference on web and social media*, volume 5, pages 185–192.
- Zhenyu Lei, Herun Wan, Wenqian Zhang, Shangbin Feng, Zilong Chen, Qinghua Zheng, and Minnan Luo. 2022. Bic: Twitter bot detection with text-graph interaction and semantic consistency. *arXiv preprint arXiv:2208.08320*.
- Vladimir I Levenshtein et al. 1966. Binary codes capable of correcting deletions, insertions, and reversals. In *Soviet physics doklady*, volume 10, pages 707–710. Soviet Union.
- Paul Pu Liang, Chiyu Wu, Louis-Philippe Morency, and Ruslan Salakhutdinov. 2021. Towards understanding and mitigating social biases in language models. In *ICML*, pages 6565–6576. PMLR.
- Yinhan Liu, Myle Ott, Naman Goyal, Jingfei Du, Mandar Joshi, Danqi Chen, Omer Levy, Mike Lewis, Luke Zettlemoyer, and Veselin Stoyanov. 2019a. Roberta: A robustly optimized bert pretraining approach. arXiv preprint arXiv:1907.11692.
- Yinhan Liu, Myle Ott, Naman Goyal, Jingfei Du, Mandar Joshi, Danqi Chen, Omer Levy, Mike Lewis, Luke Zettlemoyer, and Veselin Stoyanov. 2019b. Roberta: A robustly optimized BERT pretraining approach. *CoRR*, abs/1907.11692.
- Yuhan Liu, Zhaoxuan Tan, Heng Wang, Shangbin Feng, Qinghua Zheng, and Minnan Luo. 2023. Botmoe: Twitter bot detection with community-aware mixtures of modal-specific experts.
- Yi-Ju Lu and Cheng-Te Li. 2020. Gcan: Graph-aware co-attention networks for explainable fake news detection on social media. In *Proceedings of the 58th Annual Meeting of the Association for Computational Linguistics*, pages 505–514.

- Qingsong Lv, Ming Ding, Qiang Liu, Yuxiang Chen, Wenzheng Feng, Siming He, Chang Zhou, Jianguo Jiang, Yuxiao Dong, and Jie Tang. 2021. Are we really making much progress? revisiting, benchmarking and refining heterogeneous graph neural networks. In *Proceedings of the 27th ACM SIGKDD Conference on Knowledge Discovery & Data Mining*, pages 1150–1160.
- William Marcellino, Madeline Magnuson, Anne Stickells, Benjamin Boudreaux, Todd C Helmus, Edward Geist, and Zev Winkelman. 2020. Counterradicalization bot research using social bots to fight violent extremism. Technical report, RAND CORP SANTA MONICA CA.
- Michele Mazza, Stefano Cresci, Marco Avvenuti, Walter Quattrociocchi, and Maurizio Tesconi. 2019. Rtbust: Exploiting temporal patterns for botnet detection on twitter. In *Proceedings of the 10th ACM conference on web science*, pages 183–192.
- Tomás Mikolov, Kai Chen, Greg Corrado, and Jeffrey Dean. 2013. Efficient estimation of word representations in vector space. In 1st International Conference on Learning Representations, ICLR 2013, Scottsdale, Arizona, USA, May 2-4, 2013, Workshop Track Proceedings.
- Zachary Miller, Brian Dickinson, William Deitrick, Wei Hu, and Alex Hai Wang. 2014. Twitter spammer detection using data stream clustering. *Information Sciences*, 260:64–73.
- Fred Morstatter, Liang Wu, Tahora H Nazer, Kathleen M Carley, and Huan Liu. 2016. A new approach to bot detection: striking the balance between precision and recall. In 2016 IEEE/ACM International Conference on Advances in Social Networks Analysis and Mining (ASONAM), pages 533–540. IEEE.
- Moin Nadeem, Anna Bethke, and Siva Reddy. 2021. Stereoset: Measuring stereotypical bias in pretrained language models. In Proceedings of the 59th Annual Meeting of the Association for Computational Linguistics and the 11th International Joint Conference on Natural Language Processing (Volume 1: Long Papers), pages 5356–5371.
- Lynnette Hui Xian Ng and Kathleen M Carley. 2022. Botbuster: Multi-platform bot detection using a mixture of experts. *arXiv preprint arXiv:2207.13658*.
- Adam Paszke, Sam Gross, Francisco Massa, Adam Lerer, James Bradbury, Gregory Chanan, Trevor Killeen, Zeming Lin, Natalia Gimelshein, Luca Antiga, et al. 2019. Pytorch: An imperative style, high-performance deep learning library. *Advances in neural information processing systems*, 32.
- Fabian Pedregosa, Gaël Varoquaux, Alexandre Gramfort, Vincent Michel, Bertrand Thirion, Olivier Grisel, Mathieu Blondel, Peter Prettenhofer, Ron Weiss, Vincent Dubourg, et al. 2011. Scikit-learn: Machine learning in python. *the Journal of machine Learning research*, 12:2825–2830.

- Huailiang Peng, Yujun Zhang, Hao Sun, Xu Bai, Yangyang Li, and Shuhai Wang. 2022. Domainaware federated social bot detection with multirelational graph neural networks. In *IJCNN*, pages 1–8. IEEE.
- Phu Pham, Loan TT Nguyen, Bay Vo, and Unil Yun. 2022. Bot2vec: a general approach of intracommunity oriented representation learning for bot detection in different types of social networks. *Information Systems*, 103:101771.
- Sarah Pierce and Doris Meissner. 2017. Trump executive order on refugees and travel ban: A brief review. *Migration Policy Institute*.
- John Platt et al. 1999. Probabilistic outputs for support vector machines and comparisons to regularized likelihood methods. *Advances in large margin classifiers*, 10(3):61–74.
- Colin Raffel, Noam Shazeer, Adam Roberts, Katherine Lee, Sharan Narang, Michael Matena, Yanqi Zhou, Wei Li, Peter J Liu, et al. 2020. Exploring the limits of transfer learning with a unified text-to-text transformer. *J. Mach. Learn. Res.*, 21(140):1–67.
- Joshua Roesslein. 2009. tweepy documentation. Online] http://tweepy. readthedocs. io/en/v3, 5.
- Sippo Rossi, Matti Rossi, Bikesh Upreti, and Yong Liu. 2020. Detecting political bots on twitter during the 2019 finnish parliamentary election. In *Proceedings* of the 53rd Hawaii international conference on system sciences.
- Mohsen Sayyadiharikandeh, Onur Varol, Kai-Cheng Yang, Alessandro Flammini, and Filippo Menczer. 2020. Detection of novel social bots by ensembles of specialized classifiers. In *Proceedings of the* 29th ACM international conference on information & knowledge management, pages 2725–2732.
- Chengcheng Shao, Giovanni Luca Ciampaglia, Onur Varol, Alessandro Flammini, and Filippo Menczer. 2017. The spread of fake news by social bots. *arXiv preprint arXiv:1707.07592*, 96:104.
- Massimo Stella, Emilio Ferrara, and Manlio De Domenico. 2018. Bots increase exposure to negative and inflammatory content in online social systems. *Proceedings of the National Academy of Sciences*, 115(49):12435–12440.
- Joshua Uyheng and Kathleen M Carley. 2020. Bot impacts on public sentiment and community structures: Comparative analysis of three elections in the asia-pacific. In *International conference on social computing, behavioral-cultural modeling and prediction and behavior representation in modeling and simulation*, pages 12–22. Springer.
- Onur Varol. 2022. Should we agree to disagree about twitter's bot problem? *arXiv preprint arXiv:2209.10006*.

- Onur Varol, Emilio Ferrara, Clayton Davis, Filippo Menczer, and Alessandro Flammini. 2017. Online human-bot interactions: Detection, estimation, and characterization. In *ICWSM*, volume 11, pages 280–289.
- Youze Wang, Shengsheng Qian, Jun Hu, Quan Fang, and Changsheng Xu. 2020. Fake news detection via knowledge-driven multimodal graph convolutional networks. In *Proceedings of the 2020 International Conference on Multimedia Retrieval*, pages 540–547.
- Patrick Weber. 2014. Discussions in the comments section: Factors influencing participation and interactivity in online newspapers' reader comments. *New media & society*, 16(6):941–957.
- Feng Wei and Uyen Trang Nguyen. 2019. Twitter bot detection using bidirectional long short-term memory neural networks and word embeddings. In 2019 First IEEE International Conference on Trust, Privacy and Security in Intelligent Systems and Applications (TPS-ISA), pages 101–109. IEEE.
- Thomas Wolf, Lysandre Debut, Victor Sanh, Julien Chaumond, Clement Delangue, Anthony Moi, Pierric Cistac, Tim Rault, Rémi Louf, Morgan Funtowicz, et al. 2020. Transformers: State-of-the-art natural language processing. In *Proceedings of the 2020 conference on empirical methods in natural language processing: system demonstrations*, pages 38–45.
- Samuel C Woolley. 2016. Automating power: Social bot interference in global politics. *First Monday*.
- Kai-Cheng Yang, Emilio Ferrara, and Filippo Menczer. 2022a. Botometer 101: Social bot practicum for computational social scientists. arXiv preprint arXiv:2201.01608.
- Kai-Cheng Yang, Onur Varol, Clayton A Davis, Emilio Ferrara, Alessandro Flammini, and Filippo Menczer. 2019. Arming the public with artificial intelligence to counter social bots. *Human Behavior and Emerging Technologies*, 1(1):48–61.
- Kai-Cheng Yang, Onur Varol, Pik-Mai Hui, and Filippo Menczer. 2020. Scalable and generalizable social bot detection through data selection. In *Proceedings of the AAAI conference on artificial intelligence*, volume 34, pages 1096–1103.
- Yingguang Yang, Renyu Yang, Yangyang Li, Kai Cui, Zhiqin Yang, Yue Wang, Jie Xu, and Haiyong Xie. 2022b. Rosgas: Adaptive social bot detection with reinforced self-supervised gnn architecture search. *ACM Transactions on the Web*.
- Shichang Zhang, Yozen Liu, Yizhou Sun, and Neil Shah. 2021. Graph-less neural networks: Teaching old mlps new tricks via distillation. In *ICLR*.

A Discussion

In this work, we propose the novel setting of community-level bot detection, design the BotPercent pipeline, and investigate the bot population from groups to crowds. Our experiment and results demonstrate that the distribution of Twitter bots is not homogeneous, but rather possesses spatial-temporal patterns. The *spatial* and *temporal* nature of the bot populations has great implications for social media moderation, day-to-day users, and future research.

Since the Twitter bot population has *spatial* patterns, it could be beneficial to invest more resources into high-stakes communities with higher bot presence. For example, in this work, we demonstrated that the bot percentage in political and cryptocurrency communities is much higher than in entertainment. This finding suggests that in addition to building general-purpose bot detection systems, the fine-grained study of these "highly polluted" communities (Uyheng and Carley, 2020) is also of integral importance.

Since the Twitter bot population has *tempo-ral* patterns, it could be beneficial to take socio-political events into account when investing content moderation resources. For example, in this work, we showed that bot presence in the online discussion regarding immigration and healthcare often spikes around major U.S. elections. This finding suggests that informing social media users of potential interference and curbing the malicious impact of Twitter bots is especially important during elections (Bessi and Ferrara, 2016), referendums (Stella et al., 2018), and other major socio-political events (Woolley, 2016).

B Problem Definition

Let $u = (u_f, u_c)$ be a social media account, where u_f represents all its accessible features (metadata, textual, graph-based) and $u_c \in \{\text{human, bot}\}$ represents whether the account is managed by a human or a bot. Let \mathcal{U} be a group of users, and let $p_{\mathcal{U}} = |\{u : u \in \mathcal{U}, u_c = \text{bot}\}| / |\mathcal{U}|$ the true proportion of bots in the population \mathcal{U} . Community-level bot detection targets to learn a precise estimator $\widehat{p_{\mathcal{U}}}$ of $p_{\mathcal{U}}$, *i.e.* aiming to minimize $|p_{\mathcal{U}} - \widehat{p_{\mathcal{U}}}|$.

C Feature Perturbation Study

While existing Twitter bot detection approaches heavily rely on the verified (*i.e.* blue check mark) as

Model	Individual (F1-score)			Community (bot %)		
	All True	All False	Random	All True	All False	Random
Yang et al.	0.518	0.640	0.583	17.80%	23.96%	20.89%
LOBO	0.272	0.476	0.380	8.01%	16.20%	12.08%
BotRGCN	0.003	0.640	0.466	0.01%	84.07%	42.03%
RGT	0.002	0.639	0.464	0.04%	83.23%	41.58%
BotBuster	0.000	0.558	0.341	0.00%	23.21%	11.52%
BotPercent	0.656	0.672	0.665	47.67%	59.94%	55.21%

Table 2: Feature perturbation study where we alter user verification to all True, all False, or randomly assigned. We report F1-score for individual analysis and the bot percentage for community-level detection, where the ground truth is 50% and the closer the better.

Hyperparameter	Graph-Based	Text-Based	GNN Distillation
LEARNING RATE	1×10^{-3}	$1 imes 10^{-4}$	$5 imes 10^{-4}$
BATCH SIZE	128	64	2048
EPOCHS	50	50	50
L2 REGULARIZATION	1×10^{-5}	1×10^{-5}	1×10^{-5}
HIDDEN DIM	128	128	1024
DROPOUT	0.5	0.5	0.3
LAYER COUNT L	2	-	2
λ	0.7	-	-

Table 3: Hyperparameter settings of BotPercent.

an important indicator (Yang et al., 2020), recently there were significant changes to Twitter's verification policy: existing verified users might lose their verified status, while previously unverified users could get a blue checkmark by subscribing to Twitter Blue. This has great implications for Twitter bot detection since verification was a widely adopted and essential feature across multiple types of bot detectors. As a result, a desirable bot detection system should be robust to such feature perturbations, especially for the verified binary feature. To this end, we evaluate BotPercent and baselines on three new settings: a) all users become verified users, b) all users become unverified users, and c) the user verification status is randomly assigned. This is to imitate a scenario where user verification is no longer reliable and how bot detectors would fare in this case. We present the results in Table 2, which demonstrates that disabling the verification feature would seriously cripple the performance of existing bot detection systems. On the contrary, BotPercent maintains steady performance both in individual (determing the bot-or-not of individual users) and community-level approaches, thanks to its multi-modal and multi-model pipeline reducing the over-reliance on the verified feature.

D Bot Percentage among Active Users

We also provide an answer to an important and widely debated question: the overall percentage of bots among *active* Twitter users. We define ac-

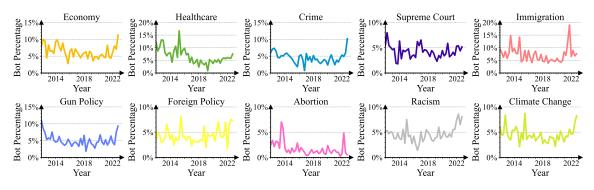


Figure 10: The temporal trends of the bot percentage on the 11 political issues over the past decade.

Model	Accuracy	F1-score
Yang et al. (Yang et al., 2020)	0.623	0.395
BotHunter (Gu et al., 2007)	0.614	0.370
LOBO (Echeverria et al., 2018)	0.552	0.198
RoBERTa (Liu et al., 2019a)	0.633	0.432
BotRGCN (Feng et al., 2021c)	0.488	0.485
RGT (Feng et al., 2022a)	0.509	0.509
Botometer (Yang et al., 2022a)	0.755	0.585
BotBuster (Ng and Carley, 2022)	0.627	0.439
BotPercent (Ours)	0.731	0.726

Table 4: Individual bot detection performance. BotPercent achieves a significantly higher F1-score thanks to its balanced and well-calibrated predictions.

tive users as those who generated content on the platform (posts, comments, retweets) and exclude passive users (those that solely browsed or liked posts). This may be seen as a proxy to understand how much of the genuine users' content consumption comes from bot accounts.

E Individual Bot Detection

In addition to achieving state-of-the-art performance on community-level bot detection, we also evaluate BotPercent at the individual level. We leverage the expert annotated dataset in the TwiBot-22 benchmark. BotPercent outperforms all baselines by at least 14.1 F1-score (see Table 4). While Botometer achieves slightly higher accuracy, further examination shows that it greatly underestimates the bot population (also shown in Figure 4) by skewing its predictions heavily towards genuine users, which is also evident in its lower F1-score results. In summary, BotPercent achieves more balanced predictions and yields an overall improved performance.

F Details of Bot Percentage Trend in Different Topics

To facilitate readability, we divide Figure 7 into 10 topics and individually present trends in Figure 10.

G Communities Details

We adopt the 10 community datasets proposed in the TwiBot-22 dataset (Feng et al., 2022b) to evaluate BotPercent in Section 3.1, which start from five closely connected sub-communities around @BarackObama, @elonmusk, @CNN, @NeurIP-SConf, and @ladygaga. Then, Feng et al. (2022b) used K-means to cluster the Word2Vec (Mikolov et al., 2013) representations of hashtags and identified users tweeting about similar hashtags into five additional sub-communities.

H Hyperparameter Details

The hyperparameters of BotPercent are presented in Table 3 to facilitate reproducibility.

I Dataset Details

The CRESCI-15 (Cresci et al., 2015) dataset mainly consists of accounts collected from a volunteer base and active Italian Twitter users. Users in the GILANI-17 (Gilani et al., 2017) dataset are collected with the Twitter streaming API and are grouped into four categories based on the number of followers. CRESCI-17 features three types of bots: traditional spambots, social spambots, and fake followers. The MIDTERM-18 (Yang et al., 2020) dataset is filtered based on political tweets and active users collected during the 2018 U.S. midterm elections. For the CRESCI-STOCK-18 (Cresci et al., 2018, 2019) dataset, bot users were identified by finding accounts with similar timelines among tweets containing the selected hashtags during five months in 2017. The

User Metadata	Derived Feature	Calculation
STATUS_COUNT	SCREEN NAME/USERNAME DIGITS	No. digits in screen name or username digits
FOLLOWER_COUNT	TWEET_FREQUENCY	status_count / user_age
FRIEND_COUNT	URL_COUNT	No. URL in user descriptions
FAVORITE_COUNT	BOT WORD IN DESCRIPTION/SCREEN NAME/USERNAME	No. "bot" in description/screen name/username string
LISTED_COUNT	USERNAME ENTROPY	$-\sum_{i=1}^{n} p_i \log_2 p_i$, where p_i is the normalized string count
DEFAULT_PROFILE	SCREEN NAME/USERNAME/DESCRIPTION_LENGTH	length of name string
PROFILE_USE_BACKGROUND_IMAGE	FOLLOWERS_GROWTH_RATE	followers_count / user_age
VERIFIED	FRIENDS_GROWTH_RATE	friends_count / user_age
USER_ID	SCREEN NAME/DESCRIPTION_HASHTAG_COUNT	No. hashtag in string
PROTECTED	FOLLOWER_FRIEND_RATIO	follower_count / friends_count
HAS_LOCATION	USERNAME_CAPITAL_LETTER_COUNT	No. capital letter in username
USER_AGE	SCREEN NAME/USERNAME UNICODE GROUP	group user's screen name and username to 105 Unicode groups
	DESCRIPTION_SENTIMENT_SCORE	sentiment scores generated by VADER (Hutto and Gilbert, 2014)
	USERNAME & SCREEN NAME DISTANCE	Levenshtein distance (Levenshtein et al., 1966) between two strings

Table 5: Features adopted in the feature-based module in BotPercent. User metadata features are directly extracted from Twitter API, and derived features are calculated based on user metadata.

category	sub-model	weight α	sum	
feature-based	Random Forest	0.544	1.127	
	Adaboost	0.583	1.12/	
text-based	RoBERTa	0.404	0.815	
	T5	0.411		
graph-based	HGT	0.247		
	SimpleHGN	0.205	0.852	
	BotRGCN	0.192	0.832	
	RGT	0.208		

Table 6: Learned weight α_{jk} for each sub-model (Section 2.3), where $j \in \{f, t, g\}$ denotes feature-, text-, and graph-based methods respectively.

CRESCI-RTBUST-19 (Mazza et al., 2019) dataset was crawled from Italian retweets between 17-30 June 2018. The BOTOMETER-FEEDBACK-19 (Yang et al., 2019) dataset was constructed by manually labeling accounts annotated by feedback from Botometer users. TWIBOT-20 (Feng et al., 2021b) consists of users from four interest domains collected from July to September 2022. TWIBOT-22 (Feng et al., 2022b) uses diversity-aware BFS to collect users by expanding with the follow relationships. To prevent test data leakage, we removed user labels for the 10 communities, as well as the expert-labeled users in the TwiBot-22 dataset. Moreover, we created a dictionary structure projecting from user ID to their account information to prevent test data leakage caused by user overlap. This ensures no overlap between the training data in the merged version and the data used for evaluation.

J Feature Details

To facilitate further research, we present the list of features used in the feature-based module of BotPercent in Table 5.

K Learned Weights for Each Model

To gain a better understanding of the importance of each module and its implications in BotPercent, we present the learned weights for each sub-model in Table 6. We found that feature-based methods received the highest weight, while text-based methods received the lowest weight. This indicates that feature-based methods have the greatest impact on the prediction results, while graph-based methods have a slightly greater impact than text-based methods.

L Computation Details

We used a server with 8 NVIDIA 2080 Ti GPUs, 178GB memory, and 24 CPU cores for BotPercent training. The inference stage is conducted on a PC with 4 CPU cores and 16GB memory. Training BotPercent with the best hyperparameters takes approximately 1 hour on the merged dataset.

M Scientific Artifacts

BotPercent is built with the help of many existing scientific artifacts, including PyTorch (Paszke et al., 2019), torch geometric (Fey and Lenssen, 2019), Tweepy (Roesslein, 2009), Numpy (Harris et al., 2020), sklearn (Pedregosa et al., 2011), and transformers (Wolf et al., 2020). We have made the BotPercent implementation publicly available.

N Active-User Collection Methodology

We use the StreamClient function in the Twitter API to sample 1% of real-time tweets and corresponding users from December 12th to 18th, 2022. The StreamClient Twitter API function only provides posts or retweets but does not include users who only liked or browsed Twitter content.

O Baseline Details

- Yang et al. (2020) leverages 8 types of user metadata and 12 derived features to identify bot accounts with random forest.
- **BotHunter** (Gu et al., 2007) leverages random forest to classify users based on account metadata, network attributes, content, and timing information.
- **LOBO** (Echeverria et al., 2018) extracts 26 user features and feeds them into random forest for classification.
- **RoBERTa** (Liu et al., 2019a; Feng et al., 2022b) leverages RoBERTa to encode user tweets and descriptions and feed them into an MLP to distinguish bots from humans.
- **BotRGCN** (Feng et al., 2021c) utilizes text information from user descriptions and tweets, and numerical and categorical user property information as user features. Then BotRGCN constructs a heterogeneous graph from the Twitter network based on user relationships and applies relational graph convolutional networks (RGCN) for bot classification.
- **RGT** (Feng et al., 2022a) uses graph transformers and semantic attention network to model the intrinsic influence heterogeneity and relation heterogeneity in Twittersphere. RGT uses the same input as BotRGCN and feeds user features into RGT layers for bot identification.
- **Botometer** (Yang et al., 2022a) is a public website to check the activity of a Twitter account and returns a score, where higher scores mean more bot-like activity. Botometer system leverages more than 1,000 features using available metadata and information extracted from interaction patterns and content.
- **BotBuster** (Ng and Carley, 2022) enhances cross-platform bot detection by processing user metadata and textual information with the mixture-of-experts architecture.