HierarchicalContrast: A Coarse-to-Fine Contrastive Learning Framework for Cross-Domain Zero-Shot Slot Filling

Junwen Zhang and Yin Zhang *

College of Computer Science and Technology Zhejiang University {junwenzhang, yinzh}@zju.edu.cn

Abstract

In task-oriented dialogue scenarios, crossdomain zero-shot slot filling plays a vital role in leveraging source domain knowledge to learn a model with high generalization ability in unknown target domain where annotated data is unavailable. However, the existing stateof-the-art zero-shot slot filling methods have limited generalization ability in target domain, they only show effective knowledge transfer on seen slots and perform poorly on unseen slots. To alleviate this issue, we present a novel Hierarchical Contrastive Learning Framework (HiCL) for zero-shot slot filling. Specifically, we propose a coarse- to fine-grained contrastive learning based on Gaussian-distributed embedding to learn the generalized deep semantic relations between utterance-tokens, by optimizing inter- and intra-token distribution distance. This encourages HiCL to generalize to slot types unseen at training phase. Furthermore, we present a new iterative label set semantics inference method to unbiasedly and separately evaluate the performance of unseen slot types which entangled with their counterparts (i.e., seen slot types) in the previous zeroshot slot filling evaluation methods. The extensive empirical experiments¹ on four datasets demonstrate that the proposed method achieves comparable or even better performance than the current state-of-the-art zero-shot slot filling approaches.

1 Introduction

Slot filling models are devoted to extracting the contiguous spans of tokens belonging to pre-defined slot types for given spoken utterances and gathering information required by user intent detection, and thereby are an imperative module of task-oriented dialogue (TOD) systems. For instance, as shown in

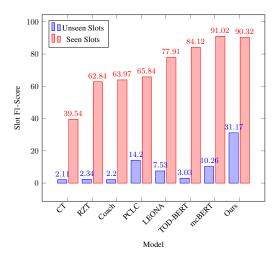


Figure 1: Cross-domain slot filling models' performance on unseen and seen slots in GetWeather target domain on SNIPS dataset.

Figure 2, given a user utterance "send a reminder for a tire check next week" belonging to reminder domain, the slot filling task is to identify **slot entities**: "a tire check" and "next week" that correspond to **slot types** (an alias of *slot type* is *slot*), *todo* and *date_time*, respectively.

Supervised slot filling methods (Kurata et al., 2016; Wang et al., 2018; Li et al., 2018; Goo et al., 2018; Qin et al., 2019) have achieved promising performance. Nevertheless, these methods are strongly dependent on substantial and high-quality annotation data for each slot type, which prevents them from transferring to new domains with little or no labeled training samples.

To solve this problem, more approaches have emerged to deal with this data scarcity issue by leveraging zero-shot slot filling (ZSSF). Typically, these approaches can be divided into two categories: one-stage and two-stage. In one-stage paradigm, Bapna et al. (2017); Shah et al. (2019); Lee and Jha (2019) firstly generate utterance representation in token level to interact with the representation of each slot description in semantic space,

^{*}Corresponding author

¹The official implementation of HiCL is available at https://github.com/ai-agi/HiCL.

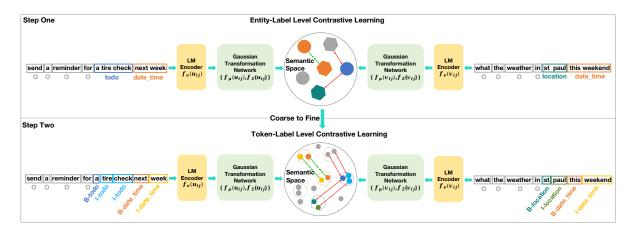


Figure 2: Hierarchical contrastive learning (CL), where coarse-grained and fine-grained slot labels are used as supervised signal for CL, respectively, i.e., step one is entity-label level CL and step two is token-label level CL. Entity-label is a pseudo-label in our Hierarchical CL. Different colors of rectangular bounding box denote different slot types.

and then predict each slot type for utterance token individually. The primary weakness for this paradigm is multiple prediction issue where a token will probably be predicted as multiple slot types (Liu et al., 2020; He et al., 2020). To overcome this issue, Liu et al. (2020); He et al. (2020); Wang et al. (2021) separate slot filling task into two-stage paradigm. They first identify whether the tokens in utterance belong to BIO (Ramshaw and Marcus, 1995) entity span or not by a binary classifier, subsequently predict their specific slot types by projecting the representations of both slot entity and slot description into the semantic space and interact on each other. Based on the previous works, Siddique et al. (2021) propose a two-stage variant, which introduces linguistic knowledge and pretrained context embedding, along with the entity span identify stage (Liu et al., 2020), to promote the effect on semantic similarity modeling between slot entity and slot description. Recently, Heo et al. (2022) develop another two-stage variant that applies momentum contrastive learning technique to train BERT (Devlin et al., 2019a) and to improve the robustness of ZSSF. However, as shown in Figure 1, we found that these methods perform poorly on unseen slots in the target domain.

Although two-stage approaches have flourished, one-pass prediction mechanism of these approaches (Liu et al., 2020; He et al., 2020; Wang et al., 2021) inherently limit their ability to infer unseen slots and seen slots separately. Thus they have to adopt the biased test set split method of unseen slots (see more details in Appendix F), being incapable of faithfully evaluating the real unseen slots

performance. Subsequently, their variants (Siddique et al., 2021; Heo et al., 2022; Luo and Liu, 2023) still struggle in the actual unseen slots performance evaluation due to following this biased test set split of unseen slots (Siddique et al., 2021; Heo et al., 2022), or the intrinsic architecture limit of one-pass inference (Luo and Liu, 2023). In another line (Du et al., 2021; Yu et al., 2021), ZSSF is formulated as a one-stage question answering task, but it is heavily reliant upon handcrafted question templates and ontologies customized by human experts, which is prohibitively expensive for this method to generalize to unseen domains. Besides, the problem with multiple slot types prediction that happened to them (Siddique et al., 2021; Heo et al., 2022; Du et al., 2021; Yu et al., 2021) seriously degrades their performance. In this paper, we introduce a new iterative label set semantics inference method to address these two problems.

Moreover, a downside for these two orthogonal methods is that they are not good at learning *domain-invariant* features (e.g., generalized tokenclass properties) by making full use of sourcedomain data while keeping target-domain of interest unseen. This may lead them to overfit to the limited slot types in source training domains. Actually the current models' performance on unseen slots in target domain is still far from upper bound.

To tackle the above limitation, intuitively, through contrastive learning (CL), we can redistribute the distance of token embeddings in semantic space to learn generalized token-class features across tokens, and better differentiate between token classes, and even between new classes (*slot*-

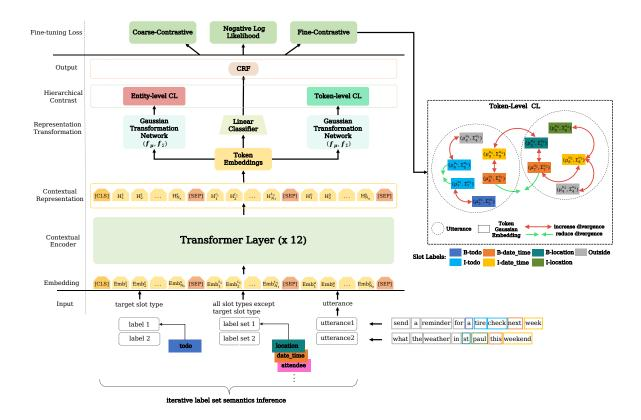


Figure 3: The main architecture of HiCL. For simplicity, we only draw detailed illustration for fine-grained token-level CL. Different colors of rectangular box in utterances and token-level CL (right side) denote different slot types.

agnostic features), which is beneficial for new token class generalization across domains (Das et al., 2022). However, it's hard to train token-level class since its supervised labels are closely distributed, which easily leads to misclassifications (Ji et al., 2022). While training entity-level class is relatively easy since its training labels are dispersedly distributed and it does not require label dependency that exists in token-level sequence labeling training (Ji et al., 2022).

We argue that entity-level class knowledge contributes to token-level class learning, and their combination is beneficial for ZSSF task. Entity-level class learning supplements token-class learning with entity type knowledge and boundary information between entity and non-entity, which lowers the difficulty of token class training.

Hence, we propose a new hierarchical CL framework called **HiCL**, a coarse-to-fine CL approach. As depicted in Figure 2, it first **coarsely** learns entity-class knowledge of entity type and boundary knowledge via entity-level CL. Then, it combines features of entity type and boundary, and **finely** learns token-class knowledge via token-level CL.

In recent years, some researchers have employed

Gaussian embedding to learn the representations of tokens (Vilnis and McCallum, 2015; Mukherjee and Hospedales, 2016; Jiang et al., 2019a; Yüksel et al., 2021) due to their superiority in capturing the uncertainty in representations. This motivates us to employ Gaussian embedding in our HiCL to represent utterance-tokens more robustly, where each token becomes a density rather than a single point in latent feature space. Different from existing slot filling contrastive learners (He et al., 2020; Wu et al., 2020; Wang et al., 2021; Heo et al., 2022) that optimize training objective of pairwise similarities between point embeddings, HiCL aims to optimize distributional divergence by leveraging effectively modeling Gaussian embeddings. While point embeddings only optimize pairwise distance, Gaussian embeddings also comprise additional constraint which preserves the class distribution through their variance estimates. This distinctive quality helps to explicitly model entityor token- class distributions, which not only encourages HiCL to learn generalized feature representations to categorize and differentiate between different entity (token) classes, but also fosters zerosample target domain adaptation.

Concretely, as shown in Figure 3, our token-level CL pulls inter- and intra-token distributional distance with similar labels closer in semantic space, while pushing apart dissimilar ones. Gaussian distributed embedding enables token-level CL to better capture semantics uncertainty and semantics coverage variation of token-class than point embedding. This facilitates HiCL to better model generalized *slot-agnostic* features in cross-domain ZSSF scenario.

Our major contributions are three-fold:

- We introduce a novel hierarchical CL (coarse-to-fine CL) approach based on Gaussian embedding to learn and extract slotagnostic features across utterance-tokens, effectively enhancing the model's generalization ability to identify new slot-entities.
- We find unseen slots and seen slots *overlap-ping* problem in the previous methods for unseen slots performance evaluation, and rectify this bias by splitting test set from slot type granularity instead of sample granularity, thus propose a new *iterative label set semantics inference* method to train and test unseen slots separately and unbiasedly. Moreover, this method is also designed to relieve the multiple slot types prediction issue.
- Experiments on two evaluation paradigms, four datasets and three backbones show that, compared with the current state-of-the-art (SOTA) models, our proposed HiCL framework achieves competitive unseen slots performance, and overall performance for crossdomain ZSSF task.

2 Problem Definition

Zero-shot Setting For ZSSF, a model is trained in source domains with a slot type set $\left\{\mathcal{A}_{(i)}^{s}\right\}$ and tested in new target domain with a slot type set $\left\{\mathcal{A}_{(i)}^{t}\right\} = \left\{\mathcal{A}_{(j)}^{ts}\right\} \cup \left\{\mathcal{A}_{(k)}^{tu}\right\}$ where i, j and k are index of different slot type sets, $\mathcal{A}_{(j)}^{ts}$ are the slot types that both exist in source domains and target domain (seen slots), and $\mathcal{A}_{(k)}^{tu}$ are the slot types that only exist in target domain (unseen slots). Since $\left\{\mathcal{A}_{(i)}^{s}\right\} \cap \left\{\mathcal{A}_{(k)}^{tu}\right\} = \emptyset$, it is a big challenge for the model to generalize to unseen slots in target domain.

Task Formulation Given an utterance $\mathcal{U} = \{x_1, ..., x_n\}$, the task of ZSSF aims to output a

label sequence $O = \{o_1, ..., o_n\}$, where n is the length of \mathcal{U} .

3 Methodology

The architecture of HiCL is illustrated in Figure 3. HiCL adopts an *iterative label set semantics inference* enhanced *hierarchical CL* approach and conditional random field (CRF) scheme. Firstly, HiCL successively employs entity-level CL and token-level CL, to optimize distributional divergence between different entity- (token-) class embeddings. Then, HiCL leverages generalized entity (token) representations refined in the previous CL steps, along with the slot-specific features learned in the CRF training with BIO label, to better model the alignment between utterance-tokens and slotentities.

3.1 Hierarchical Contrastive Learning

Encoder Given an utterance of n tokens $\mathcal{U} = \left\{x_i\right\}_{i=1}^n$, a target slot type with k tokens $\mathcal{S} = \left\{s_i\right\}_1^k$, and all slot types except the target slot type with q tokens $\mathcal{A} = \left\{a_i\right\}_1^q$, we adopt a pre-trained BERT (Devlin et al., 2019a) as the encoder and feed " $[CLS]\mathcal{S}[SEP]\mathcal{A}[SEP]\mathcal{U}[SEP]$ " as input to the encoder to obtain a d_i -dimensional hidden representation $h_i \in \mathbb{R}^{d_i}$ of each input instance:

$$\mathcal{H} = \mathrm{BERT}([\mathit{CLS}]\mathcal{S}[\mathit{SEP}]\mathcal{A}[\mathit{SEP}]\mathcal{U}[\mathit{SEP}])$$
 (1) where $\mathcal{H} = \left\{h_i\right\}_{i=1}^m$, $\mathcal{H} \in \mathbb{R}^{m \times d_l}$, $\mathcal{S} \cap \mathcal{A} = \emptyset$. We adopt two encoders for our HiCL, i.e., BiL-STM (Hochreiter and Schmidhuber, 1997) and BERT(Devlin et al., 2019a), to align with baselines

Gaussian Transformation Network We hypothesize that the semantic representations of encoded utterance-tokens follow Gaussian distributions. Similar to (Jiang et al., 2019a; Das et al., 2022), we adopt exponential linear unit (ELU) and non-linear activation functions f_{μ} and f_{Σ} to generate Gaussian mean and variance embedding, respectively:

$$\mu_i = f_u(\mathbf{h}_i)$$

$$\Sigma_i = \text{ELU}(f_{\Sigma}(\mathbf{h}_i)) + \mathbf{1}$$
 (2)

where $\mathbf{1} \in \mathbb{R}^d$ is an array with all value set to 1, ELU and 1 are designed to ensure that every element of variance embedding is non-negative. $\mu_i \in \mathbb{R}^d$, $\Sigma_i \in \mathbb{R}^{d \times d}$ denotes mean and diagonal

covariance matrix of Gaussian embeddings, respectively. f_{μ} and f_{Σ} are both implemented with ReLU and followed by one layer of linear transformation. **Positive and Negative Samples Construction** In the training batch, given the anchor token x_u , if token x_v shares the same slot label with token x_u , i.e., $y_v = y_u$, then x_v is the positive example of x_u . Otherwise, if $y_v \neq y_u$, x_v is the negative example of x_u .

Contrastive Loss Given a pair of positive samples x_u and x_v , their Gaussian embedding distributions follow $x_u \sim \mathcal{N}(\mu_u, \Sigma_u)$ and $x_v \sim \mathcal{N}(\mu_v, \Sigma_v)$, both with m dimensional. Following the formulas (Iwamoto and Yukawa, 2020; Qian et al., 2021), the Kullback-Leibler divergence from $\mathcal{N}(\mu_v, \Sigma_u)$ to $\mathcal{N}(\mu_v, \Sigma_v)$ is calculated as below:

$$\mathcal{D}_{\mathrm{KL}}[\mathcal{N}_{u}||\mathcal{N}_{v}] = \mathcal{D}_{\mathrm{KL}}\Big[\mathcal{N}(\boldsymbol{\mu}_{u}, \boldsymbol{\Sigma}_{u})||\mathcal{N}(\boldsymbol{\mu}_{v}, \boldsymbol{\Sigma}_{v})\Big]$$

$$= \int \mathcal{N}(\boldsymbol{\mu}_{u}, \boldsymbol{\Sigma}_{u})\mathcal{N}(\boldsymbol{\mu}_{v}, \boldsymbol{\Sigma}_{v})dx$$

$$= \frac{1}{2}\Big[(\boldsymbol{\mu}_{u} - \boldsymbol{\mu}_{v})^{T}\boldsymbol{\Sigma}_{v}^{-1}(\boldsymbol{\mu}_{u} - \boldsymbol{\mu}_{v})$$

$$+ \log\frac{|\boldsymbol{\Sigma}_{v}|}{|\boldsymbol{\Sigma}_{u}|} - m$$

$$+ \mathrm{T}_{\mathrm{r}}(\boldsymbol{\Sigma}_{v}^{-1}\boldsymbol{\Sigma}_{u})\Big]$$
(3)

where T_r is the trace operator. Since the asymmetry features of the Kullback-Leibler divergence, we follow the calculation method (Das et al., 2022), and calculate both directions and average them:

$$s(u, v) = \frac{1}{2} \left(\mathcal{D}_{KL}[\mathcal{N}_u || \mathcal{N}_v] + \mathcal{D}_{KL}[\mathcal{N}_v || \mathcal{N}_u] \right) \tag{4}$$

Suppose the training set in source domains is \mathcal{T}_a , at each training step, a randomly shuffled batch $\mathcal{T} \in \mathcal{T}_a$ has batch size of N_t , each sample $(x_j, y_j) \in \mathcal{T}$. For each anchor sample x_u , match all positive instances $\mathcal{T}_u \in \mathcal{T}$ for x_u and repeat it for all anchor samples:

$$\mathcal{T}_u = \{(x_v, y_v) \in \mathcal{T} \mid y_v = y_u, u \neq v\} \quad (5)$$

Formulating the Gaussian embedding loss in each batch, similar to Chen et al. (2020), we calculate the *NT-Xent* loss:

$$\mathcal{L}^{u} = -\sum_{j=1}^{n_{u}} \log \frac{\exp(-s(u,j)/\tau)}{\sum_{k=1}^{K} \mathbb{1}_{[k \neq u]} \exp(-s(u,k)/\tau)} / n_{u}$$
(6)

where $\mathbb{1}_{[k\neq u]} \in \{0,1\}$ is an indicator function evaluating to 1 iff $k\neq u$, τ is a scalar temperature parameter and n_u is the total number of positive instances in \mathcal{T}_u .

Coarse-grained Entity-level Contrast In coarse-grained CL, entity-level slot labels are used as CL supervised signals in training set \mathcal{T}_a . Coarse-grained CL optimizes distributional divergence between tokens Gaussian embeddings and models the entity class distribution. According to Eq.(3)-Eq.(6), we can obtain coarse-grained entity-level contrastive loss \mathcal{L}^i_{coarse} , and the in-batch coarse-grained CL loss is formulated:

$$\mathcal{L}_{coarse} = \frac{1}{N_t} \sum_{i=1}^{N_t} \mathcal{L}_{coarse}^i$$
 (7)

Fine-grained Token-level Contrast In fine-grained CL, token-level slot labels are used as CL supervised signals in training set \mathcal{T}_a . As illustrated in Figure 3, fine-grained CL optimizes KL-divergence between tokens Gaussian embeddings and models the token class distribution. Similarly, the in-batch fine-grained CL loss is formulated:

$$\mathcal{L}_{fine} = \frac{1}{N_t} \sum_{i=1}^{N_t} \mathcal{L}_{fine}^i \tag{8}$$

3.2 Training Objective

The training objective \mathcal{L} is the weighted sum of regularized loss functions.

Slot Filling Loss

$$\mathcal{L}_s := -\sum_{i=1}^n \sum_{j=1}^{n_l} \hat{y}_j^i \log\left(y_j^i\right) \tag{9}$$

where \hat{y}_{j}^{i} is the gold slot label of j-th token and n_{l} is the number of all slot labels.

Overall Loss

$$\mathcal{L} = \alpha \mathcal{L}_s + \beta \mathcal{L}_{coarse} + \gamma \mathcal{L}_{fine} + \lambda \|\Theta\| \quad (10)$$

where α , β and γ are tunable hyper-parameters for each loss component, λ denotes the coefficient of L_2 -regularization, Θ represents all trainable parameters of the model.

4 Experiments

4.1 Dataset

We evaluate our approach on four datasets, namely SNIPS (Coucke et al., 2018), ATIS (Hemphill et al., 1990), MIT_corpus (Nie et al., 2021) and SGD (Rastogi et al., 2020).

Tra	ining Setting				Zer	o-shot			
Method	l ↓ Domain ⇒	AP	BR	GW	PM	RB	SCW	FSE	AVG F1
	CT [†]	38.82	27.54	46.45	32.86	14.54	39.79	13.83	30.55
	RZT [†]	42.77	30.68	50.28	33.12	16.43	44.45	12.25	32.85
RNN based	Coach [†]	50.90	34.01	50.47	32.01	22.06	46.65	25.63	37.39
Tu ii i bubcu	CZSL-Adv [†]	53.89	34.06	52.24	34.59	31.53	50.61	30.05	40.99
	PCLC [†]	59.24	41.36	54.21	34.95	29.31	53.51	27.17	42.82
	HiCL+BiLSTM (ours)	53.16	39.97	55.78	35.13	27.16	54.07	26.51	41.68
ELMo based*	LEONA [‡]	50.23	46.58	62.91	40.49	22.67	45.86	28.15	42.41
ELMO basea	HiCL+ELMo (ours)	52.86	48.67	64.35	42.40	27.38	49.96	30.33	45.14
	TOD-BERT	47.26	44.91	64.30	29.36	25.02	62.85	44.11	45.40
	mcBERT ^{tj}	54.28	55.28	75.60	35.16	31.88	70.73	43.77	52.39
BERT based	RCSF	68.70	63.49	65.36	53.51	36.51	69.22	33.54	55.76
DERI bustu	HiCL+BERT (ours)	54.35	61.06	77.91	43.65	36.97	73.22	44.47	55.95
	w/o coarse CL (ours)	52.44	57.43	75.02	44.21	36.82	72.06	44.84	54.69
	w/o fine CL (ours)	55.10	53.68	77.44	44.94	34.14	70.63	40.54	53.78

Table 1: Slot F1 scores on SNIPS dataset for different target domains that are unseen in training. † denotes the results reported in (Wang et al., 2021). ‡ denotes that we run the publicly released code (Siddique et al., 2021) to obtain the experimental results and ‡ denotes that we reimplemented the model. AP, BR, GW, PM, RB, SCW and FSE denote AddToPlaylist, BookRestaurant, GetWeather, PlayMusic, RateBook, SearchCreativeWork and FindScreeningEvent, respectively. AVG denotes average.

	ning Setting				Zero-sl	not		
	\downarrow Domain \Rightarrow	AR	AF	AL	FT	GS	OS	AVG F1
ELMo based*	LEONA [‡]	51.36	96.56	93.11	84.95	50.93	84.70	76.93
ELMO basea	HiCL+ELMo (ours)	50.64	98.34	93.24	86.19	52.47	84.63	
	TOD-BERT	44.67	96.54	89.02	85.50	60.97	75.80	75.42
	mcBERT [‡]	63.55	98.56	92.82	88.10	74.42	81.35	83.13
BERT based		69.54						84.40
	w/o coarse CL (ours)	65.23	98.75	94.20	87.90	69.96	71.08	81.19
	w/o fine CL (ours)	62.83	98.40	93.51	87.91	81.04	84.00	84.62

Table 2: Slot F1 scores on ATIS dataset for different target domains that are unseen in training. AR, AF, AL, FT, GS and OS denote Abbreviation, Airfare, Airline, Flight, Ground Service, Others, respectively.

4.2 Unseen and Seen Slots Overlapping Problem in Test Set

The problem description, and the proposed rectified method for unseen and seen slots test set split are presented in Appendix F.

4.3 Evaluation Paradigm

Training on Multiple Source Domains and Testing on Single Target Domain A model is trained on all domains except a single target domain. For instance, the model is trained on all domains of SNIPS dataset except a target domain GetWeather which is used for zero-shot slot filling capability test. This multiple training domains towards single target domain paradigm is evaluated on datasets SNIPS (Coucke et al., 2018), ATIS (Hemphill et al., 1990) and SGD (Rastogi et al., 2020).

Training on Single Source Domain and Testing on Single Target Domain A model is trained on single source domain and test on a single target domain. This single training domain towards single target domain paradigm is evaluated on dataset of

Trai	ining Setting	Zero-shot					
Method	$\downarrow \downarrow$ Domain \Rightarrow	Movie	Restaurant	AVG F1			
	TOD-BERT	71.72	48.23	59.90			
	mcBERT [‡]	76.51	57.37	66.94			
BERT based	HiCL+BERT (ours) w/o coarse CL (ours)	77.75	58.35	68.05			
	w/o coarse CL (ours)	74.99	51.23	63.11			
	w/o fine CL (ours)	75.15	57.63	66.39			

Table 3: Slot F1 scores on MIT_corpus dataset for different target domains that are unseen in training.

Training Setting			Zero-shot						
$\mathbf{Method} \Downarrow \mathbf{Domain} \Rightarrow$			Homes	Rental Cars	AVG F1				
TOD-BERT	35.04	56.43	79.92	53.40	56.20				
mcBERT [‡]	27.12	51.38	80.14	59.43	54.52				
HiCL+BERT (ours)	27.63	50.20	81.73	59.24	54.70				
HiCL+TOD-BERT (ours)	28.07	58.29	84.51	55.53	56.60				
w/o coarse CL (ours)	24.94	53.62	83.45	53.17	53.80				
w/o fine CL (ours)	29.36	45.99	77.81	56.39	52.39				
	d	d	d ↓ Domain ⇒ Buses Events TOD-BERT 35.04 56.43 mcBERT* 27.12 51.38 HiCL+BERT (ours) 27.63 50.20 HiCL+TOD-BERT (ours) 28.07 58.29 w/o coarse CL (ours) 24.94 53.62	d ↓ Domain ⇒ Buses Events Homes TOD-BERT 35.04 56.43 79.92 mcBERT* 27.12 51.38 80.14 HiCL+BERT (ours) 27.63 50.20 81.73 HiCL+TOD-BERT (ours) 28.07 58.29 84.51 w/o coarse CL (ours) 24.94 53.62 83.45	d ↓ Domain ⇒ Buses Events Homes Rental Cars TOD-BERT 35.04 56.43 79.92 53.40 mcBERT* 27.12 51.38 80.14 59.43 HiCL+BERT (ours) 27.63 50.20 81.73 59.24 HiCL+TOD-BERT (ours) 28.07 58.29 84.51 55.53 w/o coarse CL (ours) 24.94 53.62 83.45 53.17				

Table 4: Slot F1 scores on SGD dataset for different target domains that are unseen in training. BS, ET, HE, RC denote Buses, Events, Homes, Rental Cars, respectively.

MIT_corpus (Nie et al., 2021).

4.4 Baselines

We compare the performance of our HiCL with the previous best models, the details of baseline models are provided in Appendix E.

4.5 Training Approach

Training Sample Construction The output of HiCL is a BIO prediction for each slot type. The training samples are of the pattern $(S_t, A_t, U_i, \mathcal{Y}_i')$, where S_t represents a target slot type, A_t represents all slot types except S_t , U_i represents an utterance, $\mathcal{Y}_{i}^{'}$ represents BIO label for \mathcal{S}_{t} , all slot types $\mathcal{A} = \mathcal{S}_t \cup \mathcal{A}_t$, for simple depiction, hierarchical CL labels are omitted here. For a sample from given dataset with the pattern $(\mathcal{U}_i, \mathcal{Y}_i)$ that contains entities for k slot types, k positive training samples for U_i can be generated by setting each of k slot types as S_t in turn and generating the corresponding A_t and \mathcal{Y}_i . Then m negative training samples for \mathcal{U}_i can be generated by choosing slot types that belongs to \mathcal{A} and does not appear in \mathcal{U}_i . For example, in Figure 3, the utterance "what the weather in st paul this weekend" has the original label "O O O O B-location I-location B-date_time I-data_time". The positive samples are formatted as ["location", ..., ..., "OOOOBIOO"] and ["date_time", ..., ..., "OOOOOBI"]. While the negative samples are formatted as ["todo", ..., ..., "O O O $O\ O\ O\ O\ O''$] and ["attendee", ..., ..., " $O\ O\ O\ O$

Iterative Label Set Semantics Inference Itera-

tively feeding the training samples constructed in § 4.5 into HiCL, the model would output BIO label for each target slot type. We named this training or predict paradigm *iterative label set semantics inference* (ILSSI). Algorithm 1 and 2 in Appendix elaborate on more details of ILSSI.

5 Experimental Results

5.1 Main Results

We examine the effectiveness of HiCL by comparing it with the competing baselines. The results of the average performance across different target domains on dataset of SNIPS, ATIS, MIT_corpus and SGD are reported in Table 1, 2, 3, 4, respectively, which show that the proposed method consistently outperforms the previous BERT-based and ELMobased SOTA methods, and performs comparably to the previous RNN-based SOTA methods. The detailed results of seen-slots and unseen-slots performance across different target domains on dataset of SNIPS, ATIS, MIT_corpus and SGD are reported in Table 6, 7, 8, 9, respectively. On seen-slots side, the proposed method performs comparably to prior SOTA methods, and on unseen-slots side, the proposed method consistently outperforms other SOTA methods.

5.2 Quantitative Analysis

Ablation Study To study the contribution of different component of hierarchical CL, we conduct ablation experiments and display the results in Table 1 to Table 9.

The results indicate that, on the whole, both coarse-grained entity-level CL and fine-grained token-level CL contribute substantially to the performance of the proposed HiCL on different dataset. Specifically, taking the performance of HiCL on SNIPS dataset for example, as shown in Table 1, the removal of token-level CL ("w/o fine CL") sharply degrades average performance of HiCL by 2.17%, while the removal of entity-level CL ("w/o coarse CL") significantly drops average performance of HiCL by 1.26%. Besides, as shown in Table 6, removing entity-level CL ("w/o \mathcal{L}_{coarse} "), the unseen slots effect is drastically reduced by 4.61%, and removing token-level CL ("w/o \mathcal{L}_{fine} "), the unseen slots effect of the proposed model is considerably decreased by 4.01%.

Coarse-grained CL vs. Fine-grained CL On the basis of ablation study results (§ 5.2), our analyses are that, coarse-grained CL complements fine-

grained CL with entity-level boundary information and entity type knowledge, while fine-grained CL complements coarse-grained CL with token-level boundary information (BIO) and token class type knowledge. Their combination is superior to either of them and helps HiCL to obtain better performance.

Unseen Slots vs. Seen Slots As shown in Table 6, 7, 8, 9, the proposed HiCL significantly improves the performance on unseen slots against the SOTA models, while maintaining comparable seen slots performance, which verifies the effectiveness of our HiCL framework in cross-domain ZSSF task. From the remarkable improvements on unseen slot, we clearly know that, rather than only fitting seen slots in source domains, our model have learned generalized slot-agnostic features of entity-classes including unseen classes by leveraging the proposed hierarchical contrast method. This enables HiCL to effectively transfer domain-invariant knowledge of slot types in source domains to unknown target domain.

model	seen	unseen
HiCL (BERT Backbone) + Gaussian Embedding + KL-div. + Point Embedding + Euclidean	68.94 64.52	29.71 28.54
+ Point Embedding + Cosine	68.30	26.86

Table 5: The ablation study of HiCL adopting different types of embedding on SNIPS dataset.

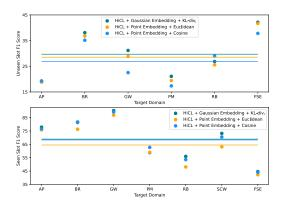


Figure 4: HiCL's performance on unseen-slots and seen slots of each domain in SNIPS dataset when equipped with Gaussian embedding and point embedding. The lines denote average F1 scores over all domains.

Gaussian embedding vs. Point embedding We provide ablation study for different forms of embedding that are migrated to our HiCL, i.e., Gaus-

sian embedding and point embedding, and investigate their performance impact on unseen slots and seen slots. As shown in Table 5 and Figure 4, HiCL achieves better performance on both seen slots and unseen slots by employing Gussian embedding over its counterpart, i.e., point embedding. This suggests that Gaussian embedding may be more suitable than point embedding for identifying slot entities of novel slot types in cross-domain generalization task.

Multi-domains Training vs. Single-domain From the results in Table 6, 7, 8, 9, we clearly see that, for unseen slots cross-domain transfer, single-domain training is much more difficult than multi-domain training. The averaged F1 score of unseen slots performance of HiCL across all target domains on three multi-domain training datasets (SNIPS, ATIS and SGD) is 38.97, whereas the averaged F1 score of unseen slots performance of HiCL on a single-domain training dataset of MIT_corpus is only 10.12. This tremendous gap may reveal that the diversity of source domains in training is a very critical factor that determines the model's capability of cross-domain migration of unseen slots. To have a closer analysis, plural source domains in training stage mean that there are abundant slot types that help the model learn generalized domain-invariant features of slot types, to avoid overfitting to the limited slot type classes in source domains. The results in Table 8 verify this analysis, we observe that, without the constraint of professionally designed generalization technique, learning with the limited slot types, TOD-BERT barely recognizes any unseen slot, and mcBERT performs poorly on unseen slots. Although HiCL achieves the best results against baselines due to specially designed generalization method of hierarchical CL, the proposed model also suffers from limited diversity of slot types in single-domain training mode, and its performance is significantly lower than that of multi-domain training.

Performance Variation Analysis of TOD-BERT Surprisingly, as shown in Table 1, 2, 3, TOD-BERT (current pre-trained TOD SOTA model) performs inferiorly on datasets of SNIPS, ATIS and MIT_corpus and fails to meet our expectations. We present analysis of causes as below: (1) TOD-BERT is unable to directly take advantage of the prior knowledge of pre-training on the datasets of SNIPS, ATIS and MIT_corpus. These datasets are not included in the pre-training corpora of TOD-

BERT and their knowledge remains unseen for TOD-BERT. (2) There is a discrepancy of data distribution between the corpora that TOD-BERT pre-trained on and the datasets of SNIPS, ATIS and MIT_corpus. The datasets that TOD-BERT pretrained on are multi-turn task-oriented dialogues of modeling between user utterances and agent responses, whereas the datasets of SNIPS, ATIS and MIT_corpus are single-turn utterances of users in task-oriented dialogues. Perhaps this intrinsic data difference affects the performance of TOD-BERT on these single-turn dialogue datasets. (3) TOD-BERT may also suffer from catastrophic forgetting (Kirkpatrick et al., 2016) during pre-training. TOD-BERT is further pre-trained by initializing from BERT, catastrophic forgetting may prevent TOD-BERT from fully leveraging the general purpose knowledge of pre-trained BERT in zero-shot learning scenarios. From the experimental results, we observe that the performance of TOD-BERT is even much lower than BERT-based models (e.g., mcBERT), which may be a possible empirical evidence for the above analysis.

In contrast, TOD-BERT performs extremely well on SGD dataset and it beats all BERT-based models. This is because that TOD-BERT is pretrained on SGD dataset (Wu et al., 2020) and it can thoroughly leverage the prior pre-trained knowledge on SGD to tackle various downstream tasks including zero-shot ones on this dataset. However, when our HiCL migrates to TOD-BERT (HiCL+TOD-BERT), as shown in Table 4 and 9, the performance of the model again achieves an uplift. Concretely, the overall performance increases by 0.4% and unseen slots performance increases by 9.18%, which is a prodigious boost, only at the expense of a drop of 2.43% on seen slots performance. This demonstrates that, in terms of unseen slots performance, even on the seen pre-training datasets, our method of HiCL can still compensate the shortcoming of pre-trained TOD models (e.g., TOD-BERT).

5.3 Qualitative Analysis

Visualization Analysis Figure 5 in Appendix provides t-SNE scatter plots to visualize the performance of the baseline models and HiCL on test set of GetWeather target domain of SNIPS dataset.

In Figure 5(a) and Figure 5(c), we observe that TOD-BERT and mcBERT have poor clustering styles, their representations of predicted slot en-

tities for unseen slots (digital number 1, 2, 3, and 4 in the figure) sparsely spread out in embedding space and intermingle with other slot entities' representations of unseen slots and outside (0) in large areas, and TOD-BERT is even more worse and its slot entities' representations of seen slots (digital number 5, 6, 7, 8 and 9 in the figure) are a little sparsely scattered. This phenomenon possibly suggests two problems. On the one hand, without effective constraints of generalization technique, restricted to prior knowledge of fitting the limited slot types in source training domains, TOD-BERT and mcBERT learn little domain-invariant and slotagnostic features that could help them to recognize new slot-entities, they mistakenly classify many slot entities of unseen slots into outside (0). On the other hand, although TOD-BERT and mcBERT generate clear-cut clusters of slot-entity classes of seen slots, they possess sub-optimal discriminative capability between new slot-entity classes of unseen slots, they falsely predict multiple new slot types for the same entity tokens.

In Figure 5(b) and 5(d), we can see clearly that, HiCL produces a better clustering division between new slot-entity classes of unseen slots, and between new slot-entity class and outside (0), due to generalized differentiation ability between entity-class (token-class) by extracting class agnostic features through hierarchical CL. Moreover, equipped with Gaussian embedding and KL-divergence, HiCL exhibits even more robust performance on unseen slots than equipped with point embedding and Euclidean distance, the clusters of new slot-entity classes of unseen slots and outside (0) distribute more compactly and separately.

Case Study Table 11 in Appendix demonstrates the prediction examples of ILSSI on SNIPS dataset with HiCL and mcBERT for both unseen slots and seen slots, in target domain of BookRestaurant and GetWeather, respectively. The main observations are summarized as follows:

(1) mcBERT is prone to repeatedly predict the same entity tokens for different unseen slot types, which leads to its misclassifications and performance degradation. For instance, in target domain of BookRestaurant, given the utterance "i d like a table for ten in 2 minutes at french horn sonning eye", mcBERT repeatedly predicts the same entity tokens "french horn sonning eye" for three different types of unseen slots. This phenomenon can be interpreted as a nearly random guess of slot

type for certain entity, due to learning little prior knowledge of generalized token- or entity-classes, resulting in inferior capacity to differentiate between token- or entity-categories, which discloses the frangibility of mcBERT on unseen slots performance. Whereas, HiCL performs more robustly for entity tokens prediction versus different unseen slots, and significantly outperforms mcBERT on unseen slots in different target domains. Thanks to hierarchical CL and ILSSI, our HiCL learns generalized knowledge to differentiate between tokenor entity-classes, even between their new classes, which is a generalized *slot-agnostic* ability. (2) HiCL is more capable of recognizing new entities over mcBERT by leveraging learned generalized knowledge of token- and entity-class. For instance, in target domain of GetWeather, both HiCL and mcBERT can recoginze token-level entity "warmer" and "hotter" that belong to unseen class of condition_temperature, but mcBERT fails to recognize "freezing" and "temperate" that also belong to the same class, owing to the limited generalization knowledge of token-level class. With the help of hierarchical CL that aims at extracting the most domain-invariant features of token- and entity-classes, our HiCL can succeed in recognizing these novel entities. (3) HiCL performs slightly better than mcBERT on the seen slots. The two models demonstrate equivalent knowledge transfer capability of seen slots from different training domains to target domains.

6 Conclusion

In this paper, we improve cross-domain ZSSF model from a new perspective: to strengthen the model's generalized differentiation ability between entity-class (token-class) by extracting the most domain-invariant and class-agnostic features. Specifically, we introduce a novel pretraining-free HiCL framework, that primarily comprises hierarchical CL and iterative label set semantics inference, which effectively improves the model's ability of discovering novel entities and discriminating between new slot-entity classes, which offers benefits to cross-domain transferability of unseen slots. Experimental results demonstrate that our HiCL is a backbone-independent framework, and compared with several SOTA methods, it performs comparably or better on unseen slots and overall performance in new target domains of ZSSF.

Limitations and Future Work

Large language models (LLMs) exhibit powerful ability in zero-shot and few shot scenarios. However, LLMs such as ChatGPT seem not to be good at sequence labeling tasks (Li et al., 2023; Wang et al., 2023), for example, slot filling, named-entity recognition, etc. Our work endeavors to remedy this shortage with light-weighted language models. However, if the annotated datasets are large enough, our method will degenerate and even possibly hurt the generalization performance of the models (e.g., transformer based language models). Since the models would generalize pretty well through thoroughly learning the rich data features, distribution and dimensions, without the constraint of certain techniques that would become a downside under these circumstances, which reveals the principle that the upper bound of the model performance depends on the data itself. We directly adopt slot label itself in contrastive training of our HiCL, which does not model the interactions between label knowledge and semantics. In our future work, we will develop more advanced modules via labelsemantics interactions, that leverages slot descriptions and pre-trained transformer-based large language models to further boost unseen slot filling performance for TOD.

Acknowledgement

We thank Xiangfeng Li for grammar revision, Jinyan Wang for data statistics, Fanqi Shen for histogram plotting, and anonymous reviewers for their helpful suggestions. This work is supported by China Knowledge Centre for Engineering Sciences and Technology (CKCEST-2022-1-7).

Ethics Statement

Our contribution in this work is fully methodological, namely a Gaussian embedding enhanced coarse-to-fine contrastive learning (HiCL) to boost the performance of cross-domain zero-shot slot filling, especially when annotated data is not available in new target domain. Hence, this contribution has no direct negative social impacts.

References

Ankur Bapna, Gökhan Tür, Dilek Hakkani-Tür, and Larry P. Heck. 2017. Towards zero-shot frame semantic parsing for domain scaling. In *Interspeech* 2017, 18th Annual Conference of the International

- Speech Communication Association, Stockholm, Sweden, August 20-24, 2017, pages 2476–2480. ISCA.
- Ting Chen, Simon Kornblith, Mohammad Norouzi, and Geoffrey E. Hinton. 2020. A simple framework for contrastive learning of visual representations. In *Proceedings of the 37th International Conference on Machine Learning, ICML* 2020, 13-18 July 2020, Virtual Event, volume 119 of Proceedings of Machine Learning Research, pages 1597–1607. PMLR.
- Samuel Coope, Tyler Farghly, Daniela Gerz, Ivan Vulić, and Matthew Henderson. 2020. Span-ConveRT: Fewshot span extraction for dialog with pretrained conversational representations. In *Proceedings of the 58th Annual Meeting of the Association for Computational Linguistics*, pages 107–121, Online. Association for Computational Linguistics.
- Alice Coucke, Alaa Saade, Adrien Ball, Théodore Bluche, Alexandre Caulier, David Leroy, Clément Doumouro, Thibault Gisselbrecht, Francesco Caltagirone, Thibaut Lavril, Maël Primet, and Joseph Dureau. 2018. Snips voice platform: an embedded spoken language understanding system for private-by-design voice interfaces. *CoRR*, abs/1805.10190.
- Sarkar Snigdha Sarathi Das, Arzoo Katiyar, Rebecca Passonneau, and Rui Zhang. 2022. CONTaiNER: Few-shot named entity recognition via contrastive learning. In *Proceedings of the 60th Annual Meeting of the Association for Computational Linguistics* (Volume 1: Long Papers), pages 6338–6353, Dublin, Ireland. Association for Computational Linguistics.
- Jacob Devlin, Ming-Wei Chang, Kenton Lee, and Kristina Toutanova. 2019a. BERT: Pre-training of deep bidirectional transformers for language understanding. In Proceedings of the 2019 Conference of the North American Chapter of the Association for Computational Linguistics: Human Language Technologies, Volume 1 (Long and Short Papers), pages 4171–4186, Minneapolis, Minnesota. Association for Computational Linguistics.
- Jacob Devlin, Ming-Wei Chang, Kenton Lee, and Kristina Toutanova. 2019b. BERT: pre-training of deep bidirectional transformers for language understanding. In *Proceedings of the 2019 Conference of the North American Chapter of the Association for Computational Linguistics: Human Language Technologies, NAACL-HLT 2019, Minneapolis, MN, USA, June 2-7, 2019, Volume 1 (Long and Short Papers)*, pages 4171–4186. Association for Computational Linguistics.
- Xinya Du, Luheng He, Qi Li, Dian Yu, Panupong Pasupat, and Yuan Zhang. 2021. QA-driven zero-shot slot filling with weak supervision pretraining. In Proceedings of the 59th Annual Meeting of the Association for Computational Linguistics and the 11th International Joint Conference on Natural Language Processing (Volume 2: Short Papers), pages 654–664, Online. Association for Computational Linguistics.

- Chih-Wen Goo, Guang Gao, Yun-Kai Hsu, Chih-Li Huo, Tsung-Chieh Chen, Keng-Wei Hsu, and Yun-Nung Chen. 2018. Slot-gated modeling for joint slot filling and intent prediction. In *Proceedings of the 2018 Conference of the North American Chapter of the Association for Computational Linguistics: Human Language Technologies, Volume 2 (Short Papers)*, pages 753–757, New Orleans, Louisiana. Association for Computational Linguistics.
- Prakhar Gupta, Cathy Jiao, Yi-Ting Yeh, Shikib Mehri, Maxine Eskenazi, and Jeffrey Bigham. 2022. InstructDial: Improving zero and few-shot generalization in dialogue through instruction tuning. In *Proceedings of the 2022 Conference on Empirical Methods in Natural Language Processing*, pages 505–525, Abu Dhabi, United Arab Emirates. Association for Computational Linguistics.
- Keqing He, Jinchao Zhang, Yuanmeng Yan, Weiran Xu, Cheng Niu, and Jie Zhou. 2020. Contrastive zero-shot learning for cross-domain slot filling with adversarial attack. In *Proceedings of the 28th International Conference on Computational Linguistics*, pages 1461–1467, Barcelona, Spain (Online). International Committee on Computational Linguistics.
- Charles T. Hemphill, John J. Godfrey, and George R. Doddington. 1990. The ATIS spoken language systems pilot corpus. In *Speech and Natural Language:* Proceedings of a Workshop Held at Hidden Valley, Pennsylvania, June 24-27,1990.
- Seong-Hwan Heo, WonKee Lee, and Jong-Hyeok Lee. 2022. mcbert: Momentum contrastive learning with BERT for zero-shot slot filling. In *Interspeech 2022*, 23rd Annual Conference of the International Speech Communication Association, Incheon, Korea, 18-22 September 2022, pages 1243–1247. ISCA.
- Sepp Hochreiter and Jürgen Schmidhuber. 1997. Long Short-Term Memory. *Neural Computation*, 9(8):1735–1780.
- Ran Iwamoto and Masahiro Yukawa. 2020. RIJP at SemEval-2020 task 1: Gaussian-based embeddings for semantic change detection. In *Proceedings of the Fourteenth Workshop on Semantic Evaluation*, pages 98–104, Barcelona (online). International Committee for Computational Linguistics.
- Bin Ji, Shasha Li, Shaoduo Gan, Jie Yu, Jun Ma, Huijun Liu, and Jing Yang. 2022. Few-shot named entity recognition with entity-level prototypical network enhanced by dispersedly distributed prototypes. In *Proceedings of the 29th International Conference on Computational Linguistics*, pages 1842–1854, Gyeongju, Republic of Korea. International Committee on Computational Linguistics.
- Junyang Jiang, Deqing Yang, Yanghua Xiao, and Chenlu Shen. 2019a. Convolutional gaussian embeddings for personalized recommendation with uncertainty. In *Proceedings of the Twenty-Eighth International Joint Conference on Artificial Intelligence*,

- *IJCAI-19*, pages 2642–2648. International Joint Conferences on Artificial Intelligence Organization.
- Junyang Jiang, Deqing Yang, Yanghua Xiao, and Chenlu Shen. 2019b. Convolutional gaussian embeddings for personalized recommendation with uncertainty. In *Proceedings of the Twenty-Eighth International Joint Conference on Artificial Intelligence, IJ-CAI 2019, Macao, China, August 10-16, 2019*, pages 2642–2648. ijcai.org.
- James Kirkpatrick, Razvan Pascanu, Neil C. Rabinowitz, Joel Veness, Guillaume Desjardins, Andrei A. Rusu, Kieran Milan, John Quan, Tiago Ramalho, Agnieszka Grabska-Barwinska, Demis Hassabis, Claudia Clopath, Dharshan Kumaran, and Raia Hadsell. 2016. Overcoming catastrophic forgetting in neural networks. *CoRR*, abs/1612.00796.
- Gakuto Kurata, Bing Xiang, Bowen Zhou, and Mo Yu. 2016. Leveraging sentence-level information with encoder LSTM for semantic slot filling. In *Proceedings of the 2016 Conference on Empirical Methods in Natural Language Processing*, pages 2077–2083, Austin, Texas. Association for Computational Linguistics.
- Sungjin Lee and Rahul Jha. 2019. Zero-shot adaptive transfer for conversational language understanding. In The Thirty-Third AAAI Conference on Artificial Intelligence, AAAI 2019, The Thirty-First Innovative Applications of Artificial Intelligence Conference, IAAI 2019, The Ninth AAAI Symposium on Educational Advances in Artificial Intelligence, EAAI 2019, Honolulu, Hawaii, USA, January 27 February 1, 2019, pages 6642–6649. AAAI Press.
- Changliang Li, Liang Li, and Ji Qi. 2018. A self-attentive model with gate mechanism for spoken language understanding. In *Proceedings of the 2018 Conference on Empirical Methods in Natural Language Processing*, pages 3824–3833, Brussels, Belgium. Association for Computational Linguistics.
- Xianzhi Li, Xiaodan Zhu, Zhiqiang Ma, Xiaomo Liu, and Sameena Shah. 2023. Are chatgpt and gpt-4 general-purpose solvers for financial text analytics? an examination on several typical tasks.
- Han Liu, Feng Zhang, Xiaotong Zhang, Siyang Zhao, and Xianchao Zhang. 2021. An explicit-joint and supervised-contrastive learning framework for fewshot intent classification and slot filling. In *Findings of the Association for Computational Linguistics: EMNLP 2021*, pages 1945–1955, Punta Cana, Dominican Republic. Association for Computational Linguistics.
- Zihan Liu, Genta Indra Winata, Peng Xu, and Pascale Fung. 2020. Coach: A coarse-to-fine approach for cross-domain slot filling. In *Proceedings of the 58th Annual Meeting of the Association for Computational Linguistics*, pages 19–25, Online. Association for Computational Linguistics.

- Ilya Loshchilov and Frank Hutter. 2019. Decoupled weight decay regularization. In 7th International Conference on Learning Representations, ICLR 2019, New Orleans, LA, USA, May 6-9, 2019. OpenReview.net.
- Qiaoyang Luo and Lingqiao Liu. 2023. Zero-shot slot filling with slot-prefix prompting and attention relationship descriptor. *Proceedings of the AAAI Conference on Artificial Intelligence*, 37(11):13344–13352.
- Tanmoy Mukherjee and Timothy Hospedales. 2016. Gaussian visual-linguistic embedding for zero-shot recognition. In *Proceedings of the 2016 Conference on Empirical Methods in Natural Language Processing*, pages 912–918, Austin, Texas. Association for Computational Linguistics.
- Binling Nie, Ruixue Ding, Pengjun Xie, Fei Huang, Chen Qian, and Luo Si. 2021. Knowledge-aware named entity recognition with alleviating heterogeneity. In Thirty-Fifth AAAI Conference on Artificial Intelligence, AAAI 2021, Thirty-Third Conference on Innovative Applications of Artificial Intelligence, IAAI 2021, The Eleventh Symposium on Educational Advances in Artificial Intelligence, EAAI 2021, Virtual Event, February 2-9, 2021, pages 13595–13603. AAAI Press.
- Chen Qian, Fuli Feng, Lijie Wen, and Tat-Seng Chua. 2021. Conceptualized and contextualized gaussian embedding. In Thirty-Fifth AAAI Conference on Artificial Intelligence, AAAI 2021, Thirty-Third Conference on Innovative Applications of Artificial Intelligence, IAAI 2021, The Eleventh Symposium on Educational Advances in Artificial Intelligence, EAAI 2021, Virtual Event, February 2-9, 2021, pages 13683–13691. AAAI Press.
- Libo Qin, Wanxiang Che, Yangming Li, Haoyang Wen, and Ting Liu. 2019. A stack-propagation framework with token-level intent detection for spoken language understanding. In *Proceedings of the 2019 Conference on Empirical Methods in Natural Language Processing and the 9th International Joint Conference on Natural Language Processing (EMNLP-IJCNLP)*, pages 2078–2087, Hong Kong, China. Association for Computational Linguistics.
- Lance Ramshaw and Mitch Marcus. 1995. Text chunking using transformation-based learning. In *Third Workshop on Very Large Corpora*.
- Abhinav Rastogi, Xiaoxue Zang, Srinivas Sunkara, Raghav Gupta, and Pranav Khaitan. 2020. Schemaguided dialogue state tracking task at DSTC8. *CoRR*, abs/2002.01359.
- Darsh Shah, Raghav Gupta, Amir Fayazi, and Dilek Hakkani-Tur. 2019. Robust zero-shot cross-domain slot filling with example values. In *Proceedings of the 57th Annual Meeting of the Association for Computational Linguistics*, pages 5484–5490, Florence, Italy. Association for Computational Linguistics.

- A.B. Siddique, Fuad Jamour, and Vagelis Hristidis. 2021. Linguistically-enriched and context-awarezero-shot slot filling. In *Proceedings of the Web Conference 2021*, WWW '21, page 3279–3290, New York, NY, USA. Association for Computing Machinery.
- Luke Vilnis and Andrew McCallum. 2015. Word representations via gaussian embedding. In 3rd International Conference on Learning Representations, ICLR 2015, San Diego, CA, USA, May 7-9, 2015, Conference Track Proceedings.
- Liwen Wang, Xuefeng Li, Jiachi Liu, Keqing He, Yuanmeng Yan, and Weiran Xu. 2021. Bridge to target domain by prototypical contrastive learning and label confusion: Re-explore zero-shot learning for slot filling. In *Proceedings of the 2021 Conference on Empirical Methods in Natural Language Processing*, pages 9474–9480, Online and Punta Cana, Dominican Republic. Association for Computational Linguistics.
- Qilong Wang, Peihua Li, and Lei Zhang. 2017. G2denet: Global gaussian distribution embedding network and its application to visual recognition. In 2017 IEEE Conference on Computer Vision and Pattern Recognition, CVPR 2017, Honolulu, HI, USA, July 21-26, 2017, pages 6507–6516. IEEE Computer Society.
- Shuhe Wang, Xiaofei Sun, Xiaoya Li, Rongbin Ouyang, Fei Wu, Tianwei Zhang, Jiwei Li, and Guoyin Wang. 2023. Gpt-ner: Named entity recognition via large language models.
- Yu Wang, Yilin Shen, and Hongxia Jin. 2018. A bimodel based RNN semantic frame parsing model for intent detection and slot filling. In *Proceedings of the 2018 Conference of the North American Chapter of the Association for Computational Linguistics: Human Language Technologies, Volume 2 (Short Papers)*, pages 309–314, New Orleans, Louisiana. Association for Computational Linguistics.
- Chien-Sheng Wu, Steven C.H. Hoi, Richard Socher, and Caiming Xiong. 2020. TOD-BERT: Pre-trained natural language understanding for task-oriented dialogue. In *Proceedings of the 2020 Conference on Empirical Methods in Natural Language Processing (EMNLP)*, pages 917–929, Online. Association for Computational Linguistics.
- Mengshi Yu, Jian Liu, Yufeng Chen, Jinan Xu, and Yujie Zhang. 2021. Cross-domain slot filling as machine reading comprehension. In *Proceedings of the Thirtieth International Joint Conference on Artificial Intelligence, IJCAI-21*, pages 3992–3998. International Joint Conferences on Artificial Intelligence Organization. Main Track.
- Arda Yüksel, Berke Ugurlu, and Aykut Koç. 2021. Semantic change detection with gaussian word embeddings. IEEE ACM Trans. Audio Speech Lang. Process., 29:3349–3361.

Algorithm 1: Iterative Label Set Semantics Inference

```
// training in source domain
   Input: Batch Samples \mathcal{D} = \sum_{i=1}^{n_{trb}} \mathcal{D}_i,
   where \mathcal{D}_{i} = (\mathcal{S}_{t}, \mathcal{A}_{t}, \mathcal{U}_{i}, \mathcal{Y}_{i}^{'}, \mathcal{Y}_{i}^{c}, \mathcal{Y}_{i}^{f})
    // § 4.5
     // \mathcal{Y}_i^c and \mathcal{Y}_i^f denote coarse- and
      fine-grained CL label.
   Output: Batch Loss \mathcal{L}
     // Eq.10
   Data: Training Data \mathcal{D}_{tr}
1 for training batch \mathcal{D} \in \mathcal{D}_{tr} do
2
           for \mathcal{D}_i \in \mathcal{D} do
                  O_i =
3
                     CRF(W_i \otimes (PLM((S_t, A_t, U_i)) + b_i))
                   \mu_i = f_u(\operatorname{PLM}((\mathcal{S}_t, \mathcal{A}_t, \mathcal{U}_i))) // Eq.2
4
                   \Sigma_i = ELU(f_{\Sigma}(PLM((S_t, A_t, U_i)))) + 1
                    // Eq.2
           calculate \mathcal{L}_{coarse}, \mathcal{L}_{fine}, \mathcal{L}_{s}
           calculate \mathcal{L}
           back-propagate and update parameters to
             optimize \mathcal{L}
```

A Related Work

A.1 Gaussian Embedding

Vilnis and McCallum (2015) initially explore to learn word embedding in Gaussian distribution space, they find that density-based Gaussian embedding helps capturing uncertainty of word representation and presenting more natural expression for asymmetries than point embedding. Wang et al. (2017) incorporate Gaussian distribution embedding into deep CNN architectures through an endto-end pattern to discriminate first- and secondorder image characteristics, which leverages the rich geometry and smooth representations of Gaussian embedding. Jiang et al. (2019b) employ Gaussian embedding in convolutional operations to capture the uncertainty of users preferences in recommendation system. Qian et al. (2021) advocate a contextualized Gaussian embedding that integrates inner-word knowledge and outer-word contexts into word representations and capture their more accurate semantics. Das et al. (2022) leverage Gaussian embedding in contrastive learning for few-shot named entity recognition task, which is a work closer to ours.

However, our work is fundamentally different from the research (Das et al., 2022) in many aspects. First of all, Das et al. (2022) present the method of entity level CL (entity-tokens level CL)

Algorithm 2: Iterative Label Set Semantics Inference

```
// prediction in target domain
     Input: All Test Samples \mathcal{D} = \sum_{i=1}^{n_{ts}} \mathcal{D}_i,
      , where \mathcal{D}_i = (\mathcal{S}_t, \mathcal{A}_t, \mathcal{U}_i, \mathcal{Y}_i^{'})
      Output: Total Prediction Set \mathcal{O}, \mathcal{O}_{unseen} and \mathcal{O}_{seen},
                      and F1 Scores for \mathcal{O}, \mathcal{O}_{unseen} and \mathcal{O}_{seen} in
                      Target Domain
       // Testing Data \mathcal{D}_{ts} includes all negative
        and positive samples constructed as § 4.5
        in Target Domain
     Data: Testing Data \mathcal{D}_{ts}, All Slot Types in Source
                 Training Domains \mathcal{A}^{tr}, All Slot Types in
                 Target Domain \mathcal{A}^{ts}
 1 for testing sample \mathcal{D}_i \in \mathcal{D}_{ts} do
             \begin{array}{l} \textbf{if } \mathcal{S}_t \in \mathcal{A}^{ts} and \, \mathcal{S}_t \notin \mathcal{A}^{tr} \textbf{ then} \\ \quad \  \  \, \bigsqcup_{ts} \mathcal{D}_{ts}^{unseen} \leftarrow \mathcal{D}_i \text{ // add } \mathcal{D}_i \text{ to } \mathcal{D}_{ts}^{unseen} \end{array}
 2
 3
              else if S_t \in \mathcal{A}^{ts} and S_t \in \mathcal{A}^{tr} then
\mid \mathcal{D}_{ts}^{seen} \leftarrow \mathcal{D}_i \text{ // add } \mathcal{D}_i \text{ to } \mathcal{D}_{ts}^{seen}
 4
 6 for testing batch \mathcal{D} \in \mathcal{D}_{ts} do
              for \mathcal{D}_i \in \mathcal{D} do
 8
                      \mathcal{O}_i =
                         CRF(W_i \otimes (PLM((S_t, A_t, U_i)) + b_i))
                      \mathcal{O} \leftarrow \mathcal{O}_i // add \mathcal{O}_i to \mathcal{O}
10 for unseen slots testing batch \mathcal{D}_i^{un} \in \mathcal{D}_{unseen} do
              for \mathcal{D}_i \in \mathcal{D}_i^{un} do
11
                      O_i =
12
                         CRF(W_i \otimes (PLM((S_t, A_t, U_i)) + b_i))
13
                      \mathcal{O}_{unseen} \leftarrow \mathcal{O}_i // add \mathcal{O}_i to \mathcal{O}_{unseen}
14 for seen slots testing batch \mathcal{D}_i^{sn} \in \mathcal{D}_{seen} do
              for \mathcal{D}_i \in \mathcal{D}_i^{sn} do
15
                      O_i =
16
                         CRF(W_i \otimes (PLM((S_t, A_t, U_i)) + b_i))
                      \mathcal{O}_{seen} \leftarrow \mathcal{O}_i // add \mathcal{O}_i to \mathcal{O}_{seen}
17
18 calculate f1 score for \mathcal{O}
19 calculate f1 score for \mathcal{O}_{unseen}
20 calculate f1 score for \mathcal{O}_{seen}
```

in NER task, while it is the first of its kind for us to introduce token level CL, and we innovatively present a hierarchical CL architecture and empirically verify that the combination of entity- and token- level CL will significantly outperform either of them. Secondly, we explore a more challenge research orientation, i.e., zero-shot task of single-turn and multi-turn task-oriented dialogues instead of few-shot NER task that comprises single independent sentences (Das et al., 2022). Finally, we take a deep dive into the pre-trained general language models for task-oriented dialogue (TOD), evaluate and compare it with our professionally designed expert model of ZSSF (HiCL). Most researchers will be curious about whether the vanilla capability of pre-trained general TOD models would replace that of all small expert models of ZSSF in this scenario, and whether specially designed generaliza-

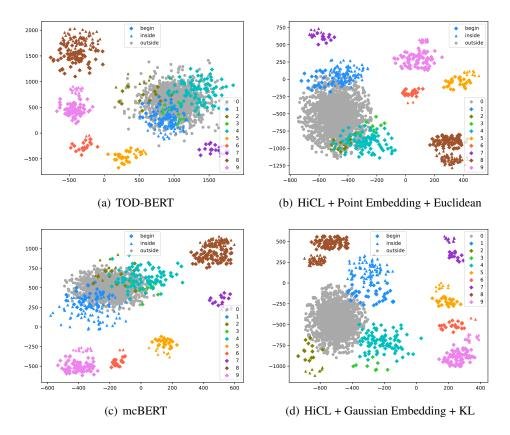


Figure 5: t-SNE visualization in testset of GetWeather target domain on SNIPS dataset for different methods. 1-4 denote unseen slots and 5-9 denote seen slots in all the subfigures.

tion techniques would still work or bring benefits for pre-trained general models in this specific field. This even brings some enlightenment to the research of large language models (LLMs) like Chat-GPT ², our work bring some explorations into this kind of thoughts. We introduce the pre-training expert model (TOD-BERT) that pre-trained on large corpora of task-oriented dialogue as a baseline to explore that whether this model is good enough for unseen slots generalization, and whether our method can continue to improve the unseen slots performance on top of TOD-BERT, which is also missing from the research (Das et al., 2022).

A.2 Contrastive Learning in Slot Filling

He et al. (2020) advocate an adversarial attack strengthened contrastive learning with an objective of optimizing the mapping loss from slot entity to slot description in representation space for cross-domain slot filling. Wu et al. (2020) pretrain natural language understanding BERT (Devlin et al., 2019b) for task-oriented dialogue with the joint masked language modeling (MLM) loss

and response contrastive loss (RCL), achieving improvements on slot filling performance for dialogue state tracking. Liu et al. (2021) propose a joint contrastive learning for few-shot intent classification and slot filling in task-oriented dialogue system. Wang et al. (2021) propose a prototypical contrastive learning to bridge semantics gap between token features and slot types in ZSSF. Heo et al. (2022) train BERT encoder with momentum contrastive learning to develop a robust ZSSF model.

In this work, we introduce a Gaussian embedding based hierarchical CL framework. At first, it *coarsely* learns entity-class knowledge of entity type and boundary via entity-level CL. Then, it combines the learned entity-level features, to *finely* learn token-class knowledge of BIO type and boundary via token-level CL. Our method is essentially different from the above approaches.

B Additional Analysis

B.1 Performance Gain vs. Dataset Volume

In Tabel 1, 2, 3, 4, we observe that, with the increase of dataset volume (see Table 10), the performance gain of HiCL against baselines gradually

²https://openai.com/blog/chatgpt

Tra	ining Setting								Zero	-shot							
Method	d	Α	ΛP	E	BR	C	iW	F	PM	F	RB	S	CW	F	SE	AV	G F1
	a ⊕ Domani →	seen	unseen														
	CT [†]	47.15	5.18	51.43	1.87	39.54	2.11	46.48	0.13	25.10	0.13	39.59	-	11.32	10.84	37.23	3.38
	RZT [†]	57.50	3.48	43.84	7.14	62.84	2.34	47.45	0	25.41	0.13	39.27	-	10.61	0	40.99	2.19
RNN based	Coach [†]	64.65	7.94	55.88	2.89	63.97	2.20	31.69	8.78	40.42	18.81	44.35	-	27.27	15.21	46.22	9.31
	PCLC [†]	73.32	2.57	62.81	16.56	65.84	14.20	45.17	17.53	34.70	25.70	53.51	-	29.66	22.71	51.68	17.38
	HiCL+BiLSTM (ours)	65.83	17.67	54.31	14.78	66.47	14.54	46.87	16.92	40.54	19.68	54.07	-	24.57	18.96	50.38	17.10
ELMo based	LEONA [‡]	59.82	8.62	67.73	17.49	77.91	7.53	60.12	13.94	42.31	11.02	45.86	-	32.16	23.43	55.13	13.67
ELMO basea	HiCL+ELMo (ours)	65.34	17.43	71.75	15.17	73.55	18.18	58.69	18.13	40.38	20.18	49.96	-	35.32	23.97	56.43	18.84
	TOD-BERT	70.27	15.97	72.57	16.75	84.12	3.03	51.63	10.79	39.57	16.42	62.85	-	46.60	38.36	61.09	16.89
	mcBERT [‡]	77.60	17.73	81.12	34.06	91.02	10.26	52.32	10.42	68.25	10.00	70.72	-	46.27	35.21	69.61	19.61
BERT based	RCSF	-	-	-	-	-	-	-	-	-	-	-	-	-	-	-	25.44
	HiCL+BERT (ours)	77.91	18.89	81.73	38.09	90.32	31.17	58.81	21.09	55.96	26.85	73.22	-	44.65	42.15	68.94	29.71
	w/o coarse CL (ours)	75.17	17.90	83.79	29.79	88.17	26.51	67.34	12.59	67.04	22.19	72.06	-	46.31	41.63	71.41	25.10
	w/o fine CL (ours)	78.29	14.18	73.41	32.92	91.95	25.82	61.41	24.31	56.86	21.15	70.63	-	42.76	35.81	67.90	25.70

Table 6: Detailed F1 scores on SNIPS for seen and unseen slots across all target domains. † denotes the results reported in (Wang et al., 2021). ‡ denotes that we run the publicly released code (Siddique et al., 2021) to obtain the experimental results and ‡ denotes that we re-implemented the model, and we reevaluate their performance on seen and unseen slots following the split method of unseen- and seen-slots sub-test set in Appendix F and the test method of iterative label set semantics inference in Algorithm 2.

Trai	ning Setting							Zero	o-shot						
Method	↓ Domain ⇒	A	AR	1	4F	1	AL.	I	T	(GS	(OS	AV	G F1
	₩ Domain →	seen	unseen												
ELMo based	LEONA [‡]	59.54	6.17	96.56	-	93.11	-	85.65	3.71	51.07	31.27	84.70	-	78.44	13.72
ELMO basea	HiCL+ELMo (ours)	55.34	14.81	98.34	-	93.24	-	86.47	5.55	52.61	40.00	83.67	-	78.28	20.12
	TOD-BERT	47.70	9.73	96.54	-	89.02	-	87.09	6.45	61.30	22.22	75.80	-	76.24	12.80
	mcBERT [‡]	66.32	9.05	98.56	-	92.82	-	89.26	9.20	74.58	64.44	81.35	-	83.82	27.56
BERT based	HiCL+BERT (ours)	72.51	17.65	98.09	-	92.20	-	88.87	12.12	77.95	85.18	82.41	-	85.34	38.32
	w/o coarse CL (ours)	68.27	11.76	98.75	-	94.20	-	90.34	9.38	69.75	85.71	71.08	-	82.07	35.62
	w/o fine CL (ours)	65.58	15.76	98.40	-	93.51	-	89.00	10.66	81.02	83.33	84.00	-	85.25	36.58

Table 7: Detailed F1 scores on ATIS for seen and unseen slots across all target domains.

Trai	Training Setting			Zero-shot								
Method	Method ↓ Domain ⇒		ovie	Rest	aurant	AV	G F1					
	₩ Domain →	seen	unseen	seen	unseen	seen	unseen					
	TOD-BERT	71.72	-	56.87	0.90	64.30	0.90					
	mcBERT	76.51	-	67.81	5.71	72.16	5.71					
BERT based	HiCL+BERT (ours)	77.75		66.93	10.12	72.34	10.12					
	w/o coarse CL (ours)	74.99	-	58.16	3.71	66.58	3.71					
	w/o fine CL (ours)	75.15	-	67.51	6.34	71.33	6.34					

Table 8: Detailed F1 scores on MIT_corpus for seen and unseen slots across all target domains.

T	raining Setting					Zer	o-shot				
Method ↓ Domain ⇒		I	3S	ET		HE		RC		AVG F1	
- IVICIII	ou ⊕ Domain →	seen	unseen	seen	unseen	seen	unseen	seen	unseen	seen	unseen
	TOD-BERT	45.19	27.66	75.46	21.36	81.23	58.86	56.93	50.91	64.70	39.70
	mcBERT [‡]	25.10	28.26	68.40	13.40	81.49	47.87	59.87	55.21	58.72	36.18
	HiCL+BERT (ours)								51.78		
	HiCL+TOD-BERT (ours)										
	w/o coarse CL (ours)								44.87		
	w/o fine CL (ours)	28.69	29.97	60.59	17.51	80.53	24.76	58.85	30.42	57.17	25.67

Table 9: Detailed F1 scores on SGD for seen and unseen slots across all target domains.

diminishes. Besides, as indicated in Table 6, 7,8, 9, on the large dataset, HiCL needs to sacrifice more seen slots performance to improve unseen slots performance. This phenomenon indicates that the zero-shot generalization ability of the baseline models gradually becomes stronger with the growth of dataset volume and the diversity of slot types, which helps baseline models to learn more *domain*-

invariant slot features for cross-domain ZSSF.

C Dataset and Split Details

C.1 Dataset

We evaluate our approach on four TOD tasks datasets, i.e., SNIPS (Coucke et al., 2018), ATIS (Hemphill et al., 1990), MIT_corpus (Nie et al., 2021) and SGD (Rastogi et al., 2020).

SNIPS (Coucke et al., 2018) is a personal voice assistant dataset that contains 7 domains.

ATIS (Hemphill et al., 1990) is a dataset that contains transcribed audio recordings of people making flight reservations with 18 domains. Domains that contain less than 100 utterances are merged into a single domain 0thers in our experiments.

MIT_corpus ³ is a spoken query dataset that consists of MIT restaurant domain and MIT movie domain. MIT movie domain contains eng corpus and trivia10k13 corpus, namely simple query version and complex query version, respectively. We merge the two version into one corpus and call it MIT movie domain.

³The original MIT corpora can be downloaded from https://groups.csail.mit.edu/sls/downloads

SGD (Rastogi et al., 2020) contains 16 domains. However, we find that training on 15 domains except a single target domain, almost all slot types become seen slots. To increase unseen slots and knowledge transfer difficulty, we adopt the same dataset span as (Gupta et al., 2022; Coope et al., 2020) and choose four domains for SGD dataset, namely buses, events, homes, rental cars.

C.2 Unseen Slots and Seen Slots in Different Domains

Table 12 presents detailed unseen slots and seen slots in different domains for four datasets, i.e., SNIPS, ATIS, MIT_corpus and SGD.

D Implementation Details

We use uncased BERT⁴ to implement the encoder in our model, which has 12 attention heads and 12 transformer blocks. For TOD-BERT, we use the stronger variant⁵ that pre-trained using both the MLM and RCL objectives. We uses 100 dimensional Gaussian embeddings, AdamW optimizer (Loshchilov and Hutter, 2019) with β' = (0.9, 0.999) and warm-up strategy (warm-up steps is 1% of total training steps). Early stop of patience is set to 30 for stability. τ =0.07 for Eq.(6). dropout rate is 0.3. We set $\alpha=1$ and β =1 in Eq.(10). We select the best hyperparameters by searching a combination of batch size, learning rate and γ in Eq.(10): learning rate is in $\{1 \times 10^{-6}, 5 \times 10^{-6}, 1 \times 10^{-5}, 5 \times 10^{-5}\}$, batch size is in $\{8, 16, 32, 64\}$, and β is in $\{0.001, 0.01, 0.05, 0.1, 0.5\}$. For instance, an optimal learning rate is 1×10^{-5} for SNIPS dataset, and 1×10^{-6} for MIT_corpus dataset. We select the best-performing model on dev set and evaluate it on test set. We run 5 times for all our experiments and then average them to generate the results. We train and test our model on 4 NVIDIA GeForce RTX 3090 GPUs and 1 NVIDIA Tesla A100 GPU. and it takes averagely less than one hour to reach convergence.

E Baseline Details

We compare HiCL with the following competing models.

• Concept Tagger (CT) (Bapna et al., 2017) is a one-stage leading model for ZSSF, which adopts slot descriptions to promote the performance on unseen slots in the target domain.

- Robust Zero-shot Tagger (RZT) (Shah et al., 2019) incorporates additional slot example entities combined with slot descriptions to improve zero-shot adaption.
- Coarse-to-fine Approach (Coach) (Liu et al., 2020) is a pioneer of two-stage framework for ZSSF, which divides the ZSSF task into two stages: coarse-grained slot entity segmentation in the form of BIO and fine-grained alignment between slot entities and slot types by utilizing slot descriptions. We use their stronger variant Coach+TR and call it Coach for brevity.
- Contrastive Zero-Shot Learning with Adversarial Attack (CZSL-Adv) (He et al., 2020) is an improver of Coach, which employs contrastive learning and adversarial attack training to optimize the performance of the framework.
- Prototypical Contrastive Learning and Label Confusion (PCLC) (Wang et al., 2021) is a two-stage based approach, which employs prototypical contrastive learning and label confusion strategy to enhance the robustness of unseen slots filling under zero-shot setting.
- Linguistically-Enriched and Context-Aware (LEONA) (Siddique et al., 2021) is an advocate of three-stage ZSSF model, which utilizes context-aware and linguistic token representation to improve the effect on semantic similarity modeling between utterance tokens and slot descriptions based on attention mechanism.
- Reading Comprehension for Slot Filling (RCSF) (Yu et al., 2021) is the current question answering (QA) based SOTA model, which formulate ZSSF task as a machine reading comprehension (MRC) problem.
- Momentum Contrastive Learning with BERT(mcBERT) (Heo et al., 2022) is current state-of-the-art model (to our knowledge), which improves ZSSF performance by adopting BERT backbone and training it with momentum contrastive learning.

⁴https://huggingface.co/bert-base-uncased

⁵https://huggingface.co/TODBERT/
TOD-BERT-JNT-V1

• TOD-BERT (Wu et al., 2020) Pre-trained Natural Language Understanding for Task-Oriented Dialogue. This model is current state-of-the-art pre-training model for TOD, we use their stronger variant that pre-trained with the joint technique of masked language modeling (MLM) loss and response contrastive loss (RCL), and name it TOD-BERT for brevity.

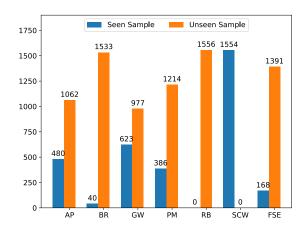


Figure 6: Unseen and seen slots test set split on SNIPS dataset with the method of Coach (Liu et al., 2020). The figure on the top of bar chart denotes the number of seen or unseen samples for different target domain in test set. "0" represents no sample (unseen or seen) exists.

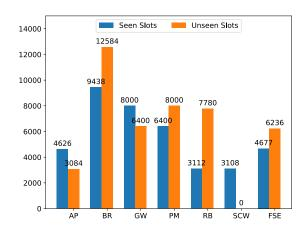


Figure 7: Unseen and seen slots test set split on SNIPS dataset with our method. The figure on the top of bar chart denotes the number of seen or unseen slots for different target domain in test set. "0" represents no unseen-slot exists.

F Rectified Test Set Split for Unseen Slots and Seen Slots

In the cross-domain slot filling scenario, seen slots refer to those slot types that appear in both source domains and target domain, while unseen slots refer to those slot types that only appear in target domain. As shown in Figure 6, Liu et al. (2020) divide SNIPS (Coucke et al., 2018) test set into **unseen** and **seen** subset according to whether an utterance contains at least one unseen slot, which leads to unseen-seen slots overlapping problems in unseen slots performance evaluation. Since the performance results of the unseen samples are actually entangled with seen slots (unseen sample test set contains both unseen slots and seen slots), which seriously causes a bias in testing a model's actual performance on unseen slots.

For example, for an utterance "will it be colder in connorville" in target test set, its corresponding slot label is "O O O B-condition_temperature O B-city", this utterance sample comprises both unseen slot type *condition_temperature* and seen slot type *city*. Nevertheless, this sample will be classified into unseen test set according to the method of Coach (Liu et al., 2020).

We rectify this bias by splitting unseen and seen test set with slot granularity strategy instead of sample granularity method used in Coach (Liu et al., 2020). This slot granularity split method is illustrated in § 4.5, Algorithm 1 and 2 (iterative label set semantics inference), which is able to train and test unseen and seen slots, separately and unbiasedly. For instance, following this new split method, as shown in Figure 7, slot type condition_temperature and city, will be re-classified into unseen subset and seen subset for the utterance "will it be colder in connorville", respectively (§ 4.5). Through the comparison between Figure 6 and Figure 7, it is observed that unseen and seen sub-test set across domains distribute more evenly by employing our approach over Coach (Liu et al., 2020) method. Furthermore, we can find the defect of original Coach (Liu et al., 2020) split method. For example, in target domain RateBook, as shown in 6, the split result indicates that the number of seen samples (or seen slots) is zero and all samples are unseen ones. However, splitting with our new method, the number of seen slots is 3,112 and the number of unseen slots is 7,780. We can see approximately one third of slots in domain RateBook are seen slots, but they were wrongly classified into unseen test set by this biased split method of Coach (Liu et al., 2020), and their performance was regarded as that of unseen samples. To our knowledge, almost all baselines follow the split method of Coach (Liu

et al., 2020), so we have to reevaluate their real performance for unseen slots with our new split method, i.e., iterative label set semantics inference illustrated in § 4.5, Algorithm 1 and 2.

Dataset			Query Num	bers	
	train	val	test	seen slots	unseen slots
SNIPS	110,007	27,519	82,488	38,917	46,651
ATIS	342,574	85,741	256,833	216,147	40,817
MIT_corpus	1,464,532	365,433	1,099,099	935,265	163,853
SGD	2,780,748	695,285	2,085,463	1,367,438	718,025

Table 10: Data statistics of training, validation and test for all domains of SNIPS, ATIS, MIT_corpus and SGD, respectively, after data augmentation. All baselines and HiCL are fine-tuned on the same augmented dataset.

Gold	HiCL	mcBERT
test sample =	book indian food at a highly rated pub for	1 for 02:22 pm
	unseen slots vs. slot entities	
restaurant_name : None	restaurant_name : None	restaurant_name : None
facility : None cuisine : indian	facility : None cuisine : indian	facility : None cuisine : None
restaurant_type : pub	restaurant_type : pub	restaurant_type : pub
served_dish : None	served_dish : None	served dish : None
party_size_number : 1	party_size_number : None	party_size_number : None
poi : None	poi : None	poi : None
party_size_description : None	party_size_description : None	party_size_description : None
city : None	seen slots vs. slot entities city: None	city : None
timerange: 02:22 pm	timerange: 1 02:22 pm	timerange: 02:22 pm
country: None	country: None	country: indian
sort : highly rated	sort : highly rated	sort : highly rated
spatial_relation : None	spatial_relation : None	spatial_relation : None
state : None	state : None	state : None
test sample ⇒	i d like a table for ten in 2 minutes at french l unseen slots vs. slot entities	horn sonning eye
restaurant_name : french horn sonning eye	restaurant_name : french horn sonning eye	restaurant_name : french horn sonning ey
facility : None	facility : None	facility: french horn sonning eye
cuisine : None	cuisine : None	cuisine: french sonning
restaurant_type : None	restaurant_type : None	restaurant_type : None
served_dish : None	served_dish : None	served_dish : None
party_size_number : ten	party_size_number : None	party_size_number : None
poi : None	poi : None	poi : french horn sonning eye
party_size_description : None	party_size_description : None	party_size_description : None
city · None	seen slots vs. slot entities	city : None
city: None timerange: in 2 minutes	city : None timerange : in 2 minutes	city: None timerange: ten in 2 minutes
country: None	country: None	country: None
sort : None	sort : None	sort : None
spatial_relation : None	spatial_relation : None	spatial_relation : None
state : None	state : None	state : None
test s	ample ⇒ how cold will it be here in 1 sec	
	unseen slots vs. slot entities	
condition_temperature : cold	condition_temperature : cold	condition_temperature : cold
current_location :here	current_location : None	current_location : None
condition_description : None	condition_description : None	condition_description : None
geographic_poi : None	geographic_poi : None seen slots vs. slot entities	geographic_poi : None
timerange: in 1 second	timerange: in 1 second	timerange: in 1 second
state : None	state : None	state : None
city: None	city: None	city: None
country: None	country: None	country: None
spatial_relation : None	spatial_relation : None	spatial_relation : None
te	st sample ⇒ will it get warmer in czechia	1
condition_temperature : warmer	unseen slots vs. slot entities condition_temperature : warmer	condition temperature : wermer
current_location : None	current_location : None	condition_temperature : warmer current_location : None
condition_description : None	condition_description : None	condition_description : None
geographic_poi : None	geographic_poi : None	geographic_poi : None
	seen slots vs. slot entities	
timerange : None	timerange : None	timerange : None
state :None	state :None	state :None
city: None	city : None	city : None
country : czechia	country : czechia	country : czechia
spatial_relation : None test sample	spatial_relation : None ⇒ tell me if it ll be freezing next month in a	spatial_relation : None
tesi sampie	⇒ tell me if it ll be freezing next month in unseen slots vs. slot entities	mode Island
condition_temperature : freezing	condition_temperature : freezing	condition_temperature : None
current_location : None	current_location : None	current location : None
condition_description : None	condition_description : None	condition_description : None
geographic_poi: None	geographic poi : None	geographic_poi : None
	seen slots vs. slot entities	
timerange: next month	timerange: next month	timerange: next month
state : rhode island	state : rhode island	state : rhode island
city : None	city : None	city : None
country: None	country: None	country: None
spatial_relation : None test so	spatial_relation : None symple ⇒ when will it be temperate in lans	spatial_relation : None
test se	umple ⇒ when will it be temperate in lans unseen slots vs. slot entities	ioiu
condition_temperature : temperate	condition temperature : temperate	condition_temperature : None
	current_location : None	current location : None
		condition_description : None
current_location : None		
current_location : None condition_description : None	condition_description : None geographic_poi : None	geographic_poi: None
current_location : None condition_description : None geographic_poi : None	condition_description : None geographic_poi : None seen slots vs. slot entities	geographic_poi : None
current_location : None condition_description : None geographic_poi : None timerange : None	condition_description : None geographic_poi : None seen slots vs. slot entities timerange : None	geographic_poi : None timerange : None
current_location : None condition_description : None geographic_poi : None timerange : None state : None	condition_description: None geographic_poi: None seen slots vs. slot entities timerange: None state: None	geographic_poi : None timerange : None state : None
current_location : None condition_description : None geographic_poi : None timerange : None state : None city : lansford	condition_description: None geographic_poi: None seen slots vs. slot entities timerange: None state: None city: lansford	geographic_poi : None timerange : None state : None city : lansford
current_location : None condition_description : None geographic_poi : None timerange : None state : None city : lansford country : None	condition_description: None geographic_poi: None seen slots vs. slot entities timerange: None state: None city: lansford country: None	geographic_poi : None timerange : None state : None city : lansford country : None
current_location : None condition_description : None geographic_poi : None timerange : None state : None city : lansford country : None spatial_relation : None	condition_description: None geographic_poi: None seen slots vs. slot entities timerange: None state: None city: lansford country: None spatial_relation: None	geographic_poi : None timerange : None state : None city : lansford country : None spatial_relation : None
current_location : None condition_description : None geographic_poi : None timerange : None state : None city : lansford country : None spatial_relation : None	condition_description: None geographic_poi: None seen slots vs. slot entities timerange: None state: None city: lansford country: None spatial_relation: None t sample is maalaea has chillier weather	geographic_poi : None timerange : None state : None city : lansford country : None spatial_relation : None
current_location : None condition_description : None geographic_poi : None geographic_poi : None timerange : None state : None city : lansford country : None spatial_relation : None	condition_description: None geographic_poi: None seen slots vs. slot entities timerange: None state: None city: lansford country: None spatial_relation: None t sample ⇒ is maalaea has chillier weathe unseen slots vs. slot entities	geographic_poi : None timerange : None state : None city : lansford country : None spatial_relation : None
current_location : None condition_description : None geographic_poi : None timerange : None state : None city : lansford country : None spatial_relation : None tes condition_temperature : chillier	condition_description: None geographic_poi: None seen slots vs. slot entities timerange: None state: None city: lansford country: None spatial_relation: None t sample \(\Rightarrow \) is maalaea has chillier weathe unseen slots vs. slot entities condition_temperature: chillier	geographic_poi: None timerange: None state: None city: lansford country: None spatial_relation: None r condition_temperature: None
current_location : None condition_description : None geographic_poi : None timerange : None state : None city : lansford country : None spatial_relation : None	condition_description: None geographic_poi: None seen slots vs. slot entities timerange: None state: None city: lansford country: None spatial_relation: None t sample ⇒ is maalaea has chillier weathe unseen slots vs. slot entities	geographic_poi : None timerange : None state : None city : lansford country : None spatial_relation : None
current_location : None condition_description : None geographic_poi : None state : None state : None city : lansford country : None spatial_relation : None tes condition_temperature : chillier current_location : None condition_description : None	condition_description: None geographic_poi: None seen slots vs. slot entities timerange: None state: None city: lansford country: None spatial_relation: None t sample ⇒ is maalaea has chillier weathe unseen slots vs. slot entities condition_temperature: chillier current_location: None condition_description: None	geographic_poi : None timerange : None state : None city : lansford country : None spatial_relation : None cr condition_temperature : None current_location : None condition_description : None
current_location : None condition_description : None geographic_poi : None geographic_poi : None state : None state : None city : lansford country : None spatial_relation : None tes condition_temperature : chillier current_location : None condition_description : None	condition_description: None geographic_poi: None seen slots vs. slot entities timerange: None state: None state: None city: lansford country: None spatial_relation: None r sample	geographic_poi: None timerange: None state: None city: lansford country: None spatial_relation: None er condition_temperature: None current_location: None
current_location : None condition_description : None geographic_poi : None timerange : None state : None city : lansford country : None spatial_relation : None tes condition_temperature : chillier current_location : None condition_temperature : None condition_temperature : None current_location : None condition_tescription : None geographic_poi : None timerange : None	condition_description: None geographic_poi: None seen slots vs. slot entities timerange: None state: None city: lansford country: None spatial_relation: None t sample ⇒ is maalaea has chillier weathe unseen slots vs. slot entities condition_temperature: chillier current_location: None condition_description: None geographic_poi: None seen slots vs. slot entities timerange: None	geographic_poi : None timerange : None state : None city : lansford country : None spatial_relation : None cr condition_temperature : None current_location : None condition_description : None geographic_poi : None timerange : None
current_location : None condition_description : None geographic_poi : None timerange : None state : None city : lansford country : None spatial_relation : None tes condition_temperature : chillier current_location : None condition_description : None geographic_poi : None timerange : None state : None timerange : None state : None	condition_description: None geographic_poi: None ween slots vs. slot entities timerange: None state: None state: None city: lansford country: None spatial_relation: None t sample is maalaea has chillier weathe unseen slots vs. slot entities condition_temperature: chillier current_location: None condition_description: None geographic_poi: None state: None	geographic_poi : None timerange : None state : None city : lansford country : None spatial_relation : None r condition_temperature : None current_location : None condition_description : None geographic_poi : None timerange : None state : None
current_location: None condition_description: None geographic_poi: None timerange: None state: None city: lansford country: None spatial_relation: None tes condition_temperature: chillier current_location: None condition_description: None geographic_poi: None timerange: None state: None city: maalaea	condition_description: None geographic_poi: None seen_slots vs. slot entities timerange: None state: None state: None city: lansford country: None spatial_relation: None t sample is maalaea has chillier weathe unseen_slots vs. slot entities condition_temperature: chillier current_location: None condition_description: None geographic_poi: None seen_slots vs. slot entities timerange: None state: None state: None state: None city: maalaea	geographic_poi : None timerange : None state : None city : lansford country : None spatial_relation : None or condition_temperature : None current_location : None geographic_poi : None timerange : None timerange : None state : None city : None city : None
current_location : None condition_description : None geographic_poi : None geographic_poi : None timerange : None state : None city : lansford country : None spatial_relation : None tes condition_temperature : chillier current_location : None	condition_description: None geographic_poi: None ween slots vs. slot entities timerange: None state: None state: None city: lansford country: None spatial_relation: None t sample is maalaea has chillier weathe unseen slots vs. slot entities condition_temperature: chillier current_location: None condition_description: None geographic_poi: None state: None	geographic_poi : None timerange : None state : None city : lansford country : None spatial_relation : None cr condition_temperature : None current_location : None condition_description : None geographic_poi : None timerange : None state : None

Table 11: Iterative label set semantics inference (ILSSI) prediction examples from SNIPS dataset with BookRestaurant, GetWeather as target domain, respectively.

T4 D :	SNIPS	p. m.
Target Domain AddToPlaylist	Unseen Slots	Seen Slots
·	entity_name, playlist_owner party_size_description, restaurant_type, poi, served_dish,	artist, playlist, music_item
BookRestaurant	party_size_number, cuisine, facility, restaurant_name	city, spatial_relation, state, sort, timeRange, country
GetWeather	condition_description, current_location, condition_temperature,	country, spatial_relation, state, timeRange, city
	geographic_poi	
PlayMusic	track, service, album, year, genre	artist, music_item, sort, playlist
RateBook	object_select, rating_unit, rating_value, best_rating, object_part_of_series_type	object_name, object_type
SearchCreativeWork	object_part_or_series_type	object_type, object_name
FindScreeningEvent	object_location_type, movie_type, location_name, movie_name	object_type, timeRange, 'spatial_relation'
	ATIS	
Target Domain	Unseen Slots	Seen Slots
Abbreviation	booking_class, meal_code, days_code	meal, airline_code, class_type, airport_code, mod, fromloc.city_naurirraft_code, fare_basis_code, toloc.city_name', restriction_code, airline_name
Airfare		flight_number, fare_amount, arrive_date.date_relative, flight_time, cost_relative, fromloc.city_name, return_date.day_number, toloc.city_name, depart_date.day_number, toloc.city_name, depart_date.day_number, toloc.airport_name, flight_mod, arrive_date.day_name, depart_date.date_relative, conn depart_time.time_relative, stoploc.city_name, toloc.airport_name, airline_name, arrive_time.time_relative, arrive_date.day_number, economy, arrive_time.time, depart_time.period_mod, depart_date.date_name, return_date.date.relative, return_date.month_name, aircraft_code, meal, fromloc.airport_code, arrive_date.month_name fromloc.state_name, flight_stop, or, fromloc.airport_name, depart_date.month_name, toloc.state_code, depart_time.time, class_type_airline_code, toloc.airport_code, round_trip, depart_date.day_relative, depart_time.period_of_day, return_date.day_name, fromloc.state_code, depart_date.year, flight_day_name, flogh_day_name, flogh_day_na
Airline		depart_time.time, mod, flight_stop, toloc.state_code, fromloc.city_n city_name, airport_name, flight_days, flight_number, arrive_time.period_of_day, connect, airline_code, cost_relative, depart_time.period_of_day, fromloc.airport_code, fromloc.airport_name, depart_time.start_time, arrive_date.month_n depart_time.end_time, arrive_time.time, toloc.city_name, class_tyfromloc.state_code, toloc.airport_name, depart_date.day_number, depart_date.day_number, depart_date.day_number, depart_date.day_name, stoploc.city_name round_trip, depart_date.today_relative, depart_date.date_relative, toloc.state_name, aircraft_code
Flight	stoploc.airport_code, stoploc.state_code, flight, return_time.period_mod, compartment, return_time.period_of_day, toloc.country_name, arrive_time.end_time, stoploc.airport_name, arrive_time.period_mod, arrive_date.today_relative, return_date.today_relative, arrive_time.start_time	mod, fare_amount, depart_date.month_name, day_name, airport_nz toloc.city_name, arrive_time.time_relative, cost_relative, flight_tim flight_number, flight_mod, period_of_day, or, fare_basis_code, depart_date.year, fromloc.city_name, depart_date.day_name, toloc.airport_code, return_date.date_relative, arrive_date.date_relativence
Ground Service	day_number, today_relative, time, time_relative, month_name	depart_date.day_number, day_name, toloc.airport_name, airport_cdepart_date.date_relative, flight_time, state_code, city_name, depart_date.month_name, toloc.city_name, airport_name, period_of_day, transport_type, fromloc.airport_name
Others	-	airport_name, fight_time, toloc.state_code, fromloc.state_name, depart_date.day_number, round_trip, flight_number, airport_name, fare_amount, flight_days, toloc.airport_nam stoploc.city_name, fare_amount, flight_days, toloc.airport_nam stoploc.city_name, toloc.city_name, depart_date.today_relative, transport_type, economy, aircraft_code, toloc.state_name, arrive_date.month_name, cost_relative, city_name, restriction_code toloc.airport_code, flight_mod, state_code, fromloc.airport_code, n meal_depart_date.date_relative, meal_description, depart_date.month_name, arrive_time.time_relative, arrive_date.day_number, airline_code, depart_time.time, depart_date.day_name, depart_time.time_relative, arrive_date.day_name, class_type, or, fromloc.city_name, arrive_time.time, flight_stop, fare_basis_code, state_name, airline_name, depart_time.period_of_day
	MIT_corpus	
Target Domain	Unseen Slots	Seen Slots
Movie	-	director, ratings_average, plot, rating, title, trailer, actor, review, yea genre, character, song, quote, opinion, award, origin, soundtrack, character_name, relationship
		year, director, actor, song, title, rating, quote, trailer, plot, opinion,

SGD		
Target Domain	Unseen Slots	Seen Slots
Buses	origin_airport, destination_city, origin_city, from_station, to_location, destination_airport, fare, origin, from_city, from_location, origin_airport_name, origin_station_name, to_city, outbound_arrival_time, departure_time, destination_airport_name, outbound_departure_time, to_station, destination_station_name, leaving_time, inbound_departure_time	venue, percent_rating, street_address, price, address, destination, movie_title, leaving_date, alarm_time, date, return_date, pickup_city, time, average_rating, rating, alarm_name, attraction_name, phone_number, check_in_date, city, event_name, start_date, hotel_name, pickup_date, place_name, category, price_per_ticket, venue_address, departure_date, price_per_night
Events	genre, cast, humidity, temperature, event_date, starring, city_of_event, director, available_start_time, address_of_location, title, event_location, available_end_time, wind, subcategory, cuisine, artist, account_balance, album, precipitation, song_name, directed_by, aggregate_rating	rating, movie_title, destination, balance, wait_time, leaving_date, attraction_name, hotel_name, return_date, venue_address, pickup_date, ride_fare, end_date, date, departure_date, time, city, phone_number, category, pickup_time, price_per_day, street_address, venue, start_date, event_name, approximate_ride_duration, movie_name, address, average_rating, price_per_ticket, pickup_location, percent_rating, price_per_night, place_name
Homes	area	dropoff_date, start_date, total_price, ride_fare, destination, pickup_time, pickup_location, phone_number, address, balance, rent, price, pickup_date, alarm_time, approximate_ride_duration, alarm_name, visit_date, wait_time, property_name
Rental Cars	check_out_date, location, car_name	pickup_city, total_price, pickup_date, start_date, city, price_per_night, dropoff_date, average_rating, end_date, rent, destination, pickup_location, phone_number, attraction_name, address, property_name, movie_name, pickup_time, street_address, hotel_name, check_in_date, price_per_day, leaving_date, visit_date, rating

Table 12: Unseen and seen slots in different domains of SNIPS, ATIS, MIT_corpus, and SGD dataset, respectively. The evaluation paradigm is that adopting each single domain as target or test domain and the remainder of domains as training domains in the dataset. '-' denotes no slot type exists.