# XF2T: Cross-lingual Fact-to-Text Generation for Low-Resource Languages

# Shivprasad Sagare, Tushar Abhishek, Bhavyajeet Singh, Anubhav Sharma Manish Gupta and Vasudeva Varma

IIIT-Hyderabad, India

{shivprasad.sagare,tushar.abhishek}@research.iiit.ac.in
{bhavyajeet.singh,anubhav.sharma}@research.iiit.ac.in
{manish.gupta,vv}@iiit.ac.in

#### Abstract

Multiple business scenarios require an automated generation of descriptive humanreadable text from structured input data. This has resulted into substantial work on fact-totext generation systems recently. Unfortunately, previous work on fact-to-text (F2T) generation has focused primarily on English mainly due to the high availability of relevant datasets. Only recently, the problem of crosslingual fact-to-text (XF2T) was proposed for generation across multiple languages alongwith a dataset, XALIGN for eight languages. However, there has been no rigorous work on the actual XF2T generation problem. We extend XALIGN dataset with annotated data for four more languages: Punjabi, Malayalam, Assamese and Oriya. We conduct an extensive study using popular Transformer-based text generation models on our extended multilingual dataset, which we call XALIGNV2. Further, we investigate the performance of different text generation strategies: multiple variations of pretraining, fact-aware embeddings and structure-aware input encoding. Our extensive experiments show that a multi-lingual mT5 model which uses fact-aware embeddings with structure-aware input encoding leads to best results (30.90 BLEU, 55.12 METEOR and 59.17 chrF++) across the twelve languages. We make our code and dataset publicly available<sup>1</sup>, and hope that this will help advance further research in this critical area.

## 1 Introduction

Fact-to-text (F2T) is a natural language generation (NLG) task where input is structured data (like facts<sup>2</sup>) and output is its natural language description. F2T systems have been shown to be effective in many applications like automated dialog

<sup>1</sup>https://github.com/blitzprecision/ XAlignV2

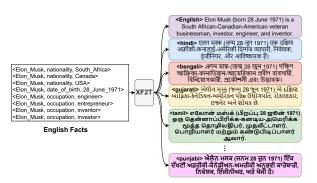


Figure 1: XF2T example from XALIGNV2: Generating English, Hindi, Bengali, Gujarati, Tamil and Punjabi sentences to capture semantics from English facts.

systems (Wen et al., 2016), domain-specific chatbots (Novikova et al., 2017), open domain question answering (Chen et al., 2020), authoring sports reports (Chen and Mooney, 2008), financial reports (Plachouras et al., 2016), news reports (Leppänen et al., 2017), etc. Recently, several English F2T systems have been proposed, but lack of training data in low-resource languages (LRLs) implies that there are hardly any such systems for LRLs.

Across many business domains, there is abundance of facts (or key-value stores) in English, and consumers want to access that information in their own regional languages. For example, users want product descriptions, weather report, match report, financial report in various LRLs. Another related problem is to automatically populate first sentence for LRL Wikipedia pages using facts from English Wikidata. If such facts were in LRLs and there were models to do F2T in those LRLs, we could leverage those. However, neither exist. Even LRL facts on Wikidata are very sparse. Another approach could be to do F2T in English and then translate the output to LRLs. But our experiments show that this leads to poor quality primarily due to lack of robust translation systems for LRLs.

Specifically, we focus on the F2T problem of

<sup>&</sup>lt;sup>2</sup>A fact is a triple composed of subject, relation and object.

Dataset	Languages	A/M	I	F/I	P	T	X-Lingual
WikiBio	en	Α	728K	19.70	1740	26.1	No
E2E	en	М	50K	5.43	945	20.1	No
WebNLG 2017	en	М	25K	2.95	373	22.7	No
fr-de Bio	fr, de	A	170K, 50K	8.60, 12.6	1331, 1267	29.5, 26.4	No
TREX	en	A	6.4M	1.77	642	79.8	No
WebNLG 2020	en, ru	М	40K, 17K	2.68, 2.55	372, 226	23.7	Yes
KELM	en	A	8M	2.02	663	21.2	No
WITA	en	A	55K	3.00	640	18.8	No
WikiTableT	en	A	1.5M	51.90	3K	115.9	No
GenWiki	en	A	1.3M	1.95	290	21.5	No
XALIGN	en + 7 LR	A	0.45M	2.02	367	19.8	Yes
XALIGNV2	en + 11 LR	A	0.55M	1.98	374	19.7	Yes

Table 1: Statistics of popular Fact-to-Text datasets: WikiBio (Lebret et al., 2016), E2E (Novikova et al., 2017), WebNLG 2017 (Gardent et al., 2017), WebNLG 2020 (Ferreira et al., 2020), fr-de Bio (Nema et al., 2018), KELM (Agarwal et al., 2021), WITA (Fu et al., 2020), WikiTableT (Chen et al., 2021), GenWiki (Jin et al., 2020), TREX (Elsahar et al., 2018), XAlign (Abhishek et al., 2022), and XALIGNV2 (ours). Alignment method could be A (automatic) or M (manual). |I|=number of instances. F/I=number of facts per instance. |P|=number of unique relations. |T|=average number of tokens per instance.

generating LRL person biographies (like a sentence on Wikipedia page) from English Wikidata facts. While millions of English person entities exist on Wikidata, there are a total of only 168K (nonunique) person Wikidata entries across 11 LRLs of our interest. As an extreme, Assamese has only 1.7K person entries! Even worse, average number of facts per entity on Wikidata in LRLs (10.39) is less than half of that of English (22.8). Monolingual F2T for LRLs suffers from lack of training data. Translating English output (using English F2T) to LRLs leads to poor results. This necessitates us to build cross-lingual F2T generation (XF2T) systems, wherein the input is a set of English facts and output is a sentence capturing the fact-semantics in the specified LR language, as introduced in our previous work (Abhishek et al., 2022).

In (Abhishek et al., 2022), we proposed transfer learning and distance supervision based methods for cross-lingual alignment for aligning English Wikidata facts with equivalent text from LRL Wikipedia pages. In that paper, we used such alignment methods to contribute the XALIGN dataset which consists of sentences from LR language Wikipedia aligned with English fact triples from Wikidata. It contains data for the following eight languages: Hindi (hi), Telugu (te), Bengali (bn), Gujarati (gu), Marathi (mr), Kannada (kn), Tamil (ta) and English (en). In that paper, we focused on dataset creation and not much on the XF2T task. In this paper, we extend this dataset to four more LR languages: Punjabi (pa), Malayalam (ml), Assamese (as) and Oriya (or). Fig. 1 shows an XF2T example from our extended dataset, XALIGNV2. Further, we rigorously investigate models for the

XF2T problem. First, we experiment with standard existing Transformer-based multi-lingual encoderdecoder models like the vanilla Transformer, IndicBART and mT5. Next, we explore performance across various training setups: bi-lingual, translateoutput, translate-input and multi-lingual. Further, we systematically explore various strategies for improving XF2T generation like multi-lingual datato-text pre-training, fact-aware embeddings, and structure-aware encoding. Overall, we make the following contributions in this work.

- We extend the XALIGN dataset with annotated XF2T data corresponding to four more LR languages, leading to a new dataset, XALIGNV2.
- We rigorously experiment with multiple encoder-decoder models, training setups, pretraining methods, and input representations toward building a robust XF2T system.
- We find that a multi-lingual mT5 model which uses fact-aware embeddings along with structure-aware input encoding leads to best results. Our best small-scale model achieves an average BLEU of 29.27, METEOR of 53.64, and chrF++ of 57.30 for XF2T across 12 languages. We make the code and dataset publicly available<sup>1</sup>.

## 2 Related Work

Multi-lingual and Cross-lingual NLG: Recently there has been a lot of work on multi-lingual and cross-lingual NLG tasks like machine translation (Chi et al., 2021; Liu et al., 2020), question generation (Chi et al., 2020; Mitra et al., 2021), news title generation (Liang et al., 2020), and summarization (Zhu et al., 2019; Taunk et al., 2023) thanks to models like XNLG (Chi et al., 2020), mBART (Liu et al., 2020), mT5 (Xue et al., 2021), etc. In this work, we investigate effectiveness of multiple modeling techniques for the XF2T task. Further, from a knowledge graph (KG) and text linking perspective, our work is related to tasks like entity linking (link mention in a sentence to a KG entity) (Botha et al., 2020) and fact linking (linking sentence to a set of facts) (Kolluru et al., 2021). As against this, XF2T is the problem of generating a sentence given a set of facts. XF2T is also related to graph-to-text (Ribeiro et al., 2021) where our fact triples about an entity can be mapped to a star-like graph, but no cross-lingual graph-to-text methods exist unfortunately.

F2T Datasets: Several F2T datasets have been proposed in the literature: WikiBio (Lebret et al., 2016), E2E (Novikova et al., 2017), WebNLG 2017 (Gardent et al., 2017), WebNLG 2020 (Ferreira et al., 2020), fr-de Bio (Nema et al., 2018), KELM (Agarwal et al., 2021), WITA (Fu et al., 2020), WikiTableT (Chen et al., 2021), Gen-Wiki (Jin et al., 2020), TREX (Elsahar et al., 2018) and XAlign (Abhishek et al., 2022). These datasets contain text from various domains like people, sports, restaurants, airports, politicians, artists, etc. Also, these datasets vary widely in terms of statistics like the number of instances, number of facts per instance, number of unique relations and average number of tokens per instance. All of these are English only except fr-de Bio (which has French and German), WebNLG 2020 (which has English and Russian) and XAlign (which has English and 7 other LR languages). Both fr-de Bio and WebNLG 2020 propose multi-lingual but not cross-lingual F2T tasks. Unlike other datasets, XALIGN and our dataset, XALIGNV2 are cross-lingual. Our proposed dataset, XALIGNV2, contains 12 languages, has 0.55M instances, 374 unique relations, avg 19.7 tokens/instance and avg 1.98 facts/instance. Table 1 shows basic statistics of popular F2T datasets.

**F2T Generation**: Training F2T models requires aligned data with adequate content overlap. Some previous studies like WebNLG (Gardent et al., 2017) collected aligned data by crowdsourcing, while others have performed automatic alignment by heuristics like TF-IDF. In (Abhishek et al., 2022), we explored two unsupervised methods to perform a cross-lingual alignment. We leverage the

"transfer learning from Natural Language Inference task" based method for this work.

Initial F2T methods were template-based and were therefore proposed on domain-specific data like medical (Bontcheva and Wilks, 2004), cooking (Cimiano et al., 2013), person (Duma and Klein, 2013), etc. They align entities in RDF triples with entities mentioned in sentences, extract templates from the aligned sentences, and use templates to generate sentences given facts for new entities. Template-based methods are brittle and do not generalize well. Recently, Seq-2-seq neural methods (Lebret et al., 2016; Mei et al., 2016) have become popular for F2T. These include vanilla LSTMs (Vougiouklis et al., 2018), LSTM encoder-decoder model with copy mechanism (Shahidi et al., 2020), LSTMs with hierarchical attentive encoder (Nema et al., 2018), pretrained Transformer based models (Ribeiro et al., 2021) like BART (Lewis et al., 2020) and T5 (Raffel et al., 2020). Vougiouklis et al. (2018) proposed a method which uses feedforward neural networks to encode RDF triples and concatenate them as the input of the LSTM decoder. Variations of LSTM encoder-decoder model with copy mechanism (Shahidi et al., 2020) or with hierarchical attentive encoder (Nema et al., 2018) have also been proposed. Recently, pretrained Transformer based models like BART (Lewis et al., 2020) and T5 (Raffel et al., 2020) have been applied for monolingual English Fact-to-Text (Ribeiro et al., 2021).

Richer encoding of the input triples has also been investigated using a combination of graph convolutional networks and Transformers (Zhao et al., 2020), triple hierarchical attention networks (Chen et al., 2020), or Transformer networks with special fact-aware input embeddings (Chen et al., 2020). Some recent work also explores specific F2T settings like plan generation when the order of occurrence of facts in text is available (Zhao et al., 2020) or partially aligned F2T when the text covers more facts than those mentioned in the input (Fu et al., 2020). However, all of these methods focus on English fact to text only. Only recently, we proposed the XF2T problem in our previous paper Abhishek et al. (2022) but in that work, our focus was on problem formulation and dataset contribution. In this paper, we extensively evaluate multiple methods for the XF2T generation task.

	IVI	Tra	in+Validation	n		Manı	ally I	Labeled Test	
	1.41	II	ITI	IFI	κ	A	II	ITI	IFI
hi	75K	57K	25.3/5/99	2.0	0.81	4	842	11.1/5/24	2.1
mr	50K	19K	20.4/5/94	2.2	0.61	4	736	12.7/6/40	2.1
te	61K	24K	15.6/5/97	1.7	0.56	2	734	9.7/5/30	2.2
ta	121K	57K	16.7/5/97	1.8	0.76	2	656	9.5/5/24	1.9
en	104K	133K	20.2/4/86	2.2	0.74	4	470	17.5/8/61	2.7
gu	35K	9K	23.4/5/99	1.8	0.50	3	530	12.7/6/31	2.1
bn	131K	121K	19.3/5/99	2.0	0.64	2	792	8.7/5/24	1.6
kn	88K	25K	19.3/5/99	1.9	0.54	4	642	10.4/6/45	2.2
pa	59K	30K	32.1/5/99	2.1	0.54	3	529	13.4/5/45	2.4
as	27K	9K	19.23/5/99	1.6	-	1	637	16.22/5/72	2.2
or	28K	14K	16.88/5/99	1.7	-	2	242	13.45/7/30	2.6
ml	146K	55K	15.7/5/98	1.9	0.52	2	615	9.2/6/24	1.8

Table 2: Basic Statistics of XALIGNV2. |I|=# instances, |T|=avg/min/max word count, |F|=avg #facts, |V|=Vocab. size,  $\kappa=Kappa$  score, |A|=#annotators. For Train+Validation, min and max fact count is 1 and 10 resp across languages.<sup>4</sup>

## **3** XALIGNV2: Data Collection, Pre-processing and Alignment

Data Collection and Pre-processing: We start by gathering a list of ~95K person entities from Wikidata each of which has a link to a corresponding Wikipedia page in at least one of our 11 LR languages. This leads to a dataset D where every instance  $d_i$  is a tuple (entityID, English Wikidata facts, LRL, LRL Wikipedia URL for the entityID>. We extract facts (in English) from the 20201221 WikiData dump for each entity in D using the Wiki-Data API<sup>3</sup>. We gathered facts corresponding to only the following Wikidata property (or relation) types that capture most useful factual information for person entities: WikibaseItem, Time, Quantity, and Monolingualtext. We retain any supporting information associated with the fact triple as a fact qualifier. This leads to overall  $\sim 0.55M$  data instances across all the 12 languages. Also, for each language, we gather sentences (along with section information) from 20210520 Wikipedia XML dump using same pre-processing steps as described in (Abhishek et al., 2022).

**Fact-to-Text Alignment**: For every (entity e, language l) pair, the pre-processed dataset has a set  $F_{el}$ of English Wikidata facts and a set of Wikipedia sentences  $S_{el}$  in that language. Next, we use a twostage automatic aligner as proposed in (Abhishek et al., 2022) to associate a sentence in  $S_{el}$  with a subset of facts from  $F_{el}$ . We run this aligner for the new four LR languages to obtain the corresponding Train+Validation part of XALIGNV2.

#### **Manual Annotations for Ground-Truth Data:**

We need manually annotated data for evaluation of our XF2T generation. Again, we follow the same procedure as outlined in (Abhishek et al., 2022) to get annotations for the new four languages in XALIGNV2. Detailed annotation guidelines are also mentioned here<sup>1</sup>. Our annotator pool is selected from the National Register of Translators<sup>5</sup>. Annotators were in age range 25 to 40 years; 46% females and 54% males; occupations varied as linguists, editors, translators, freelancers; qualifications varied as BA, MA, MSc, LLB, PhD. We report details of this test part of our XALIGNV2 dataset in Table 2. On average, a sentence can be verbalized using ~2 fact triples.

**XALIGNV2 Dataset Analysis**: Table 2 shows the dataset statistics. Figs. 2 and 3 show fact count distribution. We observe that a large percent of sentences contain more than one fact across languages. Also, the distribution is similar across languages and data subsets. Finally, Table 3 shows top 10 frequent fact relations across all the languages.

## 4 XF2T Approaches

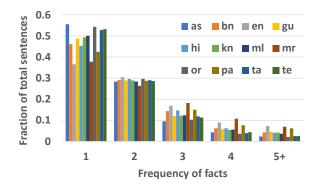
In this section, we first discuss our input representation. Next, we discuss various Transformerbased methods, different training setups, multiple pretraining methods, and discussion on fact-aware embeddings.

Structure-aware Input encoding: Each input instance consists of multiple facts F $\{f_1, f_2, \ldots, f_n\}$  and a section title t. A fact  $f_i$ is a tuple composed of subject  $s_i$ , relation  $r_i$ , object  $o_i$  and m qualifiers  $Q = q_1, q_2, \ldots, q_m$ . Each qualifier provides more information about the fact. Each of the qualifiers  $\{q_j\}_{j=1}^m$  can be linked to the fact using a fact-level property which we call as qualifier relation  $qr_i$ . For example, consider the sentence: "Narendra Modi was the Chief Minister of Gujarat from 7 October 2001 to 22 May 2014, preceded by Keshubhai Patel and succeeded by Anandiben Patel." This can be represented by a fact where subject is "Narendra Modi", relation is "position held", object is "Chief Minister of Gujarat" and there are 4 qualifiers each with their qualifier relations as follows: (1)  $q_1$ ="7 October 2001",  $qr_1$ ="start time", (2)  $q_2$ ="22 May 2014",  $qr_2$ ="end time", (3)  $q_3$ ="Keshubhai Patel",  $qr_3$ ="replaces", and (4)  $q_4$ ="Anandiben Patel",  $qr_4$ ="replaced by".

<sup>&</sup>lt;sup>3</sup>https://query.wikidata.org/

<sup>&</sup>lt;sup>4</sup>For or,  $\kappa$  is not reported since we did not get redundant judgments done due to lack of available annotators. For as,  $\kappa$  is not reported since we had only one annotator.

<sup>&</sup>lt;sup>5</sup>https://www.ntm.org.in/languages/ english/nrtdb.aspx



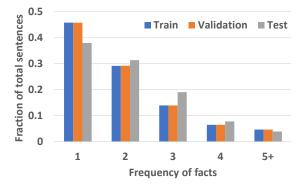


Figure 2: Fact Count Distribution across languages

Figure 3: Fact Count Distribution across data subsets

hi	occupation, date of birth, position held, cast member, country of citizenship, award received, place of birth, date of death, educated at, languages spoken
	written or signed
mr	occupation, date of birth, position held, date of death, country of citizenship, place of birth, member of sports team, member of political party, cast member,
	award received
te	occupation, date of birth, position held, cast member, date of death, place of birth, award received, member of political party, country of citizenship, educated
	at
ta	occupation, position held, date of birth, cast member, country of citizenship, educated at, place of birth, date of death, award received, member of political
	party
en	occupation, date of birth, position held, country of citizenship, educated at, date of death, award received, place of birth, member of sports team, member of
	political party
gu	occupation, date of birth, cast member, position held, award received, date of death, languages spoken written or signed, place of birth, author, country of
	citizenship
bn	occupation, date of birth, country of citizenship, cast member, member of sports team, date of death, educated at, place of birth, position held, award received
kn	occupation, cast member, date of birth, award received, position held, date of death, performer, place of birth, author, educated at
pa	occupation, date of birth, place of birth, date of death, cast member, country of citizenship, educated at, award received, languages spoken, written or signed,
	position held
as	occupation, date of birth, cast member, position held, date of death, place of birth, country of citizenship, educated at, award received, member of political
	party
or	occupation, date of birth, position held, cast member, member of political party, place of birth, date of death, award received, languages spoken, written or
	signed, educated at
ml	occupation, cast member, position held, date of birth, educated at, award received, date of death, place of birth, author, employer

Table 3: Top-10 frequent fact relations across languages.

Each fact  $f_i$  is encoded as a string and the overall input consists of a concatenation of such strings across all facts in F. The string representation for a fact  $f_i$  is " $\langle S \rangle s_i \langle R \rangle r_i \langle O \rangle o_i \langle R \rangle q r_{i_1} \langle O \rangle q_{i_1} \langle R \rangle q r_{i_2} \langle O \rangle q_{i_2} \dots \langle R \rangle q r_{i_m} \langle O \rangle q_{i_m}$ " where  $\langle S \rangle$ ,  $\langle R \rangle$ ,  $\langle O \rangle$  are special tokens. Finally, the overall input with n facts is obtained as follows: "generate [language]  $f_1 f_2$  $\dots f_n \langle T \rangle [t]$ " where "[language]" is one of our 12 languages,  $\langle T \rangle$  is the section title delimiter token, and t is the section title.

**Standard Transformer-based Models**: For XF2T generation, we train multiple popular multilingual text generation models on Train+Validation part of our XALIGN dataset. We use a basic Transformer model, mT5-small, and the IndicBART (Dabre et al., 2021) for the XF2T task. We do not experiment with mBART (Liu et al., 2020) and Muril (Khanuja et al., 2021) since their small sized model checkpoints are not publicly available. We train these models in a multi-lingual cross-lingual manner. Thus, we train a single model using training data across languages without any need for translation.

**Bi-lingual, Multi-lingual & Translation models**: Next, we experiment with different training setups. We first build bilingual models, where input is in English and output could be in any of the 12 languages. A drawback with this approach is the need to maintain one model per language which is cumbersome.

Further, we also train two translation based models. In the "translate-output" setting, we train a single English-only model which consumes English facts and generates English text. The English output is translated to desired language at test time using IndicTrans (Ramesh et al., 2021). In the "translate-input" setting, English facts are translated to LR language and fed as input to train a single multi-lingual model across all languages. While translating if mapped strings for entities were present in Wikidata they were directly used. A drawback with these approaches is the need for translation at test time.

**Pretraining approaches**: Pretraining has been a standard method to obtain very effective models

even with small amounts of labeled data across several tasks in natural language processing (NLP). Domain and task specific pretraining has been shown to provide further gains (Gururangan et al., 2020). We experiment with the following four pretraining strategies on top of the already pretrained encoder-decoder model before finetuning it on XALIGNV2 dataset. (1) Multi-lingual pretraining: Wang et al. (2021) provide a noisy, but larger corpus (542192 data pairs across 15 categories) crawled from Wikipedia for English F2T task. The dataset is obtained by coupling noisy English Wikipedia data with Wikidata triples. We translate English sentences from the Wikipediabased Wang et al. (2021)'s data to our LR languages. Thus, the multi-lingual pretraining data contains ~6.5M data pairs. For translating sentences, we use IndicTrans (Ramesh et al., 2021). (2) Translation-based pretraining: Translation is a preliminary task for effective cross-lingual NLP. Thus, in this method, we pretrain mT5 on translation data corresponding to English to other language pairs with  $\sim 0.25$  M data instances per language. (3) Two-stage pretraining: This combines the above two methods. In the first stage, we do translationbased pretraining. In the second stage, we perform multi-lingual pretraining. (4) Multi-task pretraining: This method also involves training for both translation as well as XF2T tasks. Unlike the twostage method where pretraining is first done for translation and then for XF2T (multi-lingual pretraining), in this method we perform the two tasks jointly in a multi-task learning setup.

**Fact-aware embeddings**: The input to mT5 consists of token embeddings as well as position embeddings. For XF2T, the input is a bunch of facts. Facts contain semantically separate units each of which play a different role: subject, relation, object. We extend the standard mT5 input with specific (fact-aware) role embeddings. Specifically, we use four role IDs: ROL1 for subject, ROL2 for relation and qualifier relation, ROL3 for object and qualifier tokens, and ROL0 for everything else, as shown in Fig. 4. These are randomly initialized and learned while training. We hope that this explicit indication of the role played by each token in the input facts, will help the model for improved XF2T generation.

We also experimented with (1) separate role embeddings for qualifier relation and qualifier, and (2) adding fact id embeddings, i.e., if the input contains K facts, we have K fact IDs, and all tokens corresponding to a fact gets the same fact ID embedding. However, these did not lead to better results and thus we do not report those results.

### **5** Experiments

#### **Implementation Details for Reproducibility:**

We closely follow Abhishek et al. (2022)'s data-collection and XF2T alignment method for the creation of cross-lingual fact-to-text dataset for four additional languages. All XF2T generation approaches were run on a machine equipped with four 32GB V100 GPUs. For all experiments, we use IndicNLP (Kakwani et al., 2020) to convert the low-resource languages of XALIGNV2 to the unified Devanagari script. All Transformer models have 6 encoder and 6 decoder layers. For Vanilla Transformer, we follow the standard architecture and hyper-parameters suggested by Vaswani et al. (2017). For other methods, we optimize cross entropy loss using AdamW with constant learning rate of 3e-5 with L2-norm weight decay of 0.001, batch size of 20 and dropout of 0.1. We closely follow (Dabre et al., 2021) for finetuning IndicBart.

When applicable, we pretrain for 7 epochs. For multi-lingual pretraining, we use full validation set. In two-stage pretraining, we save best checkpoint of first stage (translation task) on validation set of translation task and use it to initialize model parameters for second stage. For multi-task pretraining, we create new validation set by combining validation set of translation task and XF2T task. We finetune for 30 epochs and use beam search with width of 4.

**Evaluation Metrics**: We use overall BLEU scores (Ramesh et al., 2021) for evaluating the multi-lingual models for English-Indic fact-sentence pairs. Following previous work, we also use METEOR (Banerjee and Lavie, 2005) and chrF++ (Popović, 2017). PARENT (Dhingra et al., 2019) relies on the word overlap between input and the prediction text. Since the input and prediction in XF2T are in different languages, we cannot compute PARENT scores.

## 6 Results and Analysis

Since XF2T is a very recently proposed task, there are not many baseline methods to compare with. In this section, we will present results using methods described in Section 4. Due to lack of space, we show per language results only for our best model,

		Transformer Encoder Layers													
	$\uparrow$	$\uparrow$	$\uparrow$	↑	$\uparrow$	$\uparrow$	↑	1	$\uparrow$	$\uparrow$	$\uparrow$	$\uparrow$	$\uparrow$	$\uparrow$	$\uparrow$
Role-specific Embedding	ROLO	ROLO	ROL1	ROL1	ROL1	ROL2	ROL2	ROL3	ROL3	ROL2	ROL2	ROL3	ROL3	ROLO	ROLO
	+	+	+	+	+	+	+	+	+	+	+	+	+	+	+
Position Embedding	POS1	POS2	POS3	POS4	POS5	POS6	POS7	POS8	POS9	POS10	POS11	POS12	POS13	POS14	POS15
	+	+	+	+	+	+	+	+	+	+	+	+	+	+	+
Token Embedding	generate	hindi	<\$>	Roger	Federer	<r></r>	sport	<0>	Tennis	<r></r>	country	<0>	Switzerland	<t></t>	Career

Figure 4: English facts being passed as input to mT5's encoder with token, position and (fact-aware) role embeddings.

but present language-wise results for other models in the Appendix. For other comparisons and analysis, we show average across all languages while pointing out any interesting per-language insights.

	BLEU	METEOR	chrF++
Vanilla Transformer	21.93	50.21	50.89
IndicBART	23.78	50.80	53.88
mT5	28.13	53.54	57.27

Table 4: XF2T scores on XALIGNV2 test set using standard Transformer-based encoder-decoder models. The best results are highlighted.

	BLEU	METEOR	chrF++
Bi-lingual mT5 (12 models)	25.88	50.91	52.88
Translate-Output mT5 (1 model)	18.91	42.83	49.10
Translate-Input mT5 (1 model)	26.53	52.24	55.32
Multi-lingual mT5 (1 model)	28.13	53.54	57.27

Table 5: XF2T scores on XALIGNV2 test set using bilingual, multi-lingual and translation-based variants of mT5 model. Best results are highlighted.

**Standard Transformer-based Models**: Table 4 shows BLEU results across different (model, metric) combinations using three standard Transformer-based encoder-decoder models. Across the 12 languages, on average for each metric, mT5 performs better than IndicBART, which is better than vanilla Transformer. We observed that IndicBART performed exceptionally well for Bengali but is exceptionally poor on English. Given that mT5 is better on average amongst the three, we perform further experiments using mT5.

No.	Method	BLEU	METEOR	chrF++
1	No pretraining and no fact-aware em- beddings	28.13	53.54	57.27
2	Two-stage Pretraining	27.70	51.87	55.32
3	Multi-task Pretraining	28.45	51.87	55.20
4	Translation-based Pretraining	27.53	50.67	53.71
5	Multi-lingual Pretraining	28.71	53.83	57.58
6	Fact-aware embeddings	29.27	53.64	57.30

Table 6: XF2T scores on XALIGNV2 test set using different pretraining strategies and fact-aware embeddings for the mT5 model. Best results are highlighted. Row 1 is same as last row from Table 5.

**Bi-lingual, Multi-lingual & Translation models:** 

Table 5 shows results when mT5 model is trained using various bi-lingual, multi-lingual and translation-based settings. We observe that across all settings, the initial setting of training a single multi-lingual cross-lingual model is the best on average across all metrics. That said, for Bengali, a bi-lingual model, i.e., a model specifically trained for en $\rightarrow$ bn, is much better<sup>6</sup>. Translate-output and translate-input settings lead to slightly improved models for English and Tamil respectively. On average, translate-output setting performs the worst while the multi-lingual setting performs the best. Although we use the state-of-the-art translation method, we believe low accuracy for translate-output setting is mainly due to poor translation quality.

**Pretraining approaches**: Table 6 (lines 1 to 5) shows results using different pretraining strategies. We observe that multi-lingual pretraining leads to improvements compared to no XF2T specific pretraining across 2 of the 3 metrics. Two-stage pretraining is slightly better than translation-based pretraining but not as good as multi-lingual pretraining. Finally, multi-task performs better than two-stage. For English and Bengali, we found that two-stage pretraining provided best results. However, multilingual pretraining is the best on average across languages, with biggest wins for Malayalam and Oriya.

**Fact-aware embeddings**: Table 6 (line 6) shows that fact-aware embeddings lead to improvements over the vanilla mT5 method without fact-aware embeddings (line 1).

In summary, we note that both the proposed methods (multi-lingual pretraining, fact-aware embedding) lead to improvements over the vanilla mT5. We also experimented with combinations

<sup>&</sup>lt;sup>6</sup>Even later we observe that translation-only pretraining helps improve Bengali performance. We hypothesize this is because of huge influence English has had over Bengali historically.

		Vanilla mT5	5	Multi	-lingual Pret	raining	Fact-	aware embed	ldings
	BLEU	METEOR	chrF++	BLEU	METEOR	chrF++	BLEU	METEOR	chrF++
hi	44.65	68.58	68.49	43.32	68.19	68.21	42.72	67.49	68.03
mr	26.47	56.85	59.17	27.64	56.34	57.74	29.06	55.40	57.97
te	14.46	43.45	52.58	15.94	42.71	52.40	16.21	42.14	51.25
ta	18.37	46.15	57.42	16.68	42.32	54.88	19.07	43.65	56.01
en	46.94	70.60	65.20	46.61	70.45	65.33	48.29	70.75	65.42
gu	22.69	50.31	51.36	21.39	47.98	50.14	23.27	50.00	50.64
bn	40.38	61.71	68.71	50.89	75.62	77.43	49.48	73.03	76.19
kn	10.66	32.58	46.92	11.61	33.00	47.18	11.57	33.44	46.66
ml	26.22	56.71	57.01	27.38	56.63	57.35	29.04	57.15	57.60
pa	26.96	54.82	52.33	26.04	54.17	52.50	28.65	55.19	53.38
or	47.17	67.82	71.20	44.97	66.49	70.64	41.75	63.77	67.96
as	12.61	32.93	36.91	12.00	32.04	37.15	12.16	31.61	36.44
Avg	28.13	53.54	57.27	28.71	53.83	57.58	29.27	53.64	57.30

Table 7: XF2T scores on XALIGNV2 test set using vanilla mT5, multi-lingual pretrained mT5 and mT5 with fact-aware embedding models.

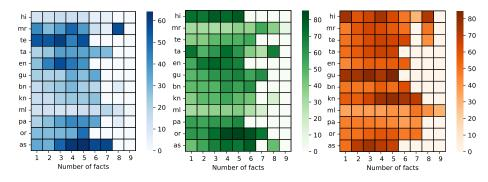


Figure 5: BLEU (left), METEOR (middle) and chrF++ (right) scores for the best model across languages for test instances with a specific number of facts. White cells indicate absence of instances in that cell.

Lang.	Input	Reference Text	Generated Text
hi	generate Hindi <s> Asha Nautiyal <r> member of political party <o> Bharatiya Janata Party <r> date of birth <o> 25 June 1969 <r> occupation <o> politician <r> country of citizenship <o> India <t> introduction</t></o></r></o></r></o></r></o></r></s>		आशा नौटियाल ( जन्म २५ जून, १९६९ ) एक भारतीय राजनीतिज्ञ और भारतीय जनता पार्टी की सदस्य हैं ।
en	generate English <s> Kedarnath Singh <r> date of death <o> 19 March 2018 <r> date of birth <o> 07 July 1934 <r> occupation <o> poet <r> languages spoken, written or signed <o> Hindi <r> country of citizenship <o> India <t> introduction</t></o></r></o></r></o></r></o></r></o></r></s>	Kedarnath Singh ( 7 July 1934 - 19 March 2018 ) was an Indian poet who wrote in Hindi.	Kedarnath Singh ( 7 July 1934 - 19 March 2018 ) was a Hindi poet from Uttar Pradesh, India.
mr	generate Marathi $<\!\!S\!>$ Théodore de Banville $<\!\!R\!>$ date of death $<\!\!O\!>$ 13 March 1891 $<\!\!R\!>$ date of birth $<\!\!O\!>$ 14 March 1823 $<\!\!R\!>$ occupation $<\!\!O\!>$ writer $<\!\!R\!>$ country of citizenship $<\!\!O\!>$ France $<\!\!T\!>$ introduction	थेओदोर दि बॅनव्हिल ( मार्च १४, इ. स. १८२३ – मार्च १३, इ. स. १८९१ ) हा फ्रेंच साहित्यिक होता.	थॉडेर द बॅनव्हिल ( मार्च १४, इ. स. १८२३ – मार्च १३, इ. स. १८९१ ) हा फ्रेंच लेखक होता.
te	generate Telugu <s> Sushmita Sen <r> date of birth <o> 19 November 1975 <r> place of birth <o> Hyderabad <t> introduction</t></o></r></o></r></s>	ఈమె 1975 నవంబరు 19 న హైదరాబాదులో జన్మించింది.	సుష్మితా సేన్ 1975 నవంబరు 19 న హైదరాబాదులో జన్మించింది.
ta	generate Tamil <s> Kirti Kumari <r> member of political party <o> Bharatiya Janata Party <r> date of birth <o> 13 August 1967 <r> date of death <o> 28 August 2017 <r> occupation <o> politician <r> country of citizenship <o> India <t> introduction</t></o></r></o></r></o></r></o></r></o></r></s>	கீர்த்தி குமாரி ( 13 ஆகத்து 1967 - 28 ஆகத்து 2017 ) பாரதீய ஜனதா கட்சியின் இந்திய அரசியல்வாதி ஆவார்.	கீர்த்தி குமாரி ( 13 ஆகத்து 1967 - 28 ஆகத்து 2017 ) ஒர் இந்திய அரசியல்வாதியும், பாரதிய ஜனதா கட்சியின் முன்னாள் சட்டமன்ற உறுப்பினரும் ஆவார்.
kn	generate Kannada <8> Barry C. Barish <r> award received &lt;0&gt; Henry Draper Medal <r> point in time &lt;0&gt; 2017 <t> awards and honors</t></r></r>	ಮತ್ತು ಬ್ಯಾರಿಷ್ ಅವರಿಗೆ ೨೦೧೭ ರ ಹೆನ್ರಿ ಡ್ರೇಪರ್ ಪದಕವನ್ನು ನೀಡಲಾಯಿತು.	೨೦೧೭ ರಲ್ಲಿ ಅವರು ಹೆಗ್ರಿ ಡ್ರೆಪರ್ ಪದಕವನ್ನು ಪಡೆದರು.
bn	generate Bengali <s> Jim Pothecary <r> member of sports team <o> South Africa national cricket team <r> occupation <o> cricketter <t> introduction</t></o></r></o></r></s>	দক্ষিণ আফ্রিকা ক্রিকেট দলের অন্যতম সদস্য ছিলেন তিনি।	দক্ষিণ আফ্রিকা ক্রিকেট দলের অন্যতম সদস্য ছিলেন তিনি ।
gu	generate Gujarati <s> Krishnalal Shridharani <r> date of birth <o> 16 September 1911 <r> date of death <o> 23 July 1960 <r> occupation <o> poet <r> occupation <o> playwright <r> languages spoken, written or signed <o> Gujarati <t> introduction</t></o></r></o></r></o></r></o></r></o></r></s>	કૃષ્ણલાલ શ્રીધરાણી ( ૧ક સપ્ટેમ્બર ૧૯૧૧ – ૨૩ જુલાઇ ૧૯૬૦ ) ગુજરાતી ભાષાના કવિ અને નાટ્યકાર હતા.	કૃષ્ણલાલ શ્રીધરાણી ( ૧૬ સપ્ટેમ્બર ૧૯૧૧ – ૨૩ જુલાઇ ૧૯૬૦ ) ગુજરાતી કવિ, નાટ્યકાર અને નાટ્યકાર હતા.
pa	generate Punjabi <s> Orhan Pamuk <r>award received <o> Nobel Prize in Literature <r> point in time <o> 2006 <r> date of birth <o> 07 June 1952 <r> occupation <o> novelist <r> languages spoken, written or signed <o> Turkish <t> introduction</t></o></r></o></r></o></r></o></r></o></r></s>	ਓਰਹਾਨ ਪਾਮੋਕ ( ਜਨਮ 7 ਜੂਨ 1952 ) ਇੱਕ ਤੁਰਕੀ ਨਾਵਲਕਾਰ ਹੈ ਜਿਸ ਨੇ 2006 ਵਿੱਚ ਸਾਹਿਤ ਲਈ ਨੋਬਲ ਇਨਾਮ ਹਾਸਿਲ ਕੀਤਾ.	ਓਰਹਾਨ ਪਾਮੋਕ ( ਜਨਮ 7 ਜੂਨ 1952 ) ਇੱਕ ਤੁਰਕੀ ਨਾਵਲਕਾਰ ਹੈ ਜਿਸ ਨੂੰ 2006 ਵਿੱਚ ਸਾਹਿਤ ਲਈ ਨੋਬਲ ਪੁਰਸਕਾਰ ਨਾਲ ਸਨਮਾਨਿਤ ਕੀਤਾ ਗਿਆ .
ml	generate Malayalam <s> Naomi Scott <r> date of birth <o> 06 May 1993 <r> place of birth <o> London <r> country of citizenship <o> United Kingdom <t> introduction</t></o></r></o></r></o></r></s>	1993 മെയ് 6 ന് ഇംഗ്ലണ്ടിലെ ലണ്ടനിലാണ് സ്കോട്ട് ജനിച്ചത്	1993 മെയ് 6 ന് ഇംഗ്ലണ്ടിലെ ലണ്ടനിലാണ് സ്കോട്ട് ജനിച്ചത്
or	generate Odia <s> Ajay Swain <r> award received <o> Odisha Sahitya Akademi Award <r> point in time <o> 2012 <t> introduction</t></o></r></o></r></s>	ସେ ୨୦୧୨ ମସିହାରେ ଓଡ଼ିଶା ସାହିତ୍ୟ ଏକାଡେମୀ ପୁରଷ୍କାର ଲାଭ କରିଥିଲେ ।	୨୦୧୨ ମସିହାରେ ସେ ଓଡ଼ିଶା ସାହିତ୍ୟ ଏକାଡେମୀ ପୁରସ୍କାର ଲାଭ କରିଥିଲେ ।
te	generate Telugu <s> Sushmita Sen <r> date of birth <o> 19 November 1975 <r> place of birth <o> Hyderabad <t> introduction</t></o></r></o></r></s>	ఈమె 1975 నవంబరు 19 న హైదరాబాదులో జన్మించింది.	సుష్మితా సేన్ 1975 నవంబరు 19 న హైదరాబాదులో జన్మించింది.
as	generate Assamese <s> Harishankar Parsai <r> date of death <o> 10 August 1995 <r> date of birth <o> 22 August 1922 <r> oc-cupation <o> writer <r> country of citizenship <o> British India <r> occupation <g> country of citizenship <o> Dominion of India <r> occupation <o> author <t> introduction</t></o></r></o></g></r></o></r></o></r></o></r></o></r></s>	হৰিশংকৰ পৰসাঈ ( ২২ আগষ্ট, ১৯২৪ - ১০ আগষ্ট, ১৯৯৫ ) আছিল হিন্দী সাহিত্যৰ এগৰাকী প্ৰসিদ্ধ লেখক আৰু ব্যংগকাৰ।	হৰিশংকৰ পৰসাঈ ( ২২ আগষ্ট, ১৯২২ - ১০ আগষ্ট, ১৯৯৫ ) এজন ভাৰতীয় লেখক।

Table 8: Test examples with reference text and predictions from our fact-aware embedding model.

Input	Reference Text	Generated Text	Reason
$\label{eq:space-state} \begin{array}{ c c c } \hline \ rajendra\ pratap\ singh \ date\_of\_birth \ 20\ october \ 1954 \ place\_of\_birth \ pratapgarh\ uttar\ pradesh \ \ early \ life\ and\ education \end{array}$		राजेन्द्र प्रताप सिंह का जन्म २० अक्टूबर १९५४ को उत्तर प्रदेश के प्रतापगढ़ में हुआ था।	
$<\!\!S\!\!>$ imam-ul-haq $<\!\!R\!\!>$ date_of_birth $<\!\!O\!\!>$ 12 december 1995 $<\!\!R\!\!>$ place_of_birth $<\!\!O\!\!>$ lahore $<\!\!T\!\!>$ personal life	उनका जन्म 12 दिसंबर 1995 को लाहौर में हुआ था ।	इमाम – उल – हक का जन्म १२ दिसम्बर १९९५ को लाहौर में हुआ था ।	Better transliteration of dates
$<\!\!S\!\!>$ ryan mclaren $<\!\!R\!\!>$ country_of_citizenship $<\!\!O\!\!>$ south africa $<\!\!R\!\!>$ date_of_birth $<\!\!O\!\!>$ 09 february 1983 $<\!\!R\!\!>$ occupation $<\!\!O\!\!>$ cricketer $<\!\!T\!\!>$ introduction	1983 ) एक दक्षिण अफ्रीकी क्रिकेट खिलाड़ी हैं ।		transliterations of English word in phonetic languages like Hindi
$<\!\!S\!\!>$ mirza salaamat ali dabeer $<\!\!R\!\!>$ languages_spoken,_written_or_signed $<\!\!O\!\!>$ urdu $<\!\!R\!\!>$ occupation $<\!\!O\!\!>$ poet $<\!\!T\!\!>$ introduction	मिर्ज़ा सलामत अली दबीर उर्दू के एक कवि थे ।	मिर्जा सालमत अली दारबीर उर्दू भाषा के विख्यात साहित्यकार हैं।	Model outputs syn- onyms/related terms

Table 9: Some examples of Hindi sentences generated by our best model which got low BLEU scores but are actually better than ground truth.

of these approaches but did not observe better results. Amongst these, multi-lingual pretraining performs the best on two of the metrics (METEOR and chrF++) while fact-aware embeddings perform best on BLEU. Hence, we present language-wise detailed comparison across these three models in Table 7. As expected, since we have relatively more training data for bn, en and hi, overall the models perform well on these languages. We also observe that the models do not perform very well for languages of the Dravidian family (te, ta and kn) even though ta has as many training examples as hi. Oriya is an exception - models perform almost as good as on Hindi, even with almost one third amount of training data. We hypothesize that this is limited variety in terms of types of person entities in Oriya compared to that in Hindi.

Fig. 5 shows BLEU, METEOR and chrF++ scores for the best model across languages for test instances with a specific number of facts. Number of facts per instance range from 1 to 9. We observe that the model performs best on instances with 2–4 facts across languages and across all metrics.

Table 8 shows XF2T prediction examples for our fact-aware embedding model. In general, across examples, we observe that the generated text is fluent and correct. Most of the input facts are covered by the generated sentence. Sometimes, though, the model hallucinates and brings in extra information in the output, e.g., for English, "Uttar Pradesh" is not mentioned as part of input facts.

Scaling study: So far we presented results using small-scale models. For the fact-aware embedding model, we also train a large scale checkpoint with 12 encoder and 12 decoder layers. We observe that it leads to a BLEU of 30.90, METEOR of 55.12 and chrF++ of 59.17 which is significantly better compared to the small model as expected.

**<u>Human Evaluation Results</u>**: Finally, we obtain human annotations to evaluate the perceived qual-

ity of the generated text. Table 10 shows results for our best model across three metrics: fluency, coverage and hallucination in the generated output. Higher the better. The evaluation has been done on 100 samples for 7 languages on a 5-point Likert scale per metric. The table shows values averaged across judgments from three annotators. Fluency checks for coherence and grammar correctness of generated output. Coverage verifies if most facts are captured in the sentence correctly. Absence of extra information verifies if the model does not generate any hallucinated information. Fluency, coverage and hallucination are 4.71, 4.31, 4.37 on average for our best model respectively.

Further, we observed that even though our models generate reasonable results, sometimes they are wrongly penalized using automated metrics for multiple reasons as shown in Table 9.

	Fluency	Coverage	Hallucination
hi	4.89	4.75	4.37
ml	4.87	4.42	4.73
ta	4.45	4.07	4.36
te	4.65	4.18	4.14
pa	4.69	4.23	4.29
mr	4.70	4.35	4.44
en	4.69	4.17	4.29

Table 10: Human Evaluation Results for our best model

### 7 Conclusion

In this paper, we worked on the XF2T problem. We contributed the XALIGNV2 dataset which has instances with English facts aligned to 12 languages. We investigated several multi-lingual Transformer methods with different training setups, pretraining setups and input representations. We obtained models with best metrics of 30.90 BLEU, 55.12 ME-TEOR and 59.17 chrF++ for XF2T. We make our code and dataset<sup>1</sup> publicly available to empower future research in this critical area.

### 8 Ethical Concerns

We do not foresee any harmful uses of this technology. In fact, F2T generation systems are vital in many downstream Natural Language Processing (NLP) applications like automated dialog systems (Wen et al., 2016), domain-specific chatbots (Novikova et al., 2017), open domain question answering (Chen et al., 2020), authoring sports reports (Chen and Mooney, 2008), etc. We believe that these systems will be useful for powering business applications like Wikipedia text generation given English Infoboxes, automated generation of non-English product descriptions using English product attributes, etc.

As part of this work, we collected labeled data as discussed in Section 3. The dataset does not involve collection or storage of any personally identifiable information or offensive information at any stage. Human annotators were paid appropriately while performing data collection according to the standard wages set by National Translation Mission (https://www.ntm.org.in/) and mutually agreed upon. The data is publicly released under MIT Open-Source License. The annotation exercise was approved by the Institutional Review Board of our institute.

Usage of XALIGN dataset: Our usage was consistent with its intended use. The dataset was made available to us by the authors under MIT Open-Source License.

#### References

- Tushar Abhishek, Shivprasad Sagare, Bhavyajeet Singh, Anubhav Sharma, Manish Gupta, and Vasudeva Varma. 2022. Xalign: Cross-lingual fact-to-text alignment and generation for low-resource languages. In *The World Wide Web Conference*, pages 171–175.
- O Agarwal, H Ge, S Shakeri, and R Al-Rfou. 2021. Knowledge graph based synthetic corpus generation for knowledge-enhanced language model pretraining. In *NAACL-HLT*, pages 3554–3565.
- Satanjeev Banerjee and Alon Lavie. 2005. METEOR: An automatic metric for MT evaluation with improved correlation with human judgments. In Proceedings of the ACL Workshop on Intrinsic and Extrinsic Evaluation Measures for Machine Translation and/or Summarization, pages 65–72, Ann Arbor, Michigan. Association for Computational Linguistics.
- K Bontcheva and Y Wilks. 2004. Automatic report generation from ontologies: the miakt approach. In *Conf.*

on application of natural language to info. systems, pages 324–335.

- J A Botha, Z Shan, and D Gillick. 2020. Entity linking in 100 languages. In *EMNLP*, pages 7833–7845.
- D L Chen and R J Mooney. 2008. Learning to sportscast: a test of grounded language acquisition. In *ICML*, pages 128–135.
- M Chen, S Wiseman, and K Gimpel. 2021. Wikitablet: A large-scale data-to-text dataset for generating wikipedia article sections. In *ACL-IJCNLP Findings*, pages 193–209.
- W Chen, Y Su, X Yan, and W Y Wang. 2020. Kgpt: Knowledge-grounded pre-training for data-to-text generation. *arXiv:2010.02307*.
- Z Chi, L Dong, S Ma, S Huang, X-L Mao, H Huang, and F Wei. 2021. Mt6: Multilingual pretrained textto-text transformer with translation pairs.
- Z Chi, L Dong, F Wei, W Wang, X-L Mao, and H Huang. 2020. Cross-lingual natural language generation via pre-training. In AAAI, volume 34, pages 7570–7577.
- P Cimiano, J Lüker, D Nagel, and C Unger. 2013. Exploiting ontology lexica for generating natural language texts from rdf data. In *European Workshop on NLG*, pages 10–19.
- Raj Dabre, Himani Shrotriya, Anoop Kunchukuttan, Ratish Puduppully, Mitesh M Khapra, and Pratyush Kumar. 2021. Indicbart: A pre-trained model for natural language generation of indic languages. *arXiv preprint arXiv:2109.02903*.
- Bhuwan Dhingra, Manaal Faruqui, Ankur Parikh, Ming-Wei Chang, Dipanjan Das, and William Cohen. 2019. Handling divergent reference texts when evaluating table-to-text generation. In *Proceedings of the 57th Annual Meeting of the Association for Computational Linguistics*, pages 4884–4895.
- D Duma and E Klein. 2013. Generating natural language from linked data: Unsupervised template extraction. In *IWCS*, pages 83–94.
- H Elsahar, P Vougiouklis, A Remaci, C Gravier, J Hare, F Laforest, and E Simperl. 2018. T-rex: A large scale alignment of natural language with knowledge base triples. In *LREC*.
- Thiago Ferreira, Claire Gardent, Nikolai Ilinykh, Chris Van Der Lee, Simon Mille, Diego Moussallem, and Anastasia Shimorina. 2020. The 2020 bilingual, bidirectional webnlg+ shared task overview and evaluation results (webnlg+ 2020). In *Proceedings of the 3rd International Workshop on Natural Language Generation from the Semantic Web (WebNLG+)*.
- Z Fu, B Shi, W Lam, L Bing, and Z Liu. 2020. Partiallyaligned data-to-text generation with distant supervision. *arXiv:2010.01268*.

- C Gardent, A Shimorina, S Narayan, and L Perez-Beltrachini. 2017. The webnlg challenge: Generating text from rdf data. In *INLG*, pages 124–133.
- Suchin Gururangan, Ana Marasović, Swabha Swayamdipta, Kyle Lo, Iz Beltagy, Doug Downey, and Noah A Smith. 2020. Don't stop pretraining: Adapt language models to domains and tasks. In *Proceedings of the 58th Annual Meeting of the Association for Computational Linguistics*, pages 8342–8360.
- Z Jin, Q Guo, X Qiu, and Z Zhang. 2020. Genwiki: A dataset of 1.3 million content-sharing text and graphs for unsupervised graph-to-text generation. In *COL-ING*, pages 2398–2409.
- Divyanshu Kakwani, Anoop Kunchukuttan, Satish Golla, NC Gokul, Avik Bhattacharyya, Mitesh M Khapra, and Pratyush Kumar. 2020. Indicnlpsuite: Monolingual corpora, evaluation benchmarks and pre-trained multilingual language models for indian languages. In *Findings of the Association for Computational Linguistics: EMNLP 2020*, pages 4948– 4961.
- S Khanuja, D Bansal, S Mehtani, S Khosla, A Dey, B Gopalan, D K Margam, P Aggarwal, R T Nagipogu, S Dave, et al. 2021. Muril: Multilingual representations for indian languages. arXiv:2103.10730.
- K Kolluru, M Rezk, P Verga, W W Cohen, and P Talukdar. 2021. Multilingual fact linking. In *AKBC*.
- R Lebret, D Grangier, and M Auli. 2016. Neural text generation from structured data with application to the biography domain. In *EMNLP*, pages 1203–1213.
- L Leppänen, M Munezero, M Granroth-Wilding, and H Toivonen. 2017. Data-driven news generation for automated journalism. In *INLG*, pages 188–197.
- M Lewis, Y Liu, N Goyal, M Ghazvininejad, A Mohamed, O Levy, V Stoyanov, and L Zettlemoyer. 2020. Bart: Denoising sequence-to-sequence pretraining for natural language generation, translation, and comprehension. In ACL, pages 7871–7880.
- Y Liang, N Duan, Y Gong, N Wu, F Guo, W Qi, M Gong, L Shou, D Jiang, G Cao, et al. 2020. Xglue: A new benchmark dataset for crosslingual pre-training, understanding and generation. *arXiv:2004.01401*.
- Y Liu, J Gu, N Goyal, X Li, S Edunov, M Ghazvininejad, M Lewis, and L Zettlemoyer. 2020. Multilingual denoising pre-training for neural machine translation. *TACL*, 8:726–742.
- H Mei, M Bansal, and M R Walter. 2016. What to talk about and how? selective gen. using lstms with coarse-to-fine alignment. In *NAACL-HLT*, pages 720–730.

- Rajarshee Mitra, Rhea Jain, Aditya Srikanth Veerubhotla, and Manish Gupta. 2021. Zero-shot multilingual interrogative question generation for" people also ask" at bing. In *Proceedings of the 27th ACM SIGKDD Conference on Knowledge Discovery & Data Mining*, pages 3414–3422.
- P Nema, S Shetty, P Jain, A Laha, K Sankaranarayanan, and M M Khapra. 2018. Generating descriptions from structured data using a bifocal attention mechanism and gated orthogonalization. In NAACL-HLT, pages 1539–1550.
- J Novikova, O Dušek, and V Rieser. 2017. The e2e dataset: New challenges for end-to-end generation. *arXiv*:1706.09254.
- V Plachouras, C Smiley, H Bretz, O Taylor, J L Leidner, D Song, and F Schilder. 2016. Interacting with financial data using natural language. In *SIGIR*, pages 1121–1124.
- Maja Popović. 2017. chrf++: words helping character n-grams. In *Proceedings of the second conference on machine translation*, pages 612–618.
- C Raffel, N Shazeer, A Roberts, K Lee, S Narang, M Matena, Y Zhou, W Li, and P J Liu. 2020. Exploring the limits of transfer learning with a unified text-to-text transformer. *JMLR*, 21:1–67.
- G Ramesh, S Doddapaneni, A Bheemaraj, M Jobanputra, Raghavan AK, A Sharma, et al. 2021. Samanantar: The largest publicly available parallel corpora collection for 11 indic languages. *arXiv:2104.05596*.
- Leonardo FR Ribeiro, Martin Schmitt, Hinrich Schütze, and Iryna Gurevych. 2021. Investigating pretrained language models for graph-to-text generation. In *Proceedings of the 3rd Workshop on Natural Language Processing for Conversational AI*, pages 211–227.
- H Shahidi, M Li, and J Lin. 2020. Two birds, one stone: A simple, unified model for text generation from structured and unstructured data. In *ACL*, pages 3864–3870.
- Dhaval Taunk, Shivprasad Sagare, Anupam Patil, Shivansh Subramanian, Manish Gupta, and Vasudeva Varma. 2023. Xwikigen: Cross-lingual summarization for encyclopedic text generation in low resource languages. In *Proceedings of the ACM Web Conference 2023*, pages 1703–1713.
- A Vaswani, N Shazeer, N Parmar, J Uszkoreit, L Jones, A N Gomez, Ł Kaiser, and I Polosukhin. 2017. Attention is all you need. In *NIPS*, pages 5998–6008.
- P Vougiouklis, H Elsahar, L-A Kaffee, C Gravier, F Laforest, J Hare, and E Simperl. 2018. Neural wikipedian: Generating textual summaries from knowledge base triples. J. Web Semantics, 52:1–15.
- Qingyun Wang, Semih Yavuz, Xi Victoria Lin, Heng Ji, and Nazneen Rajani. 2021. Stage-wise fine-tuning for graph-to-text generation. In *Proceedings of the*

59th Annual Meeting of the Association for Computational Linguistics and the 11th International Joint Conference on Natural Language Processing: Student Research Workshop, pages 16–22.

- T-H Wen, M Gasic, N Mrksic, L M Rojas-Barahona, P-H Su, D Vandyke, and S Young. 2016. Multi-domain neural network language generation for spoken dialogue systems. arXiv:1603.01232.
- L Xue, N Constant, A Roberts, M Kale, R Al-Rfou, A Siddhant, A Barua, and C Raffel. 2021. mt5: A massively multilingual pre-trained text-to-text transformer. In *NAACL-HLT*, pages 483–498.
- C Zhao, M Walker, and S Chaturvedi. 2020. Bridging the structural gap between encoding and decoding for data-to-text generation. In *ACL*, pages 2481–2491.
- J Zhu, Q Wang, Y Wang, Y Zhou, J Zhang, S Wang, and C Zong. 2019. Ncls: Neural cross-lingual summarization. In *EMNLP-IJCNLP*, pages 3054–3064.

Table 12 shows detailed results per language using various bi-lingual, multi-lingual and translationbased settings.

## **A** Limitations

In this work, we performed XF2T for a total of 12 languages. Clearly, the work can be extended to include many more low resource languages. Further, the amount of training data per language varies significantly. Gathering more labeled data across languages is difficult but should help improve accuracy of the trained models.

For some languages, finding qualified annotators was very difficult. For Assamese, we could obtain only one annotator. For Oriya, we found two annotators but due to their limited bandwidth, we did not get overlapping samples annotated by them and hence cannot compute inter-annotator agreement. While our annotation guidelines are clear, and interannotator agreement is high on most languages, we acknowledge that the annotation quality may have suffered for Assamese and Oriya.

The best automatic evaluation results from our models as well as human evaluation results show that there is a lot of scope for further work in this area.

## **B** Detailed results

Table 11 shows detailed results per language. We observe that IndicBART performed exceptionally well for Bengali but is exceptionally poor on English.

	Var	nilla Transfo	rmer		IndicBART			mT5	
	BLEU	METEOR	chrF++	BLEU	METEOR	chrF++	BLEU	METEOR	chrF++
hi	35.04	63.46	60.85	40.44	66.41	66.27	44.65	68.58	68.49
mr	18.28	50.66	49.87	28.08	55.35	57.73	26.47	56.85	59.17
te	6.95	36.17	41.70	15.67	41.52	50.40	14.46	43.45	52.58
ta	14.67	44.64	53.03	19.37	45.78	56.63	18.37	46.15	57.42
en	37.12	65.32	59.69	10.47	42.35	34.35	46.94	70.60	65.20
gu	15.66	47.70	46.29	19.16	47.92	49.30	22.69	50.31	51.36
bn	48.55	74.18	75.68	55.90	79.29	80.51	40.38	61.71	68.71
kn	4.78	28.96	37.60	10.30	33.55	46.65	10.66	32.58	46.92
ml	16.29	50.84	47.26	27.41	56.27	56.80	26.22	56.71	57.01
pa	17.76	50.27	44.73	22.32	53.20	50.74	26.96	54.82	52.33
or	39.94	61.09	62.79	22.16	53.76	58.30	47.17	67.82	71.20
as	8.08	29.27	31.24	14.07	34.25	38.87	12.61	32.93	36.91
Avg	21.93	50.21	50.89	23.78	50.80	53.88	28.13	53.54	57.27

Table 11: XF2T scores on XALIGNV2 test set using standard Transformer-based encoder-decoder models. Best results for a (metric, language) combination are highlighted.

	Bi-lingual (12 models)			Translate-Output (1 model)			Translate-Input (1 model)			Multi-lingual (1 model)		
	BLEU	METEOR	chrF++	BLEU	METEOR	chrF++	BLEU	METEOR	chrF++	BLEU	METEOR	chrF++
hi	41.07	66.15	65.57	24.88	55.91	54.48	41.98	66.14	66.47	44.65	68.58	68.49
mr	16.74	49.36	48.40	20.62	46.87	52.23	24.90	54.56	57.25	26.47	56.85	59.17
te	12.23	37.85	44.94	14.13	38.69	50.36	13.11	40.83	49.64	14.46	43.45	52.58
ta	18.37	46.57	57.10	8.36	30.41	46.35	19.23	45.68	57.54	18.37	46.15	57.42
en	45.79	69.90	63.79	50.81	70.47	65.43	45.12	69.88	64.11	46.94	70.60	65.20
gu	12.49	38.73	37.01	18.23	42.25	46.27	20.84	48.71	49.30	22.69	50.31	51.36
bn	53.61	75.42	78.12	20.57	46.58	56.60	40.56	67.75	71.36	40.38	61.71	68.71
kn	8.71	31.02	41.16	7.93	27.58	44.47	7.75	30.82	41.44	10.66	32.58	46.92
ml	24.28	55.37	55.49	18.60	47.39	51.47	26.16	56.49	57.22	26.22	56.71	57.01
pa	21.92	51.10	47.82	26.24	53.18	51.57	24.42	51.64	49.28	26.96	54.82	52.33
or	45.53	62.91	65.30	9.37	29.40	37.80	43.43	64.12	65.20	47.17	67.82	71.20
as	9.76	26.48	29.80	7.15	25.25	32.19	10.89	30.27	35.00	12.61	32.93	36.91
Avg	25.88	50.91	52.88	18.91	42.83	49.10	26.53	52.24	55.32	28.13	53.54	57.27

Table 12: XF2T scores on XALIGNV2 test set using bi-lingual, multi-lingual and translation-based variants of mT5 model. Best results for a (metric, language) combination are highlighted.