Hitachi at SemEval-2023 Task 3: Exploring Cross-lingual Multi-task Strategies for Genre and Framing Detection in Online News

Yuta Koreeda, Ken-ichi Yokote, Hiroaki Ozaki,

Atsuki Yamaguchi, Masaya Tsunokake and Yasuhiro Sogawa

Research and Development Group, Hitachi, Ltd.

Kokubunji, Tokyo, Japan

{yuta.koreeda.pb, kenichi.yokote.fb, hiroaki.ozaki.yu,

atsuki.yamaguchi.xn, masaya.tsunokake.qu, yasuhiro.sogawa.tp}@hitachi.com

Abstract

This paper explains the participation of team Hitachi to SemEval-2023 Task 3 "Detecting the genre, the framing, and the persuasion techniques in online news in a multi-lingual setup." Based on the multilingual, multi-task nature of the task and the low-resource setting, we investigated different cross-lingual and multi-task strategies for training the pretrained language models. Through extensive experiments, we found that (a) cross-lingual/multi-task training, and (b) collecting an external balanced dataset, can benefit the genre and framing detection. We constructed ensemble models from the results and achieved the highest macro-averaged F1 scores in Italian and Russian genre categorization subtasks.

1 Introduction

As we pay more and more attention to the socially influencing problems like COVID-19 and the Russo-Ukrainian war, there has been an increasing concern about infodemic of false and misleading information (Piskorski et al., 2023). In particular, cross-lingual understanding of such information is becoming more important due to polarization of political stances, economical decoupling and echo chamber effect in social media. To that end, Piskorski et al. (2023) put together SemEval-2023 Task 3 "Detecting the genre, the framing, and the persuasion techniques in online news in a multi-lingual setup." The shared task aims to analyze several aspects of what makes a text persuasive and to foster development of building blocks for multilingual media analysis.

Creating annotated data for media analysis is time consuming thus we cannot assume that we can obtain training data of enough quality and quantity. To tackle the problem, we investigated and compared strategies for multilingual media analysis under a low-resource setting. Through extensive experiments, we found that (a) cross-lingual/multi-task training, and (b) collecting an external balanced dataset, can benefit the genre and framing detection. We constructed ensemble models from the results and participated in genre categorization (subtask 1) and framing detection (subtask 2) in six languages, where we achieved the highest macro-averaged F1 scores in Italian and Russian subtask 1.

2 Task Definition and our Strategy

SemEval-2023 Task 3 aims to analyze several aspects of what makes a text persuasive. It offers three subtasks on news articles in six languages: German (de), English (en), French (fr), Italian (it), Polish (pl) and Russian (ru). There are three additional languages (Georgian, Greek and Spanish) without training datasets (i.e., participants need to perform zero-shot language transfer).

- **Subtask 1: News genre categorization** Given a news article, a system has to determine whether it is an opinion piece, it aims at objective news reporting, or it is a satire piece. This is multi-class document classification and the official evaluation measure is macro average F1 score (macro-F1) over the three classes.
- **Subtask 2: Framing detection** Given a news article, a system has to identify what key aspects (frames) are highlighted the rhetoric from 14 frames (see (Card et al., 2015) for the taxonomy and definitions). This is multi-label document classification and the official evaluation measure is micro average F1 score (micro-F1) over the 14 frames.

Subtask 3: Persuasion techniques detection

Given a news article, a system has to identify the persuasion techniques in each paragraph from 23 persuasion techniques. This is multi-label paragraph classification.

The target articles are those identified to be

^{*} Equal contribution

Label	News media
Satire	The Onion, Huffington Post Satire, Borowitz Report, The Beaverton, Satire Wire, and Faking News
Reporting	Wall Street Journal, The Economist, BBC, NPR, ABC, CBS, USA Today, The Guardian, NBC, The Washington Post
Opinion	Ending The Fed, True Pundit, abcnews.com.co, DC Gazette, Liberty Writers News, Before its News, In- foWars, Real News Right Now

Table 1: The list of news media that we idependently collected the data from

potentially spreading mis-/disinformation and are collected from 2020 to mid-2022. They revolve around widely discussed topics such as COVID-19, migration, the build-up leading to the Russo-Ukrainian war, and some country-specific local events such as elections.

We observed that the numbers of articles are limited for the relative large label space and there exist considerable overlaps of articles between subtask 1 and 2 (see Appendix A.1). Hence, we decided to investigate if models trained on multiple languages or another subtask can benefit the target task in this low resource setting (Section 5). Since subtask 1 and 2 conveniently share the task format, we opted to participate in subtask 1 and 2 in all the six languages.

We also noticed that the English training dataset exhibits significantly different label distribution to other languages and it is unbalanced. Hence, we decided to collect additional external dataset for English subtask 1 in a wish to improve task performance in English and to help with other languages through cross-lingual training (Section 3).

3 External Data for English Genre Categorization

In a preliminary analysis of the English subtask 1 dataset, we found that label distribution is quite unbalanced and it is different in the training and the development data. Therefore, we did not make any assumption about the distribution of the test data and decided to increase the number of rare labels in order to create a new, balanced dataset for English genre categorization. First, we undersampled articles from the training dataset for subtask 1 such that the numbers of articles for each label are equal, i.e., ten articles for each label.

We referred to a survey on fake news detection datasets (D'Ulizia et al., 2021) and checked a total of 27 datasets to see if they can be converted to subtask 1 dataset format using the following criteria: **Label similarity** We checked whether the labels

		Satire	е	Re	porti	ng	Op	inio	n	
Dataset name	0	Е	С	0	Е	С	0	Е	С	Total
Original	10	0	0	41	0	0	382	0	0	433
Augmented (small)		75	0	10	75	0	10	75	0	255
Augmented (large)	10	75	31	41	75	0	41	75	0	348

O: Official dataset, E: External, existing datasets, C: Collected by us

Table 2: Number of articles from different sources inthe original and our augmented datasets

defined by an external dataset are close to subtask 1. For example, we focused on whether they used identical label names, such as "satire".

Text similarity We checked if the text type of a dataset is similar to subtask 1, such as whether they use news articles.

Task similarity We checked whether the task setting employed by a dataset is a method of classifying them into different classes rather than, for example, scoring them with a scale of 1 to 5.

After these checks, we adopted the Random Political News Data (Horne and Adali, 2017) which contains 75 articles for each of three labels. We added the total of 225 articles to the sampled 30 original articles and constructed the *Augmented* (*small*) dataset which contains 255 articles in total.

Since Horne and Adali (2017) disclose the news media from which the data was collected, we independently collected around 1,000 additional articles from the sources shown in Table 1. However, we found in a preliminary experiment that overloading the dataset with external sources did not improve the performance. Hence we sampled 31 satire articles from the collected data and sampled more articles from the original dataset. This resulted in *Augmented (large)* with 348 articles altogether. The final compositions of the augmented datasets are summarized in Table 2.

Since Horne and Adali (2017) considered English articles only, we were only able to obtain external data for English subtask 1. Nevertheless, the augmented data might be able to benefit non-English and subtask 2 datasets through pretraining on the augmented English dataset.

4 Cross-lingual Multi-task Transformers

We utilized pretrained language models (PLMs) in a simple sequence classification setup (Devlin et al., 2019). We employed XLM-RoBERTa large¹ (Conneau et al., 2020) and RemBERT¹ (Chung et al., 2021). For English, we also utilized RoBERTa

¹https://huggingface.co/{xlm-roberta-large, rembert, roberta-large}

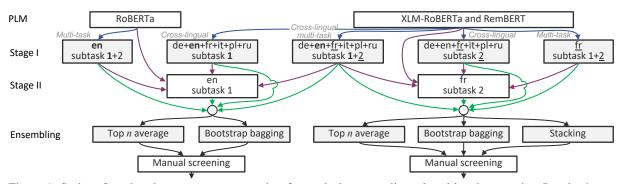


Figure 1: Series of random hyperparameter searches for exploring cross-lingual multi-task strategies. It only shows English subtask 1 and French subtask 2 but we did the same for all other languages in subtask 1 and 2.

large¹ (Liu et al., 2019) for single-language multitask training. In order to allow multi-task training, we added a classifier head for each subtask² on top of each model's [CLS] token followed by softmax for subtask 1 and sigmoid for subtask 2. Hence, each model shares most of the parameters for the two subtasks. We used Transformers library (Wolf et al., 2020) for the implementations.

In multi-task training we simply took sum of losses from two tasks. Since there exist articles that only have either of subtask 1 or 2 labels, we ignore predictions for missing labels from loss calculation. For cross-lingual training, we concatenate all articles. All parameters are shared for the same subtask in different languages. For preprocessing, we concatenated all sentences from each article and tokenized them using the default tokenizer for each PLM. We truncated articles whose tokens do not fit onto each model's maximum context size.

5 Exploring Cross-lingual Multi-task Strategies

It is empirically known that further fine-tuning a model trained in a multi-task or cross-lingual setting on the target downstream task/language improves its performance (Koreeda et al., 2019). Also, models tend to require different hyperparameters for different training paradigms or languages. Hence, we decided to explore different multi-task and cross-lingual strategies through a series of random hyperparameter searches (Figure 1).

First, we ran a random hyperparameter search in cross-lingual and/or multi-task settings (Stage I). Regarding the resulting Stage I models as an additional hyperparameter, we ran another random hyperparameter search to optimize the choice of the pretraining paradigm along with other hyperparameters (Stage II). Finally, we construct an ensemble for each language-subtask pair from all models in Stage I and II using their performance in the development dataset.

Unlike more sophisticated hyperparameter search methods, this approach has an advantage that we can compare and evaluate different training paradigms post hoc.

The choice of the subtask 1 English datasets (Section 3) is also incorporated as an additional hyperparameter. The hyperparameter search spaces are shown in Appendix A.2.

We used the official development dataset for each language-subtask pair in order to calculate and compare the performance of each model.

5.1 Stage I Training

In Stage I, we fine-tuned PLM in three settings.

- Multi-task (30 hyperparameter sets for each language = 180 models)
- (2) Cross-lingual (50 hyperparameter sets for each subtask = 100 models)
- (3) Cross-lingual multi-task (50 hyperparameter sets = 50 models)

Hence, we trained 330 models in Stage I.

5.2 Stage II Training

Stage I results in three groups of models that have been trained on each language-subtask pair. For example, "en subtask 1" in Figure 1 has incoming arrows from (1) multi-task ("en subtask 1+2"), (2) cross-lingual ("de+en+fr+it+pl+ru subtask 1"), and (3) cross-lingual multi-task ("de+en+fr+it+pl+ru subtask 1+2"). We also utilize vanilla PLMs for Stage II training (see the arrow from RoBERTa).

For each language-subtask pair, we picked four models from each group, resulting in 12 models for each language-subtask pair. The four models were

 $^{^{2}}$ dropout \rightarrow linear \rightarrow tanh \rightarrow dropout \rightarrow linear for (XLM-) RoBERTa, and dropout \rightarrow linear for RemBERT

Team	macro micro	Team	macro micro	Team	macro micro
1 UMUTeam SheffieldVeraAI	81.95 82.00 81.95 82.00	1 MELODI 2 MLModeler5	78.43 81.48 61.63 62.96	1 UMUTeam 2 QCRI 3 Hitachi	83.55 88.00 76.74 80.00 74.36 78.00
5 MELODI 6 Hitachi 7 FTD	77.89 78.00 77.66 76.00 71.27 72.00	6 Unisa 7 Hitachi 8 UnedMediaBiasTeam	58.62 61.11 55.29 59.26 52.36 57.41	4 DSHacker 5 SheffieldVeraAI 6 FTD	71.05 72.00 68.16 74.00 67.14 78.00
(a) German (15	teams)	(b) English (22	teams)	(c) French (16	o teams)
		-			
Team	macro micro	Team	macro micro	Team	macro micro
Team 1 Hitachi 2 QUST 3 DSHacker SheffieldVeraAI S 5 MELODI 6 UnedMediaBiasTeam	macro micro 76.83 85.25 76.68 83.61 72.04 83.61 72.04 83.61 58.67 75.41 58.41 62.30	Team 1 FTD 2 Hitachi 3 SheffieldVeraAI 4 MELODI 5 UMUTeam 6 SinaaAI	macro micro 78.55 93.62 77.92 87.23 76.45 85.11 70.86 85.11 66.43 80.85 66.35 80.85	Team1Hitachi2SheffieldVeraAI3FTD4UMUTeam5MELODI6QCRI	macro micro 75.49 75.00 72.87 72.22 66.80 69.44 64.54 68.06 58.64 62.50 56.66 65.28

Table 3: An excerpt from the official leaderboard for subtask 1 showing the rank, macro-F1 and micro-F1 on the single official run on the test split in each language

	Team	macro F1	micro F1
1	Hitachi	72.93	76.79
2	SheffieldVeraAI	72.13	77.88
3	MELODI	68.35	76.08
4	DSHacker	67.58	73.52
5	UMUTeam	65.52	75.60
6	MLModeler5	61.63	62.96

Table 4: An unofficial subtask 1 leaderboard sorted by the mean macro-F1 over six languages (from Table 3)

chosen whose macro-F1, micro-F1, ROC-AUC or mAP was the best in the development dataset for the target language-subtask pair. This means that the same model can be chosen multiple times (e.g., a model which was the best in macro-F1 and micro-F1). We did not remove the duplicates in that case — such model will be sampled twice as much as a model which was the best only in a single metric.

Regarding these Stage I models and vanilla PLMs as an additional hyperparameter, we carried out Stage II random hyperparameter search on each language. We sampled Stage I models three times more than PLMs, so that all groups (i.e., the four arrows entering "en subtask 1" in Figure 1) are sampled equally. We trained 50 models for each language-subtask pair (50 models \times 6 languages \times 2 subtasks = 600 models).

5.3 Ensembling

Finally, we created an ensemble for each languagesubtask pair from the results of hyperparameter search. In a rare case, fine-tuning the model on the downstream task can degrade the performance. Hence, we also considered the Stage I models for the ensemble.

We implemented multiple ensemble methods. Due the scarcity of the development data, the results tend to be unstable. Hence, we manually chose the best one for each language-subtask pair while monitoring multiple leave-one-out metrics on the development dataset. This allowed us to choose models that are not only overfitting to a single metric. The details of ensembling are described in Appendix A.3.

6 Results

6.1 Subtask 1: News Genre Categorization

Excerpts from the official leaderboards (Piskorski et al., 2023) for subtask 1 are shown in Table 3. We were the first place in Italian and Russian and within top threes in French and Polish. In an unofficial ranking of mean macro-F1 of six languages, we were the first place (Table 4).

In Figure 2, we show macro-F1 for the development dataset of all the models considered for the ensemble construction. In all six languages, the models fine-tuned from cross-lingual and/or multi-lingual pretraining tend to perform better (i.e., have better median macro-F1) than the single language/task models trained from PLM ("PLM \rightarrow Stage II"). This shows that cross-lingual multi-task training was overall useful for genre categorization. In most cases, fine-tuning Stage I models in Stage II yields better results than the vanilla Stage I models.

The breakdown of the performance based on how each model was pretrained in Stage I is also shown in the Figure 2. The results are mixed as to which Stage I pretraining paradigms were useful to the Stage II downstream performance. In German, French and Italian, cross-lingual pretraining tends to be more beneficial than multi-task pretraining. In English, Polish and Russian, multi-task pretraining tends to be more beneficial. Interestingly, the combination of the both was never the best option in any language.

We analyzed the effect of incorporating external, balanced datasets for English subtask 1 (Figure 3). When directly fine-tuning PLM in Stage II, we

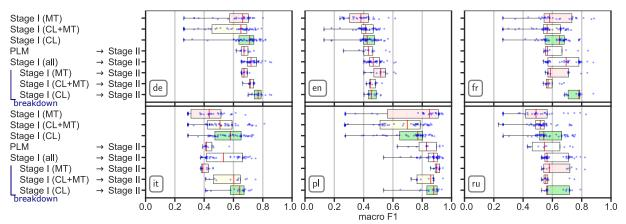


Figure 2: Comparison of subtask 1 macro-F1 (the development dataset) under different training paradigms (CL: cross-lingual/MT: multi-task)

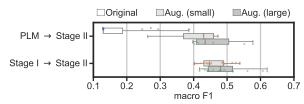


Figure 3: The effect of different training datasets in the development dataset for English subtask 1

see that models using either of external datasets tend to be considerably better than ones trained on the original training data. For both conditions, we can see that Augmented (large) tend to perform better than Augmented (small). This shows that obtaining a balanced dataset is important for news genre categorization.

6.2 Subtask 2: Framing Detection

Excerpts from the official leaderboards (Piskorski et al., 2023) for subtask 2 are shown in Table 5. We were third to fifth places in all but Russian where we obtained the ninth place.

In Figure 4, we show micro-F1 for the development dataset of all the models considered for the ensemble construction. As in subtask 1, the models fine-tuned from cross-lingual and/or multi-lingual pretraining tend to perform better than the single language/task models fine-tuned directly from PLM. This suggests that cross-lingual multi-task training was also useful for framing detection.

In all languages in subtask 2, cross-lingual Stage II pretraining tends to result in better micro-F1 than multi-task models (Figure 4). We suspect that this lies in the difference in the linguistic nature of two subtasks; Framing can be determined by lexical semantic to some extent, hence transfers well across different languages with multilingual transformers. On the other hand, distinguishing the genre requires capturing language-specific pragmatics which may be the reason why it did not transfer between languages as effectively as subtask 2.

7 Related Work

There exist several studies on multilingual and/or multi-task learning in the context of media analysis. Uyangodage et al. (2021) applied cross-lingual training to multilingual false information detection and showed that cross-lingual training results in on par performance to monolingual training. Alam et al. (2021a,b) annotated Tweets in multiple languages with multiple choice questions regarding COVID-19 disinformation. They fine-tuned mBERT model (Devlin et al., 2019) in a crosslingual setup and in a multi-task setup, and found that the results are mixed in terms of their benefits. The SemEval 2023 Task 3 dataset (Piskorski et al., 2023) exhibits significantly different properties to the datasets previous works used and we found that cross-lingual and/or multi-task learning help in this dataset. We also carried out more thorough experiments than the previous works, which might have been the key to the improvement.

There also exist different approaches for multilingual and low-resource settings in broader domains. Reimers and Gurevych (2020) proposed a method for training multilingual sentence embeddings and demonstrated its effectiveness in 50+ languages. In a low-resource setup, Heinisch et al. (2022) used a data augmentation approach that retrieves additional data from related datasets by automatically labeling them. We only explored BERT-based approach in this work, but we wish to explore other approaches for cross-lingual multi-task learning in the future.

Team	micro macro	Team	micro macro	Team	micro macro
 MarsEclipse QCRI SheffieldVeraAI TeamAmpa Hitachi mCPTP 	71.12 66.05 66.02 60.56 65.25 60.14 63.22 57.27 62.91 56.73 62.22 56.44	 SheffieldVeraAI TeamAmpa MarsEclipse Hitachi mCPTP QUST 	57.8953.9056.7050.9656.2349.05 54.2647.16 53.5348.1751.3146.21	 MarsEclipse BERTastic SheffieldVeraAI Hitachi TeamAmpa TheSyllogist 	55.28 53.68 53.69 52.02 53.42 52.03 51.41 48.83 50.56 47.89 48.57 46.16
(a) German (1	8 teams)	(b) English (2	2 teams)	(c) French (18	3 teams)
Team	micro macro	Team	micro macro	Team	micro macro
1 MarsEclipse	61.73 54.46	1 MarsEclipse	67.31 63.84	1 MarsEclipse	44.98 30.33
2 QCRI 3 Hitachi	59.91 47.95 59.77 51.51	2 SheffieldVeraAI 3 OCRI	64.52 60.27 64.19 59.87	2 SheffieldVeraAI	44.14 35.59
				2 SheffieldVeraAI 3 UMUTeam 9 Hitachi 10 Riga	44.14 35.59 38.49 28.84 37.00 32.59 31.51 22.19

Table 5: An excerpt from the official leaderboard for subtask 2 showing the rank, micro-F1 and macro-F1 on the single official run on the test split in each language

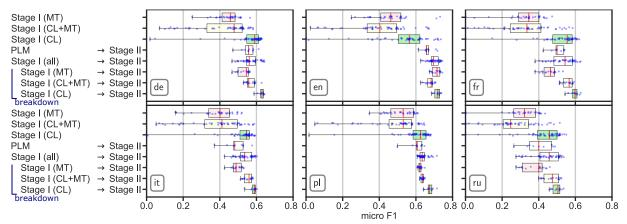


Figure 4: Comparison of subtask 2 micro-F1 (the development dataset) under different training paradigms (CL: cross-lingual/MT: multi-task)

	Team	micro F1	macro F1
1	MarsEclipse	59.44	52.90
2	SheffieldVeraAI	57.05	51.85
3	QCRI	55.47	48.29
4	TeamAmpa	55.41	48.22
5	Hitachi	54.79	49.20
6	mCPTP	53.60	47.74

Table 6: An unofficial subtask 2 leaderboard sorted by the mean micro-F1 in six languages (from Table 3)

8 Conclusion

In our participation to SemEval-2023 Task 3, we investigated different strategies for multilingual genre and framing detection. Through the extensive experiments, we found that collecting an external balanced dataset can help genre categorization. We also find that cross-lingual and multi-task training can help both genre and framing detection and found that cross-lingual training is more beneficial for framing detection. We constructed ensemble models from the results and achieved the highest macro-F1 in Italian and Russian genre detection.

For future work, we will investigate the effect of cross-lingual multi-task training on zero-shot language transfer (Greek, Spanish and Georgian subtasks that we did not participate), as well as the effect on and benefit from training models on persuasion techniques detection (subtask 3).

Acknowledgements

We used computational resource of AI Bridging Cloud Infrastructure (ABCI) provided by the National Institute of Advanced Industrial Science and Technology (AIST) for the experiments.

We would like to thank Gaku Morio and Yuichi Sasazawa for their valuable feedbacks. We would also like to thank Dr. Masaaki Shimizu for helping us with the computational resources.

References

- Firoj Alam, Fahim Dalvi, Shaden Shaar, Nadir Durrani, Hamdy Mubarak, Alex Nikolov, Giovanni Da San Martino, Ahmed Abdelali, Hassan Sajjad, Kareem Darwish, et al. 2021a. Fighting the COVID-19 Infodemic in Social Media: a Holistic Perspective and a Call to Arms. In *Proceedings of the International AAAI Conference on Web and Social Media*, volume 15, pages 913–922.
- Firoj Alam, Shaden Shaar, Fahim Dalvi, Hassan Sajjad, Alex Nikolov, Hamdy Mubarak, Giovanni

Da San Martino, Ahmed Abdelali, Nadir Durrani, Kareem Darwish, Abdulaziz Al-Homaid, Wajdi Zaghouani, Tommaso Caselli, Gijs Danoe, Friso Stolk, Britt Bruntink, and Preslav Nakov. 2021b. Fighting the COVID-19 Infodemic: Modeling the Perspective of Journalists, Fact-Checkers, Social Media Platforms, Policy Makers, and the Society. In *Findings of the Association for Computational Linguistics: EMNLP 2021*.

- Dallas Card, Amber E. Boydstun, Justin H. Gross, Philip Resnik, and Noah A. Smith. 2015. The Media Frames Corpus: Annotations of Frames Across Issues. In Proceedings of the 53rd Annual Meeting of the Association for Computational Linguistics and the 7th International Joint Conference on Natural Language Processing.
- Hyung Won Chung, Thibault Fevry, Henry Tsai, Melvin Johnson, and Sebastian Ruder. 2021. Rethinking Embedding Coupling in Pre-trained Language Models. In International Conference on Learning Representations.
- Alexis Conneau, Kartikay Khandelwal, Naman Goyal, Vishrav Chaudhary, Guillaume Wenzek, Francisco Guzmán, Edouard Grave, Myle Ott, Luke Zettlemoyer, and Veselin Stoyanov. 2020. Unsupervised Cross-lingual Representation Learning at Scale. In Proceedings of the 58th Annual Meeting of the Association for Computational Linguistics.
- Jacob Devlin, Ming-Wei Chang, Kenton Lee, and Kristina Toutanova. 2019. BERT: Pre-training of Deep Bidirectional Transformers for Language Understanding. In Proceedings of the 2019 Conference of the North American Chapter of the Association for Computational Linguistics: Human Language Technologies.
- Arianna D'Ulizia, Maria Chiara Caschera, Fernando Ferri, and Patrizia Grifoni. 2021. Fake News Detection: a Survey of Evaluation Datasets. *PeerJ Computer Science*, 7:e518.
- Philipp Heinisch, Moritz Plenz, Juri Opitz, Anette Frank, and Philipp Cimiano. 2022. Data Augmentation for Improving the Prediction of Validity and Novelty of Argumentative Conclusions. In *Proceedings of the 9th Workshop on Argument Mining*.
- Benjamin Horne and Sibel Adali. 2017. This Just In: Fake News Packs a Lot in Title, Uses Simpler, Repetitive Content in Text Body, More Similar to Satire than Real News. In *Proceedings of the International AAAI Conference on Web and Social Media*.
- Yuta Koreeda, Gaku Morio, Terufumi Morishita, Hiroaki Ozaki, and Kohsuke Yanai. 2019. Hitachi at MRP 2019: Unified Encoder-to-Biaffine Network for Cross-Framework Meaning Representation Parsing. In Proceedings of the Shared Task on Cross-Framework Meaning Representation Parsing at the 2019 Conference on Natural Language Learning.

- Yinhan Liu, Myle Ott, Naman Goyal, Jingfei Du, Mandar Joshi, Danqi Chen, Omer Levy, Mike Lewis, Luke Zettlemoyer, and Veselin Stoyanov. 2019. RoBERTa: A Robustly Optimized BERT Pretraining Approach.
- Jakub Piskorski, Nicolas Stefanovitch, Giovanni Da San Martino, and Preslav Nakov. 2023. SemEval-2023 Task 3: Detecting the Category, the Framing, and the Persuasion Techniques in Online News in a Multi-lingual Setup. In *Proceedings of the 17th International Workshop on Semantic Evaluation*.
- Nils Reimers and Iryna Gurevych. 2020. Making Monolingual Sentence Embeddings Multilingual using Knowledge Distillation. In Proceedings of the 2020 Conference on Empirical Methods in Natural Language Processing (EMNLP).
- Lasitha Uyangodage, Tharindu Ranasinghe, and Hansi Hettiarachchi. 2021. Can Multilingual Transformers Fight the COVID-19 Infodemic? In Proceedings of the International Conference on Recent Advances in Natural Language Processing (RANLP 2021).
- Thomas Wolf, Lysandre Debut, Victor Sanh, Julien Chaumond, Clement Delangue, Anthony Moi, Pierric Cistac, Tim Rault, Remi Louf, Morgan Funtowicz, Joe Davison, Sam Shleifer, Patrick von Platen, Clara Ma, Yacine Jernite, Julien Plu, Canwen Xu, Teven Le Scao, Sylvain Gugger, Mariama Drame, Quentin Lhoest, and Alexander Rush. 2020. Transformers: State-of-the-Art Natural Language Processing. In Proceedings of the 2020 Conference on Empirical Methods in Natural Language Processing.

A Appendix

A.1 Data Analysis

Numbers of articles in each subtask and their overlaps are summarized in Table 7. We can see that the numbers of articles are limited for the relative large label space and there exist considerable overlaps of articles between subtask 1 and 2.

Readers should refer (Piskorski et al., 2023) for the details on the datasets.

A.2 Details of Hyperparameter Search

As described in Section 5, we carried out the extensive experiments as a series of hyperparameter searches. In this section, we will list and describe

Language	Subtask 1	Subtask 2	Overlap
Germany (de) English (en)	132	132	97
English (en)	433	433	433
French (fr)	157	158	119
Italian (it)	226	227	170
Polish (pl)	144	145	106
Russiun (ru)	142	143	107

Table 7: Numbers of articles in subtask 1 and 2 training data, and their overlaps

 Table 8: Hyperparamter search space for Stage I crosslingual multi-task training

55
RT

Table 9: Hyperparamter search space for Stage I crosslingual training subtask 1

Hyperparameter	Values
Base model	XLM-RoBERTa large, RemBERT
Dataset	All, All but English
Classwise training	No
Max steps	100, 200, 300
Learning rate	30, 20, 15, 10, 8, 5 (×10 ⁻⁶)
Batch size	32, 64
Weight decay	0.02, 0.01, 0.001
Loss scale threshold	N/A, 5, 10,000
Gradient clipping	1.0
Warmup ratio	0.2

Table 10: Hyperparamter search space for Stage I crosslingual training of subtask 2

all the hyperparamter search spaces of Stage I and II training.

The hyperparameter search spaces of Stage I training are listed as in the following:

- Cross-lingual multi-task: Table 8
- Cross-lingual Table 9 and 10
- Multi-task: Table 11 and 12

The hyperparameter search spaces of Stage II training are listed in the following:

- Subtask 1 in English: Table 13
- Subtask 1 in all other languages: Table 14
- Subtask 2 in English: Table 15
- Subtask 2 in all other languages: Table 16

We introduced a loss weighting technique and introduced it as an additional hyperparameters. Since label distributions are highly skewed in subtask 1, we weight losses for each label \mathcal{L}_l $(l \in \{satire, opinion, reporting\})$ by w_l (i.e., $\mathcal{L}'_l = w_l \cdot \mathcal{L}_l$) such that they are inversely proportional to the count of each label c_l (i.e., $w_l \propto 1/c_l$)

Hyperparameter	Values
Base model Dataset	RoBERTa large Aug. (large) + official subtask 2 dataset,
Max steps Learning rate Batch size Weight decay Loss scaling Loss scale threshold Gradient clipping Warmup ratio	Aug. (small) + official subtask 2 dataset 80, 120, 160, 200 80, 6, 5, 4, 2 (×10 ⁻⁶) 32, 64 0.02, 0.01, 0.001 Yes, No N/A, 5, 10,000 1.0 0.2

Table 11: Hyperparamter search space for Stage I multitask training of English subtask 1 and 2

Hyperparameter	Values
Base model Dataset	XLM-RoBERTa large, RemBERT Official subtask 1 and 2 datasets in each
Max steps Learning rate Batch size Weight decay Loss scaling Loss scale threshold Gradient clipping Warmup ratio	language 80, 120, 160, 200 15, 12, 10, 8, 6, 4 (×10 ⁻⁶) 16, 32 0.02, 0.01, 0.001 Yes, No N/A, 5, 10,000 1.0 0.2

Table 12: Hyperparamter search space for Stage I multitask training of a single language (German, French, Italian, Polish or Russian)

while adding up to 1 (i.e., $\sum_{l} w_{l} = 1$).

$$w_l = \frac{\text{hmean}(c_{satire} + c_{opinion} + c_{reporting})}{c_l},$$

where hmean is harmonic mean.

For subtask 2, we carried out the classification in both a single multi-label classification and multiple, separate binary classifications. We have also regarded the choice of the classification method as a hyperparamter and incorporated this into the random search in Stage II ("classwise").

A.3 Details of Ensemble Construction

We created an ensemble for each language-subtask pair from the results of hyperparameter search. As outlined in Section 5.3, we implemented multiple ensemble methods and manually chose the best one for each language-subtask pair. Here, we show the details of ensemble construction and selection on each subtask.

A.3.1 Ensembles for Subtask 1

For subtask 1, we implemented three ensemble methods:

- **Top one** We choose the best model with the best macro-F1 in the development dataset.
- **Top 3 average** We picked three models based on the macro-F1 score in the development dataset.

Hyperparameter	Values
Base model	RoBERTa large, Stage I models
Dataset	Aug. (small), Aug. (large)
Max steps	
if PLŴ	100, 150, 200
if Stage I	30, 50, 80, 100, 150
Learning rate	
if PLM	20, 15, 10, 8, 6, 4, 3, 2 $(\times 10^{-6})$
if Stage I	$10, 8, 6, 5, 4, 2 (\times 10^{-6})$
Batch size	16, 32
Weight decay	0.02, 0.01, 0.001
Gradient clipping	1.0
Warmup ratio	0.2

Table 13: Hyperparamter search space for Stage II training of English subtask 1

Hyperparameter	Values			
Base model	XLM-RoBERTa large, RemBERT, Stage 1			
	models			
Dataset	Official dataset for each language			
Max steps				
if PLŴ	160, 200, 240			
if Stage I	30, 50, 80, 100, 150			
Learning rate				
if PLM	15, 12, 10, 8, 5 $(\times 10^{-6})$			
if Stage I	$10, 8, 6, 5, 4, 2 (\times 10^{-6})$			
Batch size	16, 32			
Weight decay	0.02, 0.01, 0.001			
Loss scaling)	Yes, No			
Gradient clipping	1.0			
Warmup ratio	0.2			

Table 14: Hyperparamter search space for Stage II training of German, French, Italian, Polish and Russian subtask 1

We take an average of the output probabilities (i.e., scores after softmax).

Bootstrap bagging We greedily add models to average ensemble with replacement until the score no longer improves or the ensemble size reaches five. We use the minimum F1 score of all the classes. This idea of trying to improve the worst-class performance was inspired by distributionally robust optimization.

We also considered different pools of candidate models to construct the ensembles from. Specifically, we either created an ensemble from (i) all the models from Stage I and II, and (ii) the models only from Stage II (i.e., only models that are fine-tuned on the target language).

Due to the highly imbalanced label distribution, especially the lack of satire pieces in the training dataset, we introduced two postprocessing methods at the ensembling stage:

- **Probability reweighting** We multiply the probability for satire label by a value, followed by renormalization of the probabilities by their sum.
- **Heuristics-based relabeling** The model tend to output the opinion label more than other labels in English, even though we balanced the training dataset (Section 3). Hence, we converted a portion

Hyperparameter	Values
Base model	RoBERTa large, Stage I models
Dataset	Official dataset
Classwise training	Yes, No
Max steps	
if PLŴ	100, 150, 200
if Stage I w/ classwise	80, 100, 120, 140
if Stage I w/o classwise	80, 100, 120, 140, 180
Learning rate	
if for PLM	$20, 15, 12, 10, 8, 6 (\times 10^{-6})$
if Stage I	$15, 12, 10, 8, 6, 4, 1 (\times 10^{-6})$
Batch size	16, 32
Weight decay	0.02, 0.01, 0.001
Loss scale threshold	N/A, 5, 10,000
Gradient clipping	1.0
Warmup ratio	0.2

Table 15: Hyperparamter search space for Stage II training of English subtask 2

Hyperparameter	Values
Base model	XLM-RoBERTa large, RemBERT,
Dataset Classwise training	Stage I models Official dataset Yes, No
Max steps if PLM if Stage I w/ classwise if Stage I w/o classwise	160, 200, 240, 280 80, 100, 120, 140 80, 100, 120, 140, 180
Learning rate	00, 100, 120, 140, 100
if for PLM	$15, 12, 10, 8, 6, 4 (\times 10^{-6})$
if Stage I	$15, 12, 10, 8, 6, 4, 1 (\times 10^{-6})$
Batch size Weight decay Loss scale threshold Gradient clipping Warmup ratio	16, 32 0.02, 0.01, 0.001 N/A, 5, 10,000 1.0 0.2

Table 16: Hyperparamter search space for Stage II training of German, French, Italian, Polish and Russian subtask 2

Ensemble		Postprocess		
Language	Method	Candidates	Reweighting	Relabeling
English French German Italian Polish Russian	Top 3 Top 3 Top 3 Top 3 Bagging Top 3	Stage I & II Stage II Stage II Stage I & II Stage II Stage I & II	1.5 1.5 1.5 20.0 1.5 1.0	Yes N/A N/A N/A N/A N/A

See Appendix A.3.1 for the description of each column.

Table 17: The selected ensemble method for each language in subtask 1

of predicted opinion labels to other labels with heuristics. First, we selected documents whose words consist of more than 0.8% CARDINAL named entities³. This is based on the intuition that both satire and reporting pieces tend to utilize numbers to be more persuasive. We then relabeled the selected documents with satire label if it contains "!" or "?". Otherwise, they were relabeled with reporting label.

The model pools and the postprocessing methods were also considered as an option and we compared all the combinations of the ensemble methods, the

³We used spaCy (https://spacy.io/) for named entity recognition.

	Language					
Label	English	French	German	Italian	Polish	Russian
Capacity and resources	Top3 (AP)*	Top3 (ROC)	Top1 (F1)*	Top5 (ROC)*	Top3 (ROC)	Top3 (F1)*
Crime and punishment	Bagging*	Top5 (F1)	Bagging	Top3 (F1)	Top3 (ROC)*	Top5 (F1)*
Cultural identity	Top5 (ROC)*	Top1 (F1)*	Top5 (F1)	Top5 (F1)*	Top5 (F1)*	Top3 (AP)*
Economic	Bagging*	Top1 (F1)	Top5 (RÓC)	Top5 (F1)*	Top3 (AP)*	Top3 (F1)
External regulation and reputation	Top3 (F1)*	Top5 (F1)*	Top1 (F1)	Top3 (AP)	Top3 (AP)	Top3 (ROC)
Fairness and equality	Top3 (AP)	Bagging*	Top3 (AP)	Top3 (AP)*	Top3 (F1)	Top5 (F1)
Health and safety	Top5 (ROC)	Top5 (ROC)*	Top3 (F1)*	Top5 (ROC)*	Top3 (ROC)	Top5 (F1)
Legality, constitutionality and jurisprudence	Bagging	Top3 (ROC)*	Top3 (F1)	Top5 (F1)*	Top5 (F1)*	Top5 (F1)*
Morality	Top5 (AP)*	Top3 (AP)*	Top3 (F1)*	Top5 (F1)	Top1 (F1)	Top3 (AP)*
Policy prescription and evaluation	Stacking*	Top3 (AP)*	Top5 (ROC)*	Bagging*	Top3 (ROC)*	Top3 (AP)*
Political	Top5 (F1)*	Top3 (AP)	Top3 (AP)	Top3 (F1)	Top3 (ROC)*	Top3 (AP)
Public opinion	Top3 (F1)*	Top5 (F1)*	Top1 (F1)*	Top3 (F1)	Top5 (F1)	Top3 (AP)
Quality of life	Top3 (AP)*	Top1 (F1)	Top5 (ROC)*	Top3 (F1)	Top3 (ROC)	Top3 (ROC)
Security and defense	Bagging*	Top3 (ROC)	Top3 (AP)	Top5 (F1)	Top5 (F1)*	Top5 (ROC)

* Chooses models from both Stage I and II. Otherwise, models are chosen only from Stage II. See Appendix A.3.2 for the details about the ensemble methods. Table 18: The selected ensemble method for each language in subtask 2

model pools and the postprocessing methods.

Due the scarcity of the development data, the results tend to be unstable. Hence, we manually chose the best ensemble type for each language with following criteria while monitoring leave-oneout metrics on the development dataset.

- We try to choose model with a good class score balance (i.e., good macro-F1) and good general classification abilities (good mAP and ROC-AUC).
- Unless the difference is unbearably large, we tried to avoid top one model as it can be unstable.

After choosing the best ensemble method, model pool and postprocessing method for each language, we recreated the ensemble using the whole development dataset. The selected ensemble method for each language is shown in Table 17.

A.3.2 Ensembles for Subtask 2

For subtask 2, we implemented nine ensemble methods:

Top one We choose the best model with the best macro-F1 in the development dataset.

Top *n* **average** We picked *n* models based on the score in the development dataset. We take average of the output probabilities (i.e., score after the sigmoid). We adopted ranking by (1) F1 score with n = 3, (2) average precision score with n = 3, (3) ROC-AUC score with n = 3, (4) F1 score with n = 5, (5) average precision score with n = 5, and (6) ROC-AUC score with n = 5.

- **Bootstrap bagging** Same as subtask 1 but we optimize F1 score.
- Stacking ensemble We fit lasso regression classifier on the development dataset (C = 1.0), regarding probability from each model as a feature.

As in subtask 1, we considered different pools of

candidate models to construct the ensembles from (Appendix A.3.1).

We manually chose the best ensemble method and model pool for each language-*label* pair in the same way as subtask 1. The selected ensemble method for each language-label pair is shown in Table 18.