Synthesising Personality with Neural Speech Synthesis

Shilin Gao * The University of Edinburgh Cambridge University Press & Assessment shilin.gao@cambridge.org

David A. Braude [†]

CereProc Ltd. Sanas.ai david@sanas.ai

Abstract

001 Matching the personality of conversational agents to the personality of the user can significantly improve the user experience, with many successful examples in text-based chatbots. It is also important for a voice-based system to be able to alter the personality of the speech as perceived by the users. In this pilot study, fifteen voices were rated using Big Five personality traits. Five content-neutral sentences were chosen for the listening tests. The audio data, together with two rated traits (Extrover-011 sion and Agreeableness), were used to train a neural speech synthesiser based on one male and one female voices. The effect of altering 015 the personality trait features was evaluated by a second listening test. Both perceived extroversion and agreeableness in the synthetic voices 017 were affected significantly. The controllable range was limited due to a lack of variance in the source audio data. The perceived personality traits correlated with each other and with the naturalness of the speech.

1 Introduction

031

The law of attraction in human-robot interaction means users prefer social robots with similar personality traits to themselves (Park et al., 2012). Previous work has shown that it is possible to design a text-based chatbot with a pre-defined personality (Ahmad et al., 2020; Ruane et al., 2021), and matching the personality of the agent to the personality of the user can significantly improve the user experience (Smestad and Volden, 2019; Matthew P. Aylett

CereProc Ltd. Heriot-Watt University matthewaylett@gmail.com

Catherine Lai The University of Edinburgh c.lai@ed.ac.uk

Fernau et al., 2022). Personality in voice-based conversational agent is much less investigated, but the effect is no less significant. People attribute traits to others in less than a second after hearing them in video and/or audio recordings (Reeves and Nass, 1996; Uleman et al., 2008). The same effect extends to machines that display human-like features including embodied conversational agents (Nass and Brave, 2005). The perceived personality from speech is consistent across listeners (McAleer et al., 2014). This opens the possibility of generating synthetic voices that encourage users to attribute pre-defined traits to the artificial intelligence conversational agents they interact with.

Previous work (Aylett et al., 2017) has shown that personality can be manipulated with a speech synthesis system. The effect is restrained by the system used: unit selection is heavily constrained by the corpus recorded (though there have been advances in addressing this (Buchanan et al., 2018)), whilst HMM-based Speech Synthesis (HTS) is constrained by perceived naturalness. Neural speech synthesis systems such as Wavenet (Oord et al., 2016) and Tacotron (Wang et al., 2017a) has shown an improved ability to generate natural sounding output. This has led to advancement in expressive speech synthesis (Wang et al., 2017b, 2018; Zhang et al., 2019). However the focus is on manipulating the style of single utterances and is different from synthesising a voice with a consistent personality. Recent work (Shiramizu et al., 2022) achieved altering the social perception of synthetic speech by controlling single speech-based features such as pitch. It is interesting to see the effect of using neural speech synthesis system to manipulate the perceived personality traits of the output voice.

In this work the use of Big Five scores is ex-

^{*}This author is currently affiliated with Cambridge University Press & Assessment. Research was conducted while studying at The University of Edinburgh.

[†]This author is currently affiliated with Sanas.ai. Research was conducted while working at CereProc Ltd.

plored for directly controlling the perceived personality of the synthetic speech. Big Five, or OCEAN
model (John et al., 1999), is widely used the domain of human-computer interaction (Vinciarelli and Mohammadi, 2014). A condensed version
(Rammstedt and John, 2007) that reduces the original 44 statements to ten while preserving a high level of accuracy was used.

2 Experiments

091

100

101

103

104

105

106

107

108

109

110

2.1 Big Five Rating of Source Voices

Our dataset comprised of 15 English native speaker voices taken from CereProc's voice bank. The voices varied by accent and gender, see Table 1.

Gender	Received	Scottish	Irish	Total
	Pronun-		En-	
	ciation		glish	
Male	5	2	0	7
Female	5	2	1	8
Total	10	4	1	15

Table 1: Accent and gender distribution

For the listening tests, five news sentences were chosen for their content being emotionally neutral but can be read with different personalities (see Appendix A Table 2). 28 English native listeners were recruited from Amazon Mechanical Turk (AMT) to rate the Big Five personality traits of each source voice. A web-based listening test was used to measure Big Five based on ten personality questions (Rammstedt and John, 2007) with an additional naturalness question using a 5-point Likert scale. Two slide bars were used to measure perceived age (10-70), and perceived gender (0-1, from woman to man). The system displayed the audio transcript and allowed participants to play the audio stimuli repeated times. A screen shot of the listening test page is in shown in Figure 2. Each participant listened to a subset of 5 speakers and for each of those speakers they listened to 5 audio examples. The audio order was randomised for each listener and each audio example was rated by nine or ten listeners.

Results were averaged by voice to give an overall personality score for that voice and are shown in Figure 1. Extroversion and agreeableness were chosen as the two personality traits to control as they showed the most variation.

Figure 3 shows the spread of the voices in the 1-5 Likert scale across both traits. The variation

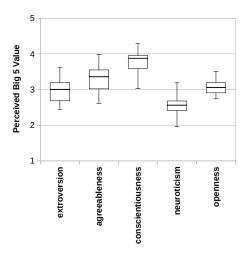


Figure 1: Box Plot of Big Five personalities averaged by voice.

111

112

113

114

115

116

117

118

119

120

121

122

123

124

125

126

127

128

129

130

131

132

133

134

135

136

137

138

140

141

142

143

144

across the two traits in the database is between 2 and 4. This is expected as voice talents are often chosen on similar criteria, and the recording process for speech synthesis tends to avoid high energy emotional content which puts an artificial limit on the possible perceived personality variation within the voice. There is a positive correlation between the two traits (Pearson r = 0.664, df = 13, p < 0.05). The *r*-squared value is relatively low (0.441), meaning that although there is a significant positive correlation, it might not be linear or the data might not be enough to make an accurate prediction. Theoretically, the Big Five model is based on factor analysis which aims at producing independent dimensions (John et al., 1999), however, this is for actual personality and may not translate to independence in *perceived* personality.

2.2 Building the Multiple Speaker Synthesis Voice

We used CereProc's Deep Neural Network (DNN) speech synthesis system CereWave to build a multispeaker voice. CereWave uses a recurrent neural network architecture to firstly produce prosody targets, and then produce an intermediate acoustic feature set. After predicting the acoustic features, it uses a custom neural vocoder to produce the final output waveforms. Its inputs include phonetic, linguistic, language, accent and speaker features, in which speaker features include age and gender. For this experiment, the personality dimensions chosen at the first stage (extroversion and agreeableness) are appended to the above features in the format of an average voice score on a 5-point Likert scale. Due to the time constraints of this research and

				the h	nigl	n st	reet.					
	Statement	Disagree strongly	Disagree a little	Neither agree nor disagree	Agree a little	Agree strongly	Statement	Disagree strongly	Disagree a little	Neither agree nor disagree	Agree a little	Agree strongl
Replay	This person is reserved.	0	0	0	\odot	\bigcirc	This person tends to find fault with others.	0	0	0	0	0
	This person is generally trusting.	0	0	0	\circ	0	This person does a	0	0	0	0	0
	This person tends to be lazy.	0	0	0	$^{\circ}$	0	throrough job. This person gets nervous	0	0	0	0	0
	This person is relaxed, handles stress well.	0	0	0	0	0	easily. This person has an active	0	0	0	0	0
	This person has few artistic interests.	0	0	0	0	0	imagination. This voice sounds					
	This person is outgoing, sociable.	0	0	0	0	0	natural.	0	0			0
	What gender do you think person is?	this W	oman	50		Man	What age do you think this person is?	10		40		7

Figure 2: Screen shot of web based listening test used to evaluate Big Five.

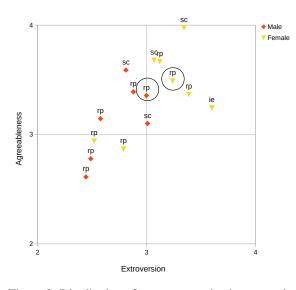


Figure 3: Distribution of average perceived extroversion and agreeableness by voice, target voices circled.

its nature of pilot study, we limited the data to a total of 1,000 utterances from the neutral speaking style data (totalling approximately 2 hours of data), which puts an limitation on the naturalness.

145

146

147

148

149

151

152

153

155

156

157

158

159

When synthesising from an average voice, an original speaker specification can be used to generate synthesis sounding like that speaker. Two voices, one male and one female, close to the global mean for all voices in terms of extroversion and agreeableness, were chosen to synthesise stimuli (Male voice: mean extroversion 3.0, mean agreeableness 3.4; Female voice: mean extroversion 3.2, mean agreeableness 3.5). In addition, natural recordings for each of these speakers were used as a high naturalness anchor, and synthesis using a previous generation DNN system were used as a low naturalness anchor. Five utterances were synthesised for all synthesis conditions.

160

161

162

163

164

165

166

167

168

169

170

171

172

173

174

175

176

177

178

179

180

181

182

183

184

185

186

187

188

189

190

191

2.3 Evaluating the Synthesis of Agreeableness and Extroversion

A second AMT listening test was carried out using the same interface and methodology described in section 2.1 with 18 participants. It is expected that synthesised voices' personality would not match the reference speakers exactly but should be similar. This was the case for the male voice but the synthesis process reduced both the perceived extroversion and agreeableness of the female voice (Male voice: mean extroversion 3.0, mean agreeableness 3.4; Female voice: mean extroversion 2.9, mean agreeableness 3.1).

Results were averaged over the 10 utterances (5 spoken by two voices) and a by-materials repeated measures MANOVA was carried out with perceived extroversion and agreeableness as the dependent variable. Target extroversion (tgt-e: low/high) and nested target agreeableness (tgt-a: low/high) were within-materials factors, with base synthesis voice (gender: male/female) as a betweenmaterials factor. Both target factors were significant in a multivariate test (Wilks Lambda: tgt-a (F(2, 7)=21.258, p=0.001), tgt-e (F(2, 7)=11.422),p < 0.01), gender did not have a significant effect. Univariate tests with a Greenhouse-Geisser correction (sphericity not assumed) showed that target extroversion significantly affected perceived extroversion (tgt-e F(1, 8)=24.981, p=0.001) but not per-

ceived agreeableness, whereas target agreeableness 192 significantly affected both perceived agreeability (tgt-e F(1, 8)=47.399, p < 0.001) and extroversion (tgt-e (F(1, 8)=34.561, p<0.001)).

> In terms of the adjusted means by target groups, agreeableness has the desired effect on perceived agreeableness (tgt-a low: mean 2.922, Standard Error (SE) 0.048; high: mean 3.206, SE 0.039), but also significantly affected perceived extroversion (tgt-a low: mean 2.639, SE 0.055; high: 3.156, SE 0.06). Extroversion had the opposite affect on perceived extroversion as the higher target actually reduced perceived extroversion (tgt-e low: mean 3.019, SE 0.053; high: 2.775, SE 0.034).

The effect of trait targeting on speech rate, pitch and amplitude is also evaluated using Pearson's correlation analysis. Only speech rate had a significant effect (extroversion/words-per-second: r(40)=0.29, p<0.05), agreeableness/words-persecond: *r*(40)=0.23, p<0.005).

Figure 4 shows the average extroversion/ agreeableness by synthesis type. The manipulation targets are: '+e+a' to be positioned at 4,4; '+e-a' at 4,2; '-e+a' at 2,4; and '-e-a' at 2,2. It is shown that the perceived variation is much lower than this (between 2.5 and 3.5), and the spread does not form the pattern expected above.

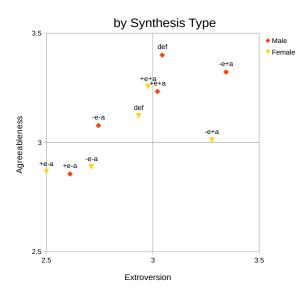


Figure 4: Distribution of average perceived extroversion and agreeableness for different synthesis types. 'def': synthesis with no personality modelling. '+': high(4), '-': low(2). 'e': extroversion, 'a': agreeableness.

2.3.1 Effect on naturalness

219

193

194

195

197

198

199

201

205

206

209

212

213

214

215

217

218

A univariate repeated measures ANOVA with a Greenhouse-Geisser correction (sphericity could not be assumed) was carried out to explore the effect of trait targeting on perceived naturalness. Naturalness, initially recorded on a 1-5 Likert scale, was averaged by utterance for each synthesis type and used as the dependent variable. The model matched that used in the previous MANOVA. Target extroversion (tgt-e: low/high) and nested target agreeableness (tgt-a: low/high) were withinmaterials factors, with base synthesis voice (gender: male/female) as a between-materials factor. Target agreeableness was significant (F(1,8)=39.784), p < 0.001) where a high target increased perceived naturalness (tgt-a low: mean 2.8, SE 0.073; high: mean 3.339, SE 0.052). There was also a significant effect for an interaction between voice and target extroversion (F(1,8)=5.967, p<0.05). This effect was caused by high target extroversion increasing perceived naturalness for the female voice (tgt-e*gender low: mean 2.289, SE 0.091; high: mean 3.178, SE 0.078) and reducing naturalness for the male voice (tgt-e*gender low: mean 3.144, SE 0.091; high: mean 2.967, SE 0.078).

223

224

225

226

227

228

229

230

231

232

233

234

235

236

237

238

239

240

241

242

243

244

245

246

247

249

250

251

252

253

254

255

256

257

259

260

261

263

265

266

267

268

269

270

271

Values for perceived extroversion, agreeableness and naturalness were averaged across subjects for each of the utterances in all four conditions (tgt-e: low/high, tgt-a: low/high) and for both male and female voices (40 data points in total). A Pearson correlation showed a significant positive correlation between perceived extroversion, perceived agreeableness and perceived naturalness. (extroversion/agreeableness: r(40)=0.507, p=0.001, extroversion/naturalness: r(40)=0.641, p<0.001, agreeableness/naturalness r(40)=0.512, p=0.001).

3 Discussion

This pilot study shows that using the personality traits to control the perceived personality of a synthetic voice is feasible with a modern DNN / neural vocoder system. Readers are invited to listen to sample natural and synthetic speech from https://cereproc.s3-eu-west-1. amazonaws.com/samples/shilin2019/ index.html. Changing input features and manipulating the target for agreeableness both alter the perceived personalities in the expected direction. However, the range in agreeableness that can be controlled, as well as the lack of a similar result for extroversion, show that controlling perceived personality is a far from simple process.

Two limitations have compromised the results of the study: 1) The corpus used as a basis for

this experiment was comprised of voices originally 272 selected for being extrovert and agreeable, which 273 can be seen from Figure 1 and Figure 3. With a 274 machine learning approach this means when tar-275 gets are set within outlying regions the system has to extrapolate the results which leads to unnatural 277 results as they are not based on actual observations. 278 This is shown for agreeableness where lower target 279 scores (unseen in the data) generate stimuli rated lower for naturalness. In future work it will be 281 important to source a corpus with a much wider variation in perceived Big Five personality traits. 2) The interaction between traits and naturalness appear to complicate perceived trait scores. In pre-285 vious work, using actual vocal change in the data, or changing synthesis style, appeared to change Big Five without correlating with naturalness variation (Aylett et al., 2017). This work, however, shows a strong correlation between perceived agreeable-290 ness and perceived extroversion and naturalness. Such collinearity means it is difficult to produce stable results. The confounding effect is possibly intensified by using an average voice built with a limited amount of source data. 295

4 Conclusion and future work

296

297

298

310

311

314

315

317

To summarise our findings: 1) The prototype system showed a Big Five trait could be learned and controlled, though control may be limited in the controllable range. 2) Naturalness can interact with personality traits and ensuring the underlying average voice is as natural as possible is an important consideration. 3) Correlations across traits may interfere with final results.

The next steps would be to repeat the annotation and training with a dataset that contains a wide variety of speakers such as VCTK (Yamagishi et al., 2019), and apply the synthetic voice in a multi-turn voice-based conversational agent set-up. Spontaneous speech corpus rather than fluence read speech corpus can also be used to build synthetic voice with distinctive perceived personality (Gustafson et al., 2021). Methods of including personality features that are more sophisticated than concatenation on the input features can be explored, both in terms of architecture and training approaches (Gibiansky et al., 2017).

318Further experiments can be using personality319synthesis in speech together with text-based per-320sonality generation. This work suggests the pos-321sibility of making a chatbot speak in a voice with

1) pre-defined personality based on the generated 322 text, which can be matching or mismatching, and 2) 323 adaptive personality based on the personality of the 324 user, as such adaptation is shown possible in text-325 based chatbots (Fernau et al., 2022). A multi-turn 326 conversational set-up can be used to experiment 327 the consistency of synthetised personality. The per-328 ception and impact of synthesised personality in 329 different cultural context can also be explored in various user studies. 331

332

333

334

335

336

337

339

340

341

342

343

345

346

347

349

350

351

352

353

354

355

356

357

359

360

361

362

363

364

365

367

368

5 Acknowledgements

This work was supported by the European Union's Horizon 2020 Research and Innovation program under Grant Agreement No 780890 (Grassroot Wavelengths). Research was conducted while Shilin Gao was studying at The University of Edinburgh. This author is currently working at Cambridge University Press & Assessment.

References

- Rangina Ahmad, Dominik Siemon, and Susanne Robra-Bissantz. 2020. Extrabot vs introbot: The influence of linguistic cues on communication satisfaction. In *AMCIS*.
- Matthew P Aylett, Alessandro Vinciarelli, and Mirjam Wester. 2017. Speech synthesis for the generation of artificial personality. *IEEE Transactions on Affective Computing*.
- Christopher G. Buchanan, Matthew P. Aylett, and David A. Braude. 2018. Adding personality to neutral speech synthesis voices. In *SPECOM*.
- Daniel Fernau, Stefan Hillmann, Nils Feldhus, Tim Polzehl, and Sebastian Möller. 2022. Towards personality-aware chatbots. In *Proceedings of the* 23rd Annual Meeting of the Special Interest Group on Discourse and Dialogue, pages 135–145.
- Andrew Gibiansky, Sercan Arik, Gregory Diamos, John Miller, Kainan Peng, Wei Ping, Jonathan Raiman, and Yanqi Zhou. 2017. Deep voice 2: Multi-speaker neural text-to-speech. In I. Guyon, U. V. Luxburg, S. Bengio, H. Wallach, R. Fergus, S. Vishwanathan, and R. Garnett, editors, *Advances in Neural Information Processing Systems 30*, pages 2962–2970. Curran Associates, Inc.
- Joakim Gustafson, Jonas Beskow, and Éva Székely. 2021. Personality in the mix-investigating the contribution of fillers and speaking style to the perception of spontaneous speech synthesis. *Proc. 11th ISCA SSW*, pages 48–53.

- 370 371 372 373 374 375 376 377 378 379 380
- 333
- 38
- 38
- 39
- 3
- 39

39

39

400 401 402

403 404

405 406 407

- 408 409
- 410
- 411 412
- 413 414
- 415
- 416 417
- 418
- 420
- 421
- 422

- Oliver P John, Sanjay Srivastava, et al. 1999. The big five trait taxonomy: History, measurement, and theoretical perspectives. *Handbook of personality: Theory and research*, 2(1999):102–138.
- Phil McAleer, Alexander Todorov, and Pascal Belin. 2014. How do you say 'hello'? personality impressions from brief novel voices. *PloS one*, 9(3).
 - C. Nass and S. Brave. 2005. *Wired for speech: How voice activates and advances the Human-Computer relationship.* The MIT Press.
- Aaron van den Oord, Sander Dieleman, Heiga Zen, Karen Simonyan, Oriol Vinyals, Alex Graves, Nal Kalchbrenner, Andrew Senior, and Koray Kavukcuoglu. 2016. Wavenet: A generative model for raw audio. arXiv preprint arXiv:1609.03499.
 - Eunil Park, Dallae Jin, and Angel P del Pobil. 2012. The law of attraction in human-robot interaction. *International Journal of Advanced Robotic Systems*, 9(2):35.
- Beatrice Rammstedt and Oliver P John. 2007. Measuring personality in one minute or less: A 10-item short version of the big five inventory in english and german. *Journal of research in Personality*, 41(1):203– 212.
- B. Reeves and C. Nass. 1996. *The media equation: How people treat computers, television, and new media like real people and places*. Cambridge University Press.
- Elayne Ruane, Sinead Farrell, and Anthony Ventresque. 2021. User perception of text-based chatbot personality. In Chatbot Research and Design: 4th International Workshop, CONVERSATIONS 2020, Virtual Event, November 23–24, 2020, Revised Selected Papers 4, pages 32–47. Springer.
- Victor Kenji M Shiramizu, Anthony J Lee, Daria Altenburg, David R Feinberg, and Benedict C Jones. 2022. The role of valence, dominance, and pitch in perceptions of artificial intelligence (ai) conversational agents' voices. *Scientific Reports*, 12(1):22479.
- Tuva Lunde Smestad and Frode Volden. 2019. Chatbot personalities matters: improving the user experience of chatbot interfaces. In Internet Science: INSCI 2018 International Workshops, St. Petersburg, Russia, October 24–26, 2018, Revised Selected Papers 5, pages 170–181. Springer.
- James S Uleman, S Adil Saribay, and Celia M Gonzalez. 2008. Spontaneous inferences, implicit impressions, and implicit theories. *Annu. Rev. Psychol.*, 59:329– 360.
- Alessandro Vinciarelli and Gelareh Mohammadi. 2014. A survey of personality computing. *IEEE Transactions on Affective Computing*, 5(3):273–291.

Yuxuan Wang, RJ Skerry-Ryan, Daisy Stanton, Yonghui Wu, Ron J Weiss, Navdeep Jaitly, Zongheng Yang, Ying Xiao, Zhifeng Chen, Samy Bengio, et al. 2017a. Tacotron: Towards end-to-end speech synthesis. *arXiv preprint arXiv:1703.10135*. 423

424

425

426

427

428

429

430

431

432

433

434

435

436

437

438

439

440

441

442

443

444

445

446

447

448

- Yuxuan Wang, RJ Skerry-Ryan, Ying Xiao, Daisy Stanton, Joel Shor, Eric Battenberg, Rob Clark, and Rif A Saurous. 2017b. Uncovering latent style factors for expressive speech synthesis. *arXiv preprint arXiv:1711.00520*.
- Yuxuan Wang, Daisy Stanton, Yu Zhang, RJ Skerry-Ryan, Eric Battenberg, Joel Shor, Ying Xiao, Fei Ren, Ye Jia, and Rif A Saurous. 2018. Style tokens: Unsupervised style modeling, control and transfer in end-to-end speech synthesis. *arXiv preprint arXiv:1803.09017*.
- Junichi Yamagishi, Christophe Veaux, Kirsten MacDonald, et al. 2019. Cstr vctk corpus: English multispeaker corpus for cstr voice cloning toolkit (version 0.92).
- Ya-Jie Zhang, Shifeng Pan, Lei He, and Zhen-Hua Ling. 2019. Learning latent representations for style control and transfer in end-to-end speech synthesis.
 In *ICASSP 2019-2019 IEEE International Conference on Acoustics, Speech and Signal Processing* (*ICASSP*), pages 6945–6949. IEEE.

A Appendix A: Sentences used in the listening tests

Sentence ID	Sentence
180	He also defended the company's
	policy of releasing new services
	and tools to users before they
	were finished products.
189	No charges were made, but two
	men have been thrown off the
	programme.
205	After a gruelling ten minute
	phone interview the reporter had
	a new job.
216	There is controversy around
	these findings: some people
	have tried to replicate them,
	although not using exactly the
	same methods, and got different
	results.
259	Even as voters drift away from
	party politics, they can get very
	heated and involved in the
	politics of the high street.

Table 2: Selected sentences for listening tests

449 450