Locally Typical Sampling

Clara Meister¹ Tiago Pimentel² Gian Wiher¹ Ryan Cotterell^{1,2}

¹ETH Zürich, Switzerland ²University of Cambridge, UK clara.meister@inf.ethz.ch tp472@cam.ac.uk gian.wiher@inf.ethz.ch ryan.cotterell@inf.ethz.ch

Abstract

Today's probabilistic language generators fall short when it comes to producing coherent and fluent text despite the fact that the underlying models perform well under standard metrics (e.g., perplexity). This discrepancy has puzzled the language generation community for the last few years. In this work, we posit that the abstraction of natural language generation as a discrete stochastic process—which allows for an information-theoretic analysis—can provide new insights into the behavior of probabilistic language generators, for example, why high-probability texts can be dull or repetitive. Humans use language as a means of communicating information, aiming to do so in a simultaneously efficient and error-minimizing manner; in fact, psycholinguistics research suggests humans choose each word in a string with this subconscious goal in mind. We formally define the set of strings that meet this criterion: Those for which each word has an information content close to the expected information content, namely, the conditional entropy of our model. We then propose a simple and efficient procedure for enforcing this criterion when generating from probabilistic models, which we call locally typical sampling. Automatic and human evaluations show that, in comparison to nucleus and top-k sampling, locally typical sampling offers competitive performance (in both abstractive summarization and story generation) in terms of quality while consistently reducing degenerate repetitions.

1 Introduction

Modern probabilistic models have repeatedly demonstrated their prowess at modeling natural language, placing high probability on held-out corpora from many different domains (Brown et al., 2020; Hoffmann et al., 2022; Chowdhery et al., 2022). Yet when used as text generators, their performance is far from perfect. One of the largest determinants of the generated text's qual-

ity is the choice of **decoding strategy**—that is, the decision rule used to extract strings from a model. Perhaps surprisingly, for many language generation tasks, decoding strategies that aim to find the highest-probability strings produce text that is undesirable (Holtzman et al., 2020; See et al., 2019; Eikema and Aziz, 2020; Zhang et al., 2021; DeLucia et al., 2021). For instance, Stahlberg and Byrne (2019) report that in their neural machine translation experiments, the highestprobability string is usually the empty string. On the other hand, stochastic strategies, which take random samples from the model, often lead to text with better qualitative properties (Fan et al., 2018; Holtzman et al., 2020; Basu et al., 2021). However, stochastic strategies still have a host of other problems, while not entirely dispensing with those seen in maximization-based approaches.¹

At first glance, it is unintuitive that highprobability strings are often neither desirable nor human-like. Due to this pathology, a number of studies have concluded that there must be faults in the training objective or architecture of the probabilistic models behind language generators (Welleck et al., 2020; Guan et al., 2020; Li et al., 2020, inter alia). Yet, this conclusion is at odds with these models' performance in terms of other metrics. The fact that modern models can place high probability on held-out text suggests that they provide good estimates (in at least some aspects) of the probability distribution underlying human language. We posit that looking at language generation through an information-theoretic lens may shed light on this paradox.

Communication via natural language can intuitively be cast in information-theoretic terms. Indeed, there is a long history of studying language through the lens of information theory (Shannon,

¹While maximization-based strategies can produce text that is generic or degenerate, stochastic strategies occasionally produce nonsensical text. Both types of strategies tend to eventually fall into repetitive loops.

1948, 1951; Hale, 2001; Piantadosi et al., 2011; Pimentel et al., 2020, inter alia). In this paradigm, linguistic strings are messages used to convey information, and their information content can be quantified as a function of their probability of being uttered—often driven by context. Assuming that humans use language in order to transmit information in an efficient vet robust manner (Zaslavsky et al., 2018; Gibson et al., 2019), the subset of strings typically used by humans should encode information at some (perhaps near-optimal) rate.² In fact, prior works studying the uniform information density hypothesis (Levy and Jaeger, 2007; Mahowald et al., 2013) empirically observed this property in humans' use of natural language.

These insights lead us to re-think what it means to be a probabilistic language generator. First, we contend that language generators, in some cases, can be thought of as discrete stochastic processes. This, in turn, allows us to cleanly define typicality (and the typical set) for these processes. We argue, however, that due to discrepancies between the model behind these generators and the true distribution over natural language strings, directly sampling from the typical set is not a good idea. Indeed, for language generators that do not use an end-of-string (EOS) state, this is exactly what is done by ancestral sampling—a decoding strategy not known for providing high-quality text. Inspired by research on human sentence processing, we then define the more restrictive notion of *local* typicality, and argue that if we want text generated from a model to be "human-like," we should perhaps enforce this information-theoretic criterion in generations ourselves. To this end, we develop a new algorithm, which we call locally typical sampling. Concretely, we hypothesize that for text to be perceived as natural, each word should have an information content close to its expected information content given prior context. When sampling from probabilistic language generators, we should limit our options to strings that adhere to this property. In experiments on abstractive summarization and story generation, we observe that, compared to nucleus and top-ksampling: (i) locally typical sampling reduces the number of degenerate repetitions, giving a REP value (Welleck et al., 2020) on par with human text, and (ii) text generated using typical sampling is generally closer in quality to that of human text.³

2 Two Views of Language Modeling

In this work, we discuss language models⁴ in an information-theoretic light. Our first step towards this goal is to re-frame their presentation. Concretely, we put forth that there are actually two lenses through which we can view language modeling productively. Under the traditional lens, we can think of a language model as a distribution over full strings: A language model constitutes the distribution of a single string-valued random variable. Under an alternative lens, we can think of a language model as a discrete stochastic process: a collection of indexed random variables. We compare and contrast these views formally, and then show how to use the language process view to derive a new sampling algorithm in §5.

2.1 A Single String-Valued Random Variable

We codify the traditional view of language modeling in the following definition. Let V be an alphabet—a non-empty, finite set.

Definition 2.1 (Language Model). A language model p is a probability distribution over all strings $\mathbf{y} \in \mathcal{V}^{*,5}$ Under this view, we can think of a language model as describing a single \mathcal{V}^{*} -valued random variable.

Under Definition 2.1, it is common to express a language model in the following factorized form

$$p(\boldsymbol{y} = y_1 \cdots y_T) = \prod_{t=1}^{T} p(y_t \mid \boldsymbol{y}_{< t}) \qquad (1)$$

where we define $\boldsymbol{y}_{< t} \stackrel{\text{def}}{=} \langle y_0, \dots, y_{t-1} \rangle$ with the padding $y_0 = \text{Bos}$ as a distinguished beginning-of-sequence symbol. Through the chain rule of

²Information rate may be defined with respect to time (as is the case with spoken language) or with respect to a specific linguistic unit, such as a word (as is the case with text).

³An implementation of typical sampling can be found in the HuggingFace Transformers library (Wolf et al., 2020).

⁴Here we use the term language model to refer to any (valid) probability distribution over natural language strings. We subsequently specify the necessary conditions for validity. Note that this distribution may also be conditioned on an input.

⁵The Kleene closure of a set $\mathcal V$ is defined as $\mathcal V^*\stackrel{\mathrm{def}}{=}\bigcup_{n=0}^\infty \mathcal V^n.$

probability, we can *always* factorize a model as in Eq. (1). The process which produces such a factorization is called **local normalization**.⁶ However, with local normalization, we encounter a subtlety: One has to define each conditional probability $p(y_t \mid \boldsymbol{y}_{< t})$ not over \mathcal{V} , but rather over the augmented set $\overline{\mathcal{V}} \stackrel{\text{def}}{=} \mathcal{V} \cup \{\text{Eos}\}$, that is, where we have added the distinguished end-of-string symbol Eos. Why? Because *without* Eos, it would be impossible to normalize the language model, that is, have it sum to $1.^7$

2.2 A Discrete Stochastic Process

Interestingly, the factorization in Eq. (1) suggests that we might view language models, not as a single string-valued random variable, but rather as a collection of random variables $\{Y_t\}_{t=1}^{\infty}$, namely, as a discrete stochastic process. Under this view, we arrive at the following definition of what we term a language *process*, to distinguish it from the definition of a language model given above.

Definition 2.2 (Language Process). A language process over V is a discrete stochastic process $Y = \{Y_t\}_{t=1}^{\infty}$ where each Y_t is \overline{V} -valued. The process is described by a distribution p, and we denote its conditional distribution as $p(Y_t = y_t \mid Y_{< t} = y_{< t})$ for t > 0. In slight abuse of notation but out of convention, we take Y_t for $t \leq 0$ to be Bos, i.e., conditioning p on just Bos signifies the initial distribution of the process.

Definition 2.2 is very generic. In words, it just says that a language process is any discrete process where we sample a new word⁹ given the previously sampled words. The first question that naturally comes to mind is when the definitions of a language model and a language process coincide. As it turns out, there is a simple answer.

Definition 2.3 (Tightness). Let $Y = \{Y_t\}_{t=1}^{\infty}$ be a language process over alphabet \mathcal{V} with dis-

tribution p. A language process is **tight** (Booth and Thompson, 1973) if and only if

$$\sum_{\boldsymbol{y} \in (\mathcal{V}^* \otimes \{ \text{eos} \})} \prod_{t=1}^{|\boldsymbol{y}|} p(Y_t = y_t \mid \boldsymbol{Y}_{< t} = \boldsymbol{y}_{< t}) = 1$$
(2)

where $A \otimes B \stackrel{\text{def}}{=} \{ ab \mid a \in A, b \in B \}.$

In words, tightness says that a language process must not leak probability mass to infinite strings. Because a language model must be a (valid) probability distribution, it must also be tight.

Proposition 2.4. Let $\mathbf{Y} = \{Y_t\}_{t=1}^{\infty}$ be a language process over alphabet \mathcal{V} with distribution p and let $p_t \stackrel{\text{def}}{=} \frac{\sum_{\mathbf{y} \in (\mathcal{V}^{t-1} \otimes \{\text{EoS}\})} \prod_{i=1}^{|\mathbf{y}|} p(Y_i = y_i | \mathbf{Y}_{< i} = \mathbf{y}_{< i})}{\sum_{\mathbf{y} \in \mathcal{V}^{t-1}} \prod_{i=1}^{|\mathbf{y}|} p(Y_i = y_i | \mathbf{Y}_{< i} = \mathbf{y}_{< i})}.$ Then \mathbf{Y} is tight if and only if $p_t = 1$ for some $0 < t < \infty$ or $\sum_{t=1}^{\infty} p_t \to \infty$.

Proof. Note that p_t is the probability of sampling Eos at *exactly* step t given that the history of the string is of length (t-1).

- Case 1: Suppose $p_t = 1$ for some $0 < t < \infty$. Then, Y is clearly tight as no probability mass is leaked to strings beyond length t, where $t < \infty$.
- Case 2: Now suppose $p_t < 1$ for all t. In this case, we have that the probability of all infinite-length strings is given by $\prod_{t=1}^{\infty} (1-p_t)$. However, by a standard result (see, e.g., Knopp, 1954, Ch. 12), we have that $\prod_{t=1}^{\infty} (1-p_t) = 0 \iff \sum_{t=1}^{\infty} p_t \to \infty$, provided $p_t < 1$.

Both cases together complete the proof.

We can now see that language processes are strictly more general than language models: Eq. (1) shows us that any language model can be written as a language process, but Proposition 2.4 shows the converse is not necessarily true. Indeed, Proposition 2.4 allows us to easily construct a simple language process (example given below) that cannot be converted to a language model, which motivates the formalism.

Example 2.5. Let $\mathcal{V} = \{a\}$. Define a language process $\mathbf{Y} = \{Y_t\}_{t=1}^{\infty}$ over \mathcal{V} such that each Y_t is distributed according to $p(a \mid \mathbf{y}_{< t}) = 1 - \frac{1}{2^{t+1}}$ and $p(\text{EoS} \mid \mathbf{y}_{< t}) = \frac{1}{2^{t+1}}$. Note that we keep the

⁶The ubiquity of Eq. (1) has led some authors to *defining* language models in the locally normalized form, even though globally normalized language models are also perfectly fine to consider (Goyal et al., 2019).

⁷Some authors erroneously omit Eos from their definition. However, we *require* a distinguished symbol Eos to be able to locally normalize the language model and make it a valid probability distribution.

⁸This process is discrete both in time and in value.

⁹One could just as easily define a language process over subwords, morphemes, or characters.

convention that $Y_t = \text{BOS}$ for $t \leq 0$, and thus $p_0 = 0$. We have $\sum_{t=1}^{\infty} p_t = \frac{1}{2} < \infty$, so, by Proposition 2.4, \mathbf{Y} is not a language model. Computing the infinite product $\prod_{t=1}^{\infty} (1-p_t)$ shows \mathbf{Y} leaks $\approx .58$ to infinite strings.

Life after Eos? Proposition 2.4 further hints at the more intuitive difference between language models and language processes—what happens after Eos? In the traditional definition of a language model (Definition 2.1), life ends at Eos. That is, any string with symbols after Eos would not be a valid sample from a language model because such strings are not in the model's support. On the other hand, a language process offers a more chipper view: Once we hit Eos, we can just generate another symbol. A language process is better thought of as an infinite babbler than a distribution over any sort of strings. At some level, this is indeed the implicit view that is adopted by some when language modeling, as many language models do not have Eos in the traditional sense. For the rest of this paper we will also take this view, and consider language processes for which we can continue generating after sampling an Eos symbol.

2.3 Other Useful Properties

Next, we discuss some other properties about language processes that are important for understanding the theoretical results presented in §3.

Definition 2.6 (Markov). A language process $Y = \{Y_t\}_{t=1}^{\infty}$ over alphabet V with distribution p is Markov¹⁰ if the following equality holds

$$p(Y_t \mid \mathbf{Y}_{< t}) = p(Y_t \mid Y_{t-k}, \dots, Y_{t-1})$$

where $k \geq 0$ is the Markov order. We again take Y_t for $t \leq 0$ to be BOS, indicating our initial distribution.

Many language processes are explicitly defined to be Markov, for example, ones based on *n*-gram language models. However, many language processes based on recurrent neural networks are, in principle, non-Markov. Yet despite being capable of learning non-Markov distributions, researchers have found that recurrent neural language models

tend to learn Markov distributions. For instance, Khandelwal et al. (2018) show that a recurrent neural language model's memory is empirically bounded at roughly 200 words. Thus, we can still generally assume this property when working with language processes parameterized by such models.¹¹

Definition 2.7 (Stationarity). A k-Markov language process $\mathbf{Y} = \{Y_t\}_{t=1}^{\infty}$ over alphabet \mathcal{V} with distribution p is stationary if the following holds

$$p(Y_{t+n} \mid Y_{t-k+n}, \dots, Y_{t-1+n})$$

$$= p(Y_t \mid Y_{t-k}, \dots, Y_{t-1})$$
(3)

for $n \ge 0$. We again take Y_t for $t \le 0$ to be BOS, indicating our initial distribution.

While not theoretically Markovian, human language is generally considered stationary, that is, the probability distribution over the next word should not depend on absolute position, but rather the history.

Definition 2.8 (Ergodicity). A language process $Y = \{Y_t\}_{t=1}^{\infty}$ is **ergodic** if its statistical properties (e.g., ensemble averages) can be deduced from a single, sufficiently long, random sample of the process.

The above definition is informal, as ergodicity is a complex property that would take time to treat rigorously (see, e.g., McMillan, 1953; Breiman, 1957). One of the important implications of ergodicity for language processes, however, is rather straightforward. If our language process is over alphabet V with distribution p and is ergodic, then for every symbol $y \in \mathcal{V}$ and for every history $y_{< t} \in \mathcal{V}^*$, there must exist an extension $y_{< t'} = y_{< t}, y_t, \cdots, y_{t'-1}$ such that $p(Y_{t'} = y \mid \boldsymbol{Y}_{< t'} = \boldsymbol{y}_{< t'}) > 0$. In plain terms, this just says that we can always reach every word in our alphabet via some path no matter where we currently are. In our context, ergodicity also relates to the problem with Eos. If we convert a language model into a language process (as discussed

¹⁰Also known as a Markov chain.

¹¹Note that, in principle, human language is *not* Markov, in so far as many linguists believe human language is capable of arbitrarily deep center-embeddings (Chomsky, 1957, 1995). Yet research suggests that humans do not make use of this property in practice (Reich, 1969; Karlsson, 2010), and so we do not consider the Markovian property of most models as a limitation to their ability to model natural language in practice.

in §2.1) and make the Eos state absorbing, ¹² this language process must be non-ergodic, as once it encounters Eos, no other state is reachable.

2.4 Estimating a Language Model from Data

Language models are typically estimated from language data. The standard method for estimating the parameters of p is via maximization of the log-likelihood of a training corpus S

$$L(\boldsymbol{\theta}; \mathcal{S}) = -\sum_{\boldsymbol{y} \in \mathcal{S}} \sum_{t=1}^{|\boldsymbol{y}|} \log p(y_t \mid \boldsymbol{y}_{< t}) \quad (4)$$

where θ are the model p's parameters. The above is equivalent to minimizing the crossentropy loss between p and the empirical distribution. Note that we assume all $y \in \mathcal{S}$ end in the special Eos token.

3 Information-Theoretic Properties of Language Processes

The view of language modeling as a discrete stochastic process naturally lends itself to an analysis through the lens of information theory. Indeed, much of information theory is concerned with the study of discrete stochastic processes (see, e.g., Cover and Thomas, 2012, Ch. 4). In this section, we review standard information-theoretic definitions in §3.1 and build on these to introduce our own notion of local typicality in §3.2.

3.1 Typicality

An important definition in the study of stochastic processes is entropy rate, which generalizes the notion of entropy from a random variable to a stochastic process.

Definition 3.1 (Entropy Rate). Let $\mathbf{Y} = \{Y_t\}_{t=1}^{\infty}$ be a stationary, ergodic discrete stochastic process over alphabet \mathcal{V} with distribution p. The entropy rate of \mathbf{Y} is defined as

$$H(\mathbf{Y}) \stackrel{\text{def}}{=} \lim_{t \to \infty} \frac{1}{t} H(Y_1, \dots, Y_t)$$
 (5)

The entropy rate is useful in that it tells us, in the limit, how spread out (i.e., entropic) the distribution is. Another interpretation is that it quantifies the complexity of Y. In the case of an i.i.d. pro-

cess, the entropy rate and the entropy coincide, making the entropy rate a true generalization of the entropy. Using entropy rate, we can define the notion of the typical set.

Definition 3.2 (Typical Set). Let $Y = \{Y_t\}_{t=1}^{\infty}$ be a stationary, ergodic discrete stochastic process where each Y_t follows distribution p and takes on values in a finite support \mathcal{Y} . For $1 \leq T < \infty$, the (T, ε) -typical set of Y is the set of all sequences of length exactly T with average persymbol negative log-probability close to H(Y), i.e.

$$\mathcal{T}_{\varepsilon}^{(T)} = \left\{ \boldsymbol{y} \mid \left| \frac{\log p(\boldsymbol{y})}{T} + H(\boldsymbol{Y}) \right| < \varepsilon \right\}$$
 (6)

In informal terms, the typical set is the set of all samples that we would expect when sampling from p. To give the reader intuition about typicality, we now turn to a classical example.¹³

Example 3.3. Consider an i.i.d. stochastic process $Y = \{Y_t\}_{t=1}^{\infty}$ where Y_t is defined as the outcome of flipping a biased coin: we have p(HEADS) = .6 and p(TAILS) = .4. If we flip 100 coins, the most likely outcome is the sequence of 100 heads. However, this would be a surprising outcome to most people, who would intuitively expect the sequence to consist of roughly 60% heads and 40% tails. Indeed, even for relatively large ε , the sequence of 100 heads is not in the $\mathcal{T}_{\varepsilon}^{(T)}$ typical set; its average symbol probability is $.6 \gg 2^{-H(Y_t)} \approx 0.51$.

The above example demonstrates that the typical set often does *not* contain the most likely sequence. Additionally, the typical set is interesting because, as $T \to \infty$, it contains nearly all the probability mass; we formalize this property in a proposition.

Proposition 3.4. Let $Y = \{Y_t\}_{t=1}^{\infty}$ be a stationary, ergodic discrete stochastic process where each Y_t follows distribution p and takes on values in a finite support \mathcal{Y} . For every $\varepsilon > 0$, for sufficiently large T, the following conditions hold:

i)
$$\sum_{\boldsymbol{y} \in \mathcal{T}_{\varepsilon}^{(T)}} p(\boldsymbol{y}) > 1 - \varepsilon$$

$$ii) \ (1-\varepsilon)2^{T(\mathbf{H}(\boldsymbol{Y})-\varepsilon)} \le |\mathcal{T}_{\varepsilon}^{(T)}| \le 2^{T(\mathbf{H}(\boldsymbol{Y})+\varepsilon)}$$

 $^{^{12}}$ This would be done by setting the transition probability $p(Y_t = \text{Eos} \mid \boldsymbol{Y}_{< t} = \boldsymbol{y}_{< t}) = 1$ if $y_{t-1} = \text{Eos}$.

¹³See Dieleman (2020) for further discussion of the concept of typicality in the context of generative modeling.

In words, as we take $T \to \infty$, the probability mass covered by the typical set is nearly 1 and the number of elements in it is nearly $2^{T \cdot H(Y)}$.

What's Wrong with the Typical Set? Let Ybe a stationary, ergodic language process. By the conditions of Definition 3.2, we know that Y has a typical set. We have motivated the typical set, intuitively, as the subset of strings that are usual or typical among all strings. Under this intuition, it makes sense that—when using Y as a language generator—this is the set from which we would like to select a string. A relatively straightforward corollary of Proposition 3.4 is that ancestral sampling should pull from just this set. To see this, we can turn to (i) in Proposition 3.4: since ancestral sampling provides an i.i.d. sample from Y, the probability of getting an element *not* in $\mathcal{T}_{\varepsilon}^{(T)}$ as $T \to \infty$ is $(1 - \varepsilon)$, that is, practically never. However, there is the confound that our models are not perfect representations of the true distribution behind the "human" natural language process. Perhaps for this reason (and the reasons discussed in §4), ancestral sampling is not known to result in samples that humans judge to be high quality in the task of language generation; rather it often leads to text that humans perceive as incoherent (Holtzman et al., 2020). Furthermore, the typical set's definition relies on Y being a stationary and ergodic language process. As we saw in §2.2, however, a language model that we convert into a language process will be non-ergodic by definition (at least if we keep Eos as an absorbing state). Thus, while the typical set is a natural starting point, it does not actually get us to our end goal of defining a set of strings that humans would find typical. To remedy this problem, we introduce the new concept of local typicality.

3.2 Local Typicality

A core contribution of this work is to define a more restrictive notion of typicality—termed here **local typicality**—which we subsequently motivate as useful in the context of describing the set of strings humans typically produce.

Definition 3.5 (Locally Typical Set). Let $Y = \{Y_t\}_{t=1}^{\infty}$ be a discrete stochastic process over finite support \mathcal{Y} . The (T, ε) -locally typical set of

Y is the set of all sequences of length exactly T such that

$$\mathcal{L}_{\varepsilon}^{(T)} = \{ \boldsymbol{y} = y_0 \cdots y_T \mid \forall 1 \le t \le T,$$

$$|\log p(y_t \mid \boldsymbol{y}_{\le t}) + \mathrm{H}(Y_t \mid \boldsymbol{Y}_{\le t} = \boldsymbol{y}_{\le t})| < \varepsilon \}$$

In comparison to the typical set, the locally typical set further restricts the set of samples to those for which each individual symbol y_t has probability near the local conditional entropy, that is, the entropy of the distribution $p(\cdot \mid \boldsymbol{y}_{< t})$. In general, there is no strong theoretical relationship between the typical set and the locally typical set. However, in the case of an i.i.d. stochastic process we can prove that the latter constitutes a subset of the former.

Proposition 3.6. Let $Y = \{Y_t\}_{t=1}^{\infty}$ be an i.i.d. discrete stochastic process, then $\mathcal{L}_{\varepsilon}^{(T)} \subseteq \mathcal{T}_{\varepsilon}^{(T)}$.

Proof. Since \boldsymbol{Y} is i.i.d., we have that $\mathrm{H}(\boldsymbol{Y})=\mathrm{H}(Y_t\mid \boldsymbol{Y}_{< t})=\mathrm{H}(Y_t).$ Let \boldsymbol{y} be an element of $\mathcal{L}_{\varepsilon}^{(T)}.$ Then, $\sum_{t=1}^{T}|\log p(y_t)+\mathrm{H}(Y_t)|< T\varepsilon.$ Thus, by the triangle inequality, $\left|\sum_{t=1}^{T}\log p(y_t)+T\mathrm{H}(Y_t)\right|< T\varepsilon,$ which implies $\left|\frac{\sum_{t=1}^{T}\log p(y_t)}{T}+\mathrm{H}(Y_t)\right|< \varepsilon,$ which implies $\boldsymbol{y}\in\mathcal{T}_{\varepsilon}^{(T)}.$

A natural question to ask at this point is why the definition of local typicality is useful in the context of a language process. Our argument, presented in the following section, is cognitive in nature.

4 Local Typicality in Natural Language

To motivate our definition of local typicality in the context of natural language, we must first look at language through an information-theoretic lens. We will consider two distributions in this section: \tilde{p} , the distribution that a speaker of the language is assumed to generate strings from, and \hat{p} our language process that approximates \tilde{p} —albeit, perhaps not perfectly. In this setting, we view a natural language string y as a means of communicating some information, where each word y_t is a symbol via which we construct our message. The information content of y is then defined as its negative log-probability under a specified distribution: $-\log \tilde{p}(y)$. Following the chain rule of probability, this quantity can be decomposed over words, that is, the information content of a word is its negative log-probability given prior context: $-\log \tilde{p}(y_t \mid \boldsymbol{y}_{< t})$.

4.1 Properties of Human Communication

Given the above definitions, we can now ask a question at the heart of this work: What are the information-theoretic characteristics of natural language typically produced by humans. In other words, what do strings sampled from \tilde{p} look like, from the perspective of \hat{p} , our trained language process? Research in psycholinguistics suggests that a core component of what makes text human-like is its per-unit information content.

To motivate this conclusion, we first consider a language user's objective. When using natural language, humans aim to transmit information efficiently while also minimizing the risk of miscommunication (Zipf, 1949). In order to achieve this goal, speakers avoid producing words with either very high or very low information content (Fenk and Fenk, 1980; Aylett and Turk, 2004; Levy and Jaeger, 2007; Mahowald et al., 2013, inter alia), a behavior in line with theories of efficient and robust communication.¹⁴ Indeed, cross-linguistic research has shown that languages trade off information content and speech rate, perhaps aiming at a specific (optimal) information rate (Coupé et al., 2019; Pimentel et al., 2021). Further, not using words in a context where they have very high or low information content avoids characteristics that appear to negatively impact traditional grammaticality judgments: An ideal natural language string would not compensate for unusually near-zero probability in the first half (e.g., syntactic error) with unusually high probability in the second half (e.g., especially frequent words) (Schütze, 2016; Lau et al., 2017).

4.2 An Information-Theoretic Formalization

The definition of local typicality presented in §3.2 can be viewed as an embodiment of the characteristics of human language just described above. One logical interpretation of these behaviors is that, at every time step, natural-sounding language should have per-symbol information content close to the expected (average) per-symbol information content. We formalize the relationship between natural language and local typicality in the following hypothesis.

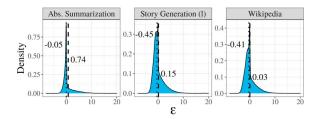


Figure 1: The per-token distribution of the deviation (ε) of information content from conditional entropy. Values are computed using the reference (human) text for three different language generation tasks, where probabilities and entropies are computed using probabilistic models trained on the respective task (see §6 for model details). Dotted line and adjacent label indicate median ε while dashed line and adjacent label indicate mean ε .

Hypothesis 4.1. Samples $y = y_0 \cdots y_T$ from a human language process with distribution \tilde{p} tend to belong to the process's locally typical set $\mathcal{L}_{\varepsilon}^{(T)}$ for large enough T and some $\varepsilon > 0$. In words, this means that we should expect every word in natural-sounding sentences to be close to the expected information content under \tilde{p} , i.e., the conditional entropy given prior context.

We verify this relationship empirically using data from human language processes. In Figure 1, we show the distribution of the difference between the information content of y_t and the expected information content of Y_t , namely, $-\log \hat{p}(y_t \mid$ $y_{< t}$) – H($Y_t \mid Y_{< t} = y_{< t}$), according to the model on human-generated text. The peaked nature of the distributions in Figure 1 reveals that human language indeed tends to have per-word information content quite close a specific value; the centering of these distributions around ≈ 0 suggests that this value is $H(Y_t \mid \mathbf{Y}_{< t} = \mathbf{y}_{< t})$. Notably, Meister et al. (2022) shows the same is not true for text generated by models according to a number of different popular decoding schemes, which instead produce strings with much higher probability, that is, with lower information content.

In an ideal situation, such a property of natural language would be reflected in \hat{p} , in which case sampling from the typical set should be sufficient to ensure human-like language. However, our models are by no means perfect. The failure to capture the property of human language expounded in Hypothesis 4.1 may come from a number of possible modeling deficiencies, for example, poor ability to capture the tails of these

¹⁴See Gibson et al. (2019) for an in-depth review of how efficiency has shaped the evolution of language.

¹⁵The standard definition of (Shannon) entropy for a random variable X with support \mathcal{X} is equivalent to the expected information of X: $H(X) = -\sum_{x \in \mathcal{X}} p(x) \log p(x)$.

distributions. We hypothesize that, when using language models to generate text, enforcing this local-typicality criterion explicitly may serve as a patch for this shortcoming.

5 Sampling from a Language Process

In this section, we describe how to sample from a language process parameterized by the distribution p, ¹⁶ or in more commonly used terminology, how to decode from p. There are many different algorithms one could employ to sample from p. The most intuitive strategy is ancestral sampling, ¹⁷ which works as follows: Sample $y_t \sim p(\cdot \mid \boldsymbol{y}_{< t})$ for each history $y_{< t}$ successively until some chosen criterion, for example, the Eos symbol is sampled or a maximum length is reached. Note that in the case of the former criterion, this procedure is equivalent to sampling entire strings according to the distribution p. Perhaps the most popular set of techniques for sampling fall under a paradigm we call truncated sampling, where the vocabulary at a time step is truncated to a core subset of words. For instance, Fan et al. (2018) propose limiting the sampling space to the top-k most likely words in each decoding step, and Holtzman et al. (2020) consider the smallest nucleus (i.e., subset) of words whose cumulative probability mass exceeds a chosen threshold η .

In this paper, we give a general treatment of truncated sampling and then discuss our variant. Given a context-dependent constraint subset $\mathcal{C}(\boldsymbol{y}_{< t}) \subseteq \overline{\mathcal{V}}$ of the vocabulary, we define the truncated distribution as

$$\pi(y \mid \boldsymbol{y}_{< t}) \stackrel{\text{def}}{=} \frac{p(y \mid \boldsymbol{y}_{< t}) \ \{y \in \mathcal{C}(\boldsymbol{y}_{< t})\}}{Z(\boldsymbol{y}_{< t})} \quad (8)$$

where the normalizer is defined as

$$Z(\boldsymbol{y}_{< t}) \stackrel{\text{def}}{=} \sum_{y \in \mathcal{C}(\boldsymbol{y}_{< t})} p(y \mid \boldsymbol{y}_{< t})$$
 (9)

and we call $C(y_{< t})$ the truncation set. Now we give two examples of truncated samplers.

Algorithm 5.1 (Top-k Sampling). In top-k sampling, the truncation set $C(\boldsymbol{y}_{< t})$ is defined as the top-k highest-probability tokens y according to $p(\cdot \mid \boldsymbol{y}_{< t})$, i.e., the solution to the following subset maximization problem

$$\begin{array}{ll} \underset{\mathcal{C}(\boldsymbol{y}_{< t}) \in \mathcal{P}(\overline{\mathcal{V}})}{\textit{maximize}} & \sum_{y \in \mathcal{C}(\boldsymbol{y}_{< t})} p(y \mid \boldsymbol{y}_{< t}) \\ subject \ to & |\mathcal{C}(\boldsymbol{y}_{< t})| \leq k \end{array}$$
 (10)

where P is the power set operator.

Algorithm 5.2 (Nucleus Sampling). In nucleus sampling, we choose a threshold parameter η and define the truncation set $C(y_{< t})$ as the solution to the following subset minimization problem:

$$\begin{array}{ll} \underset{\mathcal{C}(\boldsymbol{y}_{< t}) \in \mathcal{P}(\overline{\mathcal{V}})}{\textit{minimize}} & |\mathcal{C}(\boldsymbol{y}_{< t})| \\ subject \ to & \sum_{\boldsymbol{y} \in \mathcal{C}(\boldsymbol{y}_{< t})} p(\boldsymbol{y} \mid \boldsymbol{y}_{< t}) \geq \eta \end{array}$$

where again P is the power set operator.

5.1 Shortcomings of Existing Algorithms

To motivate sampling based on the locally typical set, we must first better understand the shortcomings of current decoding strategies. While strings generated using stochastic strategies may have lower probability according to \hat{p} , they often outperform those decoded using maximization-based strategies in terms of qualitative metrics. A number of recent works have tried to offer explanations for this phenomenon. Some have attributed it to a diversity–quality trade-off (Zhang et al., 2021; Basu et al., 2021), while others blame shortcomings of model architectures or training strategies (Welleck et al., 2020; Li et al., 2020).

Our analysis from §4 inspires an alternative explanation, motivated by information theory and psycholinguistics, for why models that perform so well (in terms of metrics such as perplexity) can still exhibit such undesirable behavior when used to generate text. First, the connection between probability and information content may explain why high-probability text is often dull or generic (Holtzman et al., 2020; Eikema and Aziz, 2020); its low information content likely makes for boring (i.e., uninformative) text. This connection also offers a potential explanation for the rather strange behavior that, when a string has a repetitive loop, language models often assign increasingly higher

 $^{^{16}}$ Here we only consider locally normalized p, i.e., processes in which sampling is done on a word-by-word basis.

 $^{^{17}}$ Another natural option would be to choose words which maximize the probability assigned by p to the resulting string, but this work focuses on stochastic strategies.

probability to the repeated substring (Holtzman et al., 2020); the substring conveys less and less information after each occurrence.

A further implication of this framing is the equivalence between decoding strings from a probabilistic language generator and sampling messages from the natural language communication channel. If we wish to solely sample from the subset of messages that a human would typically construct, that is, that are human-like, then we should begin by narrowing down this subset to those messages that meet at least some of the same criteria as human-generated messages. In this work, we have identified the criterion that such messages tend to be in the locally typical set. This observation motivates a new decoding strategy in which our information-theoretic criterion is explicitly enforced, which we subsequently present.

5.2 Locally Typical Sampling

We now introduce our novel sampling algorithm, which we entitle **locally typical sampling**.

Algorithm 5.3. Locally typical sampling is a truncated sampling scheme where the truncation set $C(y_{< t})$ is the solution to the following subset optimization problem:

In words, Algorithm 5.3 limits the sampling distribution to only those words with negative log-probability within a certain absolute range from the conditional entropy (expected information content) of the model at that time step. In the spirit of nucleus sampling, this range is determined by a hyperparameter τ , the amount of probability mass from the original distribution that we wish to consider.

Interestingly, Algorithm 5.3 does *not* imply that high-probability words should not be chosen. Indeed, in the situation where conditional entropy is low, namely, when the model places most of the probability mass on a small subset of words, it is likely the case that only high-probability words fall into the locally typical set.

Computational Complexity. From a practical perspective, locally typical sampling can be implemented with the same efficiency as nucleus or top-k sampling. First, we compute the conditional entropy, which is an $\mathcal{O}(|\mathcal{V}|)$ operation. Second, we sort words by their absolute distance from $H(\hat{p}(\cdot \mid \boldsymbol{Y}_{< t} = \boldsymbol{y}_{< t}))$, which can be done in $\mathcal{O}(|\mathcal{V}|\log |\mathcal{V}|)$ time with standard sorting algorithms. Finally, we greedily take words from this list until their cumulative probability exceeds the threshold τ , which again takes $\mathcal{O}(|\mathcal{V}|)$ time. Thus, creating our altered distribution has time complexity $\mathcal{O}(|\mathcal{V}|\log |\mathcal{V}|)$.

Relationship to Other Decoding Strategies.

Notably, we already see motivation for this criterion in the performance of several well-known decoding strategies. For example, beam search is the predominant decoding strategy for machine translation models (Wu et al., 2016; Edunov et al., 2018; Ng et al., 2019; Meister et al., 2020b), a setting in which beam search (incidentally) often already enforces this criterion.¹⁹ Yet, when used in more open-ended tasks, where the entropy of the language model is higher, beam search can lead to low-quality text (Li et al., 2016; Holtzman et al., 2020; Welleck et al., 2020; Meister et al., 2022). Locally typical sampling is also closely related to nucleus sampling. When the probability distribution over the vocabulary has low conditional entropy, that is, when there are only a few reasonable choices for the next word according to our model, nucleus and typical will have the same truncation set. Locally typical sampling and Mirostat (Basu et al., 2021) likewise have similar decision rules for truncation. Mirostat decodes strings such that they have a perplexity (or, equivalently, a per-word information content) close to a target value. In contrast to Mirostat, however, locally typical sampling does not require a specific target information content to be

 $^{^{18}}$ For each of the truncation sampling algorithms, the truncation set can also be identified using the selection algorithm (no sorting required) in $\mathcal{O}(|\mathcal{V}|)$ time. We provide the analysis using sorting as that is the standard implementation.

¹⁹When trained *without* label-smoothing, which artificially inflates conditional entropies, machine translation models tend to have quite low conditional entropies (see, e.g., Figure 3 in Meister et al., 2020a). Therefore, at each decoding step, the set of words with negative log-probability near the conditional entropy of the model are typically those with high probability—the same as those chosen by beam search.

defined. Rather, locally typical sampling defines this quantity as the conditional entropy, choosing it dynamically (per word) and making it less sensitive to hyperparameter choice. Finally, locally typical sampling is also related to Braverman et al.'s (2020) strategy, which proposes a lookahead decoding algorithm that generates text with a similar entropy rate to that of human-generated text. Our strategy's motivation is similar—to match the tendencies in information content exhibited by human-generated text—albeit without requiring the computational overhead of a lookahead strategy.

6 Experiments

In this section, we explore the efficacy of our decoding strategy on two natural language generation tasks: abstractive summarization and story generation. We assess performance with respect to several other stochastic decoding strategies: nucleus sampling, top-k sampling, temperature sampling, beam search, and Mirostat. Our evaluation includes both automatic metrics and human ratings.

6.1 Setup

Models and Data. We use the HuggingFace framework (Wolf et al., 2020) for reproducibility, employing their implementations of nucleus, top-k, temperature sampling, and beam search. We rely on the implementation of Mirostat provided by its authors. For story generation, we finetune the medium and large versions of GPT-2 (Radford et al., 2019) from checkpoints made available by OpenAI on the WritingPrompts dataset (Fan et al., 2018). We use the medium checkpoint finetuned on WikiText-103 (Merity et al., 2017) to produce the data used in Figure 1. For abstractive summarization, we use BART (Lewis et al., 2020) finetuned on the CNN/DailyMail dataset (Nallapati et al., 2016).²¹ All reported metrics are computed on the respective test sets.

Hyperparameters. In a preliminary hyperparameter sweep using Mauve²² (Pillutla et al., 2021), we found $k = \{30, 40\}$, $\eta = \{0.9, 0.95\}$ and $\tau = 3.0$ to be the best performing hyperparameters for top-k sampling, nucleus sampling and Mirostat, respectively. For locally typical sampling, we found $\tau = 0.2, \tau = 0.95$ to provide the best results for story generation and abstractive summarization, respectively. Standard values according to the literature for other hyperparameters (i.e., for beam search and temperature sampling) were employed. We use these values in our human evaluations and in computation of automatic metrics.

Automatic Quality Metrics. As automatic quality metrics, we evaluate the generated text's perplexity—under both the model used to generate the text (PPL(g)) and an independent, i.e., not finetuned, LM (PPL(i)), namely GPT-2 large (Radford et al., 2019). Several prior works have shown that neither low nor high perplexity (Zhang et al., 2021; Nadeem et al., 2020; Pillutla et al., 2021) are direct indicators of text quality. Rather, human-like text often has perplexity within a certain range. Consequently, we report the difference in this metric from the reference text as well. We additionally evaluate using Mauve²³ (Pillutla et al., 2021) with the reference text.

Automatic Diversity Metrics. We also evaluate locally typical sampling using automatic diversity metrics. We compute REP (Welleck et al., 2020), Zipf's coefficient, and n-gram diversity. For REP we use the average of REP/ ℓ scores, as defined in Eq. 9 of Welleck et al. (2020) for $\ell \in \{16, 32, 128\}$. We define n-gram diversity D as the average fraction of unique vs. total n-grams for $n \in \{1, 2, 3, 4\}$ in a string

$$D = \sum_{n=1}^{4} \frac{\text{#unique } n\text{-grams in string}}{\text{#}n\text{-grams in string}}$$
 (13)

Human Evaluations. We use the Amazon Mechanical Turk framework to obtain human

²⁰Temperature sampling is defined as ancestral sampling after local renormalization with an annealing term τ .

 $^{^{21}}$ As we are interested in getting as close an estimate of p as possible with our models \hat{p} , all fine-tuning is done without label-smoothing. Note that label-smoothing may also artificially inflate conditional entropy estimates, as it pushes the learned distribution towards the most entropic distribution: the uniform distribution (Pereyra et al., 2017).

²²We use the default settings given by the authors for all Mauve computations, although we employ different LMs in our parameter sweep vs. reported results (standard GPT-2 vs. GPT-2 large, respectively) to reduce bias in the final results. Notably, Mauve presents similar performances when used with these two pretrained LMs (Pimentel et al., 2022).

²³We use the implementation provided by the authors.

Story Generation								
	PPL (g)	PPL (i)	Mauve (\uparrow)	$\text{REP}\left(\downarrow\right)$	Zipf	$D\left(\uparrow ight)$	Human (↑)	
Reference	16.33	26.71	-	0.28	1.09	0.85	4.12(±0.02)	
Temperature (τ =0.5)	25.34(+9.01)	18.78(-7.93)	0.95	0.25	1.07(-0.02)	0.87	4.13(±0.02)	
Temperature $(\tau=1)$	25.67(+9.34)	11.77(-14.94)	0.95	0.26	1.07(-0.02)	0.87	$4.13(\pm 0.02)$	
Nucleus (η =0.9)	7.75(-8.58)	10.25(-16.46)	0.95	0.35	1.29(+0.20)	0.79	$4.09(\pm 0.02)$	
Nucleus (η =0.95)	11.65(-4.68)	11.77(-14.94)	0.95	0.30	1.20(+0.11)	0.84	$4.13(\pm 0.02)$	
Top- $k (k=30)$	7.07(-9.26)	18.78(-7.93)	0.88	0.35	1.41(+0.32)	0.80	$4.13(\pm 0.02)$	
Top- $k (k=40)$	11.83(-4.5)	13.08(-13.63)	0.92	0.35	1.33(+0.24)	0.82	$4.09(\pm 0.02)$	
Mirostat (τ =3)	8.14(-8.19)	23.53(-3.18)	0.93	0.34	1.30(+0.21)	0.83	$4.12(\pm 0.02)$	
Typical (τ =0.2)	14.25(-2.08)	23.51(-3.20)	0.78	0.30	1.27(+0.18)	0.84	$4.15(\pm0.02)$	
Typical (τ =0.95)	11.59(-4.74)	11.77(-14.94)	0.96	0.31	1.21(+0.12)	0.84	4.13(± 0.02)	

Table 1: Automatic quality and diversity metrics, as described in §6.1, along with human ratings on the WritingPrompts dataset. Human ratings are averaged across criteria to form a single metric. Bolded values are the best results among decoding strategies, where for perplexity (PPL) and Zipf's coefficient, we take this to be the delta from measurements on human text (numbers in purple). Numbers in blue are standard error estimates. Results are from finetuned GPT-2 large.

judgments of text quality from 5 different annotators on 200 examples per decoding strategy, per task. We use solely MTurk Master Workers in order to maximize the quality of our ratings. We follow DeLucia et al. (2021) in setting up our evaluations. Each Human Intelligence Task (HIT) consists of either a single prompt from which a story should be generated or a single news article to be summarized. The raters are first presented with the different rating criteria, along with descriptions of the type of text that meets these criteria at different levels of the scale. Raters are additionally provided several examples of stories/ summarizations that both meet and fail to meet the rating criteria. They are then presented with the respective prompt/news article and the corresponding stories/summaries generated by different decoders and by the reference in random order. For abstractive summarization, we ask annotators to score on *fluency* and *relevance*, while for story generation, annotators score on fluency, coherence, and interestingness, each using a scale from 1 to 5. We choose these criteria following recommendations from van der Lee et al. (2019).

For each story/summarization and each of the criteria, we take the median score across raters as the final score.²⁴ Workers are paid \$1.50 per HIT for the abstractive summarization task and \$2 per HIT for the story generation task, for which

entries were longer. Note that these rates translate to >\$15/hour.

6.2 Results

Quantitative Performance. Tables 1 and 2 show the results of our different evaluation metrics. Human scores are averaged across the qualitative metrics to give an aggregate score; the value in parentheses is the standard error of the estimate. We show full breakdowns of score distributions in Table 5. We see that in general, locally typical sampling performs on par with or better than other sampling techniques, producing text with human quality ratings closest to that of the reference among the stochastic decoding strategies. Interestingly, beam search still outperforms locally typical sampling in abstractive summarization, albeit by a small margin. This could perhaps be attributed to the deterministic nature of beam search, which suggests that an interesting direction for future research may be a deterministic version of locally typical sampling, for example, where the highest-probability word within the truncated set is always chosen. Importantly, all the strategies we explore are quite close to humanlevel performance—in some cases even surpassing human references in terms of ratings. At this level, it is perhaps only reasonable to expect that the differentiation between the top strategies is small. Accordingly, we also consider how robust locally typical sampling is to hyperparameter

²⁴We use an attention check in each HIT. Responses where the attention check has been failed are thrown out.

Abstractive Summarization							
	PPL (g)	PPL (i)	Mauve (\uparrow)	$\text{REP}\left(\downarrow\right)$	Zipf	$D\left(\uparrow\right)$	Human (↑)
Reference	10.29	34.21	-	0.13	0.76	0.97	4.31 (± 0.03)
Beam (<i>k</i> =5)	1.39 (-8.90)	34.21 (-0.00)	0.90	0.14	0.77 (+0.01)	0.97	4.35 (±0.03)
Temperature (τ =0.5)	7.10 (-3.19)	55.31 (+ 21.1)	0.97	0.15	0.75 (-0.01)	0.97	$4.25 \ (\pm 0.03)$
Temperature $(\tau=1)$	$6.46 \ (-3.83)$	35.96 (+1.75)	0.95	0.14	0.75 (-0.01)	0.97	$4.29 \ (\pm 0.03)$
Nucleus (η =0.9)	2.97 (-7.32)	33.63 (- 0.58)	0.90	0.17	0.93 (+0.17)	0.96	$4.26 \ (\pm 0.03)$
Nucleus (η =0.95)	3.96(-6.33)	56.43 (+22.22)	0.99	0.15	0.91 (+0.15)	0.97	$4.26 \ (\pm 0.03)$
Top- $k (k=30)$	3.13 (-7.16)	34.79 (+ 0.58)	0.98	0.16	0.93 (+0.17)	0.97	$4.31 \ (\pm 0.03)$
Top- $k (k=40)$	3.26(-7.03)	28.38 (- 5.83)	0.96	0.16	0.93 (+0.17)	0.97	$4.29 \ (\pm 0.03)$
Typical (τ =0.2)	3.80 (-6.49)	62.33 (+ 28.12)	0.72	0.14	$0.91 \ (+0.15)$	0.97	$4.27 \ (\pm 0.03)$
Typical (τ =0.95)	3.86(-6.43)	56.67 (+22.46)	0.96	0.15	0.92 (+0.16)	0.97	$4.32 \ (\pm 0.03)$

Table 2: Automatic quality and diversity metrics, as described in §6.1, along with human ratings on the CNN/DailyMail dataset. Human ratings are averaged across criteria to form a single metric. Bolded values are the best results among decoding strategies, where for perplexity (PPL) and Zipf's coefficient, we take this to be the delta from measurements on human text (numbers in purple). Numbers in blue are standard error estimates.

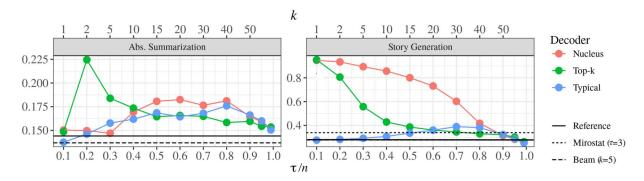


Figure 2: REP (Welleck et al., 2020) values for different k and τ/η (lower is better). Lines indicate REP measurement for reference text and Mirostat (left)/beam search (right).

choice. Figure 2 shows REP measurements for different values of the hyperparameters k, η , and τ for top-k, nucleus, and locally typical sampling, respectively. Interestingly, REP appears to be far less sensitive to τ than to k and η . While many values of k and η appear to lead to degenerate repetitions in story generation, most values of τ lead to text with a REP value on par with human text, demonstrating that an advantage of our technique is its robustness to hyperparameter choice. See Figure 3 in the Appendix for a larger exploration of how other quality metrics vary as a function of τ .

Qualitative Performance. We present some examples of text generated according to each of the decoding strategies in Tables 3 and 4. For both of the tasks, we choose the example with ID 1 in the respective test set and provide examples

from each of the decoding strategies, employing the hyperparameter values that lead to the best human scores in Tables 2 and 1. For the summarization task, we see that locally typical sampling provides a comprehensive and coherent summary of the article, quite similar to that of beam search. In comparison, the text produced by temperature sampling is not necessarily coherent; text from nucleus sampling and top-k sampling misses some of the important information in the article, for example, the charges of burglary and arson. While the qualitative performance in story generation is much more subjective, locally typical sampling arguably provides the most fluent story among all the decoding strategies. Other stories lack coherence and, even within the first few sentences, we see repeated phrases and words. Together, these results suggest that locally typical sampling may indeed produce more desirable text.

Abstractive Summarization (CNN/DailyMail)							
Prompt	(CNN) The attorney for a suburban New York cardiologist charged in what authorities say was a						
	failed scheme to have another physician hurt or killed is calling the allegations against his client						
	"completely unsubstantiated." Appearing Saturday morning on CNN's "New Day," Randy						
	Zelin defended his client, Dr. Anthony Moschetto, who faces criminal solicitation, conspiracy,						
	burglary, arson, criminal prescription sale and weapons charges in connection to what prosecutors						
	called a plot to take out a rival doctor on Long Island. "None of anything in this case has any						
	evidentiary value," Zelin told CNN's Christi Paul						
Reference	A lawyer for Dr. Anthony Moschetto says the charges against him are baseless. Moschetto, 54,						
	was arrested for selling drugs and weapons, prosecutors say. Authorities allege Moschetto hired						
	accomplices to burn down the practice of former associate.						
Beam	Dr. Anthony Moschetto faces criminal solicitation, conspiracy, burglary, arson and weapons						
k = 5	charges. "None of anything in this case has any evidentiary value," his attorney says.						
Nucleus	Dr. Anthony Moschetto, 54, pleaded not guilty to charges Wednesday. Two men – identified						
$\eta = 0.95$	as James Chmela and James Kalamaras – were named as accomplices.						
\mathbf{Top} - k	Dr. Anthony Moschetto is accused of providing police with weapons and prescription drugs.						
k = 30	Authorities say he was part of a conspiracy to harm or kill a rival doctor. His attorney calls						
	the allegations against his client "completely unsubstantiated"						
Typical	Dr. Anthony Moschetto is charged with crimes including arson, conspiracy, burglary, prescription						
$\tau = 0.95$	sale, weapons charges. His attorney says "none of anything in this case has any evidentiary value"						

Table 3: Sample generations for abstractive summarization; examples correspond to ID 1 in the test set. Decoding strategy hyperparameters are chosen based off of performance in human evaluations shown in Table 2.

7 Conclusion

In this work, we analyze decoding from probabilistic language generators in the informationtheoretic framework. We equate a language model to a discrete stochastic process, and use the known properties of such processes to quantitatively describe the samples we should expect. Motivated by results in psycholinguistics, we hypothesize that—with the goal of communicating efficiently and robustly-humans produce text whose perword information content is within a close range of the expected information content of a word given prior context. Current language models may fall short in capturing this property, which is a possible explanation for why the corresponding language processes often do not lead to humanlike text. Yet, this observation provides a simple new criterion for decoding more human-like text from probabilistic language generators: Constraining the sampling space to words that meet this criterion. In experiments on two language generation tasks, we find that our strategy—called locally typical sampling—leads to text of comparable or better quality than other stochastic decoding strategies according to human ratings. Further, when compared to these other decoding strategies, several quantitative properties of typically-sampled text more closely align with those of human text.

Acknowledgments

We would like to thank Jason Eisner, Tim Vieira, Jennifer White, and Ari Holtzmann for early conversations about the relationship between information theory and sampling. We would also like to thank Ehud Reiter, who served as our TACL action editor, and the the anonymous reviewers for their insightful feedback during the review process. Further, we are grateful to Eleanor Chodroff, Clément Guerner, and Lucas Torroba Hennigen for their feedback on the manuscript of this work.

Ethical Concerns

In order to complete our human evaluation, we used a crowdsourcing platform. For each task, we made sure that the crowdworkers would be paid (at minimum) a wage of \$15 per hour.

	Story Generation (WritingPrompts)						
Prompt	A kid doodling in a math class accidentally creates the world's first functional magic circle						
	in centuries.						
Reference	It was dark and Levi was pretty sure he was lying on his back. There was firelight flickering						
	off of what was left of a ceiling. He could hear something but it was muffled. He was almost						
	positive it was screaming. When he tried to move he felt an excruciating pain in his left side						
	that caused him to cry out						
Nucleus	"Why do you draw a circle?" He asked as he handed the piece of paper over to her. She						
$\eta = 0.95$	rolled her eyes and looked down at the picture, "Because I like math!" "Then what?" "I like						
	to draw the circles." She ran a hand through her curls and looked away. "See, I have three						
	circles." "Hmph, I didn't think I saw that in your class." A younger student brought up the						
	ceiling and murmured						
$\mathbf{Top} ext{-}k$	"Aha. Aah! That makes three." Professor Gosh sighed. "Oh my God, you had to have been						
k = 30	there." "Well, I'm not sure if that's the right term, but this circle is going to work." "But I						
	just told you that it wasn't working, didn't you, you little sh**? I'm not kidding! That circle						
	is gon na work!" "So what now?"						
Temp	It was teachers duty to ensure that our kingdom is pure and pure and successful, however it						
$\tau = 1.0$	does not mean we do not try to be as rebellious as any other kingdom. Most of our teachers						
	are suitable for rulership, being knowledgeable in sadistic rec thunking of time stopping						
	magic circle created by several apprentices						
Mirostat	ready to go home, when a little kid starts to sketch a circle. "No. Just stop. It's not working."						
$\tau = 3$	"But the circle turns to smoke and then to a flame. It's not working, I know it is!" Another						
	kid, who was also drawing a circle with his phone, starts to scream. The teacher, looking at						
	the circle, lost his patience and started to yell						
Typical	As soon as he got the clock on his desk he jumped up. The noise it was making had changed						
$\tau = 0.2$	his day forever. His hair, normally unkempt, now glistened and he had to have more hair						
	because of it. "Yes!" He had declared triumphantly as he watched his father fumble around						
	in the backpack in search of a little compass he always kept with him. He took it from the						
	desk and quickly walked out the door to see what had happened. He wasn't the first child in						
	the world to draw something						

Table 4: Sample generations for story generation from GPT-2 large finetuned on the WritingPrompts dataset; examples correspond to ID 1 in the test set. Decoding strategy hyperparameters are chosen based off of best performance in human evaluations shown in Table 1.

Another ethical consideration worth discussing concerns the use of language models for text generation. Text generated by these models may contain malicious content, either by design of the user or as a byproduct of the training data/algorithm.

While we hope the results of our work will not be misused, they may nonetheless provide insights for those employing these models with ill-intent as to how machine-generated text can be made more "human-like," and thus more convincing.

A Additional Results

D	Story Generation (1)			Story Generation (m)			Summarization	
Decoder	Coherence	Fluency	Interestingness	Coherence	Fluency	Interestingness	Fluency	Relevance
Reference	4.36 (±0.31)	4.25 (±0.23)	4.56 (±0.25)	4.02 (±0.27)	4.2 (±0.27)	4.15 (±0.2)	4.43 (±0.25)	4.18 (±0.27)
Beam (k=5)	_	_	_	_	-	_	4.47 (±0.24)	4.23 (±0.28)
Temperature (τ =0.9)	4.32 (±0.25)	4.16 (±0.19)	$4.47~(\pm 0.27)$	4.02 (±0.22)	4.26 (±0.29)	$4.19 \ (\pm 0.24)$	4.36 (±0.25)	4.13 (±0.26)
Temperature $(\tau=1)$	4.36 (±0.28)	4.25 (±0.22)	$4.47 \ (\pm 0.30)$	4.02 (±0.32)	4.2 (±0.29)	4.18 (±0.22)	4.42 (±0.26)	4.15 (±0.28)
Nucleus (η =0.9)	4.32 (±0.25)	$4.28 \ (\pm 0.24)$	4.48 (±0.31)	3.99 (±0.27)	4.16 (±0.32)	4.13 (±0.21)	4.39 (±0.27)	4.13 (±0.3)
Nucleus (η =0.95)	4.3 (±0.28)	4.28 (±0.29)	$4.49~(\pm 0.26)$	4.00 (±0.19)	4.24 (±0.35)	$4.14~(\pm 0.17)$	4.44 (±0.26)	4.08 (±0.29)
Top-k (k=30)	4.35 (±0.25)	4.21 (±0.24)	4.53 (±0.27)	4.03 (±0.24)	4.2 (±0.3)	4.16 (±0.22)	4.44 (±0.24)	4.18 (±0.26)
Top- $k (k=40)$	4.34 (±0.27)	$4.24 \ (\pm 0.23)$	4.53 (±0.25)	4.00 (±0.27)	4.17 (±0.31)	4.11 (±0.18)	4.41 (±0.25)	4.17 (±0.33)
Mirostat (τ =3)	4.39 (±0.27)	$4.26 \ (\pm 0.23)$	4.55 (±0.27)	4.02 (±0.22)	4.16 (±0.32)	4.17 (±0.22)	_	_
Typical (τ =0.2)	4.36 (±0.29)	4.24 (±0.24)	$4.55~(\pm 0.25)$	4.07 (±0.26)	4.23 (±0.32)	4.14 (± 0.26)	4.37 (±0.28)	4.16 (±0.29)
Typical (τ =0.95)	4.35 (±0.28)	4.24 (±0.23)	4.53 (± 0.26)	4.04 (±0.21)	4.18 (±0.31)	$4.18 \ (\pm 0.22)$	4.42 (±0.28)	4.22 (±0.27)

Table 5: Breakdown of human ratings on quality metrics per task; results for story generation are from finetuned versions of GPT-2 medium (m) and large (l). Values in blue are variances.

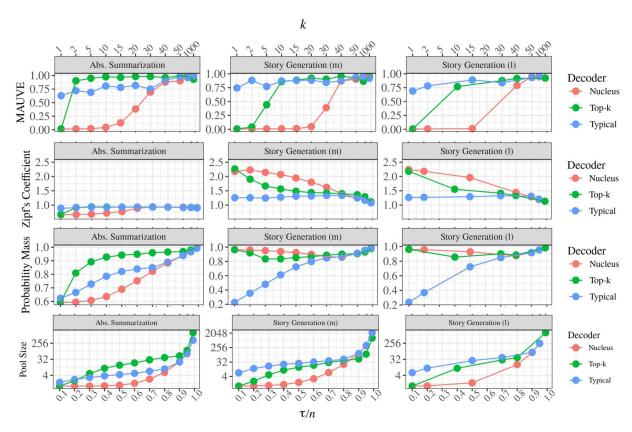


Figure 3: Mauve, Zipf's coefficient, (average) probability mass of candidate token pool, and (average) candidate token pool size as a function of decoder hyperparameters for nucleus, top-k, and locally typical sampling.

References

- Matthew Aylett and Alice Turk. 2004. The smooth signal redundancy hypothesis: A functional explanation for relationships between redundancy, prosodic prominence, and duration in spontaneous speech. *Language and Speech*, 47(1):31–56. https://doi.org/10.1177/00238309040470010201, PubMed: 15298329
- Sourya Basu, Govardana Sachitanandam Ramachandran, Nitish Shirish Keskar, and Lav R. Varshney. 2021. Mirostat: A perplexity-controlled neural text decoding algorithm. In *Proceedings of the 9th International Conference on Learning Representations*.
- Taylor L. Booth and Richard A. Thompson. 1973. Applying probability measures to abstract languages. *IEEE Transactions on Computers*, C-22(5):442–450. https://doi.org/10.1109/T-C.1973.223746
- Mark Braverman, Xinyi Chen, Sham Kakade, Karthik Narasimhan, Cyril Zhang, and Yi Zhang. 2020. Calibration, entropy rates, and memory in language models. In *Proceedings of the 37th International Conference on Machine Learning*, volume 119, pages 1089–1099. PMLR.
- Leo Breiman. 1957. The individual ergodic theorem of information theory. *The Annals of Mathematical Statistics*, 28(3):809–811. https://doi.org/10.1214/aoms/1177706899
- Tom Brown, Benjamin Mann, Nick Ryder, Melanie Subbiah, Jared D. Kaplan, Prafulla Dhariwal, Arvind Neelakantan, Pranav Shyam, Girish Sastry, Amanda Askell, Sandhini Agarwal, Ariel Herbert-Voss, Gretchen Krueger, Tom Henighan, Rewon Child, Aditya Ramesh, Daniel Ziegler, Jeffrey Wu, Clemens Winter, Chris Hesse, Mark Chen, Eric Sigler, Mateusz Litwin, Scott Gray, Benjamin Chess, Jack Clark, Christopher Berner, Sam McCandlish, Alec Radford, Ilya Sutskever, and Dario Amodei. 2020. Language models are fewshot learners. In *Advances in Neural Information Processing Systems*, volume 33, pages 1877–1901. Curran Associates, Inc.
- Noam Chomsky. 1957. Syntactic Structures. Mouton and Co., The Hague. https://doi.org/10.1515/9783112316009

- Noam Chomsky. 1995. *The Minimalist Program*. MIT Press, Cambridge, MA.
- Aakanksha Chowdhery, Sharan Narang, Jacob Devlin, Maarten Bosma, Gaurav Mishra, Adam Roberts, Paul Barham, Hyung Won Chung, Charles Sutton, Sebastian Gehrmann, Parker Schuh, Kensen Shi, Sasha Tsvyashchenko, Joshua Maynez, Abhishek Rao, Parker Barnes, Yi Tay, Noam Shazeer, Vinodkumar Prabhakaran, Emily Reif, Nan Du, Ben Hutchinson, Reiner Pope, James Bradbury, Jacob Austin, Michael Isard, Guy Gur-Ari, Pengcheng Yin, Toju Duke, Anselm Levskaya, Sanjay Ghemawat, Sunipa Dev, Henryk Michalewski, Xavier Garcia, Vedant Misra, Kevin Robinson, Liam Fedus, Denny Zhou, Daphne Ippolito, David Luan, Hyeontaek Lim, Barret Zoph, Alexander Spiridonov, Ryan Sepassi, David Dohan, Shivani Agrawal, Mark Omernick, Andrew M. Dai, Thanumalayan Sankaranarayana Pillai, Marie Pellat, Aitor Lewkowycz, Erica Moreira, Rewon Child, Oleksandr Polozov, Katherine Lee, Zongwei Zhou, Xuezhi Wang, Brennan Saeta, Mark Diaz, Orhan Firat, Michele Catasta, Jason Wei, Kathy Meier-Hellstern, Douglas Eck, Jeff Dean, Slav Petrov, and Noah Fiedel. 2022. PaLM: Scaling language modeling with pathways. CoRR, abs/2204.02311.
- Christophe Coupé, Yoon Mi Oh, Dan Dediu, and François Pellegrino. 2019. Different languages, similar encoding efficiency: Comparable information rates across the human communicative niche. *Science Advances*, 5(9). https://doi.org/10.1126/sciadv.aaw2594, PubMed: 32047854
- Thomas M. Cover and Joy A. Thomas. 2012. *Elements of Information Theory*. John Wiley & Sons.
- Alexandra DeLucia, Aaron Mueller, Xiang Lisa Li, and João Sedoc. 2021. Decoding methods for neural narrative generation. In *Proceedings of the 1st Workshop on Natural Language Generation, Evaluation, and Metrics (GEM 2021)*, pages 166–185, Online. Association for Computational Linguistics. https://doi.org/10.18653/v1/2021.gem-1.16

Sander Dieleman. 2020. Musings on typicality.

- Sergey Edunov, Myle Ott, Michael Auli, and David Grangier. 2018. Understanding backtranslation at scale. In *Proceedings of the 2018 Conference on Empirical Methods in Natural Language Processing*, pages 489–500, Brussels, Belgium. Association for Computational Linguistics. https://doi.org/10.18653/v1/D18-1045
- Bryan Eikema and Wilker Aziz. 2020. Is MAP decoding all you need? The inadequacy of the mode in neural machine translation. In *Proceedings of the 28th International Conference on Computational Linguistics, COLING*, pages 4506–4520, Barcelona, Spain (Online). International Committee on Computational Linguistics. https://doi.org/10.18653/v1/2020.coling-main.398
- Angela Fan, Mike Lewis, and Yann Dauphin. 2018. Hierarchical neural story generation. In *Proceedings of the 56th Annual Meeting of the Association for Computational Linguistics (Volume 1: Long Papers)*, pages 889–898, Melbourne, Australia. Association for Computational Linguistics.
- August Fenk and Gertraud Fenk. 1980. Konstanz im Kurzzeitgedächtnis-Konstanz im sprachlichen Informationsfluß. Zeitschrift für experimentelle und angewandte Psychologie, 27(3):400–414.
- Edward Gibson, Richard Futrell, Steven T. Piantadosi, Isabelle Dautriche, Kyle Mahowald, Leon Bergen, and Roger Levy. 2019. How efficiency shapes human language. *Trends in Cognitive Sciences*, 23(5):389–407. https://doi.org/10.1016/j.tics.2019.02.003, PubMed: 31006626
- Kartik Goyal, Chris Dyer, and Taylor Berg-Kirkpatrick. 2019. An empirical investigation of global and local normalization for recurrent neural sequence models using a continuous relaxation to beam search. In *Proceedings of the 2019 Conference of the North American Chapter of the Association for Computational Linguistics: Human Language Technologies, Volume 1 (Long and Short Papers)*, pages 1724–1733, Minneapolis, Minnesota. Association for Computational Linguistics.
- Jian Guan, Fei Huang, Zhihao Zhao, Xiaoyan Zhu, and Minlie Huang. 2020. A knowledge-enhanced pretraining model for commonsense

- story generation. *Transactions of the Association for Computational Linguistics*, 8:93–108.
- John Hale. 2001. A probabilistic Earley parser as a psycholinguistic model. In Second Meeting of the North American Chapter of the Association for Computational Linguistics. https://doi.org/10.3115/1073336.1073357
- Jordan Hoffmann, Sebastian Borgeaud, Arthur Mensch, Elena Buchatskaya, Trevor Cai, Eliza Rutherford, Diego de Las Casas, Lisa Anne Hendricks, Johannes Welbl, Aidan Clark, Tom Hennigan, Eric Noland, Katie Millican, George van den Driessche, Bogdan Damoc, Aurelia Guy, Simon Osindero, Karen Simonyan, Erich Elsen, Jack W. Rae, Oriol Vinyals, and Laurent Sifre. 2022. Training compute-optimal large language models. *CoRR*, abs/2203.15556.
- Ari Holtzman, Jan Buys, Li Du, Maxwell Forbes, and Yejin Choi. 2020. The curious case of neural text degeneration. In *Proceedings of the 8th International Conference on Learning Representations*.
- Fred Karlsson. 2010. 3. Syntactic recursion and iteration. In *Recursion and Human Language*. De Gruyter Mouton, Berlin, New York. https://doi.org/10.1515/9783110219258.43
- Urvashi Khandelwal, He He, Peng Qi, and Dan Jurafsky. 2018. Sharp nearby, fuzzy far away: How neural language models use context. In *Proceedings of the 56th Annual Meeting of the Association for Computational Linguistics (Volume 1: Long Papers)*, pages 284–294, Melbourne, Australia. Association for Computational Linguistics. https://doi.org/10.18653/v1/P18-1027
- Konrad Knopp. 1954. *Theory and Application of Infinite Series*. London, Blackie & Son Ltd.
- Jey Han Lau, Alexander Clark, and Shalom Lappin. 2017. Grammaticality, acceptability, and probability: A probabilistic view of linguistic knowledge. *Cognitive Science*, 41(5):1202–1241. https://doi.org/10.1111/cogs.12414, PubMed: 27732744
- Roger Levy and T. Florian Jaeger. 2007. Speakers optimize information density through syntactic

- reduction. In *Advances in Neural Information Processing Systems*, volume 19. MIT Press.
- Mike Lewis, Yinhan Liu, Naman Goyal, Marjan Ghazvininejad, Abdelrahman Mohamed, Omer Levy, Veselin Stoyanov, and Luke Zettlemoyer. 2020. BART: Denoising sequence-to-sequence pre-training for natural language generation, translation, and comprehension. In *Proceedings of the 58th Annual Meeting of the Association for Computational Linguistics*, pages 7871–7880, Online. Association for Computational Linguistics. https://doi.org/10.18653/v1/2020.acl-main.703
- Jiwei Li, Michel Galley, Chris Brockett, Jianfeng Gao, and Bill Dolan. 2016. A diversity-promoting objective function for neural conversation models. In *Proceedings of the 2016 Conference of the North American Chapter of the Association for Computational Linguistics: Human Language Technologies*, pages 110–119, San Diego, California. Association for Computational Linguistics.
- Margaret Li, Stephen Roller, Ilia Kulikov, Sean Welleck, Y-Lan Boureau, Kyunghyun Cho, and Jason Weston. 2020. Don't say that! Making inconsistent dialogue unlikely with unlikelihood training. In *Proceedings of the 58th Annual Meeting of the Association for Computational Linguistics*, pages 4715–4728, Online. Association for Computational Linguistics.
- Kyle Mahowald, Evelina Fedorenko, Steven T. Piantadosi, and Edward Gibson. 2013. Info/information theory: Speakers choose shorter words in predictive contexts. *Cognition*, 126(2):313–318. https://doi.org/10.1016/j.cognition.2012.09.010, PubMed: 23116925
- Brockway McMillan. 1953. The basic theorems of information theory. *The Annals of Mathematical Statistics*, 24(2):196–219. https://doi.org/10.1214/aoms/1177729028
- Clara Meister, Elizabeth Salesky, and Ryan Cotterell. 2020a. Generalized entropy regularization or: There's nothing special about label smoothing. In *Proceedings of the 58th Annual Meeting of the Association for Computational Linguistics*, pages 6870–6886, Online. Association for Computational Linguistics.

- https://doi.org/10.18653/v1/2020 .acl-main.615
- Clara Meister, Tim Vieira, and Ryan Cotterell. 2020b. If beam search is the answer, what was the question? In *Proceedings of the 2020 Conference on Empirical Methods in Natural Language Processing*, Online. Association for Computational Linguistics. https://doi.org/10.18653/v1/2020.emnlp-main.170
- Clara Meister, Gian Wiher, Tiago Pimentel, and Ryan Cotterell. 2022. On the probability—quality paradox in language generation. In *Proceedings of the 60th Annual Meeting of the Association for Computational Linguistics (Volume 2: Short Papers)*, pages 36–45, Dublin, Ireland. Association for Computational Linguistics. https://doi.org/10.18653/v1/2022.acl-short.5
- Stephen Merity, Caiming Xiong, James Bradbury, and Richard Socher. 2017. Pointer sentinel mixture models. In *Proceedings of the 5th International Conference on Learning Representations*.
- Moin Nadeem, Tianxing He, Kyunghyun Cho, and James Glass. 2020. A systematic characterization of sampling algorithms for openended language generation. In *Proceedings* of the 1st Conference of the Asia-Pacific Chapter of the Association for Computational Linguistics and the 10th International Joint Conference on Natural Language Processing, pages 334–346, Suzhou, China. Association for Computational Linguistics.
- Ramesh Nallapati, Bowen Zhou, Cicero dos Santos, Caglar Gulçehre, and Bing Xiang. 2016. Abstractive text summarization using sequence-to-sequence RNNs and beyond. In *Proceedings of The 20th SIGNLL Conference on Computational Natural Language Learning*, pages 280–290, Berlin, Germany. Association for Computational Linguistics. https://doi.org/10.18653/v1/K16-1028
- Nathan Ng, Kyra Yee, Alexei Baevski, Myle Ott, Michael Auli, and Sergey Edunov. 2019. Facebook FAIR's WMT19 news translation task submission. In *Proceedings of the Fourth Conference on Machine Translation (Volume 2: Shared Task Papers, Day 1)*, pages 314–319,

- Florence, Italy. Association for Computational Linguistics.
- Gabriel Pereyra, George Tucker, Jan Chorowski, Łukasz Kaiser, and Geoffrey E. Hinton. 2017. Regularizing neural networks by penalizing confident output distributions. In *Proceedings* of the 5th International Conference on Learning Representations.
- Steven T. Piantadosi, Harry Tily, and Edward Gibson. 2011. Word lengths are optimized for efficient communication. *Proceedings of the National Academy of Sciences*, 108(9):3526–3529. https://doi.org/10.1073/pnas.1012551108, PubMed: 21278332
- Krishna Pillutla, Swabha Swayamdipta, Rowan Zellers, John Thickstun, Sean Welleck, Yejin Choi, and Zaid Harchaoui. 2021. MAUVE: Measuring the gap between neural text and human text using divergence frontiers. In *Advances in Neural Information Processing Systems*, volume 34, pages 4816–4828. Curran Associates, Inc.
- Tiago Pimentel, Clara Meister, and Ryan Cotterell. 2022. Cluster-based evaluation of automatically generated text. *arXiv preprint* arXiv:2205.16001.
- Tiago Pimentel, Clara Meister, Elizabeth Salesky, Simone Teufel, Damián Blasi, and Ryan Cotterell. 2021. A surprisal-duration trade-off across and within the world's languages. In *Proceedings of the 2021 Conference on Empirical Methods in Natural Language Processing*, pages 949–962, Online and Punta Cana, Dominican Republic. Association for Computational Linguistics. https://doi.org/10.18653/v1/2021.emnlp-main.73
- Tiago Pimentel, Brian Roark, and Ryan Cotterell. 2020. Phonotactic complexity and its trade-offs. *Transactions of the Association for Computational Linguistics*, 8:1–18. https://doi.org/10.1162/tacla.00296
- Alec Radford, Jeffrey Wu, Rewon Child, David Luan, Dario Amodei, and Ilya Sutskever. 2019. Language models are unsupervised multitask learners.
- Peter A. Reich. 1969. The finiteness of natural language. *Language*, 45(4):831–843. https://doi.org/10.2307/412337

- Carson T. Schütze. 2016. The empirical base of linguistics: Grammaticality judgments and linguistic methodology. Classics in Linguistics 2. Language Science Press, Berlin. https://doi.org/10.26530/OAPEN.603356
- Abigail See, Aneesh Pappu, Rohun Saxena, Akhila Yerukola, and Christopher D. Manning. 2019. Do massively pretrained language models make better storytellers? In *Proceedings of the 23rd Conference on Computational Natural Language Learning (CoNLL)*, pages 843–861, Hong Kong, China. Association for Computational Linguistics.
- Claude E. Shannon. 1948. A mathematical theory of communication. *Bell System Technical Journal*, 27:623–656.
- Claude E. Shannon. 1951. Prediction and entropy of printed English. *Bell System Technical Journal*, 30(1):50–64. https://doi.org/10.1002/j.1538-7305.1951.tb01366.x
- Felix Stahlberg and Bill Byrne. 2019. On NMT search errors and model errors: Cat got your tongue? In *Proceedings of the 2019 Conference on Empirical Methods in Natural Language Processing and the 9th International Joint Conference on Natural Language Processing (EMNLP-IJCNLP)*, pages 3356–3362, Hong Kong, China. Association for Computational Linguistics. https://doi.org/10.18653/v1/D19-1331
- Chris van der Lee, Albert Gatt, Emiel van Miltenburg, Sander Wubben, and Emiel Krahmer. 2019. Best practices for the human evaluation of automatically generated text. In *Proceedings of the 12th International Conference on Natural Language Generation*, pages 355–368, Tokyo, Japan. Association for Computational Linguistics. https://doi.org/10.18653/v1/W19-8643
- Sean Welleck, Ilia Kulikov, Stephen Roller, Emily Dinan, Kyunghyun Cho, and Jason Weston. 2020. Neural text generation with unlikelihood training. In *Proceedings of the 8th International Conference on Learning Representations*.
- Thomas Wolf, Lysandre Debut, Victor Sanh, Julien Chaumond, Clement Delangue, Anthony Moi, Pierric Cistac, Tim Rault, Rémi Louf, Morgan Funtowicz, Joe Davison, Sam Shleifer,

Patrick von Platen, Clara Ma, Yacine Jernite, Julien Plu, Canwen Xu, Teven Le Scao, Sylvain Gugger, Mariama Drame, Quentin Lhoest, and Alexander M. Rush. 2020. Transformers: State-of-the-art natural language processing. In *Proceedings of the 2020 Conference on Empirical Methods in Natural Language Processing: System Demonstrations*, pages 38–45, Online. Association for Computational Linguistics. https://doi.org/10.18653/v1/2020.emnlp-demos.6

Yonghui Wu, Mike Schuster, Zhifeng Chen, Quoc V. Le, Mohammad Norouzi, Wolfgang Macherey, Maxim Krikun, Yuan Cao, Qin Gao, Klaus Macherey, Jeff Klingner, Apurva Shah, Melvin Johnson, Xiaobing Liu, Lukasz Kaiser, Stephan Gouws, Yoshikiyo Kato, Taku Kudo, Hideto Kazawa, Keith Stevens, George Kurian, Nishant Patil, Wei Wang, Cliff Young, Jason Smith, Jason Riesa, Alex Rudnick, Oriol Vinyals, Gregory S. Corrado, Macduff Hughes,

and Jeffrey Dean. 2016. Google's neural machine translation system: Bridging the gap between human and machine translation. *CoRR*, abs/1609.08144.

Noga Zaslavsky, Charles Kemp, Terry Regier, and Naftali Tishby. 2018. Efficient compression in color naming and its evolution. *Proceedings of the National Academy of Sciences*, 115(31):7937–7942. https://doi.org/10.1073/pnas.1800521115, PubMed: 30021851

Hugh Zhang, Daniel Duckworth, Daphne Ippolito, and Arvind Neelakantan. 2021. Trading off diversity and quality in natural language generation. In *Proceedings of the Workshop on Human Evaluation of NLP Systems (HumEval)*, pages 25–33, Online. Association for Computational Linguistics.

George Kingsley Zipf. 1949. *Human Behavior* and the Principle of Least Effort. Addison-Wesley Press, Oxford, UK.