One Prompt To Rule Them All: LLMs for Opinion Summary Evaluation

Tejpalsingh Siledar[†], Swaroop Nath[†], Sri Raghava[†], Rupasai Rangaraju[†], Swaprava Nath^{*}, Pushpak Bhattacharyya^{*}, Suman Banerjee^{*}, Amey Patil^{*}, Sudhanshu Shekhar Singh^{*}, Muthusamy Chelliah^{*}, Nikesh Garera^{*}

Computer Science and Engineering, IIT Bombay, India, *Flipkart, India {tejpalsingh, swaroopnath, sriraghava, rupasai, swaprava, pb}@cse.iitb.ac.in

Abstract

Evaluation of opinion summaries using conventional reference-based metrics often fails to provide a comprehensive assessment and exhibits limited correlation with human judgments. While Large Language Models (LLMs) have shown promise as reference-free metrics for NLG evaluation, their potential remains unexplored for opinion summary Furthermore, the absence of evaluation. sufficient opinion summary evaluation datasets hinders progress in this area. In response, we introduce the SUMMEVAL-OP dataset, encompassing 7 dimensions crucial to the evaluation of opinion summaries: fluency, coherence, relevance, faithfulness, aspect coverage, sentiment consistency, and specificity. We propose OP-I-PROMPT, a dimension-independent prompt, along with **OP-PROMPTS**, a dimension-dependent set of prompts for opinion summary evaluation. Our experiments demonstrate that OP-I-PROMPT emerges as a good alternative for evaluating opinion summaries, achieving an average Spearman correlation of 0.70 with human judgments, surpassing prior methodologies. Remarkably, we are the first to explore the efficacy of LLMs as evaluators, both on closed-source and open-source models, in the opinion summary evaluation domain.

1 Introduction

Opinion summarization systems predominantly use traditional metrics such as ROUGE (Lin, 2004) and BERTSCORE (Zhang et al., 2019) for automatic evaluation, however, they have been shown to have poor correlations with human judgments (Shen and Wan, 2023). Moreover, these metrics fall short of comprehensively evaluating opinion summaries. Additionally, obtaining reference-based datasets at a large scale is an expensive process.

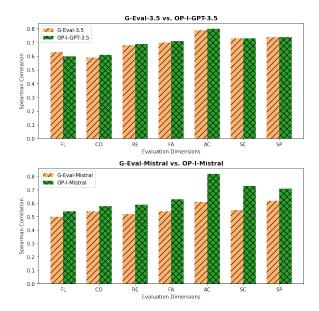


Figure 1: G-EVAL vs. OP-I-PROMPT. On closedsource model (ChatGPT-3.5) our OP-I-PROMPT shows comparable performance whereas on open-source model (Mistral-7B) our approach outperforms G-EVAL on 7 dimensions: fluency (FA), coherence (CO), relevance (RE), faithfulness (FA), aspect coverage (AC), sentiment consistency (SC), and specificity (SP). Check Figure 4 for more details.

Recently, Large Language Models (LLMs) have been utilized as reference-free evaluators for Natural Language Generation (NLG) outputs (Fu et al., 2023; Chiang and Lee, 2023a,b; Wang et al., 2023; Liu et al., 2023). The idea is to prompt a powerful LLM such as ChatGPT-3.5/GPT-4 to evaluate an output on certain criteria. However, their suitability has not been explored at all for evaluating opinion summaries. Moreover, these approaches have been tested only on closed-source models (ChatGPT-3.5/GPT-4) primarily because of the limitations of the open-source models in following instructions and producing the desired output (Chiang and Lee, 2023b).

[†] Equal contribution

To this end, we first create SUMMEVAL-OP, a

reference-free opinion summarization dataset covering 7 dimensions, for the e-commerce domain. Next, we present OP-I-PROMPT and OP-PROMPTS tailored for opinion summary evaluation. We investigate their suitability to both closed-source and open-source models. Experiments reveal that OP-I-PROMPT emerges as a good alternative for evaluating opinion summaries across all 7 dimensions.

Our contributions are:

- 1. **SUMMEVAL-OP**¹, an opinion summary evaluation benchmark dataset, consisting of a total of 2,912 summary annotations, assessing 13 opinion summaries for 32 products from the Amazon test set. The evaluation covers 7 dimensionsfluency, coherence. relevance, faithfulness. aspect sentiment coverage. consistency. and specificity related to the evaluation of opinion summaries (Section 4).
- OP-I-PROMPT, a dimension-independent prompt and OP-PROMPTS, a dimensiondependent set of prompts, enabling opinion summary evaluation for all the 7 dimensions. Experiments indicate that the OP-I-PROMPT generally outperforms existing approaches on both closed-source and open-source models by 9% on average in correlation with human judgments (Figure 1, Section 3). To the *best* of our knowledge we are the first to test the applicability of different prompt approaches on open-source LLMs.
- 3. Benchmarking of **9** recent LLMs (closed and open-source) on the aforementioned 7 dimensions for the task of opinion summarization, which to the *best of our knowledge* is first of its kind (Table 4, Section 6).
- 4. Detailed analysis, comparing an open-source LLM against a closed-source LLM acting as evaluators for automatic evaluation of opinion summaries on 7 dimensions. Analysis indicates that OP-I-PROMPT emerges as a good alternative for evaluating opinion summaries showing a high correlation (spearman correlation of **0.70** on average) with humans when compared with alternatives (Section 6).

2 Related Work

LLM-based Evaluators. Fu et al. (2023) introduced GPTScore that operates on the premise that a generative pre-training model (e.g. GPT-3) is likely to assign a higher probability to the generation of high-quality text in line with provided instructions and context. Chiang and Lee (2023a) were the first to explore LLMs for evaluation. Chiang and Lee (2023b) provide concrete guidelines that improve ChatGPT's correlation with humans. Wang et al. (2023) conducted an initial survey exploring the utilization of ChatGPT as an NLG evaluator. Kocmi and Federmann (2023) used GPT models for evaluating machine learning tasks. Liu et al. (2023) introduced G-Eval, a framework for evaluation of NLG outputs using Chain of Thought (CoT) (Wei et al., 2023) and assigning weights to a predetermined set of integer scores based on their generation probabilities from GPT-3/4. Chen et al. (2023) were the first to investigate approaches to referencefree NLG evaluation using LLMs, finding that an explicit score generated by ChatGPT is the most effective and stable approach. Zheng et al. (2023) show that strong LLMs such as GPT-4 achieve a similar level of agreement to that of humans and hence can be used to approximate human preferences. Our work investigates two prompt strategies and tests the applicability of different prompt approaches on closed-source and open-source LLMs for opinion summary evaluation for 7 dimensions.

Opinion Summary Evaluation Benchmark. (Shen and Wan, 2023) created the OPINSUM-MEVAL dataset, utilizing the Yelp test set (Chu and Liu, 2019), annotating for 4 dimensions relevant to opinion summary evaluation. Our work enhances this effort by introducing SUMMEVAL-OP, which focuses on the e-commerce domain, constructed using the Amazon test set (Bražinskas et al., 2020). Additionally, we collect annotations for 7 dimensions on the recent LLM summaries, subsequently establishing benchmarks for comparison.

Opinion Summarization Opinion summarization aims to summarize opinions into concise summaries (Wang and Ling, 2016; Siledar et al., 2023b). Recent approaches use unsupervised methods (Chu and Liu, 2019; Bražinskas et al., 2020), or creating synthetic datasets with pseudo-summaries (Bražinskas et al., 2020; Amplayo and Lapata, 2020; Amplayo et al., 2021; Elsahar et al., 2021; Im et al., 2021; Siledar et al., 2023a, 2024). Notably, Am-

¹https://github.com/tjsiledar/SummEval-OP

playo et al. (2021) and Im et al. (2021) advanced these methods by generating content plans and using multimodal inputs, respectively. Siledar et al. (2023a) used lexical and semantic similarities to generate synthetic data. In this work, we benchmark the recent LLMs for the task of opinion summarization.

3 Methodology

We describe our dimension independent and dependent prompts and the model scoring function.

3.1 Prompt Approaches

Figure 2 shows the different prompt approaches for evaluating opinion summaries. In general, the prompts include the following 3 components-

(1) **Task Description**: Defines the task that the LLM will be performing. In our case, the task is to evaluate a summary corresponding to a set of reviews on a given metric/dimension.

(2) Evaluation Criteria: Defines the criteria that will be used to perform the task. In our case, the task being opinion summary evaluation, the criteria is to assign a score (1 - 5) for a certain metric/dimension depending on the extent to which the summary adheres to it.

(3) **Evaluation Steps**: This comprises the steps that the LLM must take to correctly perform the described task. In our case, it contains the steps that the LLM should follow to evaluate a certain metric/dimension.

We propose two prompt approaches:

OP-I-PROMPT is a metric-independent opinion summary evaluation prompt. Here we split the Evaluation Criteria to create a new component Metric consisting only the evaluation dimension. All the remaining components i.e. Task Description, Evaluation Criteria, and Evaluation Steps are crafted in such a way that they are applicable in general to any opinion summary evaluation dimension. This benefits us in the following way: (a) we have a metric independent prompt that can now evaluate any metric/dimension just by replacing with the desired definition of the dimension within the Metric block (b) the remaining components, crafted specifically keeping the task in mind, ensures that the evaluation by LLM takes place as defined by us.

OP-PROMPTS is a set of metric-dependent prompts. We specifically handcrafted these prompts for each of the 7 evaluation dimensions. Although this ensures that the evaluation happens exactly in the way we define, this requires a certain level of expertise in the evaluation domain and prompting. This could be seen as a much stricter version of the prompt compared to OP-I-PROMPT where the prompt is suited to any evaluation dimension which is not the case here. A prompt defined for a certain dimension could not be utilized for any other dimension.

In contrast, G-EVAL (Liu et al., 2023) used auto chain-of-thoughts (Wei et al., 2022) by using Task Description and Evaluation Criteria to automatically generate the Evaluation Steps. Finally, all the components together constitute the G-EVAL prompt that is used by an LLM to evaluate summaries. Our work investigates the applicability of all these prompts to both closed-source and opensource models for evaluating opinion summaries.

3.2 Prompt Design Consideration

The design of our prompts was based on the intuition that LLMs would produce improved responses when prompted to justify their evaluations. Our approach ensures that the response reiterates the evaluation metric, highlights both strengths and shortcomings and concludes with an evaluation score based on the criteria outlined in the prompt.

3.3 Scoring Function

Liu et al. (2023) pointed out the limitation of LLM outputting an integer score and proposed using a weighted average of the scores as the LLMs output, where the weights are the probabilities of the corresponding score. Formally, say, the scoring is scheme is from $\{s_1, ..., s_j\}$, the probability of each score $p(s_k)$ is calculated by an LLM and the final score o is computed as:

$$o = \sum_{k=1}^{j} p(s_k) \times s_k \tag{1}$$

 $p(s_k)$ for an input k is estimated through an LLM by sampling n outputs. In which case, the scoring function just translates to taking a mean over the n outputs. We ensure that n is large (~ 100) to get a reliable estimate of the probabilities.

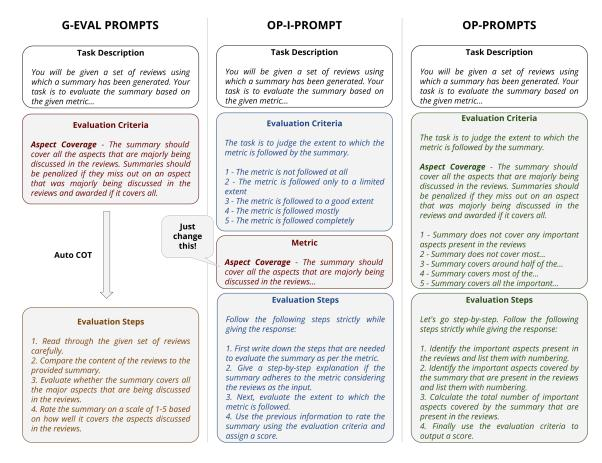


Figure 2: Comparison of Prompt Approaches. G-EVAL PROMPTS first generates the Evaluation Steps using Task Description and Evaluation Criteria in Chain-of-Thought fashion. Finally the full prompt is used to evaluate the opinion summaries. In contrast, our **OP-I-PROMPT** is simpler and has Task Description, Evaluation Criteria, and Evaluation Steps fixed for a dimension/metric independent evaluation. Here, only the Metric part needs to be changed for evaluating any dimension/metric. Finally **OP-PROMPTS** are dimension/metric dependent prompts that needs to be specifically crafted for each dimension/metric.

3.4 Evaluation Approach

For each product d_i in dataset $\mathcal{D}, i \in \{1, ..., \mathcal{Z}\}$ we have \mathcal{N} opinion summaries from different models. Let s_{ij} denote the j^{th} summary of the product d_i , \mathcal{M}_m denote the m^{th} evaluation metric, and \mathcal{K} denote the correlation measure. Bhandari et al. (2020) defines the summary-level correlation as:

$$\mathcal{R}(a,b) = \frac{1}{\mathcal{Z}} \sum_{i} \mathcal{K}([\mathcal{M}_a(s_{i1}), ..., \mathcal{M}_a(s_{i\mathcal{N}})], \\ [\mathcal{M}_b(s_{i1}), ..., \mathcal{M}_b(s_{i\mathcal{N}})]) \quad (2)$$

4 SUMMEVAL-OP Benchmark Dataset

We created the **SUMMEVAL-OP** benchmark dataset for evaluating the opinion summaries on 7 dimensions. In this section, we discuss the dataset used, opinion summary evaluation metrics, annotation details, and its analysis.

4.1 Dataset

We utilized the Amazon test set (He and McAuley, 2016; Bražinskas et al., 2020), comprising of reviews from 4 domains: *electronics, home & kitchen, personal care,* and *clothing, shoes & jewelry*. The test set contained a total of 32 products, each with 3 human-annotated abstractive summaries and 8 reviews per product. The reviews and summaries are all in English. For our use, we needed one human reference summary per product which we obtained by randomly selecting one of the summaries out of the 3 for each product. We do not directly consider only one of the human summaries as this would bias the summaries to a single person.

4.2 **Opinion Summarization Metrics**

The evaluation of opinion summaries focused on the following 7 dimensions:

- 1. **fluency** (**FL**)- The quality of summary in terms of grammar, spelling, punctuation, capitalization, word choice, and sentence structure and should contain no errors. The summary should be easy to read, follow, comprehend and should contain no errors. Annotators received specific guidelines on how to penalize summaries based on fluency levels.
- 2. **coherence (CO)** The collective quality of all sentences. The summary should be well-structured and well-organized. The summary should not just be a heap of related information, but should build from sentence to a coherent body of information.
- relevance (RE)- The summary should not contain opinions that are either not consensus or important. The summary should include only important opinions from the reviews. Annotators were instructed to penalize summaries if they contained redundancies and excess/unimportant information.
- 4. faithfulness (FA)- Every piece of information mentioned in the summary should be verifiable/supported/inferred from the reviews only. Summaries should be penalized if any piece of information is not verifiable/supported/inferred from the reviews or if the summary overgeneralizes something.
- 5. **aspect coverage** (**AC**)- The summary should cover all the aspects that are majorly being discussed in the reviews. Summaries should be penalized if they miss out on an aspect that was majorly being discussed in the reviews and awarded if it covers all.
- 6. sentiment consistency (SC)- All the aspects being discussed in the summary should accurately reflect the consensus sentiment of the corresponding aspects from the reviews. Summaries should be penalized if they do not cover accurately the sentiment regarding any aspect within the summary.
- 7. **specificity** (**SP**)- The summary should avoid containing generic opinions. All the opinions within the summary should contain detailed and specific information about the consensus opinions. Summaries should be penalized for missing out details and should be awarded if they are specific.

4.3 Annotation Details

For creating the SUMMEVAL-OP dataset, annotations were collected for a total of 13 abstractive summaries per product across 7 dimensions for 32 products from the Amazon test set. The 13 summaries comprised of 1 human-annotated reference summary (mentioned in Section 4.1) and 12 different model-generated summaries (listed in Section 5.1). To ensure high quality of annotations, each summary was annotated by 3 raters for 7 dimensions, amounting to 2,912 summary-level ratings. Raters were asked to rate the summaries on a scale from 1 to 5 (higher is better) along the 7 dimensions. Each summary for each dimension was rated by 3 raters. The overall quantity of annotations is: 3 (# of raters) x 32 (# of instances) x 13 (# of summaries) x 7 (# of dimensions) = 8,736 ratings.

We hired 3 Masters' students with experience in opinion summarization as opposed to crowd workers for the following reasons: (a) Gillick and Liu (2010) demonstrated that summary evaluations from non-experts can significantly diverge from expert annotations and may display inferior interannotator agreement, and (b) Fabbri et al. (2021) emphasized the significance of employing expert annotators to mitigate quality concerns in human ratings. Similar to Fabbri et al. (2021), we conducted the process in two rounds, to ensure highquality ratings. In Round II, ratings where the scores of any rater differed from any other rater by 2 or more points were re-evaluated. The reevaluation was done through a discussion between the annotators such that ratings from all 3 differ by at most 1. We asked the raters to be critical and discuss the ratings during re-evaluation.

We hired raters who have written papers on opinion summarization (1) or are working in the opinion summarization domain (2). These were male Masters' students aged 21-30. They were provided with detailed guidelines for evaluating summaries on the 7 dimensions. All 3 raters received stipends suitable for the tasks. Models associated with summaries were not revealed to the raters to remove any bias. Check **Appendix B**.

4.4 Annotation Analysis

We evaluated the inter-rater agreement for the 3 raters using Krippendorff's alpha coefficient (α) (Krippendorff, 2011). For Round-I, we found

	Round-I †	Round-II ↑
fluency	0.55	0.84
coherence	0.43	0.73
relevance	0.50	0.79
faithfulness	0.63	0.86
aspect coverage	0.64	0.82
sentiment consistency	0.41	0.78
specificity	0.34	0.76
AVG	0.50	0.80

Table 1: Krippendorff's alpha coefficient (α) for Round-I and Round-II on 7 dimensions. As expected, we see an improvement in Round-II coefficient scores.

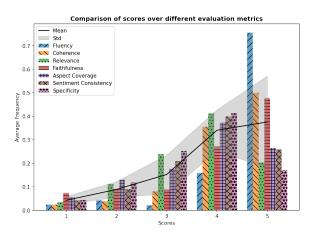


Figure 3: Ratings Distribution. We plot the average frequency of scores obtained by human raters across 7 dimensions. A score of 4 or 5 is mostly preferred.

the coefficient to be 0.50 indicating moderate aggrement (0.41 $\leq \alpha \leq 0.60$). For Round-II, the coefficient increased to 0.80, indicating substantial agreement (0.61 $\leq \alpha \leq 0.80$). We report the dimension-wise agreement scores for both rounds in Table 1. We observe that for both Round-I and Round-II, faithfulness and aspect coverage score higher than others. This is mostly because faithfulness and aspect coverage could be identified by cross-examining with the reviews. After Round-II, coherence and specificity are the most disagreed upon between raters.

Figure 3 shows the average frequency of assigning a particular score by human raters for 7 dimensions. We make some key observations: (a) a score of 4 or 5 is mostly preferred. This could be attributed to the fact that most of the models are LLMs which are doing pretty well for summary generation tasks. (b) for fluency, coherence, and faithfulness a score of 5 domi-

nates. This indicates that the LLMs are doing good in terms of these dimensions. (c) for relevance, aspect coverage, sentiment consistency, and specificity raters majorly prefer a score of 4.

5 Experiments

We discuss the available benchmark dataset for opinion summary evaluation, the summarization models used for opinion summary generation, baseline metrics, and the implementation details.

5.1 Summarization Models

Pre-LLMs: For the Pre-LLMs, we obtain the publicly available summaries for the Amazon test set of these models. These models were trained in a self-supervised manner using only reviews data. (1) **PlanSum** (Amplayo et al., 2021) uses content plans to create relevant review-summary pairs. The content plans take the form of aspect and sentiment distributions which are used along with input reviews for generating summaries. (2) MultimodalSum (Im et al., 2021) uses non-text data such as image and metadata along with reviews to generate opinion summaries. It uses a separate encoder for each modality and uses synthetic datasets to train the model in an end-to-end fashion. (3) Siledar et al. (2023a) uses lexical and semantic similarities to create a highly relevant synthetic dataset of reviewsummary pairs. This is then used to fine-tune any pre-trained language model for generating opinion summaries. (hereby referred to as LS-Sum-G).

LLMs: For the LLMs, we use simple prompts² to generate opinion summaries. These models were not specifically fine-tuned for opinion summarization. We use the HuggingFace library (Wolf et al., 2020) to access these models. (1)ChatGPT-3.5 and GPT-4 (OpenAI, 2023) are closed-source models from OpenAI optimized for dialog. We use the gpt-3.5-turbo-0125 and gpt-4-0125-preview versions. (2) LLaMA2-7B and LLaMA2-13B (Touvron et al., 2023) are opensource fine-tuned model from Meta with 7B and 13B parameters respectively. They were trained autoregressively using around 2T tokens. We use the chat version: meta-llama/Llama-2-7b-chat-hf model and meta-llama/Llama-2-13b-chat-hf from the HuggingFace library. (3) Mistral-7B (Jiang et al., 2023) is a 7B instruction-tuned LLM

²Check Appendix C.4 for the prompt

		$FL\uparrow$ C		CC	CO ↑ RE ↑		FA	FA ↑		AC ↑		$\mathbf{SC}\uparrow$		` ↑	
		ρ	τ	ρ	τ	ρ	τ	ρ	τ	ρ	τ	ρ	τ	ρ	τ
	HUMANS	0.80	0.77	0.81	0.76	0.91	0.86	0.89	0.85	0.93	0.87	0.91	0.85	0.92	0.87
	ROUGE-1	-0.36	-0.28	-0.30	-0.24	-0.31	-0.23	-0.35	-0.26	-0.44	-0.32	-0.38	-0.29	-0.30	-0.23
	Rouge-2	-0.23	-0.18	-0.14	-0.10	-0.17	-0.12	-0.21	-0.16	-0.26	-0.19	-0.24	-0.18	-0.14	-0.09
rs)	Rouge-L	-0.39	-0.32	-0.30	-0.23	-0.34	-0.25	-0.40	-0.30	-0.51	-0.37	-0.45	-0.33	-0.38	-0.27
0	BERTSCORE	-0.32	-0.27	-0.28	-0.22	-0.29	-0.22	-0.34	-0.26	-0.51	-0.43	-0.41	-0.33	-0.37	-0.28
õ	BARTSCORE	-0.19	-0.15	-0.19	-0.14	-0.29	-0.22	-0.33	-0.25	-0.45	-0.35	-0.37	-0.28	-0.36	-0.27
ĩ	SUMMAC	0.23	0.20	0.18	0.14	0.30	0.25	0.25	0.21	0.24	0.19	0.25	0.20	0.26	0.21
SUMMEVAL	UNIEVAL	0.36	0.28	0.52	0.42	0.33	0.25	0.17	0.14	-	-	-	-	-	_
MM	G-EVAL-3.5	0.63	0.55	0.59	0.49	0.68	0.56	0.70	0.58	0.79	0.67	0.73	0.61	0.75	0.63
SU	OP-I-GPT-3.5	<u>0.60</u>	0.51	0.61	0.51	0.69	0.56	0.71	0.59	<u>0.80</u>	<u>0.68</u>	0.73	0.61	0.74	0.61
	G-EVAL-MISTRAL	0.50	0.43	0.54	0.45	0.52	0.42	0.54	0.44	0.61	0.49	0.55	0.46	0.62	0.50
	OP-MISTRAL	0.38	0.32	0.58	0.47	0.56	0.45	0.57	0.46	0.80	0.67	0.60	0.49	0.75	0.62
	OP-I-MISTRAL	0.54	0.45	0.58	0.47	0.59	0.47	0.63^{*}	0.51^{*}	0.82^{*}	0.70^{*}	0.73^{*}	0.61^{*}	0.71^{*}	0.58^{*}

Table 2: Spearman (ρ) and Kendall Tau (τ) correlations at summary-level on 7 dimensions for the SUMMEVAL-OP dataset (Round-I). For closed-source, OP-I-PROMPT performs comparably to G-EVAL, whereas for open-source it outperforms alternatives. * represents significant performance (p-value < 0.05) to G-EVAL-MISTRAL computed using Mann-Whitney U Test. HUMANS- averaged correlation of each annotator with the overall averaged ratings.

G-EVAL Response

<score>5</score> Explanation: The summary covers all the major aspects discussed in the reviews, including the comfort and break-in period of the boots. It also mentions that the boots take a little while to break in, which is a common theme among the reviews. Therefore, the summary receives a high rating for its aspect coverage.

OP-I-PROMPT Response

The metric for evaluation is Aspect Coverage. The summary should cover all the aspects that are majorly being discussed in the reviews. The reviews mention the following aspects: comfort and break-in period. The summary states "I love Frye boots. They are the most comfortable boots I have ever worn." This covers the comfort aspect. The summary also states "They do take a little while to break in, but they are worth the wait." This covers the break-in period aspect. However, the summary does not mention anything about the durability, fit and appearance aspects. Since these aspects were majorly being discussed in the reviews, the summary does not follow the metric completely. Score-<score>74/score> The summary only follows the metric to a limited extent while generating the summary from the reviews.

Table 3: Comparative Analysis. Sample responses generated by our OP-I-PROMPT compared to G-EVAL for evaluating a sample summary for the dimension aspect coverage. On average, the scores assigned for this summary by annotators, G-EVAL, and OP-I-PROMPT are 2.33, 4.09, and 2.72 respectively.

created by MistralAI. We use the instruct version: mistralai/Mistral-7B-Instruct-v0.2 (4) Vicuna-7B and Vicuna-13B model. (Chiang et al., 2023) are open-source 7B and 13B parameter chat models trained by fine-tuning LLaMA2 125Kuser-shared on conversations ShareGPT collected from (ShareGPT). We use the: lmsys/vicuna-7b-v1.5 model and lmsys/vicuna-13b-v1.5 model.

Method	$\mathbf{FL}\uparrow$	$\mathbf{CO}\uparrow$	$RE\uparrow$	$\mathbf{F}\!\mathbf{A}\uparrow$	$AC\uparrow$	$SC\uparrow$	$SP\uparrow$				
Human Summaries	4.39	4.41	3.78	3.98	3.54	3.71	3.66				
Pre-LLMs											
PlanSum	1.86	1.94	1.60	1.38	1.52	1.59	1.56				
MultimodalSum	4.62	4.09	2.63	2.27	2.18	2.76	2.43				
LS-Sum-G	4.76	4.40	2.87	2.74	2.32	3.03	2.69				
LLMs											
ChatGPT-3.5	4.89	4.58	4.25	4.71	4.22	4.16	3.96				
GPT-4	5.00	4.91	3.52	4.96	4.93	4.83	4.57				
LLaMA2-7B	4.79	4.34	3.77	4.49	3.67	3.79	3.46				
LLaMA2-13B	4.87	4.49	4.25	4.62	4.02	4.00	3.94				
Mistral-7B	4.86	4.60	4.33	4.66	4.56	4.35	4.25				
Vicuna-7B	4.83	4.23	3.92	4.35	3.96	3.92	3.67				
Vicuna-13B	4.87	4.41	4.09	4.43	4.03	4.00	3.77				
Solar-10.7B	4.89	4.73	4.20	4.72	4.50	4.56	4.35				
Zephyr-7B	<u>4.89</u>	4.36	4.08	4.54	4.18	3.95	3.83				

Table 4: Model-wise averaged annotator ratings of opin-ion summaries along 7 dimensions (Round-II). Bestscores are in **bold**, second-best are <u>underlined</u>.

(5) Solar-10.7B (Kim et al., 2023) is an LLM with 10.7B parameters, showing reperformance markable for models with parameters under 30B. We use the version: upstage/SOLAR-10.7B-Instruct-v1.0 model. (6) Zephyr-7B (Tunstall et al., 2023) is an open-sourced fine-tuned version of mistralai/Mistral-7B-v0.1 that was trained on a mix of publicly available, synthetic datasets using Direct Preference Optimization (DPO) (Rafailov et al., 2023). We use the beta version: HuggingFaceH4/zephyr-7b-beta model.

5.2 Baselines

Following baseline metrics are used: ROUGE-{1,2,L} score (Lin, 2004), BERTSCORE (Zhang et al., 2019), BARTSCORE (Yuan et al., 2021),

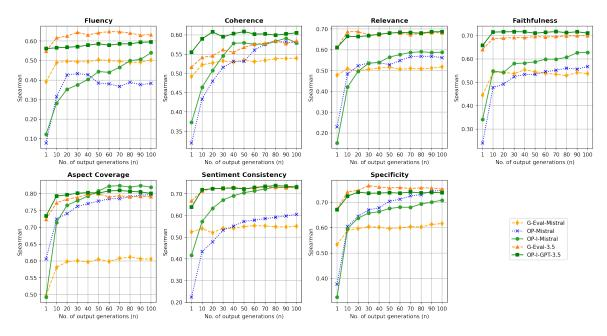


Figure 4: *Spearman* correlation scores at different number of output generations (n) for the 7 dimensions. G-EVAL-3.5 and OP-I-GPT-3.5 use the G-EVAL and OP-I-PROMPT respectively, with closed-source ChatGPT-3.5 as their LLM. G-EVAL-MISTRAL, OP-I-MISTRAL, and OP-MISTRAL use the G-EVAL, OP-I-PROMPT, and OP-PROMPTs respectively, with open-source Mistral-7B as their LLM. Generally, OP-I-PROMPT shows better relative performance on both closed-source and open-source models.

SUMMAC (Laban et al., 2022), UNIEVAL (Zhong et al., 2022). We include G-EVAL (Liu et al., 2023) as our prompt-based baseline. G-EVAL-3.5 and G-EVAL-MISTRAL use ChatGPT-3.5 and Mistral-7B as their LLMs.

5.3 Implementation Details

For evaluation, we used Mistral-7B (mistralai/Mistral-7B-Instruct-v0.2) as our evaluator model. We chose Mistral-7B for these reasons: (a)it ranked best amongst the open-source models on the lmsys/chatbot-arena-leaderboard, (b)we found its instruction following-ness to be better than alternatives, and (c) its 7B size ensures easy replication. We set the hyperparameters to n=100, temperature=0.7 to sample multiple generations. Example prompts are in Appendix C.

6 Results and Analysis

G-EVAL vs. OP-I-PROMPT vs. OP-PROMPTS. Table 2 and Table 6 report the summary-level correlation scores on the SUMMEVAL-OP and OPIN-SUMMEVAL dataset. In the case of closed-source models, we observe that our OP-I-GPT-3.5 outperforms or performs comparably to G-EVAL-3.5 across all dimensions on both datasets. Specifically, our OP-I-GPT-3.5 outperforms G-EVAL-3.5 on all 4 dimensions for the OPINSUMMEVAL dataset, whereas for the SUMMEVAL-OP dataset, outperforms on coherence, faithfulness, and aspect coverage, performs comparably on relevance and sentiment consistency, underperforms slightly on fluency and specificity.

For open-source models, overall, we observe that OP-I-MISTRAL performs the best, followed by OP-MISTRAL and then G-EVAL-MISTRAL. Figure 4 shows the performance of different prompt approaches over n=100 generations for 7 dimensions. As we increase the number of generations we generally observe an improvement in the correlation. OP-I-MISTRAL shows an improvement against G-EVAL-MISTRAL across all 7 dimensions and by a large margin specifically for aspect coverage, sentiment consistency, and specificity.

Comparative Analysis. Table 3 shows the model responses for G-EVAL and OP-I-PROMPT using the Mistral-7B model. We observe the following: (*a*) in general G-EVAL erroneously assigns a higher score on average compared to the OP-I-PROMPT, and (*b*) OP-I-PROMPT ensures that the responses adhere to a specific structure: initially outlining what is addressed and what is absent, followed by

		AVG-S	$\mathbf{MW}\downarrow$	$\mathbf{T}\mathbf{T}\downarrow$
FL	G-Eval-Mistral * Op-I-Mistral	0.48 0.38	$2.9 imes 10^{-4}$	$2.6 imes \mathbf{10^{-4}}$
со	G-Eval-Mistral * Op-I-Mistral	0.52 0.47	$2.1 imes 10^{-4}$	$3.2 imes \mathbf{10^{-8}}$
RE	G-Eval-Mistral Op-I-Mistral	0.51 0.49	$6.7 imes10^{-2}$	$4.6 imes 10^{-2}$
FA	G-Eval-Mistral Op-I-Mistral	0.53 0.54	1.9×10^{-1}	4.7×10^{-1}
AC	G-Eval-Mistral Op-I-Mistral *	0.58 0.74	$2.1 imes 10^{-4}$	1.9×10^{-14}
SC	G-Eval-Mistral Op-I-Mistral*	0.54 0.63	$2.1 imes 10^{-4}$	$1.4 imes 10^{-7}$
SP	G-Eval-Mistral Op-I-Mistral *	0.59 0.63	$7.4 imes10^{-4}$	$3.0 imes 10^{-4}$

Table 5: Significance Test. P-values computed using Mann-Whitney U Test (MW) and T-Test (TT) between the average Spearman correlation scores (AVG-S) taken over 10 independent generations from G-EVAL-MISTRAL and OP-I-MISTRAL. Bold for AVG-S indicates better performance, and for MW and TT indicates p-value < 0.05. * represents significant performance.

an analysis to determine the appropriate score. In contrast, the G-EVAL responses, while mentioning various aspects covered, overlook what is missing, resulting in erroneous higher score assignments.

Significance Testing. We perform significance testing using the Mann-Whitney U Test (McKnight and Najab, 2010) for comparison between OP-I-MISTRAL and G-EVAL-MISTRAL. Table 2 report results for Spearman and Kendall Tau scores computed by using the scoring function with n=100. OP-I-MISTRAL significantly (p-value < 0.05) outperforms G-EVAL-MISTRAL on faithfulness, aspect coverage, sentiment consistency, and specificity. Additionally, we group the 100 generations into 10 independent groups and compute Spearman correlations for each group. Table 5 reports the Mann-Whitney U Test and T-Test pvalues and arrives at a similar observation of OP-I-MISTRAL significantly outperforming on aforementioned dimensions (except faithfulness).

Models for Opinion Summarization. Table 4 reports averaged annotator ratings for the 7 dimensions for each model (Refer to Figure 5 for a graphical view). Overall, GPT-4 ranks the best, followed by Solar-10.7B and Mistral-7B ranking second-best, followed by ChatGPT-3.5. As expected, Pre-LLM models are rated the worst. These are self-supervised models and do not enjoy the liberty of being trained on trillions of tokens. All the LLMs outperform human summaries. However, because these summaries were written in the first person and as a review itself to cater to the needs when the test set was created, it is inconclusive if the LLMs outperform humans in general. We observe that GPT-4 model scores poorly in relevance dimension. This we figured was due to the tendency of GPT-4 model to try to cover every detail in the summary. Finally, Solar-10.7B and Mistral-7B with just 10.7B and 7B parameters respectively, outperformed ChatGPT-3.5 and comes close in performance to GPT-4.

Metric Evaluation. Reference-based metrics (ROUGE 1,2,L, BERTSCORE) as expected show weak correlation with human judgments. Reference-free metrics such as BARTSCORE does very poorly, however, SUMMAC performs moderately well. UNIEVAL does well in coherence but still trails behind prompt-based approaches. *To summarize, reference-based metrics are inadequate for assessing model performances in the LLMs era.*

How sensitive is OP-I-PROMPT? We test OP-I-PROMPT for 3 definition variations of the aspect coverage dimension. We paraphrase the original definition (Section 4.2) to create 2 additional versions, ensuring the meaning is preserved (**Appendix D**). We let the OP-I-MISTRAL generate n=100 responses to estimate the score using the scoring function (Section 3.3). The Spearman correlations for the 3 variations are 0.82 (Table 2), 0.82, and 0.81, indicating that OP-I-PROMPT *is indifferent to the variations of dimensions' definition*.

7 Conclusion & Future Work

In this work, we present the SUMMEVAL-OP dataset, OP-I-PROMPT and OP-PROMPTS for opinion summary evaluation on 7 dimensions. Experimentally, we observe OP-I-PROMPT outperforms alternatives on open-source models and performs comparably better on closed-source models showing good correlations with human judgements. Some key takeaways are: (*a*) Prompts that do well for powerful closed-source LLMs may not work well for open-source LLMs; (*b*) Opinion summaries by LLMs are preferred by humans compared to reference and previous model summaries; (*c*) Reference-based summaries and metrics are inadequate in assessing LLM-based outputs.

In the future, we plan to investigate LLMs as evaluators for performing large-scale (all reviews) and multi-source opinion summary evaluations.

Limitations

- We do not use GPT-4 for evaluation purpose due to cost constraints. The primary aim of our work was to design prompts and test their applicability to both open-source and closedsource. We use ChatGPT-3.5 as the closedsource model to perform our experiments.
- Our OP-I-PROMPT was specifically designed to evaluate any dimension of the opinion summaries where OP-PROMPTS are dimensiondependent. However, their applicability to other tasks needs further investigation and appropriate changes to the prompt.
- 3. Due to the nature of the available test sets and for benchmarking the already available models, SUMMEVAL-OP considers only 8 input reviews following the literature. This we believe is a major limitation in the opinion summarization field. Datasets with a larger number of reviews need to be considered for the creation of future benchmark datasets.
- 4. The assessment quality of all the prompt approaches needs to be investigated for a larger amount of reviews as well.

Acknowledgements

We express our gratitude to the anonymous reviewers for their valuable feedback. We also extend our thanks to the annotators for their diligent and honest efforts.

Ethical Considerations

The SUMMEVAL-OP dataset was created using the already available Amazon test set. We hired 3 raters who have written papers on opinion summarization (1) or are working in the opinion summarization domain (2). These were male Masters' students aged 21-30. All the raters received stipends suitable for the tasks.

The OP-I-PROMPT and OP-PROMPTS are designed to offer automatic evaluation of opinion summaries for multiple dimensions. Its primary aim is to assist researchers, developers, and other stakeholders in accurately assessing summaries generated by NLG systems. However, there are potential risks associated with these prompts if they fail to accurately evaluate the quality of opinion summaries or exhibit a bias towards LLM-created content. We urge the research community to use these prompts with caution and check their reliability for their use cases.

References

- Reinald Kim Amplayo, Stefanos Angelidis, and Mirella Lapata. 2021. Unsupervised opinion summarization with content planning. *Proceedings of the AAAI Conference on Artificial Intelligence*, 35(14):12489– 12497.
- Reinald Kim Amplayo and Mirella Lapata. 2020. Unsupervised opinion summarization with noising and denoising. In *Proceedings of the 58th Annual Meeting of the Association for Computational Linguistics*, pages 1934–1945, Online. Association for Computational Linguistics.
- Manik Bhandari, Pranav Narayan Gour, Atabak Ashfaq, Pengfei Liu, and Graham Neubig. 2020. Reevaluating evaluation in text summarization. In *Proceedings of the 2020 Conference on Empirical Methods in Natural Language Processing (EMNLP)*, pages 9347–9359, Online. Association for Computational Linguistics.
- Arthur Bražinskas, Mirella Lapata, and Ivan Titov. 2020. Unsupervised opinion summarization as copycatreview generation. In *Proceedings of the 58th Annual Meeting of the Association for Computational Linguistics*, pages 5151–5169, Online. Association for Computational Linguistics.
- Yi Chen, Rui Wang, Haiyun Jiang, Shuming Shi, and Ruifeng Xu. 2023. Exploring the use of large language models for reference-free text quality evaluation: An empirical study.
- Cheng-Han Chiang and Hung-yi Lee. 2023a. Can large language models be an alternative to human evaluations? In Proceedings of the 61st Annual Meeting of the Association for Computational Linguistics (Volume 1: Long Papers), pages 15607–15631, Toronto, Canada. Association for Computational Linguistics.
- Cheng-Han Chiang and Hung-yi Lee. 2023b. A closer look into using large language models for automatic evaluation. In *Findings of the Association for Computational Linguistics: EMNLP 2023*, pages 8928– 8942, Singapore. Association for Computational Linguistics.
- Wei-Lin Chiang, Zhuohan Li, Zi Lin, Ying Sheng, Zhanghao Wu, Hao Zhang, Lianmin Zheng, Siyuan Zhuang, Yonghao Zhuang, Joseph E. Gonzalez, Ion Stoica, and Eric P. Xing. 2023. Vicuna: An opensource chatbot impressing gpt-4 with 90%* chatgpt quality.

- Eric Chu and Peter Liu. 2019. MeanSum: A neural model for unsupervised multi-document abstractive summarization. In *Proceedings of the 36th International Conference on Machine Learning*, volume 97 of *Proceedings of Machine Learning Research*, pages 1223–1232. PMLR.
- Hady Elsahar, Maximin Coavoux, Jos Rozen, and Matthias Gallé. 2021. Self-supervised and controlled multi-document opinion summarization. In Proceedings of the 16th Conference of the European Chapter of the Association for Computational Linguistics: Main Volume, pages 1646–1662, Online. Association for Computational Linguistics.
- Alexander R. Fabbri, Wojciech Kryściński, Bryan Mc-Cann, Caiming Xiong, Richard Socher, and Dragomir Radev. 2021. Summeval: Re-evaluating summarization evaluation.
- Jinlan Fu, See-Kiong Ng, Zhengbao Jiang, and Pengfei Liu. 2023. Gptscore: Evaluate as you desire.
- Dan Gillick and Yang Liu. 2010. Non-expert evaluation of summarization systems is risky. In *Proceedings of the NAACL HLT 2010 Workshop on Creating Speech and Language Data with Amazon's Mechanical Turk*, pages 148–151, Los Angeles. Association for Computational Linguistics.
- Ruining He and Julian McAuley. 2016. Ups and downs: Modeling the visual evolution of fashion trends with one-class collaborative filtering. *Proceedings of the* 25th International Conference on World Wide Web.
- Jinbae Im, Moonki Kim, Hoyeop Lee, Hyunsouk Cho, and Sehee Chung. 2021. Self-supervised multimodal opinion summarization. In Proceedings of the 59th Annual Meeting of the Association for Computational Linguistics and the 11th International Joint Conference on Natural Language Processing (Volume 1: Long Papers), pages 388–403, Online. Association for Computational Linguistics.
- Albert Q. Jiang, Alexandre Sablayrolles, Arthur Mensch, Chris Bamford, Devendra Singh Chaplot, Diego de las Casas, Florian Bressand, Gianna Lengyel, Guillaume Lample, Lucile Saulnier, Lélio Renard Lavaud, Marie-Anne Lachaux, Pierre Stock, Teven Le Scao, Thibaut Lavril, Thomas Wang, Timothée Lacroix, and William El Sayed. 2023. Mistral 7b.
- Dahyun Kim, Chanjun Park, Sanghoon Kim, Wonsung Lee, Wonho Song, Yunsu Kim, Hyeonwoo Kim, Yungi Kim, Hyeonju Lee, Jihoo Kim, Changbae Ahn, Seonghoon Yang, Sukyung Lee, Hyunbyung Park, Gyoungjin Gim, Mikyoung Cha, Hwalsuk Lee, and Sunghun Kim. 2023. Solar 10.7b: Scaling large language models with simple yet effective depth upscaling.
- Tom Kocmi and Christian Federmann. 2023. Large language models are state-of-the-art evaluators of translation quality. In *Proceedings of the 24th Annual Conference of the European Association for Machine Translation*, pages 193–203, Tampere, Finland. European Association for Machine Translation.

- Klaus Krippendorff. 2011. Computing krippendorff's alpha-reliability.
- Philippe Laban, Tobias Schnabel, Paul N. Bennett, and Marti A. Hearst. 2022. SummaC: Re-visiting NLIbased models for inconsistency detection in summarization. *Transactions of the Association for Computational Linguistics*, 10:163–177.
- Chin-Yew Lin. 2004. ROUGE: A package for automatic evaluation of summaries. In *Text Summarization Branches Out*, pages 74–81, Barcelona, Spain. Association for Computational Linguistics.
- Yang Liu, Dan Iter, Yichong Xu, Shuohang Wang, Ruochen Xu, and Chenguang Zhu. 2023. G-eval: NLG evaluation using gpt-4 with better human alignment. In Proceedings of the 2023 Conference on Empirical Methods in Natural Language Processing, pages 2511–2522, Singapore. Association for Computational Linguistics.
- Patrick E McKnight and Julius Najab. 2010. Mannwhitney u test. *The Corsini encyclopedia of psychology*, pages 1–1.
- OpenAI. 2023. ChatGPT (August 3 Version). https://chat.openai.com.
- Rafael Rafailov, Archit Sharma, Eric Mitchell, Stefano Ermon, Christopher D. Manning, and Chelsea Finn. 2023. Direct preference optimization: Your language model is secretly a reward model.
- ShareGPT. Sharegpt. https://sharegpt.com/. Accessed on February 15, 2024.
- Yuchen Shen and Xiaojun Wan. 2023. Opinsummeval: Revisiting automated evaluation for opinion summarization. *arXiv preprint arXiv:2310.18122*.
- Tejpalsingh Siledar, Suman Banerjee, Amey Patil, Sudhanshu Singh, Muthusamy Chelliah, Nikesh Garera, and Pushpak Bhattacharyya. 2023a. Synthesize, if you do not have: Effective synthetic dataset creation strategies for self-supervised opinion summarization in E-commerce. In *Findings of the Association for Computational Linguistics: EMNLP 2023*, pages 13480–13491, Singapore. Association for Computational Linguistics.
- Tejpalsingh Siledar, Jigar Makwana, and Pushpak Bhattacharyya. 2023b. Aspect-sentiment-based opinion summarization using multiple information sources. In Proceedings of the 6th Joint International Conference on Data Science & Management of Data (10th ACM IKDD CODS and 28th COMAD), CODS-COMAD '23, page 55–61, New York, NY, USA. Association for Computing Machinery.
- Tejpalsingh Siledar, Rupasai Rangaraju, Sankara Sri Raghava Ravindra Muddu, Suman Banerjee, Amey Patil, Sudhanshu Shekhar Singh, Muthusamy Chelliah, Nikesh Garera, Swaprava Nath, and Pushpak Bhattacharyya. 2024. Product description and qa assisted self-supervised opinion summarization.

- Hugo Touvron, Louis Martin, Kevin Stone, Peter Albert, Amjad Almahairi, Yasmine Babaei, Nikolay Bashlykov, Soumya Batra, Prajjwal Bhargava, Shruti Bhosale, Dan Bikel, Lukas Blecher, Cristian Canton Ferrer, Moya Chen, Guillem Cucurull, David Esiobu, Jude Fernandes, Jeremy Fu, Wenyin Fu, Brian Fuller, Cynthia Gao, Vedanuj Goswami, Naman Goyal, Anthony Hartshorn, Saghar Hosseini, Rui Hou, Hakan Inan, Marcin Kardas, Viktor Kerkez, Madian Khabsa, Isabel Kloumann, Artem Korenev, Punit Singh Koura, Marie-Anne Lachaux, Thibaut Lavril, Jenya Lee, Diana Liskovich, Yinghai Lu, Yuning Mao, Xavier Martinet, Todor Mihaylov, Pushkar Mishra, Igor Molybog, Yixin Nie, Andrew Poulton, Jeremy Reizenstein, Rashi Rungta, Kalyan Saladi, Alan Schelten, Ruan Silva, Eric Michael Smith, Ranjan Subramanian, Xiaoqing Ellen Tan, Binh Tang, Ross Taylor, Adina Williams, Jian Xiang Kuan, Puxin Xu, Zheng Yan, Iliyan Zarov, Yuchen Zhang, Angela Fan, Melanie Kambadur, Sharan Narang, Aurelien Rodriguez, Robert Stojnic, Sergey Edunov, and Thomas Scialom. 2023. Llama 2: Open foundation and finetuned chat models.
- Lewis Tunstall, Edward Beeching, Nathan Lambert, Nazneen Rajani, Kashif Rasul, Younes Belkada, Shengyi Huang, Leandro von Werra, Clémentine Fourrier, Nathan Habib, Nathan Sarrazin, Omar Sanseviero, Alexander M. Rush, and Thomas Wolf. 2023. Zephyr: Direct distillation of lm alignment.
- Jiaan Wang, Yunlong Liang, Fandong Meng, Zengkui Sun, Haoxiang Shi, Zhixu Li, Jinan Xu, Jianfeng Qu, and Jie Zhou. 2023. Is ChatGPT a good NLG evaluator? a preliminary study. In *Proceedings of the 4th New Frontiers in Summarization Workshop*, pages 1–11, Singapore. Association for Computational Linguistics.
- Lu Wang and Wang Ling. 2016. Neural network-based abstract generation for opinions and arguments. In Proceedings of the 2016 Conference of the North American Chapter of the Association for Computational Linguistics: Human Language Technologies, pages 47–57, San Diego, California. Association for Computational Linguistics.
- Jason Wei, Xuezhi Wang, Dale Schuurmans, Maarten Bosma, Ed Huai hsin Chi, F. Xia, Quoc Le, and Denny Zhou. 2022. Chain of thought prompting elicits reasoning in large language models. *ArXiv*, abs/2201.11903.
- Jason Wei, Xuezhi Wang, Dale Schuurmans, Maarten Bosma, Brian Ichter, Fei Xia, Ed Chi, Quoc Le, and Denny Zhou. 2023. Chain-of-thought prompting elicits reasoning in large language models.
- Thomas Wolf, Lysandre Debut, Victor Sanh, Julien Chaumond, Clement Delangue, Anthony Moi, Pierric Cistac, Tim Rault, Rémi Louf, Morgan Funtowicz, Joe Davison, Sam Shleifer, Patrick von Platen, Clara Ma, Yacine Jernite, Julien Plu, Canwen Xu, Teven Le Scao, Sylvain Gugger, Mariama Drame,

Quentin Lhoest, and Alexander M. Rush. 2020. Huggingface's transformers: State-of-the-art natural language processing.

- Weizhe Yuan, Graham Neubig, and Pengfei Liu. 2021. Bartscore: Evaluating generated text as text generation. In *Advances in Neural Information Processing Systems*, volume 34, pages 27263–27277. Curran Associates, Inc.
- Tianyi Zhang, Varsha Kishore, Felix Wu, Kilian Q. Weinberger, and Yoav Artzi. 2019. Bertscore: Evaluating text generation with bert. *ArXiv*, abs/1904.09675.
- Lianmin Zheng, Wei-Lin Chiang, Ying Sheng, Siyuan Zhuang, Zhanghao Wu, Yonghao Zhuang, Zi Lin, Zhuohan Li, Dacheng Li, Eric P. Xing, Hao Zhang, Joseph E. Gonzalez, and Ion Stoica. 2023. Judging Ilm-as-a-judge with mt-bench and chatbot arena.
- Ming Zhong, Yang Liu, Da Yin, Yuning Mao, Yizhu Jiao, Pengfei Liu, Chenguang Zhu, Heng Ji, and Jiawei Han. 2022. Towards a unified multidimensional evaluator for text generation. In *Proceedings of the 2022 Conference on Empirical Methods in Natural Language Processing*, pages 2023–2038, Abu Dhabi, United Arab Emirates. Association for Computational Linguistics.

A Available Benchmark Dataset

OPINSUMMEVAL: (Shen and Wan, 2023) used the Yelp test set (Chu and Liu, 2019) to annotate for 4 dimensions: readability, self-coherence, aspect relevance, and sentiment consistency. The dataset contains a total of 100 products with 8 reviews and 14 different model summaries per product. Each summary was rated by 2 annotators on 4 dimensions. For consistency, we hereby refer to the abovementioned dimensions as fluency, coherence, aspect coverage, and sentiment consistency respectively, in line with our definitions.

B Rater Agreement

Table 7 reports pairwise root mean squared error scores for the 3 raters. For Round-I, we observe a difference of more than 1 on average. For Round-II, as expected the average difference between any two ratings come down to below 1. Table 8 reports the pairwise correlations between raters as well as the correlation between each rater and average ratings for both Round-I and Round-II.

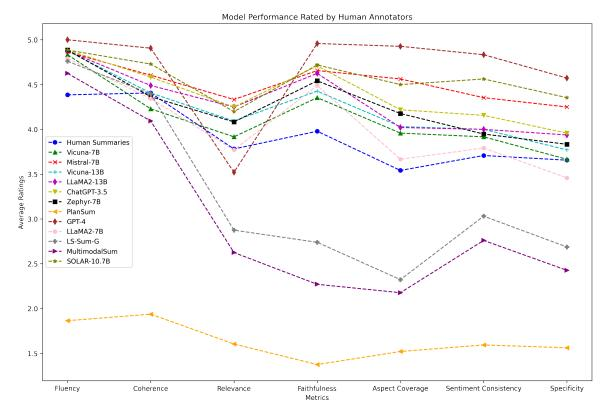


Figure 5: Performance of different models as rated by human annotators (Round-II). We observe that GPT-4 performs the best followed by Solar-10.7B and Mistral-7B. Self-supervised models perform worse. In general, all the LLMs perform better than human annotated summaries.

		FI	L↑	C	D ↑	A	C↑	$\mathbf{SC}\uparrow$	
		ρ	τ	ρ	τ	ρ	τ	ρ	τ
	Rouge-1 [†]	0.08	0.06	0.11	0.09	0.14	0.11	0.00	0.00
	Rouge- 2^{\dagger}	0.13	0.10	0.13	0.11	0.15	0.11	0.04	0.04
	Rouge- L^{\dagger}	0.13	0.10	0.18	0.15	0.18	0.14	0.07	0.05
VAI	BERTSCORE [†]	0.38	0.30	0.20	0.17	0.20	0.16	0.08	0.06
ME	BARTSCORE [†]	0.42	0.33	0.35	0.29	0.28	0.22	0.41	0.34
IMU	$SUMMAC^{\dagger}$	0.06	0.05	0.02	0.01	0.07	0.06	0.20	0.17
OPINSUMMEVAL	ChatGPT-3.5 [†]	0.47	0.42	0.28	0.25	<u>0.34</u>	0.30	0.37	0.33
ē	G-EVAL-3.5 [†]	0.41	0.36	0.29	0.26	0.27	0.23	0.38	0.34
Ū	OP-I-GPT-3.5	0.51	0.46	0.36	0.32	0.33	0.29	0.43	0.39
	G-EVAL-MISTRAL	0.46	0.41	0.41	0.38	<u>0.36</u>	0.32	0.49	0.45
	OP-MISTRAL	0.35	0.33	0.45	0.41	0.34	0.30	0.45	0.41
	OP-I-MISTRAL	0.46	0.41	0.37	0.35	0.38	0.34	0.49	0.45

Table 6: Spearman (ρ) and Kendall Tau (τ) correlations at summary-level on 7 dimensions for the OPINSUM-MEVAL dataset. For closed-source, OP-I-PROMPT performs comparably to G-EVAL, whereas for open-source it outperforms alternatives. \dagger represents results as reported in Shen and Wan (2023)

C Prompts

For brevity, we provide different prompts for only a single dimension- Aspect Coverage. We will release prompts for all the dimensions across different approaches publicly.

	$\mathbf{FL}\downarrow$	$\mathbf{CO}\downarrow$	$\mathbf{RE}\downarrow$	$\mathbf{F}\!\mathbf{A}\downarrow$	$AC\downarrow$	$SC\downarrow$	$SP\downarrow$					
Round-I												
A1-A2	0.95	1.06	1.09	0.91	1.08	0.95						
A2-A3	0.44	0.86	1.09	1.05	0.84	1.19	1.42					
A1-A3	1.00	1.23	1.16	1.24	1.15	1.47	1.55					
AVG-I	0.80	1.05	1.09	1.13	0.97	1.25	1.31					
			Round	-11								
A1-A2	0.55	0.66	0.65	0.60	0.64	0.64	0.60					
A2-A3	0.31	0.62	0.67	0.67	0.68	0.71	0.79					
A1-A3	0.53	0.73	0.67	0.68	0.76	0.76	0.73					
AVG-II	0.47	0.67	0.66	0.65	0.69	0.70	0.71					

Table 7: Round-I and Round-II Ratings: Pairwise*Root Mean Squared Error* scores for 3 raters A1, A2,and A3.

C.1 **OP-I-PROMPT** for Aspect Coverage

Task Description:

You will be given a set of reviews using which a summary has been generated. Your task is to evaluate the summary based on the given metric. Evaluate to which extent does the summary follows the given metric considering the reviews as the input. Use the following evaluation

		FI		CC	D ↑	RI	RE ↑		\ ↑	A	AC ↑		C ↑	SP ↑	
		ρ	au	ρ	au	ρ	au	ρ	au	ρ	au	ρ	au	ρ	au
	Pairwise correlation among raters														
	A1-A2	0.58	0.56	0.54	0.50	0.65	0.60	0.73	0.68	0.78	0.72	0.60	0.53	0.65	0.59
	A2-A3	0.79	0.78	0.40	0.38	0.52	0.47	0.63	0.58	0.77	0.71	0.56	0.51	0.58	0.53
	A1-A3	0.55	0.53	0.34	0.31	0.40	0.36	0.60	0.54	0.74	0.68	0.57	0.51	0.57	0.51
I-p	AVG-I	0.64	0.62	0.43	0.40	0.52	0.48	0.65	0.60	0.76	0.70	0.58	0.52	0.60	0.54
Round-I	Pairwise correlation between raters and the overall average ratings														
ł	A-A1	0.95	0.93	0.86	0.82	0.81	0.74	0.86	0.80	0.91	0.85	0.85	0.77	0.87	0.80
	A-A2	0.70	0.67	0.72	0.67	0.82	0.75	0.81	0.75	0.91	0.85	0.85	0.78	0.87	0.80
	A-A3	0.57	0.54	0.56	0.51	0.74	0.67	0.81	0.76	0.88	0.81	0.76	0.69	0.76	0.69
	AVG-II	0.74	0.71	0.71	0.67	0.79	0.72	0.83	0.77	0.90	0.84	0.82	0.75	0.83	0.76
					Pai	irwise c	orrelat	ion am	ong rate	ers					
	A1-A2	0.63	0.61	0.64	0.61	0.80	0.75	0.83	0.79	0.85	0.80	0.77	0.72	0.81	0.76
	A2-A3	0.85	0.84	0.59	0.56	0.78	0.73	0.77	0.73	0.83	0.78	0.77	0.73	0.81	0.77
	A1-A3	0.66	0.65	0.59	0.56	0.77	0.72	0.78	0.73	0.84	0.79	0.79	0.74	0.82	0.78
II-P	AVG-I	0.71	0.70	0.61	0.58	0.78	0.73	0.79	0.75	0.84	0.79	0.78	0.73	0.81	0.77
Round-II			Pairw	vise cor	relation	n betwe	en rate	rs and i	the over	rall ave	rage ra	tings			
R	A-A1	0.94	0.92	0.87	0.83	0.91	0.85	0.89	0.84	0.94	0.88	0.92	0.86	0.92	0.87
	A-A2	0.76	0.74	0.80	0.75	0.91	0.86	0.87	0.82	0.93	0.88	0.91	0.85	0.92	0.87
	A-A2	0.69	0.67	0.76	0.71	0.91	0.85	0.92	0.88	0.93	0.86	0.91	0.85	0.92	0.87
	AVG-II	0.80	0.77	0.81	0.76	0.91	0.86	0.89	0.85	0.93	0.87	0.91	0.85	0.92	0.87

Table 8: Rater Correlations: Pairwise *Spearman* (ρ) and *Kendall Tau* (τ) correlations at summary-level for 3 raters A1, A2, and A3 along with the average of their ratings A.

criteria to judge the extent to which the metric is followed. Make sure you understand the task and the following evaluation metric very clearly.

Evaluation Criteria:

The task is to judge the extent to which the metric is followed by the summary. Following are the scores and the evaluation criteria according to which scores must be assigned.

<score>1</score> - The metric is not followed at all while generating the summary from the reviews.

<score>2</score> - The metric is followed
only to a limited extent while generating
the summary from the reviews.

<score>3</score> - The metric is followed
to a good extent while generating the
summary from the reviews.

<score>4</score> - The metric is followed
mostly while generating the summary from
the reviews.

<score>5</score> - The metric is followed

completely while generating the summary from the reviews.

Metric:

Aspect Coverage - The summary should cover all the aspects that are majorly being discussed in the reviews. Summaries should be penalized if they miss out on an aspect that was majorly being discussed in the reviews and awarded if it covers all.

Reviews:

{}

Summary:

{}

Evaluation Steps:

Follow the following steps strictly while giving the response:

1.First write down the steps that are needed to evaluate the summary as per the metric. Reiterate what metric you will be using to evaluate the summary. 2.Give a step-by-step explanation if the summary adheres to the metric considering the reviews as the input. Stick to the metric only for evaluation.

3.Next, evaluate the extent to which the metric is followed.

4.Use the previous information to rate the summary using the evaluation criteria and assign a score within the <score></score> tags.

Note: Strictly give the score within <score></score> tags only e.g Score-<score>5</score>.

First give a detailed explanation and then finally give a single score following the format: Score- <score>5</score>

THE EVALUATION AND SCORE MUST BE ASSIGNED STRICTLY ACCORDING TO THE METRIC ONLY AND NOTHING ELSE!

Response:

C.2 **OP-PROMPTS for Aspect Coverage**

Task Description:

You will be given a set of reviews. You will then be given one summary written for the set of reviews. Your task is to rate the summary on one metric. Make sure you understand the following evaluation metric very clearly. Your task is to rate the summary corresponding to the given reviews on the evaluation criteria.

Evaluation Criteria:

Aspect Coverage - The summary should cover all the aspects that are majorly being discussed in the reviews. Summaries should be penalized if they miss out on an aspect that was majorly being discussed in the reviews and awarded if it covers all.

<score>1</score> - Summary does not cover any important aspects present in the reviews.

<score>2</score> - Summary does not cover most of the important aspects present in the reviews. <score>3</score> - Summary covers around half of the important aspects present in the reviews.

<score>4</score> - Summary covers most
of the important aspects present in
reviews.

<score>5</score> - Summary covers all the important aspects discussed in reviews.

Metric:

Aspect Coverage - The summary should cover all the aspects that are majorly being discussed in the reviews. Summaries should be penalized if they miss out on an aspect that was majorly being discussed in the reviews and awarded if it covers all.

Reviews:

{}

Summary:

{}

Evaluation Steps:

Let's go step-by-step. Follow the following steps strictly while giving the response:

1.Identify the important aspects present in the reviews and list them with numbering

2.Identify the important aspects present in the summary and list them with numbering

3.Identify the important aspects covered by the summary that are present in the reviews and list them with numbering

4.Calculate the total number of important aspects covered by the summary that are present in the reviews

5.Calculate the total number of important aspects present in the reviews

6.Finally use the evaluation criteria
to output only a single score within
<score></score> tags.

Note: Strictly give the score within <score></score> tags only e.g Score-<score>5</score>.

First give a detailed explanation of how much is the coverage and then

finally give a single score following
the format: Score- <score>5</score>

Response:

C.3 G-EVAL for Aspect Coverage

Task Description:

You will be given a set of reviews and a corresponding summary. Make sure you understand the following evaluation metric very clearly. Your task is to rate the summary corresponding to the given reviews on the evaluation criteria.

Evaluation Criteria: Aspect Coverage (1-5) - The summary should cover all the aspects that are majorly being discussed in the reviews. Summaries should be penalized if they miss out on an aspect that was majorly being discussed in the reviews and awarded if it covers all.

Reviews:

{}

Summary:

{}

Evaluation Steps:

1.Read through the given set of reviews carefully.

2.Compare the content of the reviews to the provided summary.

3.Evaluate whether the summary covers all the major aspects that are being discussed in the reviews.

4.Rate the summary on a scale of 1-5 based on how well it covers the aspects discussed in the reviews.

5.Provide a brief explanation for your rating, citing specific examples from the reviews and summary.

Note: Strictly give the score within <score></score> tags only e.g Score: <score>5</score>.

Response:

C.4 Summarization Prompt

Generate a summary for the following set of reviews. Generate the summary in a paragraph format. No bulletpoints or explanations needed. Just output the summary text.

Reviews:

{}

Summary:

D Dimension Definitions

For ablation, we try out three different definition variations of aspect coverage.

Definition 1: The summary should cover all the aspects that are majorly being discussed in the reviews. Summaries should be penalized if they miss out on an aspect that was majorly being discussed in the reviews and awarded if it covers all.

Definition 2: This refers to the comprehensiveness of a summary in capturing all significant aspects discussed in reviews. A summary is evaluated based on its ability to include major topics of discussion; it is deemed deficient if it overlooks any crucial aspect and commendable if it encompasses them all.

Definition 3: Aspect coverage pertains to the extent to which a summary encapsulates the key facets discussed in reviews. Summaries are evaluated based on their ability to incorporate major discussion points. They are considered deficient if they omit any critical aspect and commendable if they address them all comprehensively.