Overview of PerpectiveArg2024 The First Shared Task on Perspective Argument Retrieval

Neele Falk^{*1}, Andreas Waldis ^{*2,3}, Iryna Gurevych²

¹Institute for Natural Language Processing, University of Stuttgart, Germany

²Ubiquitous Knowledge Processing Lab (UKP Lab)

Department of Computer Science and Hessian Center for AI (hessian.AI)

Technical University of Darmstadt

³Information Systems Research Lab, Lucerne University of Applied Sciences and Arts www.ukp.tu-darmstadt.de www.hslu.ch

Abstract

Argument retrieval is the task of finding relevant arguments for a given query. While existing approaches rely solely on the semantic alignment of queries and arguments, this first shared task on perspective argument retrieval incorporates perspectives during retrieval, accounting for latent influences in argumentation. We present a novel multilingual dataset covering demographic and socio-cultural (socio) variables, such as age, gender, and political attitude, representing minority and majority groups in society. We distinguish between three scenarios to explore how retrieval systems consider explicitly (in both query and corpus) and implicitly (only in query) formulated perspectives. This paper provides an overview of this shared task and summarizes the results of the six submitted systems. We find substantial challenges in incorporating perspectivism, especially when aiming for personalization based solely on the text of arguments without explicitly providing socio profiles. Moreover, retrieval systems tend to be biased towards the majority group but partially mitigate bias for the female gender. While we bootstrap perspective argument retrieval, further research is essential to optimize retrieval systems to facilitate personalization and reduce polarization.¹

1 Introduction

In argument retrieval, the objective is to extract arguments that match a given query, such as a question or topic. Existing research defines the relevance and ordering of candidate arguments differently. In the simplest case, arguments are extracted based on the semantic relevance of the query. More sophisticated methods consider the quality of the arguments, suitable counterarguments (Wachsmuth et al., 2018), or arguments that answer comparative

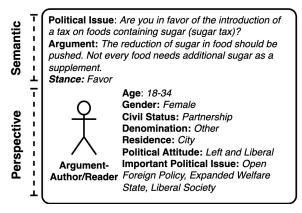


Figure 1: This example entry shows which information we consider for this shared task. First, we incorporate the *semantic* information as the text of queries and arguments. Secondly, we use the demographic and socio-cultural properties (*perspective*) of argument authors or users, including *age*, *gender*, or *political attitude*.

questions (Bondarenko et al., 2022). However, incorporating individual perspectives (Cabitza et al., 2023) is crucially understudied.

Addressing this research gap, we introduce the Shared Task on Perspective Argument Retrieval (§ 2). Incorporating the *perspective* of authors and readers (Figure 1), we aim to foster personalization by retrieving arguments that match individual perspectives beyond their semantic alignment and reduce polarization by enabling individuals to compare and contrast arguments from their own and other perspectives. Therefore, we present a novel multi-lingual dataset (§ 3) providing demographic and socio-cultural (socio) profiles of argument authors or readers for German, French, and Italian. In this context, relevant arguments are semantically aligned with a given query and match the specific socio variables provided in the query. We use three scenarios (Figure 2) to disentangle the effect of *perspectivism*:

• No Perspectivism: The vanilla argument retrieval scenario as a reference.

^{**} Equal contribution.

¹Please find evaluation code and further information on https://github.com/Blubberli/argmin2024-perspective.

- **Explicit Perspectivism**: Verifying whether retrieval systems can achieve personalization regarding *socio* variables when mentioned in the query and argument corpus.
- **Implicit Perspectivism**: Assessing the solely text-based personalization abilities of retrieval systems as *socio* variables are only given in the query and we expect systems to exploit fine-grained socio-linguistic variations between authors with different profiles.

With this shared task, we aim to examine how retrieval systems can exploit the latent influence of demographic and socio-cultural profiles, such as age or political attitude, and how they are biased regarding over- or underrepresented groups (like different age groups). Current approaches in computational argumentation tend to prioritize majority groups and marginalize minority groups (Spliethöver and Wachsmuth, 2020; Holtermann et al., 2022). To fulfill these objectives, we adopt a fine-grained and comprehensive evaluation protocol and assess the performance of submitted argument retrieval systems in two tracks: relevance and diversity (§ 4). The retrieval system should provide top-k arguments that are highly relevant to the query and simultaneously diversify varying demographic and socio-cultural profiles. Therefore, we rely on prior work enforcing diversification across stances in retrieved arguments (Cherumanal et al., 2021). With this shared task and results from the six participating teams, we address the following research questions:

RQ1: Can argument retrieval systems encode socio-cultural variables? Results (§ 6) reveal substantial challenges in encoding perspectives and successfully achieving personalization. Systems struggle to capture fine-grained socio-linguistic features without explicit profile mentions. Moreover, there is a lack of suitable metrics for evaluating relevance, diversity, and fairness.

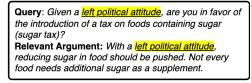
RQ2: Are argument retrieval systems biased regarding specific socio-cultural variables? While retrieval systems primarily follow the corpus bias, in-depth analysis (§ 7) shows that they balance gender bias but increase age group bias.

RQ3: How do argument retrieval systems generalize when switching the perceiving perspective from authors to readers? Perceiving perspective causes substantial performance drops (§ 6),

(1) No Perspectivsm

Query: Are you in favor of the introduction of a tax on foods containing sugar (sugar tax)? **Relevant Argument:** The reduction of sugar in food should be pushed. Not every food needs additional sugar as a supplement.

(2) Explicit Perspectivsm



(3) Implicit Perspectivsm

Query: Given a <u>liberal political attitude</u>, are you in favor of the introduction of a tax on foods containing sugar (sugar tax)? **Relevant Argument:** Eating is an individual decision. It doesn't need a nanny state.

Figure 2: Examples of query and a relevant argument for the three scenarios: (1) no perspectivism without <u>socio variables</u>; (3) explicit perspectivism with <u>socio variable</u> in query and argument; (3) implicit perspectivism with <u>socio variable</u> only in the query.

as readers select arguments according to their political standing (attitude and important issue) but not regarding their demographic ones, like age or denomination, catholic or protestant (§ 3).

Contributions With this shared task, we establish the task of *perspective argument retrieval* and present a novel dataset covering explicitly and implicitly expressed perspectives from argument authors and readers. A comprehensive evaluation of the submitted systems underscores the challenge of this task as the system struggles to incorporate the fine-grained linguistic influence of demographic and socio-cultural variables. Further, while these systems mostly replicate the dataset bias, they partially overcome gender bias. These insights call for further research to incorporate perspectivism successfully and fairly, aiming for systems providing personalization.

2 Perspective Argument Retrieval

Argument retrieval is the task of finding top-k relevant arguments y within a corpus C for a given query q (Bondarenko et al., 2020). We formulate perspective argument retrieval as an expansion of argument retrieval to perspectivism (Cabitza et al., 2023) when finding best-matching arguments. By considering demographic and socio-cultural (*socio*) variables, we account for latent aspects of argumentation beyond semantic features, such as age, occupation, or political attitude. Concretely, this shared task proposes three scenarios (Figure 2) to evaluate how argument retrieval systems can account for perspectivism.

2.1 Scenario 1: No Perspectivsm

First, we test a system's ability to retrieve relevant arguments y solely using semantic features of arguments in the corpus C and the query q without any *socio* variables. This scenario represents the classical retrieval setup as reference performance.

2.2 Scenario 2: Explicit Perspectivsm

Second, we add socio variables to both corpus and query to test whether a retrieval system can consider socio variables when explicitly given, like left *political attitude*. This scenario simulates adopting the retrieval stage to specific perspectives while retaining the argument retrieval performance. For this shared task, we only consider one socio variable at a time to test the effect of considering them in isolation. Consequently, this scenario is computationally heavy as systems must encode the argument corpus for every considered socio variable in the queries. For example, when querying for a specific socio properties, like the age group 18-34, the corpus must be encoded with the corresponding socio property of the arguments, such as the specific age group.

2.3 Scenario 3: Implicit Perspectivsm

This third scenario is similar to the second one (*explicit perspectivism*), but we only add *socio* variables to the query, like *liberal political attitude*. It is better aligned with real use cases as *socio* variables of arguments are often not given and represent true *personalization*. As a result, we aim for a retrieval system with which we can account for latent encoding of *socio* variables within arguments. Furthermore, this scenario is computationally more efficient than the *explicit* one because arguments do not need to be encoded more than once.

3 Data

In the following, we outline the data used for this shared task, involving the data source (\S 3.1), the used demographic and socio-cultural variables (\S 3.2), the composition of the argument corpus and the queries (\S 3.3).

3.1 Source

We conduct this shared task with data provided by the voting recommendation platform SmartVote² from the Swiss national elections of 2019 and 2023.³ This platform provides voting suggestions based on a questionnaire that politicians and voters fill out.⁴ In it, politicians can argue why they are in favor or against specific political issues. Concretely, we use these arguments formulated by politicians, the political issue addressed by one of these arguments, the stance of an argument regarding the political issue, and the socio variables of the politicians (authors) who formulated these arguments. We pre-process the data following (Vamvas and Sennrich, 2020) and remove arguments with less than 50 characters, including URLs, or are not formulated in German, Italian, or French. After this filtering, we compose around 41k arguments written by 3.8k unique politicians regarding 266 distinct political issues in German, Italian, and French and an average of 15.7 arguments per person. We use these arguments to form the retrieval corpus C and use the political issues as queries q, either with (explicit & implicit perspectivism) or without (no perspectivism) corresponding socio variables of the authors. Given a query q, we define relevant arguments as those written by politicians to address the specific political issue of q. Note that this is a binary assignment without any fine-grained relevance measure.

3.2 Demographic and Socio-Cultural Variables

We use *socio* variables of the politicians (authors) who formulated the arguments. Figure 3 provides an overview of them, including the following personal information: *gender*, *age* (*binned*), *residence* (either city or countryside), *civil status*, and *denomination*. Further, SmartVote provides a *SmartMap* ranking of the politicians on a left/middle/right and conservative/liberal dimension based on answers to the full questionnaire.⁵ We combine (binning) these two dimensions into a single variable *political attitude*. Finally, SmartVote indicates, with a *SmartSpider*, the *important political issues* of

⁵More information about the SmartMap available online.

²https://www.smartvote.ch/

³Data of the 2019 elections were used in previous works, like (Vamvas and Sennrich, 2020) for multi-lingual stance detection.

⁴More information about the questionnaire and scientific methodology available online.

a person based on the answered questionnaire.⁶ One person can have more than one out of eight *important political issues*: open foreign policy, liberal economic, restrictive financial policy, law and order, restrictive immigration policy, extended environmental protection, expanded welfare state, and liberal society. The insights of Figure 3 show the demographic bias of politicians, such as living on the countryside, identifying as male, or being married.

3.3 Dataset Composition

We compose three versions of the dataset with distinct test sets to run three different evaluation cycles (Figure 4) covering (1) data from the 2019 election, (2) data from the 2023 election, and (3) surprise data. For every cycle, a dataset consists of distinct train, dev, and test queries $(q_{train},$ q_{dev} , and q_{test}) along with a corpus of arguments, $C = \{C_{train}, C_{dev}, C_{test}\}$. We include all relevant arguments for at least one query within the corresponding part of the corpus. While train q_{train} and dev queries q_{dev} remain the same, we use distinct test queries $(q_{test}^{(2019)}, q_{test}^{(2023)}, \text{ and } q_{test}^{(surp.)})$ for every cycle. Subsequently, the arguments (C_{train} , C_{dev}) remain the same, but the test part of the corpus ($C_{test-2019}$, $C_{test-2023}$, and $C_{test-surp.}$) is updated with the specific arguments which are relevant for the corresponding test queries. Note that for a given q_i we expect to retrieve arguments from the full corpus C. Since every query has a German, French, and Italian version, we include a separate one for each language. However, we consider arguments for any language as relevant. For example, the German and French versions of q_i share their relevant arguments y.

Train and Dev We use 35 and 10 distinct political issues from the 2019 election as train and dev queries (q_{train}, q_{dev}) and include 21k arguments and 2k ones for dev in the corpus (C_{train}, C_{dev}).

Test Cycle-2019 During the first evaluation cycle, we use an additional 15 distinct political issues from the 2019 election as test queries $(q_{test}^{(2019)})$. The corresponding corpus $(C_{test}^{(2019)})$ consists of 6k arguments. With this test set, we evaluate the retrieval performance given the topic shift between train, dev, and test queries/arguments as they cover distinct political issues.

Test Cycle-2023 For the second evaluation cycle, we select 62 distinct political issues from the 2023 election for testing $(q_{test}^{(2023)})$ along with 13k arguments $(C_{test}^{(2023)})$. This second cycle saturates the topic shift between train, dev, and test sets as new topics gained political relevance between 2019 and 2023, like Corona or the war in Ukraine.

Test Cycle-Surprise Finally, we conduct an annotation study to assess whether retrieval systems generalize when we change the perceiving perspective from authors to readers (RQ3). Concretely, this study covers 27 political issues and 20 arguments from the 2023 election answering these issues. We conducted this annotation study with 22 crowd workers recruited from prolific. More details about their selection, background, and payment are in Appendix § A.1. During annotation, we present the annotators with 20 arguments for every political issue and ask them to select those they intuitively perceive as relevant for answering the presented issue. Along with this selection, we collect the socio profile of the annotators as done by SmartVote for the authors. Based on these annotations, the test portion of the argument corpus $(D_{test}^{(sure.)})$ for this cycle consists of 540 arguments (20 arguments for every 27 political issues). Further, we use the 27 political issues and the socio profiles of the annotators to form the test queries $(q_{test}^{(sure.)})$. Noteworthy, we find that annotators perceive arguments as relevant when they share the *political spectrum* and important political issues with the authors of the arguments (see Figure 12 in Appendix § A.1).

4 Evaluation

We employ a two-folded evaluation to comprehensively measure the retrieval quality for all three scenarios. Concretely, we distinguish between **relevance** and **diversity**.

Relevance With relevance, we focus on the ability of a retrieval system to select relevant candidates given the query, for example, all arguments addressing the queried issue for the baseline scenario or arguments that additionally match specific socio-cultural properties for explicit or implicit perspectivism. Following previous work (Bondarenko et al., 2020, 2022; Thakur et al., 2021), we use the Normalized Discounted Cumulative Gain (nDCG@) and precision@ metric. Compared to precision, nDCG has the advantage of taking the position of the ranked items into account. There-

⁶More information about the SmartSpider available online.

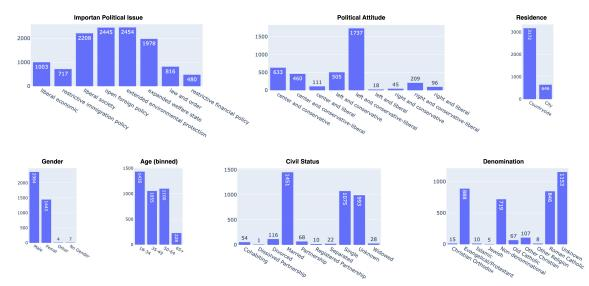


Figure 3: Distribution of the politicians' different demographic and socio-cultural variables: important political issues, political attitude, residence, gender, age (binned), civil status, and denomination. Note, that one person can have more than one important political issue.



Figure 4: Overview of train, dev, and test argument corpora (C) and queries q for the three evaluation cycles dataset (2019, 2023, surprise)

fore, the metric places greater emphasis on higherranked arguments.

Diversity Using diversity, we account for the influence of perspectivism in the evaluation by measuring whether a retrieval system proposes balanced arguments regarding the stance distribution and the authors' diverse socio-cultural properties (such as gender or political attitude). Following previous studies regarding fairness in argument retrieval systems (Cherumanal et al., 2021), we calculate alpha-nDCG@ for each available property separately and average them afterwards. This metric accounts for relevance and diversity by assessing whether an item is relevant and introduces a new perspective compared to the previous one. Consider the following example: a system retrieved a list of arguments relevant to a given issue, and we aim to evaluate diversity for political attitude. The metric would prefer the arguments to be sorted like this ['liberal', 'conservative', 'left', 'conservative'] over ['conservative', 'conservative', 'liberal', 'left']. An optimal ranking ensures that all relevant perspectives for a corresponding socio-cultural

variable are represented among the top-ranked arguments. Note that these conditioned properties are withheld when evaluating diversity since we condition specific socio-demographic properties in the query for explicit or implicit perspectivism (scenarios 2 and 3).

As a second metric, we look at the Normalized discounted KL-divergence, introduced as a metric of unfairness (Cherumanal et al., 2021). This metric evaluates the fairness of the ranking by comparing the distribution of a protected group (e.g. what is the proportion of arguments by female authors when looking at the property 'gender') in the top-k ranked items against a gold standard proportion (what is the proportion of arguments by female authors in the whole corpus?). The divergence is calculated at specified cut-off points and then averaged, with each point discounted by the logarithm of its rank, to assess how well the ranking reflects the representation of the protected group. In this case, the relevance of an argument is not considered; instead, the metric can reveal biases against specific groups. For example, it can show whether systems disproportionately favor dominant groups in the top arguments.

Final Ranking We evaluate the performance at four different values of k [4, 8, 16, 20] and calculate the average performance across these k values. This evaluation is conducted for the three scenarios across three different test sets, resulting in 9 scores for relevance and 9 for diversity. The final rank is determined by averaging these nine scores.

5 Submissions

In the following, we summarize the baseline (§ 5.1) and the submitted systems (§ 5.2). Further, we elaborate on the unique ideas incorporated by the participants.

5.1 Baseline Systems

We provide two baseline systems (BM-25 and SBERT) to evaluate how simple retrieval systems perform without being optimized for any perspectivism.

Baseline BM-25: the BM-25 ranking algorithm ranks arguments based on lexical overlap. It is computed using tf-IDF but also accounts for document length (Robertson and Zaragoza, 2009).

Baseline SBERT: we use SBERT (Reimers and Gurevych, 2019) and the model paraphrase-multilingual-mpnet-base-v2 to encode the query and the arguments from the corpus, ranking them based on cosine similarity. We encode the socio-cultural variables within the query for the perspectivist approaches. In Scenario 2, we concatenate the entire socio-cultural profile with each argument in the corpus.

5.2 Submitted Systems

This shared task received submitted systems from six teams: twente-bms-nlp (Zhang and Braun, 2024), sövereign (Günzler et al., 2024), GESIS-DSM (Maurer et al., 2024), turiya (Saha and Srihari, 2024), xfact (Kang et al., 2024), and boulderNLP (no system paper submitted). Some systems did not submit results for all three scenarios but instead focused on one or two (e.g., no perspectivism and explicit). We summarize and elaborate on the specific techniques of these systems, including embedding strategies, candidate filtering & re-ranking, using LLMs, or using auxiliary classification tasks.

Embedding queries and arguments All systems used SBERT (Reimers and Gurevych, 2019) to encode queries and arguments and retrieve an initial set of relevant arguments by calculating the cosine similarity between query and corpus embeddings. Additionally, twente-bms-nlp uses crossencoding LMs to re-rank the top 50 arguments, and turiya fuses rankings obtained with mono- and multi-lingual embeddings, once using KNN and once cosine similiarty for ranking. Only xfact

further fine-tunes SBERT to align the semantic representations of relevant arguments and corresponding queries. They use other arguments as negative examples and optimize the representations with multiple negative ranking losses.

Filtering out irrelevant arguments Most teams filter relevant candidates before (re)ranking: for scenario 2, they hard-filter arguments that explicitly match the socio-demographic variable in the query. twente-bms-nlp filters arguments that appear relevant in the training set to reduce the candidate pool arguments that likely match the political issue in test queries, as there is no overlap between train and test queries. xfact filter arguments that had no overlap between keywords of the query and keywords of the arguments.

Re-ranking top k arguments Some teams retrieve a larger list of relevant candidates and then adopt complex strategies to re-rank the top-k arguments due to their high weight in the evaluation. These strategies often include training a specific classifier, e.g., turiya trained two classifiers, one binary to assign a relevance label (0 or 1) given query and argument, and one to select the more relevant argument out of two. sövereign prompt an LLM to generate relevance scores given query and a list of the top 50 retrieved arguments. For perspectivism, they include instructions to determine whether the given socio-demographic property matches the arguments.

Additional use of LLMs Four out of five teams use LLMs at some point in their pipeline. Two teams (xfact and GESIS-DSM) explore the idea of 'prototypes' or 'anchors' and automatically generated arguments given a specific query. GESIS-DSM uses the generated arguments as a reference anchor to re-rank the relevant candidates with SBERT. For perspectivism, this generated argument should represent specific demographic properties. xfact utilizes LLM to generate prototypical and diverse arguments in response to a query. These generated arguments serve as centroids in a clustering process designed to identify relevant arguments within the corpus. The approach ensures that the retrieved arguments are relevant and exhibit greater diversity by creating a variety of arguments.

Additional classification tasks to identify relevant arguments Several teams train additional classifiers to enhance system performance, whether to improve the identification of relevant arguments or retrieve arguments matching specific sociocultural variables. xfact uses stance detection as an auxiliary task to improve the system's ability to detect whether an argument matches a query. In the final stage, the classifier's confidence level is used as a cutoff radius to selectively refine the set of relevant arguments when comparing their distance to the centroids generated by the LLM. sövereign uses a logistic classifier to learn a more informed relevance score for re-ranking: the classifier incorporates cosine similarity, a demography matching score, and a topic frequency score as features. twente-bms-nlp and GESIS-DSM investigate whether classifiers can learn to predict the values for certain socio-cultural variables from the arguments. Both compared the performance of classifiers using semantic content against linguistic (style) features. twente-bms-nlp find that the classification of the different values is challenging but can improve the final results of the system using a classifier that predicts whether an issue is important for an author based on a semantic representation of the argument. GESIS-DSM finds that semantics were less predictive of differences between groups of different socio-cultural variables and instead can retrieve a better re-ranking when using several linguistic style features as predictors.

6 Results

In the following section, we discuss the results of the submitted systems focusing on **RQ1**. Additional detailed discussions regarding single scenario, evaluation cycle, and top-k are in Appendix § A.2 and § A.3.

Relevance and diversity agree but not with fairness. Table 1 shows each track's final leaderboards. Both tracks (relevance and diversity) share the same team rankings. All teams outperform the SBERT baseline when they submitted for all scenarios (xfact and boulderNLP have only submitted 6 / 3 prediction files, leading to lower scores.)

Next, we compare the metrics representing relevance (NDCG@k), diversity (α NDCG@k), and fairness (klDiv@k). Relevance and diversity are highly correlated, but diversity scores are lower than relevance, showing that no system perfectly diversifies its top-k arguments. Compared with fairness (klDiv@k), relevance and diversity are weakly correlated $\rho = 0.13$. Ideally, we expect a correlation of $\rho = -1$ as klDiv@k = 0 would represent a perfectly fair system and NDCG@k = 1 and

	Re	levance	Diversity	Fairness	
	ndcg@k	precision@k	$\alpha \mathbf{NDCG}@k$	klDiv@k	
twente-bms-nlp	70.7	63.4	67.2	16.7	
sövereign	63.2	56.1	60.1	15.9	
GESIS-DSM	60.7	54.3	57.9	15.0	
turiya	51.8	-	49.5	-	
sbert	44.5	42.7	41.9	0.136	
xfact	41.7	40.0	39.4	0.136	
boulderNLP	29.2	-	27.1	-	
bm25	19.5	-	18.5	-	

Table 1: Final result of the shared task regarding relevance (NDCG and precision), diversity (α NDCG), and fairness (klDiv).

 α NDCG@k = 1 indicates perfect relevance and diversity. Figure 5 confirms these patterns in more detail with results across every k, evaluation cycle, scenario, and team. Furthermorea, these insights are consistent with Cherumanal et al. (2021), which states that these metrics are not equivalent and measure different dimensions.

Considering Perspectivism is difficult. We analyze the performance differences between the three scenarios. Figure 5 and Figure 6 reveal that considering no socio variable (scenario one) performs the best across all test sets of the three evaluation cycles. Comparing scenarios one with two and three (considering perspectivism explicit or im*plicit*) highlights the challenges of incorporating socio variables in the retrieval stage. This becomes even more apparent when comparing scenarios two and three. While considering socio variables in the query and corpus (scenario two) results in higher performance, it crucially requires more computing. In contrast, the more efficient approach of considering *socio* variable only in the query (scenario three) causes significant performance degradation. Thus, existing retrieval systems show crucial limitations in taking into account *perspectivism*, either *explicit* or *implicit*. Particularly, they need the signal of the socio variable within the query and corpus. Further analysis of the participating teams reveals that the implicit difference between arguments of distinct socio variables is more stylistic than semantic. As a result, we see the need to build retrieval systems accounting for such fine-grained socio-linguistic variations to consider perspectivism accurate and efficient.

Temporal shift reduces retrieval performance. We analyze the temporal effect when comparing results from the test sets covering the 2019 (blue) and 2023 (red) elections. Figure 6 shows that this temporal shift has a crucial effect on the retrieval

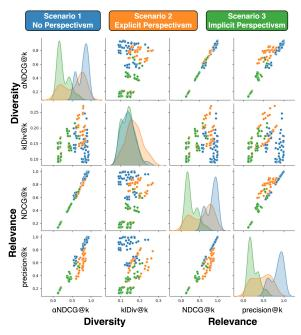


Figure 5: Performance overview regarding the four measured metrics and their relation. The color indicates the specific scenario.

performance for all three scenarios. We see this shift mainly as semantic as we consider political issues regarding freshly raised topics like Corona or the war in Ukraine.

The importance of the perceiving perspective.

With the third evaluation cycle, we focus on **RQ3** and analyze how the retrieval system handles queries when the receiving perspective of the arguments changes. We see systems struggling when comparing the authors' (2019 and 2023) with the voters' perspective (surprise). Particularly for the first and second scenarios. While these results provide first insights, more extensive studies are required to cover the same demographic variance as in the 2019 and 2023 test sets. Further, this smaller corpus is also reflected in the better performance of the third test set on the third scenario (*implicit perspectivism*).

7 Analysis

In the following, we focus on **RQ2** and examine whether retrieved argument candidates are biased regarding socio-cultural groups and if submitted systems compensate for such biases. We focus on *age* and *gender*, known for which recent work found substantial bias in argumentation. Specifically, Spliethöver and Wachsmuth (2020) show that common argumentation sources (e.g. debating corpora) exhibit substantial bias regarding young ages

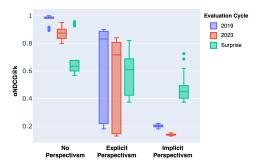


Figure 6: Performance comparison of the three evaluation cycles (color) regarding the three scenarios (x-axis) for diversity (y-axis, α NDCG@k).

and European-American males. Further, Holtermann et al. (2022) shows that fine-tuning LMs on argumentative data increases stereotypical bias, even if LMs exhibited a counter-stereotypical bias before tuning. As shown in Figure 3, our dataset is biased towards specific groups, such as male and/or young authors. We establish a random baseline by randomly sampling 20 topic-relevant arguments for every query of the implicit scenario across 10 different seeds and average the number of arguments retrieved for each group. Similarly, we average the performance metric.




Figure 7: Extent of system deviation from random sampling representing each gender among the 20 most relevant arguments.

Systems are biased regarding majority groups. We examine the 20 most relevant arguments, count how many represent the distinct group, and compute the standard deviation for each system towards the random baseline. A negative deviation indicates that the system further reduces the representation of that group, meaning the group is less represented in the top arguments compared to its underlying distribution in the corpus. Conversely, a positive deviation indicates increased representation. In the case of a majority group, the system amplifies the bias.

Figure 7 shows the shift in representation for *gender*, comparing the 2019 and 2023 test sets.

We observe most systems (including the SBERT baseline) reducing the male bias. However, the top retrieved arguments still overrepresent male authors by a large margin, as the deviation is not more than one argument. Interestingly, one team reinforced the male bias in the 2019 dataset with a slight positive deviation. However, that system slightly outperformed the other teams in increasing the representation of other gender categories in the 2023 dataset (positive value for *no gender specified*).

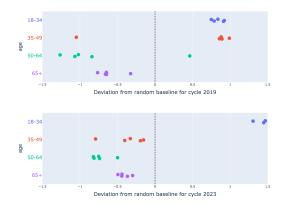


Figure 8: Extent of system deviation from random sampling representing each age group among the 20 most relevant arguments.

Figure 8 focuses on different age groups and shows that all systems reinforce a bias regarding young ages. This is particularly true for the 2023 dataset, where systems systematically retrieve fewer arguments written by older age groups than randomly sample arguments. This supports general findings in NLP that older age groups are underrepresented in data and models. Comparing the two middle-aged groups reveals that 35-49 is better represented than 50-64 for 2019. Since both age groups occur approximately equally frequently in the corpus, this indicates a stronger age bias, with the older group being significantly less wellrepresented. While these findings suggest that systems are biased toward representing the majority group, they mitigate this bias more effectively for the female gender category.

Systems partly mitigate gender but not age bias. We compute each group's deviation from the system performance to the random baseline performance. If there is no bias, the deviation for a system should be the same for each group. For *gender*, Figure 9 shows all systems reduce the bias regarding the majority group (male gender category). For

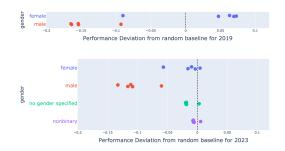


Figure 9: Extent of system deviation from random sampling in performance from the nDCG score for different gender categories.

nonbinary and unspecified gender, the performance pattern is similar to representation: one system shows slight bias improvement, while the others are slightly more biased than the baseline. The female group's performance improved for the 2019 dataset compared to the random baseline but not for the 2023 dataset. We assume that the SBERT model has potentially seen more topics from the 2019 election and detected sub-issue-specific differences within known topics. For example, the model could have identified specific frames used more frequently by males than females. For age, systems seem to agree more with the dataset distribution: younger age groups have fewer declines or even improvements (in 2023) compared to older age groups (Figure 17 in Appendix). Again, systems perform the worst on the 50-64 age group.

8 Conclusion

With the Shared Task on Perspective Argument Retrieval, we explore for the first time how argument retrieval systems align socio-cultural properties beyond topic relevance. Analyzing the submissions shows that semantic content alone does not distinguish between different socio-cultural groups adequately. Instead, incorporating additional classification tasks or features is crucial for accurately matching arguments to socio-cultural characteristics. The subsequent analysis shows that systems overrepresent arguments from majority groups. However, they partially mitigate these biases, such as gender bias. By publishing data reflecting authors' and readers' perspectives, this shared task represents an initial step towards advancing argument retrieval regarding perspectivism. This facilitates the investigation of personalization and polarization and addresses social bias and fairness in computational argumentation.

Acknowledgements

We thank SmartVote and Summetix for their support of this shared task. Neele Falk is supported by Bundesministerium für Bildung und Forschung (BMBF) through the project E-DELIB (Powering up e-deliberation: towards AI-supported moderation). Andreas Waldis has been funded by the Hasler Foundation Grant No. 21024.

Limitations

Geographical Limitation The underlying dataset of this shared task is solely originating from Switzerland. While it includes distinct values of Swiss society (multilingual and through political discourse), it is limited to political issues discussed in Switzerland. Furthermore, the distribution of demographic and socio-cultural variables is biased regarding the Swiss population. For example, one expects a person in Switzerland and the United States to have a different mindset while being labeled as *liberal and left*.

Societal Bias As with any usage of the language model, this work is affected by fundamental stereo-typical bias injected by pre-training on past data. Even with a special focus during the analysis, this fact is one limitation that should be considered in any application.

Appropriate Evaluation In a perspective-aware retrieval system, multiple metrics are essential to evaluate the system from various aspects. The diversity metric, for instance, measures whether the top arguments cover the different values of a particular *socio* (including an argument from each age group). However, it does not consider the order in which these arguments are presented, meaning the majority group will likely always be shown as the top argument. It also does not evaluate the distribution of the remaining arguments (after all values are covered).

The fairness metric and the results for the representation analysis assess whether each group is represented in the top arguments according to its overall proportion. Nonetheless, there is a debate on whether this is fair because the majority group will be more frequently represented. An alternative approach would aim for an equal distribution of each group among the top arguments, ensuring that minority groups are as prominently represented as possible. **Data License** All the data provided for this shared task is licensed under CC BY-NC 4.0, and the copyright of the argument remains with SmartVote (www.smartvote.ch).

Ethical Considerations

Intend of Use LMs have the potential to support the formation of opinions and foster a thorough and fine-grained discourse by navigating the diversity and large size of available political statements and standpoints. While the data we use in this shared task are crucial for a comprehensive evaluation of LM's abilities regarding such supportive use cases, they have the potential for building manipulative systems. To ensure the data's supportive intent in this shared task, we will make it available solely upon request for research purposes and require concrete information about the specific usage.

Data Privacy For this shared task, we conducted an annotation study and collected personal information (demographic and socio-cultural variables) about the annotators. As part of the obtained ethical clearance, we collected the explicit consent of the annotators during participation and relied on anonymized identifiers throughout the study. Therefore, we do not have any information about the specific person beyond the collected data. Furthermore, we categorize more sensible information, like age, into different bins.

Concerning the data provided by SmartVote (including the text of the arguments and the corresponding *socio* profile of the politicians), we follow their privacy statement⁷. Specifically, the politicians agreed that all available public data on the platform could be shared anonymized.

Personalization Personalized recommendations of arguments based on one *socio* are oversimplified and reduce diversity. The presented shared task started with a simplified scenario where only one socio was presented at a time since it was the first shared task. Given the rich and diverse profiles of authors and readers available, we advocate for more research on intersectionality and a broader, more nuanced representation of users in personalization research.

As we have observed, there is a significant dataset bias with specific groups being underrepresented. Despite our efforts to incorporate diversity in the presented arguments for this shared task,

⁷Available online.

this bias heavily influences systems. We advocate for further research and development of methods to diversify recommendations effectively. We see potential in combining personalization with diversification. For instance, while users tend to prefer arguments that align with their political attitudes, a system could optimize for this preference while presenting a range of perspectives, including arguments from different genders, age groups, and educational backgrounds. This approach would ensure a more pluralistic presentation of viewpoints while still showing arguments the user perceives as convincing or relevant.

References

- Alexander Bondarenko, Maik Fröbe, Meriem Beloucif, Lukas Gienapp, Yamen Ajjour, Alexander Panchenko, Chris Biemann, Benno Stein, Henning Wachsmuth, Martin Potthast, and Matthias Hagen. 2020. Overview of touché 2020: Argument retrieval: Extended abstract. In Experimental IR Meets Multilinguality, Multimodality, and Interaction: 11th International Conference of the CLEF Association, CLEF 2020, Thessaloniki, Greece, September 22–25, 2020, Proceedings, page 384–395, Berlin, Heidelberg. Springer-Verlag.
- Alexander Bondarenko, Maik Fröbe, Johannes Kiesel, Shahbaz Syed, Timon Gurcke, Meriem Beloucif, Alexander Panchenko, Chris Biemann, Benno Stein, Henning Wachsmuth, Martin Potthast, and Matthias Hagen. 2022. Overview of touché 2022: Argument retrieval. In Experimental IR Meets Multilinguality, Multimodality, and Interaction: 13th International Conference of the CLEF Association, CLEF 2022, Bologna, Italy, September 5–8, 2022, Proceedings, page 311–336, Berlin, Heidelberg. Springer-Verlag.
- Federico Cabitza, Andrea Campagner, and Valerio Basile. 2023. Toward a perspectivist turn in ground truthing for predictive computing. In *Thirty-Seventh* AAAI Conference on Artificial Intelligence, AAAI 2023, Thirty-Fifth Conference on Innovative Applications of Artificial Intelligence, IAAI 2023, Thirteenth Symposium on Educational Advances in Artificial Intelligence, EAAI 2023, Washington, DC, USA, February 7-14, 2023, pages 6860–6868. AAAI Press.
- Sachin Pathiyan Cherumanal, Damiano Spina, Falk Scholer, and W. Bruce Croft. 2021. Evaluating fairness in argument retrieval. In CIKM '21: The 30th ACM International Conference on Information and Knowledge Management, Virtual Event, Queensland, Australia, November 1 5, 2021, pages 3363–3367. ACM.
- Robert Günzler, Özge Sevgili, Steffen Remus, Chris Biemann, and Irina Nikishina. 2024. Sövereign at perpectivearg2024: Using llms with argument mining. In *Proceedings of the 11th Workshop on Argu-*

ment Mining, Bangkok. Association for Computational Linguistics.

- Carolin Holtermann, Anne Lauscher, and Simone Ponzetto. 2022. Fair and argumentative language modeling for computational argumentation. In *Proceedings of the 60th Annual Meeting of the Association for Computational Linguistics (Volume 1: Long Papers)*, pages 7841–7861, Dublin, Ireland. Association for Computational Linguistics.
- Wan Ju Kang, Jiyoung Han, Jaemin Jung, and James Thorne. 2024. Xfact team0331 at perpectivearg2024: Sampling from bounded clusters for diverse relevant argument retrieval. In *Proceedings of the 11th Work-shop on Argument Mining*, Bangkok. Association for Computational Linguistics.
- Maximilian Martin Maurer, Julia Romberg, Myrthe Reuver, Negash Desalegn Weldekiros, and Gabriella Lapesa. 2024. Gesis-dsm at perpectivearg2024: A matter of style? socio-cultural differences in argumentation. In *Proceedings of the 11th Workshop on Argument Mining*, Bangkok. Association for Computational Linguistics.
- Nils Reimers and Iryna Gurevych. 2019. Sentence-BERT: Sentence embeddings using Siamese BERTnetworks. In Proceedings of the 2019 Conference on Empirical Methods in Natural Language Processing and the 9th International Joint Conference on Natural Language Processing (EMNLP-IJCNLP), pages 3982–3992, Hong Kong, China. Association for Computational Linguistics.
- Stephen E. Robertson and Hugo Zaragoza. 2009. The probabilistic relevance framework: BM25 and beyond. *Found. Trends Inf. Retr.*, 3(4):333–389.
- Sougata Saha and Rohini Srihari. 2024. Turiya at perpectivearg2024: A multilingual argument retriever and reranker. In *Proceedings of the 11th Workshop on Argument Mining*, Bangkok. Association for Computational Linguistics.
- Maximilian Spliethöver and Henning Wachsmuth. 2020. Argument from old man's view: Assessing social bias in argumentation. In *Proceedings of the 7th Workshop on Argument Mining*, pages 76–87, Online. Association for Computational Linguistics.
- Nandan Thakur, Nils Reimers, Andreas Rücklé, Abhishek Srivastava, and Iryna Gurevych. 2021. BEIR: A heterogeneous benchmark for zero-shot evaluation of information retrieval models. In Proceedings of the Neural Information Processing Systems Track on Datasets and Benchmarks 1, NeurIPS Datasets and Benchmarks 2021, December 2021, virtual.
- Jannis Vamvas and Rico Sennrich. 2020. X -stance: A multilingual multi-target dataset for stance detection. In Proceedings of the 5th Swiss Text Analytics Conference and the 16th Conference on Natural Language Processing, SwissText/KONVENS 2020, Zurich, Switzerland, June 23-25, 2020 [online only], volume 2624 of CEUR Workshop Proceedings. CEUR-WS.org.

- Henning Wachsmuth, Shahbaz Syed, and Benno Stein. 2018. Retrieval of the best counterargument without prior topic knowledge. In *Proceedings of the 56th Annual Meeting of the Association for Computational Linguistics (Volume 1: Long Papers)*, pages 241–251, Melbourne, Australia. Association for Computational Linguistics.
- Leixin Zhang and Daniel Braun. 2024. Twente-bms-nlp at perspectivearg 2024: Combining bi-encoder and cross-encoder for argument retrieval. In *Proceedings* of the 11th Workshop on Argument Mining, Bangkok. Association for Computational Linguistics.

(1)	Frage 1 von 27, Spitzname: 6555f20b1228451d4594aec4								
	Fragestellung: Befürworten Sie eine stärkere Regulierung g Regeln bei Algorithmen, verstärkte Haftung für Inhalte, Bek								
	Zurück	Weiter							
(2)	Vorgeschlagene Argumente	Ausgewählte Argumente	(3)						
	Argumente filtern Alle Argumente 🗸 🗸	Argument							
	19 Resultate	Das Internet ist kein rechtsfreier Raum und muss daher stärker reguliert werden.							
	Kontra Argument 1	Entfernen							
	Eine Schweizer Regulierung von international tätigen Internetplattformen ist schlicht nicht umsetzbar. Auswählen								

Figure 10: Screenshot of the annotation UI. It presents the annotator with the specific political question (1), 20 arguments addressing this question and allows to select the intuitively relevant ones (2), and list the already selected arguments (3).

A Appendix

A.1 Details of the Annotation Study

Within the conducted annotation study, 22 annotators were asked to select intuitively relevant arguments for 27 political questions. Specifically, we conduct a two-staged study. First, collect the *socio* variables from the annotators themselves using a survey to collect *gender*, *age*, *civil status*, and *denomination*. Note, we remove *residence* as a minority of the people were willing to share where they live. Additionally, we collect their *political attitude* and *important political issues* using the same SmartVote questionnaire as filled out by the politicians. Secondly, we present 20 arguments for every 27 political questions and let the annotators choose those that intuitively address the given question from their perspective.

Annotation Interface We show an overview of the annotation UI in Figure 10. This interface presents the annotators one political question at a time, along with 20 arguments addressing this question from different perspectives. Afterward, we ask the annotators to select which of the present arguments is intuitively relevant to them. Selected arguments will be listed on the right and can also be deleted later on.

Ethical Considerations As we collected demographic and socio-cultural data of the annotators, we collected the explicit consent of the annotators during the study. We inform them that we only collect categorized data, like the binned age, and that they can ask to delete it. This procedure has been approved by the ethical board of TU Darmstadt. However, during preliminary discussion, it was decided that full ethical approval is unnecessary.

Payment We recruit the annotators on prolific and pay them an hourly rate of 25 Swiss francs. While there is no minimum wage in Switzerland, this salary is above the minimum.

Socio Variable of the Annotators We show in Figure 11 the demographic and socio-cultural variables of the 22 annotators. However, the distribution is similar to the politicians' distribution (§ 3) but on a much smaller scale. As a result, distinct values of a single variable are not covered. For example, we cover only four out of nine distinct political spectra. Further, we analyze in Figure 12 the agreement (personalization) of the annotator's perspectives with those of the authors whose arguments the annotator selects. We found that annotators highly match with the authors' perspective regarding *political spectrum* and *important political issue*, and moderately *age* and *gender*.

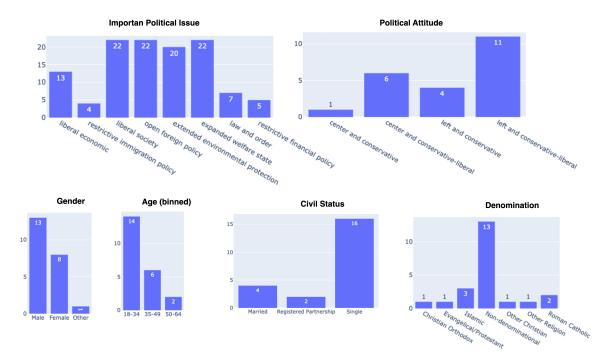


Figure 11: Distribution of the annotators' different demographic and socio-cultural variables: important political issues, political attitude, gender, age (binned), civil status, and denomination. Note, that one person can have more than one important political issue.

2019			2023			user study		
team	rel	div	team	rel	div	team	rel	div
sövereign	99.9	9.22	twente-bms-nlp	93.6	87.0	twente-bms-nlp	94.4	88.0
GESIS-DSM	98.7	91.6	sougata	92.0	85.5	sougata	76.1	71.2
sbert_baseline	98.6	91.6	sövereign	89.5	82.7	boulderNLP	75.7	70.3
boulderNLP	98.6	91.3	boulderNLP	88.5	82.2	sövereign	63.7	59.5
twente-bms-nlp	97.9	91.0	sbert_baseline	85.5	79.3	sbert_baseline	63.7	59.3
sougata	97.9	90.5	GESIS-DSM	85.5	79.3	GESIS-DSM	62.8	59.2
team031	90.4	84.4	team031	80.6	75.3	team031	59.2	55.0
bm25_baseline	65.1	62.9	bm25_baseline	73.7	69.0	bm25_baseline	36.8	34.2

Table 2: Scenario 1: No Perspectivsm

A.2 Detailed Results of Shared Tasks

Table 2, Table 3, and Table 4 show the detailed leaderboards for scenarios one, two, and three. When looking at the detailed results (per dataset and per scenario), we find that no solution fits all: sometimes a team achieves a better score on one dataset (e.g., team sövereign outperforms the other teams on the dataset of the 2019 election, but not on the 2023 / user study dataset). This can be attributed to the fact that the LLM re-ranking is less effective at ranking arguments it has not seen before, whereas the 2019 data may have been included in its training data in some form. The perspectivism scenarios are significantly more challenging than retrieving relevant arguments per topic (no perspectivism), particularly when the perspective is only implicitly encoded in the argument. This gap in performance highlights the need for further research on this issue, as perspectivist argument retrieval appears to be a particularly difficult problem. However, it is encouraging that most teams can outperform the baseline on these scenarios by a substantial margin. Their approaches to handling perspectivism are moving in the right direction.

A.3 Results regarding different top-k

We analyze how the number of retrieved candidate arguments affects the performance. From Figure 13, the performance decreases with a higher k for the first scenario (*no perspectivism*) for the baseline and the



Difference in % of matches between random and personalized selection of comments for each socio-cultural property

Figure 12: Amount of personalization per demographic and socio-cultural variable in the user study: percentage indicates the difference in matched arguments for a specific property when a user selects relevant arguments versus a random sample of relevant arguments.

2019			2023			user study		
team	rel	div	team	rel	div	team	rel	div
twente-bms-nlp	89.5	85.2	sövereign	82.3	79.4	twente-bms-nlp	79.8	79.3
sövereign	87.8	84.4	twente-bms-nlp	79.8	77.1	sövereign	67.3	67.5
GESIS-DSM	83.5	80.7	GESIS-DSM	72.2	70.1	sougata	648	65.9
sougata	68.4	66.5	sougata	67.4	66.3	GESIS-DSM	61.6	62.9
sbert_baseline	22.2	20.8	sbert_baseline	14.8	14.2	team031	41.3	40.1
team031	18.1	17.2	team031	13.2	12.5	sbert_baseline	40.6	40.0

Table 3: Scenario 2: Explicit Perspectivsm

2019			2023			user study		
team	rel	div	team	rel	div	team	rel	div
sövereign	21.3	19.9	twente-bms-nlp	14.9	14.3	twente-bms-nlp	65.5	63.6
twente-bms-nlp	20.3	19.0	sövereign	13.9	13.2	GESIS-DSM	471	45.4
sbert_baseline	20.2	18.9	GESIS-DSM	13.9	13.2	sövereign	43.6	42.5
GESIS-DSM	20.2	18.9	sbert_baseline	13.6	13.1	team031	41.3	40.1
team031	18.1	17.2	team031	13.2	12.5	sbert_baseline	40.9	39.7

Table 4: Scenario 3: Implicit Perspectivsm

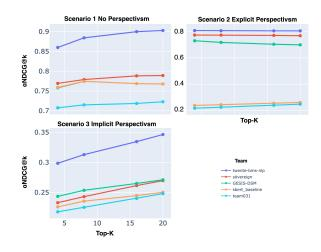


Figure 13: Overview of the per team performance regarding diversity (y-axis, α NDCG@k) regarding top4, top8, top16, and top20 retrieved candidates for the three scenarios.

submissions. Interestingly, this effect is less pronounced for the second scenario (*explicit perspectivism*) and reversed for the third one (*implicit perspectivism*). Specifically, three teams (twente-bms-nlp, sövereign, and team031) show more improvements with higher k than the other teams. These patterns indicate that their filtering or argument re-ranking methods work better on higher k.

A.4 Analysis of bias in representation and performance

Figure 14 shows the representation bias of the different systems in representing different **political orientations**. We can observe a shift from 2019 to 2023 in representing the center/conservative group (over- then underrepresented), which can be accounted for the shift in topics. In both years we can observe that the data bias for left and conservative is reinforced, for left and conservative-liberal its reduced in 2019 but reinforced in 2023.

Figure 18 shows that some systems reduce and some reinforce the bias for left-(conservative/liberal) political orientation as the performance increases or decreases for those groups compared to the baseline.

Figure 15 shows a lot of diversity in teams when looking at the representation of **important political issues** compared to the other socio-cultural properties which can be accounted to the strong semantic influence they have on the text, i.e. it is likely that an important political issue is expressed in the framing of the argument. This is especially the case for the election of 2019, since this data was used for training the systems, and some classifiers were used to predict which issues were important for an author of a certain argument. Some teams retrieve more arguments for law and order, liberal society, or open foreign policy, while others retrieve significantly fewer than the baseline for those issues. This only partially impacts the results (Figure 19), e.g., for law and order, all systems underperform, and over-representing open foreign policy does not increase the performance of all systems on that issue.

For **residence** we find significant differences between the elections: systems are split between reinforcing or reducing the bias of arguments by authors from countryside in 2019, in 2023 all systems reduce that bias (Figure 16). This weakly impacts performance, slightly mitigating the countryside bias for a few systems in 2019 and gaining small improvements for arguments from authors from the city in 2023.

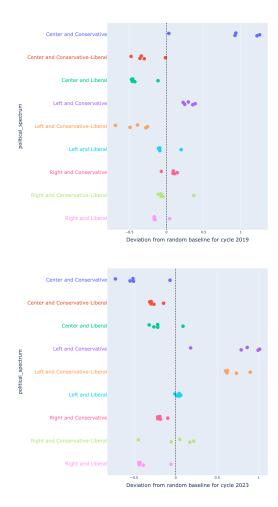


Figure 14: Extent of system deviation from random sampling representing each political spectrum among the 20 most relevant arguments.



Figure 15: Extent of system deviation from random sampling representing each important political issue among the 20 most relevant arguments.

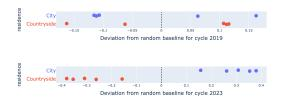


Figure 16: Extent of system deviation from random sampling representing each important residence group among the 20 most relevant arguments.



Figure 17: Extent of system deviation from random sampling in performance from the nDCG score for different age groups.

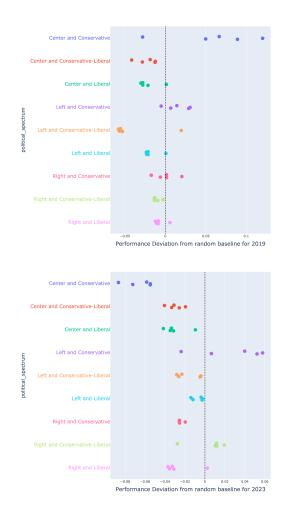


Figure 18: Extent of system deviation from random sampling in performance from the nDCG score for different groups of political spectrum.



Figure 19: Extent of system deviation from random sampling in performance from the nDCG score for different groups of political spectrum.

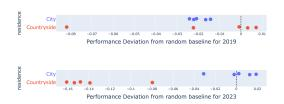


Figure 20: Extent of system deviation from random sampling in performance from the nDCG score for residence.