# ADAPTERS MIXUP: Mixing Parameter-Efficient Adapters to Enhance the Adversarial Robustness of Fine-tuned Pre-trained Text Classifiers

## Tuc Nguyen

Department of Computer Science Indiana University Bloomington tucnguye@iu.edu

# Abstract

Existing works show that augmenting the training data of pre-trained language models (PLMs) for classification tasks fine-tuned via parameterefficient fine-tuning methods (PEFT) using both clean and adversarial examples can enhance their robustness under adversarial attacks. However, this adversarial training paradigm often leads to performance degradation on clean inputs and requires frequent re-training on the entire data to account for new, unknown attacks. To overcome these challenges while still harnessing the benefits of adversarial training and the efficiency of PEFT, this work proposes a novel approach, called ADPMIXUP, that combines two paradigms: (1) fine-tuning through adapters and (2) adversarial augmentation via mixup to dynamically leverage existing knowledge from a set of pre-known attacks for robust inference. Intuitively, ADPMIXUP fine-tunes PLMs with multiple adapters with both clean and pre-known adversarial examples and intelligently mixes them up in different ratios during prediction. Our experiments show ADPMIXUP achieves the best trade-off between training efficiency and robustness under both pre-known and unknown attacks, compared to existing baselines on five downstream tasks across six varied black-box attacks and 2 PLMs. The code is available at https:// github.com/nguyentuc/adapters\_mixup.

## 1 Introduction

PEFT exemplified by adapter methods, offers a promising solution to mitigate fine-tuning costs for PLMs. PEFT involves injecting a small set of parameters into specific locations within a PLM, activating only these parameters while freezing the remainder during training. This approach significantly reduces the number of trainable parameters to as little as 0.1% of the original count, while maintaining competitive performance on downstream tasks (Wang et al., 2022). Adversarial training includes textual adversarial examples during training

## Thai Le

Department of Computer Science Indiana University Bloomington tle@iu.edu

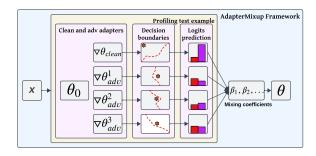


Figure 1: ADPMIXUP Framework: Final model  $\theta$  is achieved by dynamically mixing the adapter weights across clean and adversarial with different coefficients  $\beta_1, \beta_2, \ldots$  The *dash red lines* are the decision boundaries of different fine-tuning models, that when mixed in a certain way can result in robust inference.

to enhance adversarial robustness for neural network models, including PLMs (Goodfellow et al., 2015a; Miyato et al., 2018; Zhu et al., 2020). However, fine-tuning PLMs via this paradigm to be robust against various types of adversarial perturbations is computationally expensive due to the necessity of independently re-training the models with different perturbations to accommodate different types of attack methods. In addition, adversarial training often decreases performance on clean examples (Xu et al., 2021).

To further improve adversarial training, Miyato et al. (2018) introduces Mixup, which trains a model on virtual examples constructed via linear interpolation between two random examples from the training set and their labels. Mixup also helps improve model robustness under various mixing styles, including mixing between original examples, original examples, and their adversarial examples, and between only adversarial examples (Si et al., 2021a). However, Mixup shares the same inefficiency with adversarial training in practice as we need to retrain entire models every time we need to accommodate new types of attacks. It is also unknown how Mixup can be efficiently ap-

plied to fine-tuning PLMs via PEFT. In fact, there is a limited number of research addressing PLMs' generalization capabilities and adversarial robustness when fine-tuned via PEFT (Nguyen and Le, 2024), not to mention that many existing defense methods are not specifically designed for PEFT, highlighting a critical gap in the literature. These observations prompt a crucial question: "How can we use PEFT with PLMs on downstream tasks that can achieve better trade-off among accuracy, adversarial robustness, and computational complexity and also withstand a variety of new, unknown attack methods?" To answer this question, we seek to investigate how to incorporate adversarial data augmentation training to improve PLMs' adversarial robustness without sacrificing performance on clean examples, while making minimal changes to complex PLMs during fine-tuning to minimize computational overhead with PEFT.

To tackle this, this work presents a novel approach, called ADPMIXUP, that combines two key paradigms: (1) fine-tuning through PEFT, often referred to as adapters (Houlsby et al., 2019; Hu et al., 2022) and (2) adversarial augmentation via mixup (Miyato et al., 2018). Intuitively, ADPMIXUP fine-tunes PLMs with multiple adapters with both clean and pre-known adversarial examples and mixes them up in different ratios for robust inference (Fig. 1). This new adapters mixup paradigm allows ADPMIXUP to work well in practice when the attack methods by which possible adversarial examples are generated are unknown.

Our contributions are summarized as follows.

- Provide an analysis of the connections between data augmentation methods, adversarial training, Mixup, and model augmentation methods including ModelSoup and PEFT via Adapters;
- Propose ADPMIXUP that combines adversarial training, Mixup, and Adapters to achieve the best trade-off between training efficiency, and predictive performance under both clean and adversarial examples generated via pre-known and unknown attacks on five classification datasets;
- 3. ADPMIXUP also achieves the best trade-off in generalizability under both clean and adversarial examples, and superior efficient space and runtime complexity in practice.
- 4. ADPMIXUP also enables the profiling of potential adversarial examples by characterizing them into pre-known attacks, allowing more interpretable analysis of risk analysis in practice.

## 2 Related Work

## 2.1 Training with Data Augmentation

Let denote  $f(\cdot; \theta)$  a PLM parameterized by  $\theta$ ,  $(x_i, y_i)$  an arbitrary clean input.

**Adversarial Training.** Adversarial augmentation training (Goodfellow et al., 2015a) optimizes  $\theta$  on both clean and adversarial examples to improve f's adversarial robustness by minimizing the loss:

$$\alpha L(f(x;\theta), y) + (1 - \alpha) \max_{\delta \in S} L(f(x + \delta; \theta), y),$$
(1)

where  $\delta$  is the adversarial perturbation,  $\alpha$  controls how much the loss L is updated towards the adversarial and clean version of the training input x and label y, and S is the set of allowed perturbations.

**Mixup.** Adversarial augmentation training helps enhance the adversarial robustness of neural network (NNs) models. However, studies such as Xie et al. (2019) observe a consistent instability, often leading to a reduction in the trained models' performance on clean examples. This is a result of the substantial gap between clean and adversarial examples that can introduce non-smooth learning trajectories during training (Si et al., 2021a). To address this, Mixup (Zhang et al., 2018) was proposed as a data augmentation method via linear interpolation to tackle a model's sensitivity to adversarial examples, and its instability in adversarial training. While Mixup has been proposed as suitable for continuous data, its application to text data raises questions about its natural fit. Recently, MixText (Chen et al., 2020) performs interpolation at the input embedding level, and SSMix (Yoon et al., 2021) performs interpolation at the sentence level with some rules and constraints, but this does not mean it is doing interpolation which often requires continuous input space. Defining a process of "convex combination" between two texts is mathematically feasible, yet the resulting text may *lack* grammatical correctness or semantic coherence. This challenges Mixup's utility as a viable method for enhancing the robustness of PLMs. In practice, Mixup-based methods also share the same inefficiency with adversarial training as we need to fine-tune a PLM on entire datasets to accommodate new types of attacks.

## 2.2 Training with Model Augmentation

**Model Soup.** Model Soup averages model weights of a pool of k models  $\{f_1, f_2, \dots, f_k\}$  to

achieve better robustness without incurring runtime required to make k inference passes as seen in classical ensemble learning (Wortsman et al., 2022). In principle, Model Soup is similar to Stochastic Weight Averaging (Izmailov et al., 2018) which averages model weights along an optimization trajectory. Particularly, given two model weights  $\theta_1$  and  $\theta_2$ , Model Soup with a coefficient  $\alpha \in [0,1]$  results in a single model with parameters:

$$\theta_{\alpha} = \alpha \theta_1 + (1 - \alpha)\theta_2 \tag{2}$$

Adapter. Adapters or PEFT help fine-tuning PLMs on downstream tasks or with new domains efficiently (Houlsby et al., 2019; Hu et al., 2022). Some work such as (Pfeiffer et al., 2020) also propose to use not only one but also multiple adapters to further enhance the generalizability of the finetuned models on not one but multiple domains. Given f with a PLM parameter  $\theta_0$ , fine-tuning f via adapters on two domains  $D_1$  and  $D_2$  results in two sufficiently small adapter weights  $\nabla \theta_1$  and  $\nabla \theta_2$ , respectively. This corresponds to two distinct models  $f(\cdot; \theta_0 + \nabla \theta_1)$  and  $f(\cdot; \theta_0 + \nabla \theta_2)$  during inference. Since  $\nabla \theta_1$  and  $\nabla \theta_2$  are designed to be very small in size compared to  $\theta_0$ , this approach helps achieve competitive performance compared to fully fine-tuning all model parameters  $\theta_0$  with only a small fraction of the cost.

## 3 Motivation

In this section, we demonstrate how data augmenting methods are linked to the model augmentation methods, which underpins the rationale for our ADPMIXUP framework.

#### 3.1 Adversarial Training Versus Mixup

Adversarial Training helps enhance the adversarial robustness of NNs by jointly optimizing  $\theta$  on both clean and adversarial data following the Eq. (1). When  $\alpha \leftarrow 1$ , Eq. (1) converges to conventional training on only clean examples, resulting in  $\theta \leftarrow \theta_{\rm clean}$ . When  $\alpha \leftarrow 0$ , it converges to adversarial training with only adversarial examples, resulting in  $\theta \leftarrow \theta_{\rm adv}$  (Madry et al., 2018).

**Mixup.** Mixup (Zhang et al., 2018) is used to regularize NNs f to favor simple linear behavior between training examples by training f on convex combinations of examples and their labels. Exploiting this property of Mixup, (Si et al., 2021a) proposes to adapt Mixup to augment training examples by interpolating not only between clean but

between clean and adversarial samples. Given two pairs of samples  $(x_i, y_i)$  and its adversarial sample  $(x_i^*, y_i^*)$ , their Mixup interpolation results in:

$$(\overline{x}, \overline{y}) = \operatorname{Mixup}((x_i; y_i), (x_i^*; y_i^*))$$

$$= [\lambda x_i + (1 - \lambda)x_i^*; \lambda y_i + (1 - \lambda)y_i^*],$$
(3)

where  $\lambda$  is the interpolation coefficient. When  $\lambda=1$ , the Mixup produces only clean samples, resulting in a trained model with parameter  $\theta=\theta_{clean}$ . When  $\lambda=0$ , the Mixup produces only adversarial examples, resulting in the trained model with parameter  $\theta=\theta_{adv}$ . From Eq. (1), Mixup with adversarial examples under  $\lambda\leftarrow0$  or  $\lambda\leftarrow1$  converges to adversarial training with  $\alpha\leftarrow0$  and  $\alpha\leftarrow1$ , respectively.

## 3.2 Model Soup on Adapter

Model Soup is used to average weights of multiple fine-tuned models to improve generalization without increasing inference time (Wortsman et al., 2022). However, when the model weights are substantially different in Model Soup, averaging them would result in conflicting or contradicting information acquired during *pre-training*, leading to poor performance. Model Soup's authors also advocate the selection of sub-models in decreasing order of their validation accuracy on the same task for optimal results, showing that the sub-models should sufficiently converge or, they are close in parameter space, especially for PLMs (Neyshabur et al., 2020).

To pursue a harmonized optimization trajectory, we want  $\theta_1$  and  $\theta_2$  to exhibit substantial similarity, differing only in a few parameters responsible for their expertise. This is the case of Adapters, as we can decompose  $\theta_1 = \theta_0 + \nabla \theta_1$ ,  $\theta_2 = \theta_0 + \nabla \theta_2$  where the sizes of  $\nabla \theta_1$ ,  $\nabla \theta_2$  are minimal compared to  $\theta_1$  or  $\theta_2$  (§2.2). Hence, this motivates us to adopt adapters to maximize the similarity in optimization trajectories between two sub-models, enabling the training of a merged model that is more competitive. Moreover, merging adapters are also more efficient, only requiring fine-tuning a small set of additional parameters  $\nabla \theta_1$ ,  $\nabla \theta_2$  and not the whole  $\theta_1$  and  $\theta_2$ . Therefore, to get a single language model that generalizes well on the two tasks following parametrized model:

$$f(\cdot; \theta_0 + [\beta \nabla \theta_1 + (1 - \beta) \nabla \theta_2]) \tag{4}$$

where  $\beta$  is the weighting factor when averaging the adapters. If  $\beta=1$ , the *Model Soup on Adapters* boils down to the  $\theta_1$  mode and conversely  $\beta=0$  corresponds to the  $\theta_2$  mode.

# 4 ADPMIXUP: Mixup of Adapters with Adversarial Training

From § 3, we learned that the mixed model achieved by Model Soup on the Adapters can achieve performance close to the model training with Mixup data augmentation. Therefore, instead of doing Mixup on text samples which is not intuitive in practice, ADPMIXUP allows us to do Mixup on the model weight but still preserve the effectiveness of the data augmentation method.

Let's define two adapters  $\theta_{clean}$ ,  $\theta_{adv}$  trained on clean and adversarial data, respectively. We have model in *clean mode*  $f(\cdot; \theta_0 + \nabla \theta_{clean})$ , and  $f(\cdot; \theta_0 + \nabla \theta_{adv})$  is the model in *adversarial mode*. Prediction after mixing the two adapters via Mixup can then be formulated as:

$$f(\cdot; \theta_0 + [\beta \nabla \theta_{clean} + (1 - \beta) \nabla \theta_{adv}]),$$
 (5)

where  $\beta$  is the Mixup coefficient. When  $\beta=1$ , ADP-MIXUP boils down to the *clean mode* and conversely  $\beta=0$  corresponds to the *adversarial mode*.

## 4.1 Choosing $\beta$ Dynamically

Given a PLM  $\theta_0$ , clean adapter  $\nabla \theta_{clean}$  and adversarial adapter  $\nabla \theta_{adv}$ , we want to find the optimal  $\beta$  for every sample during inference based on entropy to measure uncertainty.

Specifically, given  $P_{clean}(x)$  is the probability of prediction of clean model  $\theta_{clean}$  on example x. Then the entropy H measures the expected information content of the prediction  $P_{clean}(x)$  is computed following:

$$H(P_{clean}(x)) = -\sum_{p(x)} p(x) \log(p(x)), \quad (6)$$

where p(x) is probability prediction of  $P_{clean}(x)$  over classification label. Since the prediction  $P_{clean}(x)$  will be close to the uniform distribution on adversarial example. Therefore, the entropy of the prediction of the clean model should be high on adversarial examples. As a consequence, if the test samples are close to the clean set,  $\beta$  should be close to 1, and vice versa if the test samples are close to the adversarial set,  $\beta$  should be close to 0 (Eq. 5).

## 4.2 Pre-knowing One Adversarial Attack

Measure how much clean adapter contributed to mix model. Let's denote  $H(P_{clean}(x_1))$ ,  $H(P_{clean}(x_2))$ , ...,  $H(P_{clean}(x_k))$  is the set of entropy of clean prediction over 100 samples train

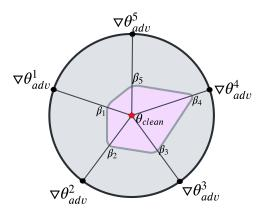


Figure 2: By choosing the coefficients  $\beta$  dynamically, ADPMIXUP allows us to profile the regions of combination weight.  $\theta_0$  represents the pre-trained weight of the language model, while the gray area illustrates all possible combinations between clean and adversarial adapters. The pink area denotes the potential robust combinations of adapter weights.

clean dataset.  $\max_{\text{clean}}$  and  $\min_{\text{clean}}$  are the maximum and minimum entropy, respectively. With test example  $x_i (i \in [0, k])$ , we estimate the contribution of a clean adapter by the maximum normalization following:

$$\alpha_i^{clean} = \frac{max_{clean} - H(P_{clean}(x_i))}{max_{clean} - min_{clean}}.$$
 (7)

and the mixed model is used to predict  $x_i$  is computed following:

$$\theta_i = \theta_0 + \left[\alpha_i^{clean} \nabla \theta_{clean} + (1 - \alpha_i^{clean}) \nabla \theta_{adv}\right]$$
 (8)

Intuitively, if example  $x_i$  is a clean example,  $H(P_{clean}(x_i))$  will be low,  $\alpha_i^{clean}$  will be high, and the mixed model  $\theta_i$  will close with the clean model. On the opposite, if example  $x_i$  is an adversarial example,  $H(P_{clean}(x_i))$  will be high,  $\alpha_i^{clean}$  will be low, and the mixed model  $\theta_i$  will close with the adversarial model. To summarize,  $\underline{\alpha_i^{clean}}$  controls how much a clean adapter contributes to the mixed model.

Measure how much adversarial adapter contributed to mix model. Similarly, we compute  $\alpha_i^{adv}$  to control how much an adversarial adapter contributes to the mixed model by using minimum normalization with the set of entropy of the adversarial model. Then the mixed model is used to predict  $x_i$  is computed following:

$$\theta_i = \theta_0 + \left[\alpha_i^{adv} \nabla \theta_{clean} + (1 - \alpha_i^{adv}) \nabla \theta_{adv}\right]$$
 (9)

In summary, let denote the mixing coefficient  $\beta^i = (\alpha_i^{clean} + \alpha_i^{adv})/2$ , and average the RHS terms in the Eq. 8 and 9:

$$\theta_i = \theta_0 + \left[\beta^i \nabla \theta_{clean} + (1 - \beta^i) \nabla \theta_{adv}\right] \quad (10)$$

| Data Source | # Training Example | # Test Example | Average<br>Document Length | Average<br>Sentence Length | Average<br># Sentences per Document |
|-------------|--------------------|----------------|----------------------------|----------------------------|-------------------------------------|
| MRPC        | 3,668              | 408            | 21.9                       | 21.1                       | 1.0                                 |
| QNLI        | 104,743            | 5,463          | 18.2                       | 18.0                       | 1.0                                 |
| RTE         | 2,490              | 277            | 26.2                       | 18.1                       | 1.4                                 |
| SST         | 67,347             | 872            | 10.4                       | 10.4                       | 1.0                                 |
| IMDB        | 22,500             | 2,500          | 233.8                      | 21.6                       | 10.8                                |

Table 1: Number of instances for each dataset divided by training and test set and linguistic statistics.

# 4.3 Pre-knowing *m* Adversarial Attack (m>1)

In scenarios where m adversarial attacks are identified, we can construct m pairs of clean and adversarial adapters for each example during inference. If m=2, for every example on the evaluation set, we have two pairs of  $(\nabla \theta_{clean}, \nabla \theta_{adv}^1)$  and  $(\nabla \theta_{clean}, \nabla \theta_{adv}^2)$  with 2 coefficient  $(\beta_1, \beta_2)$ . Specifically, for every sample  $x_i (i \in [0, k])$ , we have two mixed model which are formulated as:

$$\theta_i^1 = \theta_0 + \left[\beta_1^i \nabla \theta_{clean} + (1 - \beta_1^i) \nabla \theta_{adv}^1\right] \quad (11)$$

$$\theta_i^2 = \theta_0 + \left[\beta_2^i \nabla \theta_{clean} + (1 - \beta_2^i) \nabla \theta_{adv}^2\right] \quad (12)$$

The final mixed model for sample  $x_i$ , utilizing one clean adapter and two known adversarial adapters, is computed as follows:

$$\theta_{i} = (\theta_{i}^{1} + \theta_{i}^{2})/2 = \theta_{0} + \frac{(\beta_{1}^{i} + \beta_{2}^{i})}{2} \nabla \theta_{clean} + \frac{(1 - \beta_{1}^{i})}{2} \nabla \theta_{adv}^{1} + \frac{(1 - \beta_{2}^{i})}{2} \nabla \theta_{adv}^{2}$$
(13)

Generalizing for m>2, for every sample  $x_i$ , the final mixed model is computed as  $\frac{\sum_{l=1}^{l=m} \theta_i^l}{m}$ , where  $\theta_i^l$  represents the prediction from the l-th adversarial adapter for sample  $x_i$ .

$$\theta_{i} = \theta_{0} + \frac{\sum_{l=1}^{l=m} \beta_{l}^{i}}{m} \nabla \theta_{clean} + \frac{\sum_{l=1}^{l=m} (1 - \beta_{l}^{i})}{m} \nabla \theta_{adv}^{l}$$

$$\tag{14}$$

As a results, ADPMIXUP utilizes the entropy of model predictions as a metric to quantify the contribution of each adapter, potentially impacting the final mixed model for every new incoming sample. The visualization of the profiling weight for each incoming input is depicted in Fig. 2.

## 5 Experiment Set-up

**Datasets and models.** We evaluate the effectiveness of ADPMIXUP on the GLUE benchmark dataset (Wang et al., 2019) across 5 tasks. We present the average clean and adversarial accuracy on the test set. We evaluate our algorithm on the BERT (Devlin et al., 2019), RoBERTa (Liu

et al., 2019) because they share the same architecture with the latter models and at the same time standard for benchmarking in existing works (Si et al., 2021a). We use the popular Houlsby adapter (Houlsby et al., 2019) as the PEFT method for efficient fine-tuning. We refer the readers to Table. 1 and § A.1 (Appendix) for details of the benchmark datasets and the hyper-parameter configurations for fine-tuning our models, respectively.

Victim models and attack methods. Our experimentation involves two Victim Models, namely BERT (Devlin et al., 2019) and RoBERTa (Liu et al., 2019). We employ 4 different types of wordbased text attackers, namely TextFooler (TF) (Jin et al., 2020), PW (Ren et al., 2019), BAE (Garg and Ramakrishnan, 2020), PS (Zang et al., 2020) and 2 types of character-based text attackers, namely DeepWordBug (DW) (Gao et al., 2018) and TextBugger (TB) (Li et al., 2019). They all observed superior effectiveness in attacking stateof-the-art PLMs while preserving as much as possible the original semantic meanings. Notably, all the attack algorithms are black-box attackers-i.e., they can query the target models' predictions but their parameters or gradients, making our evaluation practical. We refer the readers to A.2 for details of setting up the attackers.

**Baselines.** We compare ADPMIXUP with several baselines as follows.

- Base Models:  $\theta_{\text{clean}}$  (denoted as CleanOnly),  $\theta_{\text{adv}}$  (denoted as AdvOnly) are two models trained with only clean examples and with only adversarial examples, respectively.
- *AdvTrain* (Miyato et al., 2018) where we train a single model on the augmentation of clean and adversarial data.
- ModelSoup (Wortsman et al., 2022) and Adapter-Soup (Chronopoulou et al., 2023) where we average the weights of whole models and adapters independently trained on clean and adversarial data, respectively.

|                 | Methods     | Ro    | BERT | Га   | I     | BERT |             |
|-----------------|-------------|-------|------|------|-------|------|-------------|
|                 |             | Clean | Adv  | Avg  | Clean | Adv  | Avg         |
| _               | CleanOnly   | 91.7  | 49.7 | 70.7 | 84.0  | 50.0 | 67.0        |
| sec             | AdvOnly     | 55.7  | 69.8 | 62.8 | 61.3  | 69.2 | 65.3        |
| ba              | AdvTrain    | 89.8  | 65.6 | 77.7 | 81.8  | 61.1 | 71.5        |
| Nord-based      | ModelSoup   | 77.1  | 59.8 | 68.5 | 70.0  | 54.4 | 62.2        |
| No.             | AdapterSoup | 90.6  | 66.7 | 78.7 | 82.4  | 64.6 | 73.5        |
|                 | ADPMIXUP    | 91.6  | 71.4 | 81.5 | 83.2  | 66.4 | <b>74.8</b> |
| pa              | CleanOnly   | 91.7  | 59.3 | 75.5 | 84.0  | 50.6 | 67.3        |
| as              | AdvOnly     | 53.1  | 78.7 | 65.9 | 50.0  | 73.2 | 61.6        |
| 7.              | AdvTrain    | 89.2  | 71.6 | 80.4 | 82.3  | 66.9 | 74.6        |
| cte             | ModelSoup   | 69.2  | 64.8 | 67.0 | 67.4  | 57.4 | 62.4        |
| ıra             | AdapterSoup | 90.4  | 72.9 | 81.7 | 82.3  | 70.2 | 76.3        |
| Character-based | ADPMIXUP    | 91.8  | 76.6 | 84.2 | 83.1  | 71.0 | 77.1        |

Table 2: Average model performance over 5 datasets of independent clean and adversarial training, traditional adversarial training with RoBERTa, BERT under 6 different types of text adversarial attack. *Bold: the best average under clean and adversarial examples.* 

| Pre-Known Atk        | Т    | F    | В    | A    | P    | W    | PS   |             |
|----------------------|------|------|------|------|------|------|------|-------------|
| Target Atk           | PS   | PW   | PS   | PW   | TF   | BA   | TF   | BA          |
| CleanOnly            | 50.3 | 56.1 | 50.3 | 56.1 | 46.7 | 45.4 | 46.7 | 45.4        |
| AdvOnly              | 65.5 | 68.2 | 64.4 | 66.4 | 66.8 | 69.0 | 62.8 | 63.5        |
| AdvTrain             | 60.2 | 62.8 | 59.7 | 61.2 | 63.3 | 62.7 | 57.7 | 55.9        |
| <b>≥</b> ModelSoup   | 56.0 | 56.2 | 54.7 | 55.8 | 53.5 | 52.5 | 50.8 | 50.6        |
| <b>∼</b> AdapterSoup | 63.7 | 65.7 | 63.6 | 65.6 | 65.5 | 69.5 | 61.5 | 62.5        |
| ADPMIXUP             | 65.1 | 67.2 | 64.5 | 67.1 | 66.4 | 70.4 | 62.0 | 63.5        |
| CleanOnly            | 51.3 | 51.1 | 51.3 | 51.1 | 53.5 | 45.8 | 53.5 | 45.8        |
| AdvOnly              | 63.6 | 63.5 | 57.7 | 56.4 | 67.6 | 65.8 | 58.1 | 57.2        |
| AdvTrain             | 54.8 | 58.7 | 52.5 | 51.9 | 62.1 | 53.3 | 56.5 | 51.4        |
| 🗪 ModelSoup          | 51.1 | 51.4 | 45.6 | 43.9 | 53.0 | 50.2 | 47.4 | 45.6        |
| AdapterSoup          | 59.3 | 62.0 | 55.4 | 54.3 | 64.6 | 62.9 | 57.1 | 55.9        |
| ADPMIXUP             | 61.3 | 63.6 | 57.1 | 55.5 | 65.1 | 63.9 | 58.1 | <b>57.6</b> |

Table 3: Cross attack evaluation among word-based methods. *Bold:* the best average under clean and adversarial examples.

## 6 Results

# 6.1 Defend Against Pre-Known Attacks

Table 2 shows results when the attackers are known in advance. ADPMIXUP outweighs augmentation methods in both data and model space in terms of averaged performance on clean and adversarial inputs across all types of attacks. Unlike adversarial training, ADPMIXUP's performance remains more or less the same with models trained with only clean examples. Although its performance under attacks was still below the model trained on *only* adversarial examples, it achieves *the best trade-off between with and without attacks* across all settings. Appendix A.3 provides more details.

Analysis #1: Mixing two whole, large independent clean and adversarial models results in a signifi-

|             |       | RoBI | ERTa  |      | BERT  |      |       |      |  |
|-------------|-------|------|-------|------|-------|------|-------|------|--|
| Methods     | TB-   | DW   | DW-   | →TB  | TB    | DW   | DW-   | →TB  |  |
|             | Clean | Adv  | Clean | Adv  | Clean | Adv  | Clean | Adv  |  |
| CleanOnly   | 91.7  | 58.5 | 91.7  | 60.2 | 84.0  | 46.0 | 84.0  | 55.0 |  |
| AdvOnly     | 53.5  | 67.2 | 52.7  | 71.0 | 42.6  | 72.3 | 57.4  | 69.6 |  |
| AdvTrain    | 89.0  | 63.9 | 89.4  | 67.6 | 82.2  | 66.3 | 82.4  | 66.9 |  |
| ModelSoup   | 68.9  | 53.5 | 69.5  | 54.9 | 66.9  | 56.1 | 67.9  | 53.3 |  |
| AdapterSoup | 89.2  | 67.6 | 90.5  | 70.7 | 81.2  | 70.4 | 82.5  | 68.9 |  |
| ADPMIXUP    | 91.7  | 68.0 | 91.8  | 71.3 | 82.5  | 71.1 | 82.8  | 69.4 |  |

Table 4: Cross-attack evaluation between characterbased TextBugger (TB) and DeepWordBug (DW). **Bold**: the best average under clean and adversarial examples.

cant decline in both generalization and adversarial robustness. This could happen because such independent models trained on datasets of different distributions may not converge to the same optimal trajectory. Thus, when combining them, the final mixed *ModelSoup* model will not represent the optimal solution, as also shown in (Wortsman et al., 2022). This confirms our analysis in §3.2.

Analysis #2: ADPMIXUP achieves better results on Roberta compared with BERT. ADPMIXUP exhibits a larger decline in both clean and adversarial robustness on BERT compared to Roberta. This discrepancy may be attributed to the size of the adapter, which is 64 for Roberta, considerably smaller than the 256 in BERT. Consequently, Roberta allocates a smaller portion of weights across clean and adversarial classifiers compared to BERT. This limited weight sharing enables Roberta to achieve competitive performance compared to ensemble learning, as discussed in § 3.2.

## 6.2 Defend with m=1 Pre-Known Attack

In this scenario, we train the adapter on one adversarial dataset which is generated by one type of adversarial attack, and then evaluate its performance on adversarial datasets which are generated by different adversarial attacking algorithms.

Intra-type settings. Table 3 and Table 4 present the average clean and adversarial robustness scores between character-based, and word-based across 5 downstream tasks. Due to computational limitations, in Table 3, for each word-based attack method, we randomly selected two word-based methods as the target attacks. Overall, ADPMIXUP achieves the best trade-off performance with and without attacks in utilizing the pre-known adversarial knowledge of one attacker to defend another unknown one. We refer readers to Appendix A.4 for detailed results.

|     |                          | (     | Chara | ac → V | Vord |      | Word  | →Cŀ  | arac |
|-----|--------------------------|-------|-------|--------|------|------|-------|------|------|
|     | Attacker                 | Clean | TF    | BAE    | PS   | PW   | Clean | DW   | ТВ   |
| . 5 | CleanOnly                | 91.7  | 46.8  | 45.6   | 50.3 | 56.1 | 91.7  | 58.5 | 60.0 |
| Ž   | AdvOnly                  | 53.1  | 62.0  | 58.2   | 60.8 | 64.7 | 55.7  | 64.9 | 66.4 |
| 3.1 | AdvTrain                 | 89.2  | 56.2  | 51.8   | 56.1 | 65.4 | 89.8  | 62.4 | 62.8 |
| 70  | AdvTrain<br>ModelSoup    | 69.2  | 52.8  | 43.5   | 46.1 | 47.4 | 81.6  | 57.2 | 58.0 |
| 7   | <sup>1</sup> AdapterSoup | 91.4  | 59.8  | 60.1   | 59.6 | 64.4 | 90.6  | 63.1 | 64.2 |
|     | ADPMIXUP                 | 91.8  | 61.6  | 61.5   | 60.7 | 64.4 | 91.6  | 64.5 | 66.1 |
|     | CleanOnly                | 84.0  | 53.5  | 45.8   | 57.4 | 51.1 | 84.0  | 46.0 | 55.0 |
| Ļ   | AdvOnly                  | 50.0  | 63.2  | 65.3   | 65.7 | 65.5 | 61.3  | 63.9 | 63.7 |
| FR  | AdvTrain                 | 82.3  | 56.8  | 52.7   | 56.3 | 59.9 | 81.8  | 57.8 | 60.8 |
| B   | ModelSoup                | 67.4  | 52.0  | 49.0   | 47.2 | 49.6 | 70.0  | 47.9 | 51.0 |
|     | AdapterSoup              | 82.3  | 61.9  | 61.5   | 63.6 | 62.1 | 82.4  | 59.8 | 61.0 |
|     | ADPMIXUP                 | 83.1  | 62.8  | 62.0   | 64.2 | 65.0 | 83.2  | 63.0 | 63.1 |

Table 5: Average Cross Pre-Known Character and Pre-Known Word attack. *In bold means best average performance with and without attack.* 

|         | Attacker    | m=    | =1   | m     | n=2          | m     | 1=3           |
|---------|-------------|-------|------|-------|--------------|-------|---------------|
|         |             | Clean | Adv  | Clean | Adv          | Clean | Adv           |
| æ       | CleanOnly   | 91.7  | 49.7 | 91.7  | 49.7         | 91.7  | 49.7          |
| RoBERTa | AdvOnly     | 55.7  | 65.8 | 55.8  | 66.8         | 55.1  | 68.6          |
| 3E      | AdvTrain    | 89.9  | 60.4 | 90.2  | 61.4         | 86.1  | 64.0          |
| Ş       | ModelSoup   | 81.6  | 53.8 | 67.5  | <b>49.7₩</b> | 60.5  | 46.4 <b>↓</b> |
| -       | AdapterSoup | 90.6  | 64.7 | 87.3  | 62.1         | 76.4  | 59.8 <b>↓</b> |
|         | ADPMIXUP    | 91.6  | 65.7 | 89.6  | 68.0         | 91.6  | <b>69.1↑</b>  |
| _       | CleanOnly   | 84.0  | 49.9 | 84.0  | 49.9         | 84.0  | 49.9          |
| E       | AdvOnly     | 61.1  | 61.4 | 41.5  | 64.0         | 44.3  | 65.4          |
| ERT     | AdvTrain    | 81.4  | 55.0 | 80.0  | 57.2         | 77.8  | 59.3          |
| B       | ModelSoup   | 70.8  | 48.5 | 63.5  | 44.6♥        | 52.9  | 42.6 <b>↓</b> |
|         | AdapterSoup | 82.4  | 59.1 | 76.5  | 56.5♥        | 68.9  | 52.9 <b>↓</b> |
|         | ADPMIXUP    | 83.3  | 60.3 | 80.3  | 60.8         | 83.6  | 63.5          |

Table 6: Cross Attack Evaluation between Word-based methods when knowing more than one adversarial attack. *In bold means best average performance with and without attack.*  $\uparrow \lor \downarrow \downarrow$  denotes the increase/decrease from preceding m pre-known attacks.

**Inter-type settings.** Table 5 shows the model performance when trained on character-based adversarial datasets and evaluated on word-based adversarial datasets, and vice versa. Overall, injecting knowledge of adapters learned from character adversarial perturbations makes better improvement performance on word-based adversarial examples compared to knowledge learned from word-based.

## 6.3 Defend with m>1 Pre-Known Attacks

Table 6 shows the cross-attack evaluations when increasing the number of known adversarial attacks. Analysis #1: ADPMIXUP effectively utilizes pre-known attacks to defend against unknown ones. Increasing the number of pre-known attacks m from 1 to 3 leads to an improvement in robustness for RoBERTa under attacks from 65.8% with

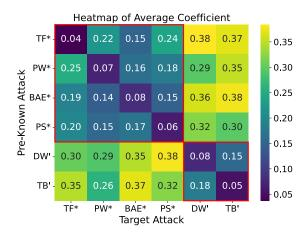


Figure 3: Average coefficient  $\beta$  of ADPMIXUP with m=1 pre-known attack during inference on 100 test examples with RoBERTa against different attack methods. The lower the score, the more the adversarial adapter weight contributes to the mixed models. \* and ' denote word-based and character-based attacks, respectively. Red rectangles denote attacks of the same type (word or character-based).

m=1 to 66.8% and 68.6% with m is equal to 2 and 3, respectively. In addition, ADPMIXUP demonstrates sustained competitive performance on clean data while benefiting from enhanced performance on adversarial datasets when subjected to an increased number of text adversarial attacks. This resilience may be attributed to ADPMIXUP strategy of selecting different weight configurations for the clean and adversarial adapters, effectively harnessing insights from adversarial adapters to boost overall model performance.

Analysis #2: Model generalization decreases when increasing the number of known m attacks. When m increases from 1 to 3, AdvOnly, AdvTrain, ModelSoup, AdapterSoup show a significant drop in model generalization on both RoBERTa and BERT (Table 6). This may stem from adversarial training inducing a shift in data distribution. Adversarial examples often deviate from the statistical distribution of clean data. Consequently, the training process might prioritize learning features and patterns specific to adversarial examples, diverging from the underlying data distribution of clean samples (Goodfellow et al., 2015b).

#### 7 Discussion

**Flexibility.** Compared to the baselines, ADP-MIXUP is able to leverage recent state-of-the-art PEFT methods with superior performance compared to Adapters (Houlsby et al., 2019), such

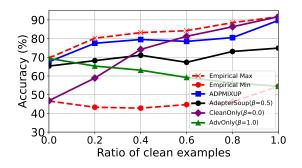


Figure 4: Average model accuracy (clean and adversarial) across 5 domain tasks under m=1 pre-known attack method at various ratios of clean examples.

as LoRA (Hu et al., 2022), AdaMix (Wang et al., 2022). Consequently, ADPMIXUP exhibits modular properties, enabling the defense against new types of adversarial attacks by conveniently training a new adapter corresponding to the specific new attack and subsequently merging them.

Profiling adversarial examples via analyzing  $\beta$ . Fig. 3 shows heatmap of average mixing coefficient  $\beta$  with  $m{=}1$  pre-known attack. For every pre-known attack, we use ADPMIXUP to compute the set of mixing coefficient  $\beta$  to be used during inference on 100 samples generated from 6 types of target attack. Overall, the weights from word-based adversarial adapters contribute more to the final mixed model than the those from character-based adversarial adapters when the target attack is word-based. Similar observations can be made with character-based attacks. In other words, ADP-MIXUP enables interpretable and intuitive characterization of unknown target attacks by attributing them to the suitable set of pre-known attacks.

Empirical min and empirical max. Fig. 4 shows the average accuracy of ADPMIXUP across 5 tasks with m=1 pre-known attack under various ratios of clean examples. For each specific ratio of clean examples, we scan all the the coefficients  $\beta \in [0, 1]$  with step size of 0.1 to find ones that result in the best and the worst performance. AdapterSoup's performance ( $\beta$ =0.5 fixed) remains more stable than CleanOnly ( $\beta$ =0.0 fixed) and AdvOnly ( $\beta$ =1.0 fixed) as the ratio of clean examples increases. However, their performance are very far away from the empirical optimal performance. ADPMIXUP (dynamic  $\beta$ ) automatically finds the suitable coefficient  $\beta$ , achieving much closer per*formance to the empirical optimal*  $\beta$ *. This further* demonstrates the effectiveness of ADPMIXUP's in-

| Method      | Notation                                     | Training               | Space                    | Inference                 |
|-------------|--|------------------------|--------------------------|---------------------------|
| CleanOnly   | $f(x,\theta)$                                | $\mathcal{O}(1)$       | $\mathcal{O}(1)$         | $\mathcal{O}(1)$          |
| AdvOnly     | $f(x, \theta')$                              | $\mathcal{O}(1)$       | $\mathcal{O}(1)$         | $\mathcal{O}(1)$          |
| ModelSoup   | $f(x, \bigcup_{i=1}^m \theta_i)$             | $\mathcal{O}(m)$       | $\mathcal{O}(m)$         | $\mathcal{O}(1)$          |
| AdvTrain    | $f(x, \cup_{i=1}^m \theta_i')$               | $\mathcal{O}(m)$       | $\mathcal{O}(1)$         | $\mathcal{O}(1)$          |
| AdapterSoup | $f(x,\theta_0 \cup_{i=1}^m \nabla \theta_i)$ | $\sim \mathcal{O}(1)$  | $\sim \mathcal{O}(1)$    | $\sim \mathcal{O}(1)$     |
| ADPMIXUP    | $f(x,\theta_0 \cup_{i=1}^n \nabla \theta_i)$ | ${\sim}\mathcal{O}(1)$ | $\sim \! \mathcal{O}(1)$ | $\mathcal{O}(\mathbf{m})$ |

Table 7: Theoretical complexity during training and inference on a single example.  $\theta_i$  represents an individual model. m is the number of pre-known attacks.  $\theta_0$  is the pre-trained weight that is shared across models.  $\nabla \theta_i$  is the adapter trained for task i-th.

tuition and design of using entropy to dynamically calculate the best set of  $\beta$  for robust inference.

Analysis over the dispersion of  $\beta$ . Fig. 4 provided the performance analysis with varied  $\beta$ , demonstrating that such performance varied greatly between  $\beta \in [0.0, 0.5, 1.0]$ . Noticeably, the performance of AdapterSoup is still very far away from the empirical max where we empirically choose the best coefficient  $\beta$  every time. This clearly shows that dynamically choosing during inference is evidently motivated. Furthermore, the mean and variance of the coefficient  $\beta$  when defending against (m=1) Pre-Known Attack (TF) using RoBERTa are  $0.58 \pm 0.39$  for MRPC and  $0.62 \pm 0.36$  for QNLI. These results show the high variance of  $\beta$  is chosen during inference which also underscores the effectiveness of ADPMIXUP in dynamically selecting the optimal  $\beta$ .

Theoretical and empirical computational com**plexity.** Table 7 shows that ADPMIXUP has near optimal complexities in terms of space and training time compared to the baselines due to marginal additional computations required to accommodate madapters. During inference, ADPMIXUP requires  $\mathcal{O}(\mathbf{m})$  complexity to calculate all the mixing coefficients  $\beta$  (Eq. 14). However, in practice, ADP-MIXUP does *not always* need to use all m adapter heads if the input is clean, as there are usually much less number of adversarial examples. Thus, to further reduce the runtime during inference, we can set a threshold on calculated  $\beta$  on the clean adapter head to detect if an input is a potential adversarial example. With coefficient threshold  $\beta$  is set to 0.4, ADPMIXUP has a false negative rate on detecting adversarial examples of 0.25, and the accuracy of ADPMIXUP only drops 2.7% (88.3%  $\to$  85.6%) (Fig. 5). This help reduces the runtime signifi-

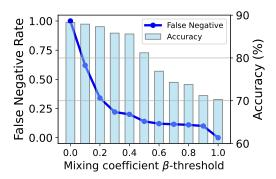


Figure 5: Trade-off between predictive accuracy (*bar*) and false negative rate in detecting adversarial examples (*line*) of ADPMIXUP with RoBERTa, assuming a *conservative* 15% ratio of adversarials out of 1K test inputs.

cantly as it only needs to use all m adapters maximum about 30% of the time. This makes ADP-MIXUP's runtime complexity ( $\sim \mathcal{O}(0.3m)$ ) closer or even better than  $\mathcal{O}(1)$  when  $m{\leq}3$ , making ADP-MIXUP's overall complexity practical in real-life, given that the ratio of adversarial examples can be much less than 15% as used in Fig. 5.

Additional results on the data augmentation **methods.** Although there is a substantial body of work on pre-trained language models (PLMs) with parameter-efficient fine-tuning (PEFT), there is limited research addressing the generalization capabilities and adversarial robustness of PLMs finetuned via PEFT. In this work, we used Adversarial Training (AdvTrain) as a representative method for data augmentation during training. Moreover, in this section, we provide additional experiments using AMDA (Si et al., 2021b), which employs the original MixUp algorithm (Zhang et al., 2018) in Table 8 when defending against Pre-known and Target Attacks. The table shows that, when defending against one Pre-Known Attack (TF), AMDA (Si et al., 2021b) and ADPMIXUP (Ours) achieve the same average performance with and without attack. However, in scenarios of defending against a targeted attack (PS), AMDA cannot effectively utilize the knowledge from the pre-known attack to evaluate unknown attacks, resulting in ADPMIXUP outperforming AMDA by nearly 2\%. Moreover, AMDA is a augmentation method that requires retraining the whole model from the beginning.

#### 8 Conclusion

This work provides a new framework for improving model generalization and robustness of PLMs under adversarial attacks by combining adversarial

|         |             | T     | F→TI | 7           | Т     | $\mathbf{TF} \rightarrow \mathbf{PS}$ |      |  |  |
|---------|-------------|-------|------|-------------|-------|---------------------------------------|------|--|--|
|         | Attacker    | Clean | Adv  | Avg         | Clean | Adv                                   | Avg  |  |  |
| a       | CleanOnly   | 90.0  | 51.1 | 70.6        | 90.0  | 57.2                                  | 73.6 |  |  |
| RoBERTa | AdvOnly     | 68.4  | 68.6 | 68.5        | 68.4  | 63.2                                  | 65.8 |  |  |
| 3E      | ModelSoup   | 87.3  | 53.9 | 70.6        | 87.3  | 57.9                                  | 72.6 |  |  |
| Įο      | AdvTrain    | 87.8  | 64.1 | 76.0        | 87.8  | 60.7                                  | 74.3 |  |  |
| ~       | AdapterSoup | 87.5  | 55.5 | 71.5        | 87.5  | 62.5                                  | 75.0 |  |  |
|         | AMDA        | 90.2  | 68.3 | <b>79.3</b> | 90.2  | 62.5                                  | 76.4 |  |  |
|         | ADPMIXUP    | 89.9  | 68.6 | 79.3        | 89.9  | 64.2                                  | 77.1 |  |  |

Table 8: Model performance when defending against Pre-known attack (TF) and Target attack (PS).

augmentation via Mixup and parameter-efficient fine-tuning via adapters. Our findings highlight the utility of adapters in empowering PLMs to achieve competitive performance in terms of generalization and robustness under both pre-known and unknown adversarial attacks with minimal additional computational complexity. Additionally, ADPMIXUP provides extra interpretability into profiling and analyzing potential adversarial examples in practice.

#### Limitation

Primarily, ADPMIXUP use weight average (Wortsman et al., 2022) to compute the weight of the final mixed model based on the mixing coefficient  $\beta$ . Consequently, future works could investigate the applicability of our findings to these alternative model merging approaches. Furthermore, our exploration focused solely on one BERT and RoBERTa on the natural language understanding tasks. As a result, a valuable avenue for future research would involve extending our analysis to encompass the emerging text generation tasks, particularly within the context of the current transformer-based language model like complex GPT-family models.

## **Broader Impacts and Ethics Statement**

Our research paper advances methods to enhance the security and adversarial robustness of large language models, aiming to safeguard systems against malicious attacks. By fortifying models against seen/unseen adversarial perturbations, this work contributes to building more resilient systems in critical fields such as finance, education, etc. We expect no ethical concerns regarding the artifacts and real-life applications of this work.

## References

- Jiaao Chen, Zichao Yang, and Diyi Yang. 2020. Mixtext: Linguistically-informed interpolation of hidden space for semi-supervised text classification. *ACL*.
- Alexandra Chronopoulou, Matthew E Peters, Alexander Fraser, and Jesse Dodge. 2023. Adaptersoup: Weight averaging to improve generalization of pretrained language models. In *EACL*.
- Jacob Devlin, Ming-Wei Chang, Kenton Lee, and Kristina Toutanova. 2019. BERT: Pre-training of deep bidirectional transformers for language understanding. In *NAACL*.
- Ji Gao, Jack Lanchantin, Mary Lou Soffa, and Yanjun Qi. 2018. Black-box generation of adversarial text sequences to evade deep learning classifiers. In *IEEE* Security and Privacy Workshops.
- Siddhant Garg and Goutham Ramakrishnan. 2020. Bae: Bert-based adversarial examples for text classification. In *EMNLP*.
- Ian J Goodfellow, Jonathon Shlens, and Christian Szegedy. 2015a. Explaining and harnessing adversarial examples. In *ICLR*.
- Ian J Goodfellow, Jonathon Shlens, and Christian Szegedy. 2015b. Explaining and harnessing adversarial examples. *ICLR*.
- Neil Houlsby, Andrei Giurgiu, Stanislaw Jastrzebski, Bruna Morrone, Quentin De Laroussilhe, Andrea Gesmundo, Mona Attariyan, and Sylvain Gelly. 2019. Parameter-efficient transfer learning for nlp. In *ICML*.
- Edward J Hu, Yelong Shen, Phillip Wallis, Zeyuan Allen-Zhu, Yuanzhi Li, Shean Wang, Lu Wang, and Weizhu Chen. 2022. Lora: Low-rank adaptation of large language models. In *ICLR*.
- Pavel Izmailov, Dmitrii Podoprikhin, Timur Garipov, Dmitry Vetrov, and Andrew Gordon Wilson. 2018. Averaging Weights Leads to Wider Optima and Better Generalization. In *UAI*.
- Di Jin, Zhijing Jin, Joey Tianyi Zhou, and Peter Szolovits. 2020. Is BERT really robust? A strong baseline for natural language attack on text classification and entailment. In AAAI.
- Jinfeng Li, Shouling Ji, Tianyu Du, Bo Li, and Ting Wang. 2019. Textbugger: Generating adversarial text against real-world applications. In *Annual Network and Distributed System Security Symposium*.
- Yinhan Liu, Myle Ott, Naman Goyal, Jingfei Du, Mandar Joshi, Danqi Chen, Omer Levy, Mike Lewis, Luke Zettlemoyer, and Veselin Stoyanov. 2019. Roberta: A Robustly Optimized BERT Pretraining approach. In *arXiv*.

- Aleksander Madry, Aleksandar Makelov, Ludwig Schmidt, Dimitris Tsipras, and Adrian Vladu. 2018. Towards deep learning models resistant to adversarial attacks. In *ICLR*.
- Takeru Miyato, Shin-ichi Maeda, Masanori Koyama, and Shin Ishii. 2018. Virtual adversarial training: a regularization method for supervised and semi-supervised learning. In *IEEE transactions on pattern analysis and machine intelligence*.
- Behnam Neyshabur, Hanie Sedghi, and Chiyuan Zhang. 2020. What is being transferred in transfer learning? In *NeurIPS*.
- Tuc Nguyen and Thai Le. 2024. Generalizability of mixture of domain-specific adapters from the lens of signed weight directions and its application to effective model pruning. In *ACL*.
- Jonas Pfeiffer, Aishwarya Kamath, Andreas Rücklé, Kyunghyun Cho, and Iryna Gurevych. 2020. Adapterfusion: Non-destructive task composition for transfer learning. In arXiv.
- Shuhuai Ren, Yihe Deng, Kun He, and Wanxiang Che. 2019. Generating Natural Language Adversarial Examples through Probability Weighted Word Saliency. In *ACL*.
- Chenglei Si, Zhengyan Zhang, Fanchao Qi, Zhiyuan Liu, Yasheng Wang, Qun Liu, and Maosong Sun. 2021a. Better robustness by more coverage: Adversarial and mixup data augmentation for robust finetuning. In *ACL-IJCNLP*.
- Chenglei Si, Zhengyan Zhang, Fanchao Qi, Zhiyuan Liu, Yasheng Wang, Qun Liu, and Maosong Sun. 2021b. Better robustness by more coverage: Adversarial training with mixup augmentation for robust fine-tuning. *ACL*.
- Alex Wang, Amanpreet Singh, Julian Michael, Felix Hill, Omer Levy, and Samuel R Bowman. 2019. Glue: A multi-task benchmark and analysis platform for natural language understanding. In *ICLR*.
- Yaqing Wang, Sahaj Agarwal, Subhabrata Mukherjee, Xiaodong Liu, Jing Gao, Ahmed Hassan Awadallah, and Jianfeng Gao. 2022. AdaMix: Mixture-of-adaptations for parameter-efficient model tuning. In *EMNLP*.
- Mitchell Wortsman, Gabriel Ilharco, Samir Ya Gadre, Rebecca Roelofs, Raphael Gontijo-Lopes, Ari S Morcos, Hongseok Namkoong, Ali Farhadi, Yair Carmon, Simon Kornblith, et al. 2022. Model soups: averaging weights of multiple fine-tuned models improves accuracy without increasing inference time. In *ICML*.
- Cihang Xie, Mingxing Tan, Boqing Gong, Jiang Wang, Alan Yuille, and Quoc V Le. 2019. Adversarial examples improve image recognition. In *arXiv*.

- Han Xu, Xiaorui Liu, Yaxin Li, Anil Jain, and Jiliang Tang. 2021. To be robust or to be fair: Towards fairness in adversarial training. In *ICML*.
- Soyoung Yoon, Gyuwan Kim, and Kyumin Park. 2021. Ssmix: Saliency-based span mixup for text classification. *ACL*.
- Yuan Zang, Fanchao Qi, Chenghao Yang, Zhiyuan Liu, Meng Zhang, Qun Liu, and Maosong Sun. 2020. Word-level textual adversarial attacking as combinatorial optimization. In *ACL*.
- Hongyi Zhang, Moustapha Cisse, Yann N Dauphin, and David Lopez-Paz. 2018. mixup: Beyond empirical risk minimization. In *ICLR*.
- Chen Zhu, Yu Cheng, Zhe Gan, Siqi Sun, Tom Goldstein, and Jingjing Liu. 2020. Freelb: Enhanced adversarial training for natural language understanding. In *ICLR*.

## A Appendix

## A.1 Training details

Tables 9, 10 show detailed hyper-parameter in our experiments.

| Task | learning rate | epoch | train batch size     | eval batch size |  |  |  |  |  |  |  |
|------|---------------|-------|----------------------|-----------------|--|--|--|--|--|--|--|
|      | $BERT_{BASE}$ |       |                      |                 |  |  |  |  |  |  |  |
| MRPC | 2e-5          | 3     | 16                   | 8               |  |  |  |  |  |  |  |
| QNLI | 3e-5          | 5     | 32                   | 8               |  |  |  |  |  |  |  |
| RTE  | 2e-5          | 3     | 16                   | 8               |  |  |  |  |  |  |  |
| SST2 | 2e-5          | 3     | 32                   | 8               |  |  |  |  |  |  |  |
| IMDB | 5e-5          | 5     | 16                   | 8               |  |  |  |  |  |  |  |
|      |               | RoBE  | RTa <sub>LARGE</sub> |                 |  |  |  |  |  |  |  |
| MRPC | 3e-5          | 10    | 32                   | 16              |  |  |  |  |  |  |  |
| QNLI | 2e-4          | 5     | 32                   | 16              |  |  |  |  |  |  |  |
| RTE  | 3e-5          | 10    | 32                   | 16              |  |  |  |  |  |  |  |
| SST2 | 2e-5          | 5     | 32                   | 16              |  |  |  |  |  |  |  |
| IMDB | 5e-5          | 5     | 32                   | 16              |  |  |  |  |  |  |  |

Table 9: Hyperparameter configurations for fully finetuning on various tasks.

| Task | learning<br>rate     | epoch | batch size           | warmup | weight<br>decay | adapter<br>size |  |  |  |  |  |
|------|----------------------|-------|----------------------|--------|-----------------|-----------------|--|--|--|--|--|
|      | BERT <sub>BASE</sub> |       |                      |        |                 |                 |  |  |  |  |  |
| MRPC | 4e-4                 | 5     | 32                   | 0.06   | 0.1             | 256             |  |  |  |  |  |
| QNLI | 4e-4                 | 20    | 32                   | 0.06   | 0.1             | 256             |  |  |  |  |  |
| RTE  | 4e-4                 | 5     | 32                   | 0.06   | 0.1             | 256             |  |  |  |  |  |
| SST2 | 4e-4                 | 10    | 32                   | 0.06   | 0.1             | 256             |  |  |  |  |  |
| IMDB | 4e-4                 | 5     | 32                   | 0.06   | 0.1             | 256             |  |  |  |  |  |
|      |                      | Re    | oBERTa <sub>la</sub> | RGE    |                 |                 |  |  |  |  |  |
| MRPC | 3e-4                 | 5     | 64                   | 0.6    | 0.1             | 64              |  |  |  |  |  |
| QNLI | 3e-4                 | 20    | 64                   | 0.6    | 0.1             | 64              |  |  |  |  |  |
| RTE  | 3e-4                 | 5     | 64                   | 0.6    | 0.1             | 64              |  |  |  |  |  |
| SST2 | 3e-4                 | 10    | 64                   | 0.6    | 0.1             | 64              |  |  |  |  |  |
| IMDB | 3e-4                 | 5     | 64                   | 0.6    | 0.1             | 64              |  |  |  |  |  |

Table 10: Hyperparameter configurations for adapter finetuning on various tasks.

#### A.2 TextAttack configuration

For the *TextFooler (TF)* attack, we set the minimum embedding cosine similarity between a word and its synonyms as 0.85, and the minimum Universal Sentence Encoder (USE) similarity is 0.84. For the *BAE* word-based attack, we set the threshold for cosine similarity of USE as 0.94, and the window size is 15. For the *PS* we set the maximum number of iteration times to 10 and the population size to 60. For the *DeepWordBug (DW)*, we set the maximum difference in edit distance to a constant 30 for each sample. For the *TextBugger (TB)*, we set top-5 nearest neighbors in a context-aware word

vector space, and the semantic similarity threshold for USE is set as 0.8.

## A.3 Detailed evaluation results

Table 11, 12 show detailed results on the generalization and adversarial robustness of RoBERTa, BERT.

#### A.4 Detailed cross attack evaluation

**Average cross-attack evaluation.** Table 13 and 14 show average cross-attack evaluation from wordbase to character-base and vice versa.

From word-based to character-based attack. Table 15, 16 show detailed cross evaluation from word-based to character-based attack of RoBERTa and BERT.

From character-based to word-based attack. Table 17, 18, 19, 20 show detailed cross evaluation from character-based to word-based attack of RoBERTa and BERT.

**Between word-based attacks.** Tables 21, 22, 23, 24 show detailed cross attack evaluations between word-based methods on RoBERTa, BERT.

**Between character-based attacks.** Tables 25, 26, 27 and 28 show detailed cross-attack evaluations between Word-based methods on RoBERTa, BERT.

# A.5 Detailed cross attack evaluation when know m>1 adversarial attacks

Tables from 29 to 32 show average model generalization and adversarial robustness across tasks when utilized in more than 1 adversarial attack.

|            | MI    | RPC    | Q1    | NLI    | R'    | TE     | SS    | ST2    | IM    | DB     |
|------------|-------|--------|-------|--------|-------|--------|-------|--------|-------|--------|
| Methods    | Clean | Attack |
| TextFooler |       |        |       |        |       |        |       |        |       |        |
| CleanOnly  | 90.0  | 51.1   | 94.8  | 56.0   | 85.2  | 33.6   | 95.9  | 42.4   | 92.5  | 50.8   |
| AdvOnly    | 68.4  | 68.6   | 49.4  | 66.4   | 52.7  | 76.2   | 51.0  | 59.0   | 51.1  | 76.9   |
| AdvTrain   | 87.8  | 64.1   | 92.0  | 64.4   | 84.5  | 62.7   | 95.2  | 56.5   | 90.6  | 75.7   |
| ModelSoup  | 87.3  | 53.9   | 67.0  | 65.0   | 85.1  | 56.8   | 94.8  | 51.5   | 89.2  | 67.7   |
| ADPMIXUP   | 89.9  | 68.6   | 94.4  | 66.7   | 85.0  | 76.6   | 96.3  | 58.9   | 92.6  | 76.8   |
| PW         |       |        |       |        |       |        |       |        |       |        |
| CleanOnly  | 90.0  | 60.3   | 94.8  | 63.2   | 85.2  | 35.4   | 95.9  | 67.7   | 92.5  | 54.1   |
| AdvOnly    | 68.2  | 67.4   | 52.9  | 88.6   | 51.3  | 72.6   | 50.9  | 74.6   | 54.6  | 90.8   |
| AdvTrain   | 87.3  | 66.8   | 92.2  | 79.1   | 82.9  | 63.7   | 95.3  | 74.2   | 89.1  | 68.4   |
| ModelSoup  | 71.1  | 66.1   | 93.7  | 74.8   | 62.5  | 62.1   | 95.4  | 51.5   | 89.6  | 60.7   |
| ADPMIXUP   | 89.3  | 67.9   | 94.7  | 82.4   | 85.1  | 71.9   | 95.8  | 74.7   | 92.5  | 84.3   |
| BAE        |       |        |       |        |       |        |       |        |       |        |
| CleanOnly  | 90.0  | 55.5   | 94.8  | 50.9   | 85.2  | 39.4   | 95.9  | 29.3   | 92.5  | 52.9   |
| AdvOnly    | 68.4  | 65.8   | 51.5  | 60.4   | 51.3  | 69.1   | 40.7  | 67.2   | 53.0  | 91.2   |
| AdvTrain   | 88.7  | 60.1   | 94.1  | 58.0   | 79.1  | 62.0   | 94.2  | 55.2   | 91.3  | 70.2   |
| ModelSoup  | 72.1  | 62.3   | 88.8  | 56.6   | 75.3  | 61.4   | 90.1  | 51.3   | 86.9  | 65.3   |
| ADPMIXUP   | 89.4  | 65.1   | 94.5  | 61.6   | 84.9  | 68.3   | 96.4  | 66.8   | 92.9  | 86.3   |
| PS         |       |        |       |        |       |        |       |        |       |        |
| CleanOnly  | 90.0  | 57.2   | 94.8  | 60.6   | 85.2  | 37.8   | 95.9  | 42.4   | 92.5  | 53.4   |
| AdvOnly    | 68.4  | 63.2   | 77.2  | 67.2   | 52.3  | 70.4   | 49.7  | 69.0   | 50.2  | 90.9   |
| AdvTrain   | 88.3  | 60.4   | 93.3  | 65.5   | 81.6  | 66.7   | 96.6  | 65.5   | 90.8  | 72.3   |
| ModelSoup  | 70.1  | 56.2   | 87.2  | 60.9   | 58.5  | 62.2   | 85.1  | 41.5   | 82.4  | 67.2   |
| ADPMIXUP   | 89.3  | 62.9   | 94.6  | 68.2   | 85.8  | 69.5   | 96.6  | 68.9   | 92.8  | 81.3   |
| DeepWordB  | ug    |        |       |        |       |        |       |        |       |        |
| CleanOnly  | 90.0  | 66.3   | 94.8  | 65.8   | 85.2  | 52.7   | 95.9  | 52.6   | 92.5  | 55.1   |
| AdvOnly    | 66.4  | 76.3   | 55.4  | 73.1   | 51.6  | 73.6   | 39.9  | 79.9   | 50.0  | 93.2   |
| AdvTrain   | 88.5  | 70.2   | 93.3  | 68.0   | 79.4  | 66.7   | 93.9  | 73.5   | 91.7  | 78.6   |
| ModelSoup  | 68.4  | 70.0   | 61.0  | 64.8   | 55.6  | 67.7   | 84.6  | 62.3   | 78.0  | 69.6   |
| ADPMIXUP   | 90.6  | 75.9   | 94.7  | 71.3   | 84.9  | 71.9   | 96.5  | 78.9   | 92.4  | 84.2   |
| TextBugger |       |        |       |        |       |        |       |        |       |        |
| CleanOnly  | 90.0  | 65.8   | 94.8  | 65.5   | 85.2  | 47.3   | 95.9  | 60.3   | 92.5  | 61.0   |
| AdvOnly    | 62.5  | 79.2   | 50.2  | 79.1   | 52.7  | 71.9   | 50.9  | 71.4   | 51.2  | 89.0   |
| AdvTrain   | 88.2  | 73.2   | 94.5  | 72.2   | 80.9  | 67.3   | 90.7  | 69.6   | 90.9  | 76.3   |
| ModelSoup  | 77.2  | 55.7   | 56.4  | 73.2   | 61.0  | 58.9   | 75.2  | 55.0   | 74.6  | 70.2   |
| ADPMIXUP   | 89.7  | 77.5   | 95.2  | 78.6   | 85.0  | 70.9   | 96.3  | 70.9   | 92.4  | 85.4   |

Table 11: Detailed model performance of independent clean and adversarial training, traditional adversarial training with RoBERTa under TF, and PW textual attack.

|            | MI    | RPC    | Ql    | NLI    | R     | TE     | SS    | ST2    | IM    | IDB    |
|------------|-------|--------|-------|--------|-------|--------|-------|--------|-------|--------|
| Methods    | Clean | Attack |
| TextFooler |       |        |       |        |       |        |       |        |       |        |
| CleanOnly  | 83.3  | 64.8   | 90.5  | 62.9   | 65.0  | 35.1   | 92.5  | 52.5   | 88.9  | 52.0   |
| AdvOnly    | 35.6  | 66.9   | 75.3  | 88.9   | 46.9  | 58.7   | 23.6  | 68.6   | 60.1  | 87.3   |
| AdvTrain   | 78.7  | 68.9   | 86.8  | 73.2   | 62.1  | 46.6   | 92.5  | 67.9   | 86.7  | 55.5   |
| ModelSoup  | 68.5  | 57.9   | 76.6  | 62.4   | 54.5  | 40.9   | 83.2  | 55.9   | 68.9  | 59.4   |
| AdpMixup   | 82.1  | 68.0   | 89.6  | 84.2   | 64.1  | 55.3   | 92.3  | 67.9   | 87.9  | 83.2   |
| PW         |       |        |       |        |       |        |       |        |       |        |
| CleanOnly  | 83.3  | 60.5   | 90.5  | 59.8   | 65.0  | 39.5   | 92.5  | 40.2   | 88.9  | 55.6   |
| AdvOnly    | 54.7  | 74.4   | 76.6  | 93.2   | 46.2  | 56.7   | 19.3  | 82.6   | 58.5  | 84.3   |
| AdvTrain   | 78.9  | 70.9   | 85.3  | 73.3   | 59.9  | 50.4   | 90.5  | 72.3   | 87.9  | 65.6   |
| ModelSoup  | 65.4  | 68.3   | 79.8  | 73.2   | 55.3  | 51.6   | 81.7  | 63.4   | 68.4  | 57.2   |
| ADPMIXUP   | 81.2  | 72.0   | 88.3  | 84.5   | 63.6  | 55.3   | 91.7  | 77.1   | 88.2  | 73.6   |
| BAE        |       |        |       |        |       |        |       |        |       |        |
| CleanOnly  | 83.3  | 60.8   | 90.5  | 53.1   | 65.0  | 37.9   | 92.5  | 27.7   | 88.9  | 49.6   |
| AdvOnly    | 78.7  | 65.8   | 87.6  | 59.5   | 59.6  | 56.7   | 88.0  | 35.5   | 55.6  | 81.4   |
| AdvTrain   | 79.7  | 66.4   | 90.2  | 56.8   | 63.2  | 53.6   | 91.7  | 35.1   | 88.7  | 60.1   |
| ModelSoup  | 71.7  | 60.1   | 68.8  | 40.1   | 53.1  | 40.2   | 86.4  | 31.3   | 53.6  | 50.8   |
| ADPMIXUP   | 82.0  | 67.3   | 90.2  | 58.2   | 64.6  | 55.1   | 92.1  | 38.5   | 88.6  | 72.8   |
| PS         |       |        |       |        |       |        |       |        |       |        |
| CleanOnly  | 83.3  | 56.6   | 90.5  | 64.9   | 65.0  | 33.9   | 92.5  | 40.4   | 88.9  | 51.3   |
| AdvOnly    | 76.5  | 78.2   | 79.2  | 64.4   | 60.6  | 44.8   | 86.4  | 57.1   | 55.8  | 78.9   |
| AdvTrain   | 80.4  | 71.9   | 89.5  | 67.4   | 63.5  | 41.4   | 93.0  | 59.3   | 85.8  | 65.2   |
| ModelSoup  | 71.0  | 68.6   | 83.3  | 59.4   | 52.7  | 37.2   | 85.6  | 48.7   | 72.3  | 61.3   |
| ADPMIXUP   | 81.3  | 75.2   | 90.4  | 65.3   | 64.7  | 43.5   | 92.1  | 57.1   | 87.8  | 73.5   |
| DeepWordB  |       |        |       |        |       |        |       |        |       |        |
| CleanOnly  | 83.3  | 51.3   | 90.5  | 52.5   | 65.0  | 33.6   | 92.5  | 40.3   | 88.9  | 52.2   |
| AdvOnly    | 75.2  | 75.4   | 50.8  | 71.8   | 54.5  | 66.4   | 47.4  | 67.0   | 58.9  | 75.3   |
| AdvTrain   | 81.6  | 67.7   | 90.6  | 62.9   | 61.4  | 56.3   | 91.0  | 63.5   | 87.2  | 71.1   |
| ModelSoup  | 68.9  | 53.0   | 76.9  | 53.0   | 54.5  | 58.4   | 86.4  | 48.3   | 52.6  | 60.9   |
| ADPMIXUP   | 82.4  | 72.5   | 89.3  | 68.2   | 63.1  | 64.3   | 91.4  | 66.0   | 88.0  | 74.1   |
| TextBugger |       |        |       |        |       |        |       |        |       |        |
| CleanOnly  | 83.3  | 66.0   | 90.5  | 62.0   | 65.0  | 37.8   | 92.5  | 50.9   | 88.9  | 59.3   |
| AdvOnly    | 38.7  | 76.0   | 52.1  | 69.0   | 45.1  | 65.7   | 23.2  | 76.6   | 53.9  | 88.8   |
| AdvTrain   | 80.6  | 73.3   | 90.4  | 67.8   | 57.8  | 54.2   | 93.5  | 70.0   | 88.7  | 82.3   |
| ModelSoup  | 70.3  | 66.0   | 81.5  | 59.4   | 54.5  | 55.3   | 74.9  | 46.6   | 53.3  | 73.2   |
| ADPMIXUP   | 82.0  | 74.7   | 90.1  | 68.0   | 63.5  | 63.3   | 92.6  | 74.1   | 88.5  | 84.4   |

Table 12: Model performance of independent clean and adversarial training, traditional adversarial training with BERT under TF, and PW textual attack.

|    | Attacker              | $TF \rightarrow$ | DW   | TF-   | тв   | $BA \rightarrow$ | DW   | BA-   | →TB  | $PS \rightarrow$ | DW   | PS-   | тв   | PW-   | DW   | PW-   | →TB  |
|----|-----------------------|------------------|------|-------|------|------------------|------|-------|------|------------------|------|-------|------|-------|------|-------|------|
|    | Method                | Clean            | Adv  | Clean | Adv  | Clean            | Adv  | Clean | Adv  | Clean            | Adv  | Clean | Adv  | Clean | Adv  | Clean | Adv  |
| ä  | CleanOnly             | 91.7             | 58.5 | 91.7  | 60.0 | 91.7             | 58.5 | 91.7  | 60.0 | 91.7             | 58.5 | 91.7  | 60.0 | 91.7  | 58.5 | 91.7  | 60.0 |
| 8  | AdvOnly               |                  | 68.0 | 54.5  | 67.1 | 53.0             | 63.3 | 53.0  | 61.5 | 59.6             | 65.7 | 59.6  | 67.5 | 55.6  | 62.5 | 55.6  | 69.3 |
| 3E | AdvTrain<br>ModelSoup | 90.0             | 64.7 | 90.0  | 63.2 | 89.5             | 61.4 | 89.5  | 58.5 | 90.1             | 63.0 | 90.1  | 63.8 | 89.4  | 60.3 | 89.4  | 65.8 |
| 70 | ModelSoup             | 84.7             | 59.7 | 84.7  | 59.2 | 82.6             | 57.4 | 82.6  | 52.6 | 76.7             | 57.0 | 76.7  | 58.9 | 82.5  | 54.6 | 82.5  | 61.1 |
| Y  | ADPMIXUP              | 91.6             | 66.4 | 91.6  | 65.9 | 91.6             | 64.0 | 91.6  | 62.6 | 91.8             | 65.6 | 91.8  | 67.0 | 91.5  | 62.0 | 91.5  | 69.0 |
| _  | CleanOnly             | 84.0             | 46.0 | 84.0  | 55.0 | 84.0             | 46.0 | 84.0  | 55.0 | 84.0             | 46.0 | 84.0  | 55.0 | 84.0  | 46.0 | 84.0  | 55.0 |
| L  | AdvOnly               | 48.3             | 64.5 | 48.3  | 63.8 | 73.9             | 56.3 | 73.9  | 56.8 | 71.7             | 61.1 | 71.7  | 62.3 | 51.1  | 73.5 | 51.1  | 71.8 |
| ER | AdvTrain              | 81.4             | 57.6 | 81.4  | 60.9 | 82.7             | 52.5 | 82.7  | 53.6 | 82.4             | 55.5 | 82.4  | 60.5 | 80.5  | 65.6 | 80.5  | 68.1 |
| B  | ModelSoup             | 70.3             | 48.5 | 70.3  | 54.3 | 66.7             | 41.9 | 66.7  | 41.5 | 73.0             | 47.6 | 73.0  | 50.1 | 70.1  | 53.5 | 70.1  | 58.2 |
|    | ADPMIXUP              |                  | 63.1 | 83.2  | 63.0 | 83.5             | 55.1 | 83.5  | 55.8 | 83.3             | 61.1 | 83.3  | 62.1 | 82.6  | 72.6 | 82.6  | 71.3 |

Table 13: Cross attack evaluation from word-based to character-based methods

|    | Attacker             | DW-   | →TF  | $DW \rightarrow$ | BAE  | DW-   | →PS  | DW-   | →PW  | TB-   | →TF  | $TB \rightarrow$ | BAE  | ТВ-   | →PS  | TB-   | ₽W   |
|----|----------------------|-------|------|------------------|------|-------|------|-------|------|-------|------|------------------|------|-------|------|-------|------|
|    | Method               | Clean | Adv  | Clean            | Adv  | Clean | Adv  | Clean | Adv  | Clean | Adv  | Clean            | Adv  | Clean | Adv  | Clean | Adv  |
| ä  | CleanOnly<br>AdvOnly |       |      | 91.7             |      |       |      |       |      |       |      |                  |      |       |      |       |      |
| RI | AdvOnly              | 52.7  | 62.7 | 52.7             | 60.2 | 52.7  | 62.3 | 52.7  | 66.0 | 53.5  | 61.3 | 53.5             | 56.1 | 53.5  | 59.3 | 53.5  | 63.4 |
| 3E | AdvTrain             | 89.4  | 56.4 | 89.4             | 51.5 | 89.4  | 54.7 | 89.4  | 61.4 | 89.0  | 56.0 | 89.0             | 52.1 | 89.0  | 57.4 | 89.0  | 59.4 |
| 70 | ModelSoup            | 69.5  | 53.5 | 69.5             | 44.9 | 69.5  | 46.2 | 69.5  | 44.3 | 68.9  | 52.0 | 68.9             | 42.0 | 68.9  | 46.0 | 68.9  | 50.5 |
| ¥  | ADPMIXUP             | 91.8  | 61.5 | 91.8             | 62.1 | 91.8  | 62.4 | 91.8  | 65.7 | 91.7  | 61.6 | 91.7             | 60.9 | 91.7  | 59.8 | 91.7  | 63.1 |
|    | CleanOnly            |       |      | 84.0             |      |       |      |       |      |       |      |                  |      |       |      |       |      |
| L  | AdvOnly<br>AdvTrain  | 57.4  | 63.3 | 57.4             | 64.8 | 57.4  | 66.9 | 57.4  | 66.2 | 42.6  | 63.0 | 42.6             | 65.7 | 42.6  | 64.5 | 42.6  | 64.8 |
| ER | AdvTrain             | 82.4  | 56.7 | 82.4             | 52.1 | 82.4  | 56.6 | 82.4  | 60.5 | 82.2  | 56.8 | 82.2             | 53.2 | 82.2  | 55.9 | 82.2  | 59.2 |
| B  | ModelSoup            | 67.9  | 54.8 | 67.9             | 49.8 | 67.9  | 47.1 | 67.9  | 50.0 | 66.9  | 49.2 | 66.9             | 48.2 | 66.9  | 47.3 | 66.9  | 49.2 |
|    | ADPMIXUP             | 82.8  | 63.5 | 82.8             | 61.3 | 82.8  | 66.0 | 82.8  | 66.5 | 83.3  | 62.0 | 83.3             | 62.7 | 83.3  | 62.3 | 83.3  | 63.5 |

Table 14: Cross attack evaluation from character-based to word-based methods

| Methods      |       |      |       | D    | eepW  | ordB | ug    |      |       |      |       |      |       | -    | <b>FextB</b> | ugge | r     |      |       |       |
|--------------|-------|------|-------|------|-------|------|-------|------|-------|------|-------|------|-------|------|--------------|------|-------|------|-------|-------|
| 1,10,110,005 | MR    | PC   | QN    | ILI  | RT    | E    | SS    | Т2   | IM    | DB   | MR    | PC   | QN    | LI   | RT           | Έ    | SS    | Т2   | IM    | DB    |
|              | Clean | Adv  | Clean | Adv  | Clean | Adv  | Clean | Adv  | Clear | Adv  | Clean | Adv  | Clean | Adv  | Clean        | Adv  | Clean | Adv  | Clear | ı Adv |
| CleanOnly    | 90.0  | 66.3 | 94.8  | 65.8 | 85.2  | 52.7 | 95.9  | 52.6 | 92.5  | 55.1 | 90.0  | 65.8 | 94.8  | 65.5 | 85.2         | 47.3 | 95.9  | 60.3 | 92.5  | 61.0  |
| Clean + Tex  | tFool | er   |       |      |       |      |       |      |       |      |       |      |       |      |              |      |       |      |       |       |
| AdvOnly      | 68.4  | 70.0 | 49.4  | 66.6 | 52.7  | 67.7 | 51.0  | 60.8 | 51.1  | 74.9 | 68.4  | 72.6 | 49.4  | 67.0 | 52.7         | 64.3 | 51.0  | 56.5 | 51.1  | 75.3  |
| AdvTrain     | 87.8  | 68.5 | 92.0  | 64.9 | 84.5  | 66.2 | 95.2  | 59.2 | 90.6  | 64.8 | 87.8  | 70.4 | 92.0  | 64.0 | 84.5         | 57.6 | 95.2  | 53.2 | 90.6  | 70.9  |
| ModelSoup    | 87.3  | 64.2 | 67.0  | 60.6 | 85.1  | 61.7 | 94.8  | 52.8 | 89.2  | 59.2 | 87.3  | 67.5 | 67.0  | 62.0 | 85.1         | 54.3 | 94.8  | 50.4 | 89.2  | 62.0  |
| ADPMIXUP     | 89.9  | 70.3 | 94.4  | 66.5 | 85.0  | 67.7 | 96.3  | 59.5 | 92.6  | 68.2 | 89.9  | 69.4 | 94.4  | 67.3 | 85.0         | 64.3 | 96.3  | 55.0 | 92.6  | 73.6  |
| Clean + BA   | E     |      |       |      |       |      |       |      |       |      |       |      |       |      |              |      |       |      |       |       |
| AdvOnly      | 68.4  | 70.0 | 51.5  | 68.8 | 51.3  | 66.7 | 40.7  | 53.9 | 53.0  | 57.3 | 68.4  | 72.6 | 51.5  | 65.7 | 51.3         | 60.7 | 40.7  | 52.5 | 53.0  | 56.2  |
| AdvTrain     | 88.7  | 68.9 | 94.1  | 67.8 | 79.1  | 64.7 | 94.2  | 50.8 | 91.3  | 54.7 | 88.7  | 70.2 | 94.1  | 62.6 | 79.1         | 57.6 | 94.2  | 50.1 | 91.3  | 52.1  |
| ModelSoup    | 72.1  | 63.7 | 88.8  | 63.5 | 75.3  | 62.2 | 90.1  | 47.5 | 86.9  | 50.1 | 72.1  | 65.8 | 88.8  | 50.6 | 75.2         | 51.6 | 90.1  | 47.2 | 86.9  | 48.0  |
| ADPMIXUP     | 89.4  | 70.7 | 94.5  | 68.4 | 84.9  | 68.0 | 96.4  | 56.1 | 92.9  | 56.9 | 89.4  | 71.8 | 94.5  | 66.4 | 84.9         | 64.5 | 96.4  | 53.1 | 92.9  | 56.1  |
| Clean + PS   |       |      |       |      |       |      |       |      |       |      |       |      |       |      |              |      |       |      |       |       |
| AdvOnly      | 68.4  | 70.0 | 77.2  | 73.7 | 52.3  | 66.2 | 49.7  | 65.5 | 50.2  | 53.2 | 68.4  | 72.6 | 77.2  | 75.4 | 52.3         | 64.3 | 49.7  | 65.9 | 50.2  | 59.2  |
| AdvTrain     | 88.3  | 67.5 | 93.3  | 69.3 | 81.6  | 63.7 | 96.6  | 63.3 | 90.8  | 51.3 | 88.3  | 70.1 | 93.3  | 70.8 | 81.6         | 58.0 | 96.6  | 63.0 | 90.8  | 57.0  |
| ModelSoup    | 70.1  | 60.0 | 87.2  | 60.5 | 58.5  | 60.2 | 85.1  | 57.0 | 82.4  | 47.5 | 70.1  | 62.1 | 87.2  | 68.8 | 58.5         | 53.4 | 85.1  | 58.8 | 82.4  | 51.3  |
| ADPMIXUP     | 89.3  | 68.9 | 94.6  | 72.8 | 85.8  | 68.1 | 96.6  | 65.0 | 92.8  | 53.0 | 89.3  | 71.4 | 94.6  | 75.3 | 85.8         | 64.6 | 96.6  | 64.9 | 92.8  | 58.9  |
| Clean + PW   | 7     |      |       |      |       |      |       |      |       |      |       |      |       |      |              |      |       |      |       |       |
| AdvOnly      | 68.2  | 70.0 | 52.9  | 56.5 | 51.3  | 68.7 | 50.9  | 60.8 | 54.6  | 56.3 | 68.2  | 2.6  | 52.9  | 85.7 | 51.3         | 62.9 | 50.9  | 61.9 | 54.6  | 63.2  |
| AdvTrain     | 87.3  | 67.0 | 92.2  | 54.3 | 82.9  | 67.7 | 95.3  | 58.2 | 89.1  | 54.1 | 87.3  | 71.7 | 92.2  | 83.3 | 82.9         | 60.3 | 95.3  | 57.0 | 89.1  | 56.8  |
| ModelSoup    | 71.1  | 66.3 | 93.7  | 45.9 | 62.5  | 63.2 | 95.4  | 50.6 | 89.6  | 46.8 | 71.1  | 69.2 | 93.7  | 76.0 | 62.5         | 55.4 | 95.4  | 52.5 | 89.6  | 52.6  |
| ADPMIXUP     |       |      |       |      |       |      |       |      |       |      |       |      |       |      |              |      |       |      |       |       |

Table 15: Cross evaluation (from word-based to character-based) with RoBERTa

| Methods     |       |      |       | D    | eepW  | ordB | ıg    |      |       |      |       |      |       | 7    | ГextВ | ugge | r     |      |       |       |
|-------------|-------|------|-------|------|-------|------|-------|------|-------|------|-------|------|-------|------|-------|------|-------|------|-------|-------|
| -1          | MR    | PC   | QN    | ILI  | RT    | E    | SS'   | T2   | IM    | DB   | MR    | PC   | QN    | LI   | RT    | Έ    | SS    | T2   | IM    | DB    |
|             | Clean | Adv  | Clean | Adv  | Clear | Adv  | Clean | Adv  | Clear | n Adv |
| CleanOnly   | 83.3  | 51.3 | 90.5  | 52.5 | 65.0  | 33.6 | 92.5  | 40.3 | 88.9  | 52.2 | 83.3  | 66.0 | 90.5  | 62.0 | 65.0  | 37.8 | 92.5  | 50.9 | 88.9  | 59.3  |
| Clean + Tex | tFool | er   |       |      |       |      |       |      |       |      |       |      |       |      |       |      |       |      |       |       |
| AdvOnly     | 35.6  | 78.6 | 75.3  | 61.4 | 46.9  | 58.0 | 23.6  | 64.6 | 60.1  | 59.9 | 35.6  | 75.8 | 75.3  | 62.3 | 46.9  | 53.8 | 23.6  | 60.4 | 60.1  | 66.9  |
| AdvTrain    | 78.7  | 74.2 | 86.8  | 58.4 | 62.1  | 50.0 | 92.5  | 48.7 | 86.7  | 56.7 | 78.7  | 74.1 | 86.8  | 57.8 | 62.1  | 51.0 | 92.5  | 57.9 | 86.7  | 63.8  |
| ModelSoup   | 68.5  | 64.5 | 76.6  | 53.5 | 54.5  | 42.9 | 83.2  | 32.8 | 68.9  | 48.7 | 68.5  | 71.3 | 76.6  | 54.2 | 54.5  | 46.6 | 83.2  | 43.8 | 68.9  | 55.6  |
| ADPMIXUP    | 82.1  | 76.9 | 89.6  | 60.2 | 64.1  | 56.8 | 92.3  | 62.4 | 87.9  | 59.0 | 82.1  | 75.3 | 89.6  | 61.3 | 64.1  | 53.1 | 92.3  | 59.3 | 87.9  | 65.8  |
| Clean + BA  | E     |      |       |      |       |      |       |      |       |      |       |      |       |      |       |      |       |      |       |       |
| AdvOnly     | 78.7  | 69.6 | 87.6  | 49.0 | 59.6  | 59.7 | 88.0  | 46.6 | 55.6  | 56.4 | 78.7  | 64.9 | 87.6  | 44.8 | 59.6  | 59.4 | 88.0  | 48.1 | 55.6  | 66.9  |
| AdvTrain    | 79.7  | 68.7 | 90.2  | 44.2 | 63.2  | 49.6 | 91.7  | 45.4 | 88.7  | 54.4 | 79.7  | 62.5 | 90.2  | 41.6 | 63.2  | 53.0 | 91.7  | 45.9 | 88.7  | 64.8  |
| ModelSoup   | 71.7  | 58.6 | 68.8  | 40.7 | 53.1  | 35.7 | 86.4  | 32.1 | 53.6  | 42.5 | 71.7  | 45.5 | 68.8  | 35.4 | 53.1  | 38.2 | 86.4  | 42.8 | 53.6  | 45.8  |
| ADPMIXUP    | 82.0  | 69.2 | 90.2  | 48.7 | 64.6  | 55.3 | 92.1  | 46.4 | 88.6  | 55.9 | 82.0  | 64.0 | 90.2  | 44.5 | 64.6  | 57.1 | 92.1  | 47.0 | 88.6  | 66.3  |
| Clean + PS  |       |      |       |      |       |      |       |      |       |      |       |      |       |      |       |      |       |      |       |       |
| AdvOnly     | 76.5  | 79.7 | 79.2  | 58.7 | 60.6  | 53.8 | 86.4  | 55.8 | 55.8  | 57.3 | 76.5  | 74.4 | 79.2  | 59.3 | 60.6  | 52.2 | 86.4  | 59.2 | 55.8  | 66.5  |
| AdvTrain    | 80.4  | 74.2 | 89.5  | 55.3 | 63.5  | 47.5 | 93.0  | 47.5 | 85.8  | 53.1 | 80.4  | 74.4 | 89.5  | 56.4 | 63.5  | 51.4 | 93.0  | 56.7 | 85.8  | 63.8  |
| ModelSoup   | 71.0  | 78.0 | 83.3  | 51.5 | 52.7  | 32.4 | 85.6  | 31.9 | 72.3  | 44.2 | 71.0  | 64.7 | 83.3  | 58.5 | 52.7  | 35.5 | 85.6  | 42.6 | 72.3  | 49.3  |
| ADPMIXUP    | 81.3  | 79.5 | 90.4  | 57.9 | 64.7  | 54.6 | 92.1  | 56.3 | 87.8  | 57.1 | 81.3  | 73.9 | 90.4  | 59.0 | 64.7  | 52.1 | 92.1  | 59.0 | 87.8  | 66.3  |
| Clean + PW  | 7     |      |       |      |       |      |       |      |       |      |       |      |       |      |       |      |       |      |       |       |
| AdvOnly     | 54.7  | 79.4 | 76.6  | 86.6 | 46.2  | 59.7 | 19.3  | 73.8 | 58.5  | 68.2 | 54.7  | 74.7 | 76.6  | 85.9 | 46.2  | 56.2 | 19.3  | 66.4 | 58.5  | 75.7  |
| AdvTrain    | 78.9  | 74.8 | 85.3  | 83.9 | 59.9  | 48.3 | 90.5  | 56.4 | 87.9  | 64.8 | 78.9  | 72.1 | 85.3  | 86.5 | 59.9  | 51.0 | 90.5  | 59.6 | 87.9  | 71.4  |
| ModelSoup   | 65.4  | 76.8 | 79.8  | 68.8 | 55.3  | 37.8 | 81.7  | 38.2 | 68.4  | 45.8 | 65.4  | 73.8 | 79.8  | 73.4 | 55.3  | 41.3 | 81.7  | 49.1 | 68.4  | 53.5  |
| ADPMIXUP    |       |      |       |      |       |      |       |      |       |      |       |      |       |      |       |      |       |      |       |       |

Table 16: Cross Attack evaluation (from word-based to character-based) with BERT

| Methods    |       |      |       |      | T     | F    |       |      |       |      |       |      |       |      | BA    | E    |       |      |       |       |
|------------|-------|------|-------|------|-------|------|-------|------|-------|------|-------|------|-------|------|-------|------|-------|------|-------|-------|
| -/         | MR    | PC   | QN    | ILI  | RT    | E    | SS    | T2   | IM    | DВ   | MR    | PC   | QN    | LI   | RT    | E    | SS    | Г2   | IM    | DB    |
|            | Clean | Adv  | Clear | ı Adv |
| CleanOnly  | 90.0  | 51.1 | 94.8  | 56.0 | 85.2  | 33.6 | 95.9  | 42.4 | 92.5  | 50.8 | 90.0  | 55.5 | 94.8  | 50.9 | 85.2  | 39.4 | 95.9  | 29.3 | 92.5  | 52.9  |
| Clean + DW | 7     |      |       |      |       |      |       |      |       |      |       |      |       |      |       |      |       |      |       |       |
| AdvOnly    | 66.4  | 58.6 | 55.4  | 64.6 | 51.6  | 75.7 | 39.9  | 52.5 | 50.0  | 61.9 | 66.4  | 65.1 | 55.5  | 54.5 | 51.6  | 66.3 | 39.9  | 55.2 | 50.0  | 59.7  |
| AdvTrain   | 88.5  | 57.8 | 93.3  | 63.5 | 79.4  | 51.4 | 93.9  | 51.0 | 91.7  | 58.3 | 88.5  | 59.6 | 93.3  | 54.4 | 79.4  | 55.4 | 93.9  | 37.9 | 91.7  | 50.3  |
| ModelSoup  | 68.4  | 39.1 | 61.0  | 55.2 | 55.6  | 74.3 | 84.6  | 48.5 | 78.0  | 50.6 | 68.4  | 40.4 | 61.0  | 42.9 | 55.6  | 67.4 | 84.6  | 29.3 | 78.0  | 44.6  |
| ADPMIXUP   | 90.6  | 58.9 | 94.7  | 64.1 | 84.9  | 74.0 | 96.5  | 51.5 | 92.4  | 59.2 | 90.6  | 66.1 | 94.7  | 53.9 | 84.9  | 73.4 | 96.5  | 60.1 | 92.4  | 57.2  |
| Clean + TB |       |      |       |      |       |      |       |      |       |      |       |      |       |      |       |      |       |      |       |       |
| AdvOnly    | 62.5  | 60.2 | 50.2  | 65.3 | 52.7  | 75.7 | 50.9  | 48.5 | 51.2  | 56.9 | 62.5  | 64.4 | 50.2  | 53.3 | 52.7  | 69.1 | 50.9  | 39.7 | 51.2  | 54.2  |
| AdvTrain   | 88.2  | 55.6 | 94.5  | 65.0 | 80.9  | 62.2 | 90.7  | 46.0 | 90.9  | 54.3 | 88.2  | 62.3 | 94.5  | 51.0 | 80.9  | 62.9 | 90.7  | 32.8 | 90.9  | 51.5  |
| ModelSoup  | 77.2  | 50.0 | 56.4  | 55.0 | 61.0  | 56.8 | 75.2  | 53.0 | 74.6  | 46.3 | 77.2  | 48.6 | 56.4  | 42.8 | 61.0  | 47.4 | 75.2  | 27.6 | 74.6  | 43.4  |
| ADPMIXUP   | 89.7  | 57.3 | 95.2  | 64.9 | 85.0  | 74.8 | 96.3  | 55.4 | 92.4  | 55.8 | 89.7  | 63.9 | 95.2  | 53.0 | 85.0  | 73.5 | 96.3  | 59.7 | 92.4  | 54.6  |

Table 17: Cross attack evaluation (from character-based [DW, TB] to word-based [TF, BAE]) with RoBERTa

| Methods    |      |      | PS   |      |      |      |      | PW   |      |      |
|------------|------|------|------|------|------|------|------|------|------|------|
| Memous     | MRPC | QNLI | RTE  | SST2 | IMDB | MRPC | QNLI | RTE  | SST2 | IMDB |
| CleanOnly  | 57.2 | 60.6 | 37.8 | 42.4 | 53.4 | 60.3 | 63.2 | 35.4 | 67.7 | 54.1 |
| Clean + DW |      |      |      |      |      |      |      |      |      |      |
| AdvOnly    | 64.5 | 60.6 | 68.9 | 52.0 | 65.4 | 68.3 | 68.9 | 72.3 | 54.1 | 65.2 |
| AdvTrain   | 61.8 | 54.5 | 48.1 | 49.3 | 59.6 | 64.6 | 67.5 | 56.9 | 56.6 | 61.6 |
| ModelSoup  | 38.8 | 50.3 | 58.1 | 40.2 | 43.6 | 38.1 | 45.7 | 40.3 | 44.7 | 52.5 |
| ADPMIXUP   | 63.9 | 59.0 | 68.5 | 59.6 | 63.1 | 68.5 | 66.3 | 72.9 | 56.8 | 64.0 |
| Clean + TB |      |      |      |      |      |      |      |      |      |      |
| AdvOnly    | 64.5 | 58.2 | 68.9 | 47.2 | 57.8 | 64.6 | 67.3 | 72.3 | 54.6 | 58.3 |
| AdvTrain   | 62.1 | 59.6 | 60.7 | 49.8 | 54.7 | 62.8 | 63.3 | 66.7 | 49.2 | 54.8 |
| ModelSoup  | 50.7 | 40.0 | 58.5 | 42.8 | 42.1 | 55.6 | 45.5 | 61.0 | 40.7 | 49.6 |
| ADPMIXUP   | 63.2 | 59.4 | 69.3 | 50.8 | 56.4 | 66.1 | 65.4 | 72.8 | 54.4 | 56.9 |

Table 18: Cross attack evaluation (from character-based [DW, TB] to word-based [PS, PW]) with RoBERTa

| Methods    |         |      |       |      | T     | F    |       |      |       |      |       |      |       |      | BA    | E    |       |      |       |       |
|------------|---------|------|-------|------|-------|------|-------|------|-------|------|-------|------|-------|------|-------|------|-------|------|-------|-------|
| -1         | MRPO    | С    | QN    | LI   | RT    | Έ    | SS    | Т2   | IM    | DB   | MR    | PC   | QN    | LI   | RT    | E    | SS    | Т2   | IM    | DB    |
|            | Clean A | dv C | Clean | Adv  | Clear | n Adv |
| CleanOnly  | 83.3 6  | 4.8  | 90.5  | 62.9 | 65.0  | 35.1 | 92.5  | 52.5 | 88.9  | 52.0 | 83.3  | 60.8 | 90.5  | 53.1 | 65.0  | 37.9 | 92.5  | 27.7 | 88.9  | 49.6  |
| Clean + DW | В       |      |       |      |       |      |       |      |       |      |       |      |       |      |       |      |       |      |       |       |
| AdvOnly    | 75.2 7  | 5.5  | 50.8  | 57.7 | 54.5  | 61.5 | 47.4  | 58.0 | 58.9  | 63.6 | 75.2  | 74.5 | 50.8  | 60.9 | 54.5  | 60.7 | 47.4  | 70.0 | 58.9  | 56.8  |
| AdvTrain   | 81.6 6  | 7.6  | 90.6  | 56.1 | 61.4  | 46.2 | 91.0  | 54.3 | 87.2  | 59.5 | 81.6  | 68.5 | 90.6  | 58.8 | 61.4  | 47.8 | 91.0  | 31.9 | 87.2  | 53.7  |
| ModelSoup  | 68.9 7  | 1.3  | 76.9  | 51.3 | 54.5  | 57.2 | 86.4  | 46.4 | 52.6  | 47.6 | 68.9  | 66.8 | 76.9  | 48.3 | 54.5  | 48.0 | 86.4  | 37.1 | 52.6  | 48.7  |
| ADPMIXUP   | 82.4 7  | 4.6  | 89.3  | 58.4 | 63.1  | 63.5 | 91.4  | 58.4 | 88.0  | 62.5 | 82.4  | 72.5 | 89.3  | 60.0 | 63.1  | 61.8 | 91.4  | 56.3 | 88.0  | 55.8  |
| Clean + TB |         |      |       |      |       |      |       |      |       |      |       |      |       |      |       |      |       |      |       |       |
| AdvOnly    | 38.7 7  | 7.3  | 52.1  | 62.3 | 45.1  | 60.1 | 23.2  | 59.1 | 53.9  | 56.9 | 38.7  | 72.4 | 52.1  | 62.9 | 45.1  | 62.9 | 23.2  | 67.2 | 53.9  | 63.2  |
| AdvTrain   | 80.6 6  | 9.6  | 90.4  | 57.8 | 57.8  | 48.1 | 93.5  | 53.6 | 88.7  | 54.8 | 80.6  | 64.4 | 90.4  | 58.0 | 57.8  | 49.6 | 93.5  | 33.3 | 88.7  | 60.8  |
| ModelSoup  | 70.3 7  | 1.0  | 81.5  | 53.5 | 54.5  | 42.5 | 74.9  | 44.3 | 53.3  | 35.7 | 70.3  | 57.1 | 81.5  | 48.6 | 54.5  | 42.1 | 74.9  | 41.5 | 53.3  | 52.8  |
| ADPMIXUP   | 82.0 7  | 6.2  | 90.1  | 61.8 | 63.5  | 57.8 | 92.6  | 58.2 | 88.5  | 56.0 | 82.0  | 70.3 | 90.1  | 61.8 | 63.5  | 58.3 | 92.6  | 61.3 | 88.5  | 61.8  |

Table 19: Cross attack evaluation (from character-based [DW, TB] to word-based [TF, BAE]) with BERT

| Methods                 |      |      | PS   |      |      |      |      | PW          |      |      |
|-------------------------|------|------|------|------|------|------|------|-------------|------|------|
| 1,200,000               | MRPC | QNLI | RTE  | SST2 | IMDB | MRPC | QNLI | RTE         | SST2 | IMDB |
| CleanOnly               | 56.6 | 64.9 | 33.9 | 40.4 | 51.3 | 60.5 | 59.8 | 39.5        | 40.2 | 55.6 |
| $\overline{Clean + DW}$ | •    |      |      |      |      |      |      |             |      |      |
| AdvOnly                 | 73.3 | 73.6 | 62.8 | 68.4 | 56.3 | 75.4 | 70.4 | 61.3        | 66.8 | 56.9 |
| AdvTrain                | 66.8 | 70.5 | 48.1 | 43.3 | 53.1 | 75.8 | 69.7 | 52.9        | 50.5 | 53.5 |
| ModelSoup               | 59.0 | 55.1 | 35.2 | 44.7 | 41.5 | 52.9 | 53.5 | <b>57.6</b> | 42.1 | 43.8 |
| ADPMIXUP                | 71.5 | 76.4 | 69.4 | 56.8 | 56.0 | 78.6 | 69.3 | 72.8        | 56.9 | 54.9 |
| Clean + TB              |      |      |      |      |      |      |      |             |      |      |
| AdvOnly                 | 69.3 | 74.6 | 65.6 | 61.5 | 51.4 | 72.9 | 73.0 | 60.9        | 58.3 | 58.7 |
| AdvTrain                | 66.4 | 66.7 | 48.6 | 49.1 | 48.9 | 71.5 | 67.0 | 51.7        | 52.5 | 54.3 |
| ModelSoup               | 56.9 | 57.3 | 41.2 | 40.9 | 40.3 | 63.2 | 54.6 | 41.8        | 43.0 | 44.5 |
| ADPMIXUP                | 68.2 | 71.4 | 59.8 | 59.7 | 52.5 | 73.6 | 71.5 | 58.2        | 57.1 | 57.3 |

Table 20: Cross attack evaluation (from character-based [DWB, TB] to word-based [PS, PW]) with BERT

| Attacker                |       |      |       |      | P     | S    |       |      |       |      |       |      |       |      | PV    | W    |       |      |       |       |
|-------------------------|-------|------|-------|------|-------|------|-------|------|-------|------|-------|------|-------|------|-------|------|-------|------|-------|-------|
| 120000                  | MR    | PC   | QN    | ILI  | RT    | Έ    | SS    | Т2   | IM    | DB   | MR    | .PC  | QN    | LI   | RT    | Έ    | SS    | T2   | IM    | DB    |
|                         | Clean | Adv  | Clean | Adv  | Clean | Adv  | Clear | Adv  | Clean | Adv  | Clean | Adv  | Clean | Adv  | Clean | Adv  | Clear | Adv  | Clean | ı Adv |
| CleanOnly               | 90.0  | 57.2 | 94.8  | 60.6 | 85.2  | 37.8 | 95.9  | 42.4 | 92.5  | 53.4 |       | 60.3 |       | 63.2 |       | 35.4 |       | 67.7 |       | 54.1  |
| $\overline{Clean + TF}$ |       |      |       |      |       |      |       |      |       |      |       |      |       |      |       |      |       |      |       |       |
| AdvOnly                 | 68.4  | 63.2 | 49.4  | 59.1 | 52.7  | 68.1 | 51.0  | 57.2 | 51.1  | 79.8 | 68.4  | 67.2 | 49.4  | 64.5 | 52.7  | 71.8 | 51.0  | 57.2 | 51.1  | 80.3  |
| AdvTrain                | 87.8  | 60.7 | 92.0  | 56.4 | 84.5  | 60.7 | 95.2  | 52.0 | 90.6  | 71.1 | 87.8  | 64.9 | 92.0  | 61.6 | 84.5  | 64.1 | 95.2  | 56.3 | 90.6  | 67.1  |
| ModelSoup               | 87.3  | 57.9 | 67.0  | 53.1 | 85.1  | 63.1 | 94.8  | 41.5 | 89.2  | 64.2 | 87.3  | 54.4 | 67.0  | 54.5 | 85.1  | 61.8 | 94.8  | 52.6 | 89.2  | 57.8  |
| ADPMIXUP                | 89.9  | 64.2 | 94.4  | 59.9 | 85.0  | 68.6 | 96.3  | 56.8 | 92.6  | 76.8 | 89.9  | 67.1 | 94.4  | 64.9 | 85.0  | 72.0 | 96.3  | 57.1 | 92.6  | 73.7  |
| Clean + BA              | E     |      |       |      |       |      |       |      |       |      |       |      |       |      |       |      |       |      |       |       |
| AdvOnly                 | 68.4  | 63.2 | 51.5  | 58.5 | 51.3  | 63.7 | 40.7  | 55.0 | 53.0  | 81.4 | 68.4  | 67.2 | 51.5  | 65.7 | 51.3  | 68.7 | 40.7  | 51.5 | 53.0  | 78.8  |
| AdvTrain                | 88.7  | 60.8 | 94.1  | 56.9 | 79.1  | 61.5 | 94.2  | 51.1 | 91.3  | 68.3 | 88.7  | 64.3 | 94.1  | 61.8 | 79.1  | 67.2 | 94.2  | 48.7 | 91.3  | 64.1  |
| ModelSoup               | 72.1  | 57.9 | 88.8  | 50.4 | 75.3  | 57.8 | 90.1  | 44.5 | 86.9  | 62.8 | 72.1  | 56.4 | 88.8  | 57.9 | 75.3  | 63.6 | 90.1  | 45.8 | 86.9  | 55.4  |
| ADPMIXUP                | 89.4  | 62.9 | 94.5  | 58.9 | 84.9  | 68.3 | 96.4  | 55.4 | 92.9  | 76.8 | 89.4  | 68.9 | 94.5  | 64.2 | 84.9  | 72.0 | 96.4  | 53.4 | 92.9  | 76.9  |

Table 21: Cross attack evaluation between word-based ([TF, BAE]  $\rightarrow$  [PS, PW]) methods on RoBERTa

| Methods    |         |      |       |      | T     | F    |       |      |       |      |       |      |       |      | BA    | E    |       |      |       |      |
|------------|---------|------|-------|------|-------|------|-------|------|-------|------|-------|------|-------|------|-------|------|-------|------|-------|------|
|            | MRP     | C    | QN    | LI   | RT    | Έ    | SS    | Т2   | IMI   | DB   | MR    | PC   | QN    | LI   | RT    | E    | SS    | Т2   | IM    | DB   |
|            | Clean A | Adv  | Clean | Adv  |
| Clean Only | 90.0 5  | 51.1 | 94.8  | 56.0 | 85.2  | 33.6 | 95.9  | 42.4 | 92.5  | 50.8 | 90.0  | 55.5 | 94.8  | 50.9 | 85.2  | 39.4 | 95.9  | 29.3 | 92.5  | 52.9 |
| Clean + PW | •       |      |       |      |       |      |       |      |       |      |       |      |       |      |       |      |       |      |       |      |
| AdvOnly    | 68.2 5  | 58.6 | 52.9  | 90.5 | 51.3  | 68.9 | 50.9  | 55.5 | 54.6  | 60.6 | 68.2  | 65.8 | 52.9  | 86.6 | 51.3  | 68.6 | 50.9  | 44.8 | 54.6  | 79.4 |
| AdvTrain   | 87.0 5  | 56.4 | 92.6  | 82.4 | 83.4  | 64.3 | 95.5  | 54.0 | 91.6  | 59.2 | 87.0  | 61.6 | 92.6  | 78.9 | 83.4  | 63.1 | 95.5  | 41.4 | 91.6  | 68.6 |
| ModelSoup  | 71.1 4  | 17.0 | 93.7  | 74.3 | 62.5  | 46.2 | 95.4  | 50.5 | 89.6  | 49.4 | 71.1  | 53.0 | 93.7  | 62.1 | 62.5  | 61.4 | 95.4  | 29.3 | 89.6  | 56.8 |
| ADPMIXUP   | 89.3 5  | 58.0 | 94.7  | 87.9 | 85.1  | 70.4 | 95.8  | 55.8 | 92.5  | 61.0 | 89.3  | 66.4 | 94.7  | 83.2 | 85.1  | 73.0 | 95.8  | 52.4 | 92.5  | 76.8 |
| Clean + PS |         |      |       |      |       |      |       |      |       |      |       |      |       |      |       |      |       |      |       |      |
| AdvOnly    | 68.4 5  | 58.6 | 77.2  | 67.3 | 52.3  | 74.3 | 49.7  | 52.5 | 50.2  | 61.4 | 68.4  | 65.9 | 77.2  | 55.3 | 52.3  | 73.1 | 49.7  | 44.8 | 50.2  | 78.2 |
| AdvTrain   | 88.3 5  | 56.7 | 93.3  | 67.1 | 81.6  | 56.8 | 96.6  | 49.5 | 90.8  | 58.6 | 88.3  | 63.0 | 93.3  | 53.6 | 81.6  | 53.1 | 96.6  | 39.7 | 90.8  | 69.9 |
| ModelSoup  | 70.1 4  | 18.6 | 87.2  | 56.7 | 58.5  | 60.3 | 85.1  | 42.5 | 82.4  | 46.1 | 70.1  | 55.8 | 87.2  | 50.9 | 58.5  | 68.0 | 85.1  | 24.1 | 82.4  | 54.1 |
| ADPMIXUP   | 89.3 5  | 58.0 | 94.6  | 65.2 | 85.8  | 74.2 | 96.6  | 52.8 | 92.8  | 59.6 | 89.3  | 64.3 | 94.6  | 55.2 | 85.8  | 73.5 | 96.6  | 49.5 | 92.8  | 74.9 |

Table 22: Cross attack evaluation between word-based ([PW, PS]  $\rightarrow$  [TF, BAE]) methods on RoBERTa

| Methods    |       |      |       |      | P     | S    |       |      |       |      |       |      |       |      | P     | W    |       |      |       |      |
|------------|-------|------|-------|------|-------|------|-------|------|-------|------|-------|------|-------|------|-------|------|-------|------|-------|------|
|            | MR    | PC   | QN    | ILI  | RT    | Έ    | SS'   | Г2   | IM    | DB   | MR    | .PC  | QN    | LI   | RT    | Έ    | SS    | T2   | IMI   | DB   |
|            | Clean | Adv  |
| CleanOnly  | 83.3  | 56.6 | 90.5  | 64.9 | 65.0  | 33.9 | 92.5  | 40.4 | 88.9  | 51.3 | 83.3  | 60.5 | 90.5  | 59.8 | 65.0  | 39.5 | 92.5  | 40.2 | 88.9  | 55.6 |
| Clean + TF |       |      |       |      |       |      |       |      |       |      |       |      |       |      |       |      |       |      |       |      |
| AdvOnly    | 35.6  | 69.5 | 75.3  | 64.8 | 46.9  | 60.7 | 23.6  | 63.3 | 60.1  | 59.7 | 35.6  | 69.5 | 75.3  | 63.9 | 46.9  | 56.7 | 23.6  | 62.7 | 60.1  | 64.7 |
| AdvTrain   | 78.7  | 66.8 | 86.8  | 60.3 | 62.1  | 43.2 | 92.5  | 47.3 | 86.7  | 56.4 | 78.7  | 74.4 | 86.8  | 59.4 | 62.1  | 47.9 | 92.5  | 51.4 | 86.7  | 60.3 |
| ModelSoup  | 68.5  | 63.5 | 76.6  | 51.2 | 54.5  | 45.4 | 83.2  | 46.9 | 68.9  | 48.7 | 68.5  | 70.0 | 76.6  | 50.3 | 54.5  | 43.3 | 83.2  | 42.2 | 68.9  | 51.4 |
| ADPMIXUP   | 82.1  | 68.5 | 89.6  | 63.7 | 64.1  | 54.9 | 92.3  | 61.4 | 87.9  | 58.2 | 82.1  | 72.8 | 89.6  | 62.8 | 64.1  | 55.8 | 92.3  | 61.9 | 87.9  | 64.6 |
| Clean + BA | E     |      |       |      |       |      |       |      |       |      |       |      |       |      |       |      |       | -    |       |      |
| AdvOnly    | 78.7  | 65.7 | 87.6  | 43.1 | 59.6  | 60.7 | 88.0  | 57.1 | 55.6  | 61.8 | 78.7  | 63.1 | 87.6  | 44.1 | 59.6  | 60.9 | 88.0  | 50.9 | 55.6  | 63.2 |
| AdvTrain   | 79.7  | 66.1 | 90.2  | 41.0 | 63.2  | 52.5 | 91.7  | 44.4 | 88.7  | 58.6 | 79.7  | 58.6 | 90.2  | 41.9 | 63.2  | 50.8 | 91.7  | 47.5 | 88.7  | 60.9 |
| ModelSoup  | 71.7  | 58.6 | 68.8  | 29.1 | 53.1  | 41.5 | 86.4  | 48.0 | 53.6  | 50.7 | 71.7  | 52.7 | 68.8  | 34.0 | 53.1  | 39.9 | 86.4  | 41.7 | 53.6  | 51.3 |
| ADPMIXUP   | 82.0  | 68.7 | 90.2  | 42.8 | 64.6  | 58.5 | 92.1  | 55.8 | 88.6  | 59.7 | 82.0  | 63.3 | 90.2  | 44.0 | 64.6  | 57.7 | 92.1  | 49.7 | 88.6  | 62.7 |

Table 23: Cross attack evaluation between word-based ([TF, BAE]  $\rightarrow$  [PS, PW]) methods on BERT

| Methods    |       |      |       |      | T     | F    |       |      |       |      |       |      |       |      | BA    | E    |       |      |       |       |
|------------|-------|------|-------|------|-------|------|-------|------|-------|------|-------|------|-------|------|-------|------|-------|------|-------|-------|
| 1/10/100   | MR    | PC   | QN    | ILI  | RT    | E    | SS    | Г2   | IM    | DB   | MR    | PC   | QN    | LI   | RT    | Έ    | SS'   | Т2   | IM    | DB    |
|            | Clean | Adv  | Clear | ı Adv |
| Clean Only | 83.3  | 64.8 | 90.5  | 62.9 | 65.0  | 35.1 | 92.5  | 52.5 | 88.9  | 52.0 | 83.3  | 60.8 | 90.5  | 53.1 | 65.0  | 37.9 | 92.5  | 27.7 | 88.9  | 49.6  |
| Clean + PW | -     |      |       |      |       |      |       |      |       |      |       |      |       |      |       |      |       |      |       |       |
| AdvOnly    | 54.7  | 73.1 | 76.6  | 92.8 | 46.2  | 58.2 | 19.3  | 66.1 | 58.5  | 47.9 | 54.7  | 54.8 | 76.6  | 89.4 | 46.2  | 59.4 | 19.3  | 74.8 | 58.5  | 50.8  |
| AdvTrain   | 78.9  | 71.0 | 85.3  | 85.9 | 59.9  | 46.2 | 90.5  | 61.4 | 87.9  | 45.8 | 78.9  | 49.2 | 85.3  | 86.5 | 59.9  | 48.2 | 90.5  | 35.3 | 87.9  | 47.5  |
| ModelSoup  | 65.4  | 66.6 | 79.8  | 71.2 | 55.3  | 39.9 | 81.7  | 47.5 | 68.4  | 39.6 | 65.4  | 52.7 | 79.8  | 66.3 | 55.3  | 39.7 | 81.7  | 51.8 | 68.4  | 40.6  |
| ADPMIXUP   | 81.2  | 71.9 | 88.3  | 90.2 | 63.6  | 52.6 | 91.7  | 64.2 | 88.2  | 46.5 | 81.2  | 54.0 | 88.3  | 89.0 | 63.6  | 55.8 | 91.7  | 71.6 | 88.2  | 49.3  |
| Clean + PS |       |      |       |      |       |      |       |      |       |      |       |      |       |      |       |      |       |      |       |       |
| AdvOnly    | 76.5  | 64.5 | 79.2  | 56.0 | 60.6  | 57.7 | 86.4  | 57.7 | 55.8  | 54.8 | 76.5  | 56.5 | 79.2  | 55.8 | 60.6  | 50.4 | 86.4  | 70.1 | 55.8  | 53.2  |
| AdvTrain   | 80.4  | 71.0 | 89.5  | 52.9 | 63.5  | 49.5 | 93.0  | 56.4 | 85.8  | 52.5 | 80.4  | 63.4 | 89.5  | 53.9 | 63.5  | 51.3 | 93.0  | 37.1 | 85.8  | 51.4  |
| ModelSoup  | 71.0  | 66.3 | 88.3  | 44.4 | 52.7  | 36.5 | 85.6  | 42.3 | 72.3  | 47.4 | 71.0  | 55.1 | 88.3  | 50.1 | 52.7  | 38.4 | 85.6  | 40.7 | 72.3  | 43.5  |
| ADPMIXUP   | 81.3  | 70.9 | 90.4  | 54.7 | 64.7  | 53.8 | 92.1  | 56.5 | 87.8  | 54.6 | 81.3  | 65.2 | 90.4  | 54.8 | 64.7  | 51.2 | 92.1  | 64.2 | 87.8  | 52.8  |

Table 24: Cross attack evaluation between word-based ([PW, PS]  $\rightarrow$  [TF, BAE]) methods on BERT

| Methods    |       | ТВ   |       |      |       |      |       |      |       |      |  |  |  |  |  |
|------------|-------|------|-------|------|-------|------|-------|------|-------|------|--|--|--|--|--|
| 1/10110000 | MRPC  |      | QN    | QNLI |       | Έ    | SST2  |      | IMI   | DВ   |  |  |  |  |  |
|            | Clean | Adv  |  |  |  |  |  |
| CleanOnly  | 90.0  | 65.8 | 94.8  | 65.5 | 85.2  | 47.3 | 95.9  | 60.3 | 92.5  | 61.0 |  |  |  |  |  |
| Clean + DW | B     |      |       |      |       |      |       |      |       |      |  |  |  |  |  |
| AdvOnly    | 66.4  | 71.3 | 55.4  | 72.7 | 51.6  | 65.6 | 39.9  | 65.0 | 50.0  | 80.2 |  |  |  |  |  |
| AdvTrain   | 88.5  | 71.3 | 93.3  | 70.0 | 79.4  | 57.6 | 93.9  | 63.4 | 91.7  | 75.6 |  |  |  |  |  |
| ModelSoup  | 68.4  | 37.6 | 61.0  | 57.3 | 55.6  | 57.9 | 84.6  | 56.8 | 78.0  | 65.1 |  |  |  |  |  |
| ADPMIXUP   | 90.6  | 72.8 | 94.7  | 71.6 | 84.9  | 65.5 | 96.5  | 66.9 | 92.4  | 79.5 |  |  |  |  |  |

Table 25: Cross attack evaluation between character-based ([DWB]  $\rightarrow$  [TB]) methods on RoBERTa

| Methods    | DWB   |      |       |      |       |      |       |      |       |      |  |  |  |  |
|------------|-------|------|-------|------|-------|------|-------|------|-------|------|--|--|--|--|
|            | MR    | MRPC |       | QNLI |       | E    | SS'   | Γ2   | IM    | DB   |  |  |  |  |
|            | Clean | Adv  |  |  |  |  |
| CleanOnly  | 90.0  | 66.3 | 94.8  | 65.8 | 85.2  | 52.7 | 95.9  | 52.6 | 92.5  | 55.1 |  |  |  |  |
| Clean + TB |       |      |       |      |       |      |       |      |       |      |  |  |  |  |
| AdvOnly    | 62.5  | 70.5 | 50.2  | 69.8 | 52.7  | 65.7 | 50.9  | 58.8 | 51.2  | 71.4 |  |  |  |  |
| AdvTrain   | 88.2  | 67.6 | 94.5  | 67.6 | 80.9  | 61.1 | 90.7  | 56.7 | 90.9  | 66.4 |  |  |  |  |
| ModelSoup  | 77.2  | 48.4 | 56.4  | 66.8 | 61.0  | 47.3 | 75.2  | 45.6 | 74.6  | 59.3 |  |  |  |  |
| ADPMIXUP   | 89.7  | 69.9 | 95.2  | 71.8 | 85.0  | 67.5 | 96.3  | 60.3 | 92.4  | 70.6 |  |  |  |  |

Table 26: Cross attack evaluation between character-based ([TB]  $\rightarrow$  [DWB]) methods on RoBERTa

| Methods    | ТВ    |      |       |      |       |      |       |      |       |      |  |  |  |  |
|------------|-------|------|-------|------|-------|------|-------|------|-------|------|--|--|--|--|
| 1/10/11/0  | MRPC  |      | QN    | LI   | RTE   |      | SS    | Г2   | IMDB  |      |  |  |  |  |
|            | Clean | Adv  |  |  |  |  |
| CleanOnly  | 83.3  | 66.0 | 90.5  | 62.0 | 65.0  | 37.8 | 92.5  | 50.9 | 88.9  | 59.3 |  |  |  |  |
| Clean + DW | 'B    |      |       |      |       |      |       |      |       |      |  |  |  |  |
| AdvOnly    | 75.2  | 74.1 | 50.8  | 66.4 | 54.5  | 63.3 | 47.4  | 69.6 | 58.9  | 74.5 |  |  |  |  |
| AdvTrain   | 81.6  | 77.7 | 90.6  | 62.7 | 61.4  | 56.2 | 91.0  | 66.6 | 87.2  | 71.4 |  |  |  |  |
| ModelSoup  | 68.9  | 56.0 | 76.9  | 55.2 | 54.5  | 51.4 | 86.4  | 50.7 | 52.6  | 53.3 |  |  |  |  |
| ADPMIXUP   | 82.4  | 75.9 | 89.3  | 65.2 | 63.1  | 62.8 | 91.4  | 69.0 | 88.0  | 73.9 |  |  |  |  |

Table 27: Cross attack evaluation between character-based ([DWB]  $\rightarrow$  [TB]) methods on BERT

| Methods    | DWB   |      |       |      |       |      |       |      |       |      |  |  |  |  |  |
|------------|-------|------|-------|------|-------|------|-------|------|-------|------|--|--|--|--|--|
|            | MRPC  |      | QN    | QNLI |       | E    | SS'   | Т2   | IM    | DB   |  |  |  |  |  |
|            | Clean | Adv  |  |  |  |  |  |
| CleanOnly  | 83.3  | 51.3 | 90.5  | 52.5 | 65.0  | 33.6 | 92.5  | 40.3 | 88.9  | 52.2 |  |  |  |  |  |
| Clean + TB |       |      |       |      |       |      |       |      |       |      |  |  |  |  |  |
| AdvOnly    | 38.7  | 80.9 | 52.1  | 67.6 | 45.1  | 68.1 | 23.2  | 69.7 | 53.9  | 75.3 |  |  |  |  |  |
| AdvTrain   | 80.6  | 77.4 | 90.4  | 65.4 | 57.8  | 54.6 | 93.5  | 62.1 | 88.7  | 72.2 |  |  |  |  |  |
| ModelSoup  | 70.3  | 69.4 | 81.5  | 51.6 | 54.5  | 66.4 | 74.9  | 34.6 | 53.3  | 58.7 |  |  |  |  |  |
| ADPMIXUP   | 82.0  | 80.1 | 90.0  | 66.9 | 59.8  | 67.5 | 92.0  | 65.8 | 88.7  | 75.1 |  |  |  |  |  |

Table 28: Cross attack evaluation between character-based ([TB]  $\rightarrow$  [DWB]) methods on BERT

| Methods           |           | (T          | F, PW)→B    | BAE       | $(TF, PW) \rightarrow PS$ |           |             |           |           |             |  |  |  |
|-------------------|-----------|-------------|-------------|-----------|---------------------------|-----------|-------------|-----------|-----------|-------------|--|--|--|
|                   | MRPC      | QNLI        | RTE         | SST2      | IMDB                      | MRPC      | QNLI        | RTE       | SST2      | IMDB        |  |  |  |
|                   | Clean Adv | Clean Adv   | Clean Adv   | Clean Adv | Clean Adv                 | Clean Adv | Clean Adv   | Clean Adv | Clean Adv | Clean Adv   |  |  |  |
| CleanOnly         | 90.0 55.5 | 94.8 50.9   | 85.2 39.4   | 95.9 29.3 | 92.5 52.9                 | 90.0 57.2 | 94.8 60.6   | 85.2 37.8 | 95.9 42.4 | 92.5 53.4   |  |  |  |
| AdvOnly .         | 68.4 65.8 | 3 49.5 85.2 | 2 52.7 73.1 | 49.1 48.3 | 52.4 79.9                 | 68.4 63.9 | 49.5 59.5   | 52.7 69.2 | 49.1 57.9 | 52.4 82.0   |  |  |  |
| <b>X</b> AdvTrain | 86.2 62.5 | 91.5 79.3   | 81.9 65.2   | 92.3 42.6 | 90.2 70.1                 | 86.2 60.9 | 91.5 56.9   | 81.9 62.5 | 92.3 53.1 | 90.2 73.5   |  |  |  |
| ModelSoup         | 51.6 49.3 | 81.5 63.7   | 60.4 52.9   | 76.8 43.2 | 80.5 54.2                 | 51.6 55.5 | 81.5 54.2   | 60.4 56.3 | 76.8 43.6 | 80.5 46.9   |  |  |  |
| <b>≈</b> ADPMIXUP | 89.7 67.0 | 94.5 84.8   | 8 85.7 73.9 | 95.3 54.8 | 92.0 77.9                 | 90.2 64.2 | 2 94.6 61.8 | 85.0 68.9 | 96.4 58.3 | 92.4 78.1   |  |  |  |
| CleanOnly         | 83.3 60.8 | 90.5 53.1   | 65.0 37.9   | 92.5 27.7 | 88.9 49.6                 | 83.3 56.6 | 90.5 64.9   | 65.0 33.9 | 92.5 40.4 | 88.9 51.3   |  |  |  |
| , AdvOnly         | 41.7 67.1 | 70.5 89.6   | 5 44.8 60.8 | 18.7 75.3 | 52.1 55.6                 | 41.7 70.0 | 70.5 65.2   | 44.8 62.7 | 18.7 70.2 | 2 52.1 64.3 |  |  |  |
| <b>≥</b> AdvTrain |           | 83.9 86.5   | 5 58.6 50.3 | 88.5 40.9 | 86.3 52.2                 | 78.0 69.0 | 83.9 61.9   | 58.6 44.5 | 88.5 49.5 | 86.3 56.5   |  |  |  |
| ModelSoup         | 64.3 53.4 | 77.3 60.2   | 2 43.7 33.8 | 63.5 34.9 | 63.4 43.8                 | 64.3 46.9 | 77.3 53.8   | 43.7 39.9 | 63.5 44.3 | 63.4 44.5   |  |  |  |
| ADPMIXUP          | 82.0 54.3 | 88.1 90.2   | 2 63.7 56.1 | 91.2 72.9 | 88.5 49.3                 | 82.7 69.0 | 89.5 66.9   | 64.5 57.3 | 92.5 64.3 | 88.0 61.8   |  |  |  |

Table 29: Cross attack evaluation between word-based attacks when knowing 2 adversarial attacks

| Methods           |          | (]          | $BAE, PS) \rightarrow$ | TF          | $(BAE, PS) \rightarrow PW$ |           |           |           |           |           |  |  |  |
|-------------------|----------|-------------|------------------------|-------------|----------------------------|-----------|-----------|-----------|-----------|-----------|--|--|--|
| 1,20110005        | MRPC     | QNLI        | RTE                    | SST2        | IMDB                       | MRPC      | QNLI      | RTE       | SST2      | IMDB      |  |  |  |
|                   | Clean Ad | v Clean Ad  | v Clean Adv            | Clean Adv   | Clean Adv                  | Clean Adv | Clean Adv | Clean Adv | Clean Adv | Clean Adv |  |  |  |
| CleanOnly         | 90.0 51. | 1 94.8 56.  | 0 85.2 33.6            | 5 95.9 42.4 | 92.5 50.8                  | 90.0 60.3 | 94.8 63.2 | 85.2 35.4 | 95.9 67.7 | 92.5 54.1 |  |  |  |
| AdvOnly           | 68.4 59. | 6 70.5 68.  | 2 52.1 76.8            | 3 49.1 54.5 | 45.8 62.4                  | 68.4 67.4 | 70.5 70.3 | 52.1 71.8 | 49.1 59.0 | 45.8 80.3 |  |  |  |
| <b>X</b> AdvTrain |          |             | 5 80.6 59.8            |             |                            |           |           |           |           |           |  |  |  |
| ™ModelSoup        | 67.3 44. | 3 72.1 46.  | 8 50.4 52.5            | 65.4 44.9   | 63.9 39.8                  | 67.3 50.3 | 72.1 50.3 | 50.4 49.6 | 65.4 44.2 | 63.9 50.4 |  |  |  |
| <b>≈</b> AdpMixup | 89.9 58. | 7 94.6 67.  | 8 85.1 75.1            | 96.0 53.1   | 92.9 61.3                  | 89.9 68.0 | 94.4 66.3 | 85.0 74.5 | 95.9 55.6 | 92.1 78.9 |  |  |  |
| CleanOnly         | 83.3 64. | 8 90.5 62.  | 9 65.0 35.1            | 92.5 52.5   | 88.9 52.0                  | 83.3 60.5 | 90.5 59.8 | 65.0 39.5 | 92.5 40.2 | 88.9 55.6 |  |  |  |
| , AdvOnly         | 44.1 66. | 5 40.7 64.5 | 9 43.7 59.3            | 18.8 59.9   | 51.2 56.7                  | 44.1 68.3 | 40.7 47.7 | 43.7 64.6 | 18.8 59.4 | 51.2 66.8 |  |  |  |
| <b>≥</b> AdvTrain | 79.4 72. | 8 88.4 55.  | 8 61.8 52.3            | 91.5 57.1   | 84.2 53.4                  | 79.4 61.5 | 88.4 52.4 | 61.8 53.3 | 91.5 49.8 | 84.2 62.7 |  |  |  |
| ModelSoup         | 60.3 67. | 4 80.2 46.  | 8 50.8 31.1            | 64.3 43.8   | 56.4 49.8                  | 60.3 55.7 | 80.2 35.9 | 50.8 41.3 | 64.3 39.8 | 56.4 43.8 |  |  |  |
| ADPMIXUP          | 82.1 71. | 3 90.0 58.  | 5 65.5 54.9            | 92.6 57.8   | 8 88.2 55.8                | 83.1 64.0 | 90.2 46.4 | 63.1 58.2 | 92.4 53.2 | 88.0 64.9 |  |  |  |

Table 30: Cross attack evaluation between word-based attacks when knowing 2 adversarial attacks

| Methods               |           | (TF,      | PW, BAE)  | $\rightarrow$ PS |           | $(PW, BAE, PS) \rightarrow TF$ |           |           |           |           |  |  |  |  |
|-----------------------|-----------|-----------|-----------|------------------|-----------|--------------------------------|-----------|-----------|-----------|-----------|--|--|--|--|
|                       | MRPC      | QNLI      | RTE       | SST2             | IMDB      | MRPC                           | QNLI      | RTE       | SST2      | IMDB      |  |  |  |  |
|                       | Clean Adv | Clean Adv | Clean Adv | Clean Adv        | Clean Adv | Clean Adv                      | Clean Adv | Clean Adv | Clean Adv | Clean Adv |  |  |  |  |
| CleanOnly             | 90.0 57.2 | 94.8 60.6 | 85.2 37.8 | 95.9 42.4        | 92.5 53.4 | 90.0 51.1                      | 94.8 56.0 | 85.2 33.6 | 95.9 42.4 | 92.5 50.8 |  |  |  |  |
| $\mathbf{Z}$ AdvOnly  |           |           |           |                  |           |                                |           |           |           | 45.4 63.0 |  |  |  |  |
| <b>X</b> AdvTrain     | 86.2 62.5 | 90.2 57.8 | 81.9 64.8 | 91.2 55.7        | 86.3 78.4 | 85.1 57.3                      | 88.5 69.1 | 78.4 63.4 | 90.1 54.0 | 86.8 61.7 |  |  |  |  |
| ™ModelSoup            | 78.3 53.2 | 59.4 51.6 | 61.4 57.4 | 54.3 45.9        | 41.5 44.8 | 62.5 40.5                      | 64.9 41.8 | 45.7 47.9 | 53.2 40.8 | 50.6 36.9 |  |  |  |  |
| <b>&amp;</b> AdpMixup | 89.9 64.8 | 94.5 62.5 | 85.1 69.0 | 96.1 59.0        | 92.0 80.2 | 90.4 59.6                      | 94.2 72.5 | 85.0 76.2 | 95.6 55.2 | 92.6 62.9 |  |  |  |  |
| CleanOnly             | 83.3 56.6 | 90.5 64.9 | 65.0 33.9 | 92.5 40.4        | 88.9 51.3 | 83.3 64.8                      | 90.1 62.9 | 64.5 35.1 | 92.5 52.5 | 88.9 52.0 |  |  |  |  |
| AdvOnly               | 43.6 69.7 | 70.5 66.8 | 46.2 65.3 | 17.7 67.6        | 50.9 68.9 | 57.6 70.3                      | 58.4 64.3 | 43.3 57.7 | 17.1 60.2 | 51.0 57.1 |  |  |  |  |
| <b>≥</b> AdvTrain     | 75.0 69.8 | 83.1 64.2 | 58.1 50.4 | 88.4 51.2        | 82.5 59.4 | 76.3 73.0                      | 87.0 57.4 | 60.2 53.9 | 87.4 57.7 | 82.4 53.0 |  |  |  |  |
| ModelSoup             | 50.6 42.8 | 60.4 45.8 | 38.6 40.3 | 54.2 45.8        | 51.4 41.8 | 50.9 54.8                      | 58.3 44.9 | 45.9 32.5 | 60.2 41.9 | 50.6 44.5 |  |  |  |  |
| ADPMIXUP              |           |           |           |                  |           |                                |           |           |           |           |  |  |  |  |

Table 31: Cross attack evaluation between word-based attacks when knowing 3 adversarial attacks

|          | Methods      | $(TF, BAE, PS) \rightarrow PW$ |        |         |       |      |       |      |       |      |       |      | $(TF, PW, PS) \rightarrow BAE$ |      |       |      |       |      |       |       |  |
|----------|--------------|--------------------------------|--------|---------|-------|------|-------|------|-------|------|-------|------|--------------------------------|------|-------|------|-------|------|-------|-------|--|
|          | 1,10,110,000 | MRPO                           | C (    | QNLI    | RTE   |      | SS'   | Т2   | IM    | DB   | MR    | PC   | QNLI                           |      | RTE   |      | SST2  |      | IMDB  |       |  |
|          |              | Clean A                        | dv Cle | an Adv  | Clean | Adv  | Clean | Adv  | Clean | Adv  | Clean | Adv  | Clean                          | Adv  | Clean | Adv  | Clear | Adv  | Clear | n Adv |  |
|          | CleanOnly    | 90.0 60                        | 0.3 94 | .8 63.2 | 85.2  | 35.4 | 95.9  | 67.7 | 92.5  | 54.1 | 90.0  | 55.5 | 94.8                           | 50.9 | 85.2  | 39.4 | 95.9  | 29.3 | 92.5  | 52.9  |  |
| Ta       | AdvOnly      | 68.4 6                         | 7.2 49 | .5 74.5 | 52.7  | 72.6 | 50.3  | 61.7 | 53.9  | 81.2 | 68.4  | 65.8 | 49.5                           | 85.3 | 52.7  | 73.9 | 48.3  | 49.1 | 51.6  | 80.3  |  |
| 3        | AdvTrain     | 86.0 60                        |        |         |       |      |       |      |       |      |       |      |                                |      |       |      |       |      |       |       |  |
| <u>8</u> | ModelSoup    | 61.2 42                        | 2.7 66 | .1 43.8 | 56.3  | 43.2 | 70.6  | 51.0 | 66.2  | 44.2 | 45.7  | 43.6 | 76.3                           | 54.9 | 55.8  | 50.8 | 72.1  | 40.3 | 67.6  | 51.9  |  |
| R        | ADPMIXUP     |                                |        |         |       |      |       |      |       |      |       |      |                                |      |       |      |       |      |       |       |  |
| -        | CleanOnly    | 83.3 60                        | 0.5 90 | .5 59.8 | 65.0  | 39.5 | 92.5  | 40.2 | 88.9  | 55.6 | 83.5  | 60.8 | 90.7                           | 53.1 | 65.0  | 37.9 | 92.5  | 27.7 | 88.9  | 49.6  |  |
| ,        | AdvOnly      | 39.7 70                        | 0.0 40 | .2 48.6 | 48.4  | 66.7 | 19.2  | 61.8 | 50.5  | 67.8 | 50.2  | 58.8 | 68.4                           | 90.2 | 42.6  | 62.7 | 18.7  | 75.4 | 51.4  | 57.4  |  |
| R        | AdvTrain     | 74.8 63                        | 3.6 86 | .3 54.9 | 58.9  | 55.8 | 88.4  | 51.4 | 85.1  | 63.0 | 76.1  | 64.2 | 80.3                           | 87.0 | 57.1  | 55.2 | 85.1  | 46.8 | 84.1  | 54.0  |  |
| BE       | ModelSoup    | 56.8 53                        | 3.9 56 | .8 36.8 | 41.9  | 45.9 | 60.5  | 34.7 | 44.7  | 40.7 | 60.1  | 45.6 | 64.9                           | 54.8 | 40.8  | 31.2 | 56.8  | 30.8 | 54.3  | 41.7  |  |
| _        | ADPMIXUP     |                                |        |         |       |      |       |      |       |      |       |      |                                |      |       |      |       |      |       |       |  |

Table 32: Cross attack evaluation between word-based attacks when knowing 3 adversarial attacks