Attribute or Abstain: Large Language Models as Long Document Assistants

Jan Buchmann, Xiao Liu, Iryna Gurevych

Ubiquitous Knowledge Processing (UKP) Lab Department of Computer Science and Hessian Center for AI (hessian.AI) Technical University of Darmstadt www.ukp.tu-darmstadt.de

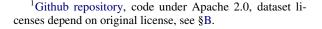
Abstract

LLMs can help humans working with long documents, but are known to hallucinate. Attribution can increase trust in LLM responses: The LLM provides evidence that supports its response, which enhances verifiability. Existing approaches to attribution have only been evaluated in RAG settings, where the initial retrieval confounds LLM performance. This is crucially different from the long document setting, where retrieval is not needed, but could help. Thus, a long document specific evaluation of attribution is missing. To fill this gap, we present LAB, a benchmark of 6 diverse long document tasks with attribution, and experiments with different approaches to attribution on 5 LLMs of different sizes.

We find that citation, i.e. response generation and evidence extraction in one step, performs best for large and fine-tuned models, while additional retrieval can help for small, prompted models. We investigate whether the "Lost in the Middle" phenomenon exists for attribution, but do not find this. We also find that evidence quality can predict response quality on datasets with simple responses, but not so for complex responses, as models struggle with providing evidence for complex claims. We release code and data for further investigation¹.

1 Introduction

Recent LLMs can process long documents (Shaham et al., 2023; Li et al., 2023b), showing great potential as *long document assistants*. For example (Fig. 1), such an assistant could answer a researcher's questions about a paper. However, due to LLM hallucinations (Slobodkin et al., 2023), the researcher must verify responses, which is difficult with lengthy papers. To improve verifiability and trust, the assistant should either *attribute* (Rashkin et al., 2023) or *abstain* (Slobodkin et al., 2023): If






Figure 1: Long document assistants should *attribute*, i.e. provide responses with evidence, or abstain. Example from QASPER (Dasigi et al., 2021). Figure requires emojis to display correctly.

it finds the necessary information, it should provide a response and point to the evidence in the paper (attribute). If not, it should clearly communicate this (abstain). We investigate the capabilities of LLMs to fulfill these requirements, and the relation between *response quality* (i.e. correctness) and *evidence quality* (i.e. the relevance of the evidence to the response).

Thus far, attribution has only been investigated in retrieval augmented generation (RAG) settings, where evidence comes from a large corpus (e.g. Wikipedia) that does not fit the LLM context. This means that some form of retrieval is required to provide the LLM with a limited number of relevant passages or to retrieve evidence *post-hoc*. Performance depends on retrieval quality, and the best-performing approach is unclear (Bohnet et al., 2022; Gao et al., 2023b; Malaviya et al., 2023).

In contrast, when the potential evidence is a single long document that fits the LLM context window, the confounding retrieval can be omitted, as LLMs can cite from their input (Gao et al., 2023b). Still, it is possible that separating response generation and evidence retrieval improves performance, as shown in related works on task decomposition (Sun et al., 2023) and reducing long LLM inputs,

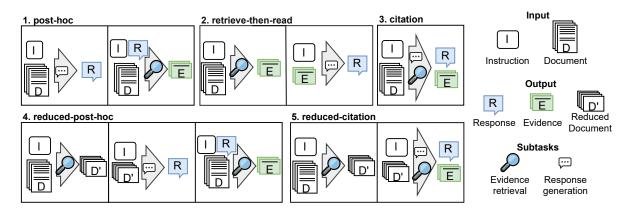


Figure 2: The approaches to attribution in long document scenarios analyzed in this work.

where Agrawal et al. (2024) found positive effects, while Xu et al. (2024) and Bai et al. (2023) did not. These works did not consider attribution, so there is a lack of knowledge on the effect of separating response generation and evidence retrieval, and the optimal approach to attribution on long documents.

The document length poses additional challenges: Recent works have found that LLM performance on long-input tasks depends on the position of the information in the context (Liu et al., 2024; Staniszewski et al., 2023; Ravaut et al., 2023). Whether this can also be observed for attribution has not yet been investigated.

Evidence quality can be automatically evaluated without external reference (Honovich et al., 2022; Yue et al., 2023; Tang et al., 2024). If evidence quality were positively correlated with response quality, bad responses could be filtered by identifying responses with bad evidence quality, thereby improving abstaining. If not, this would lead to abstaining from potentially helpful responses with insufficient evidence. Current research on the relation of response quality and evidence quality is inconclusive: Bohnet et al. (2022) and Gao et al. (2023b) reranked multiple sampled responses by evidence quality. While the former found an improvement in response quality, the latter did not. Neither provide an analysis, so we lack understanding if and how evidence quality correlates with response quality.

To close these gaps, we compile LAB, a Long-document Attribution Benchmark of 6 long-document datasets with diverse tasks (QA, classification, fact checking, NLI and summarization) and domains (science, law, governmental and Wikipedia). We conduct experiments using approaches to attribution with and without additional

retrieval on 5 LLMs of varying sizes, prompted and fine-tuned, to answer three research questions:

RQ1: What are optimal approaches for attribution in long document tasks? We find that large and fine-tuned models reach best evidence quality by directly citing from input documents, but small prompted LLMs can benefit from posthoc evidence retrieval.

RQ2: Do LLMs exhibit positional biases in evidence attribution? Concerning evidence retrieval, except for GovReport, we find no particular bias, as the predicted and gold evidence distributions are mostly similar. However, we find that response quality generally decreases as evidence appears later in the document.

RQ3: What is the relation between evidence quality and response quality? We find that evidence quality can predict response quality on datasets with single-fact responses, but not so for multi-fact responses, as models struggle with providing evidence for complex claims.

2 Related Work

Attribution Current research in attribution is done in three strains: First, some works evaluate a range of approaches in their ability to produce attributed responses (Bohnet et al., 2022; Liu et al., 2023), some proposing new datasets (Malaviya et al., 2023) or benchmarks (DeYoung et al., 2020a; Gao et al., 2023b). Second, methodological works propose new fine-tuning (Schimanski et al., 2024; Huang et al., 2024) and prompting (Berchansky et al., 2024; Fierro et al., 2024) methods to improve the citation capabilities of language models, but do not compare to approaches with additional retrieval. Both of these strains have focused on open domain QA, and neglected the long document scenario. Here, we close these gaps by providing a comprehensive investigation of attribution for long documents.

To evaluate evidence quality automatically, most works have used TRUE, Flan-T5-XXL fine-tuned on several NLI datasets (Honovich et al., 2022; Bohnet et al., 2022; Gao et al., 2023b; Fierro et al., 2024; Huang et al., 2024). More recently, Attrscore (Yue et al., 2023) and Minicheck (Tang et al., 2024) were proposed specifically for the evaluation of attributability. We compare these models and employ the best-performing for attributability evaluation.

LLMs for long documents While there is no universal definition of "long documents", existing long document benchmarks contain documents of 1500 to 50000 words average length (Shaham et al., 2023; Dong et al., 2024; An et al., 2024; Li et al., 2023b). Initial LLMs were limited to contexts of less than 2000 tokens (Brown et al., 2020; Touvron et al., 2023), but recent advances in hardware and efficiency (Dao, 2023) have spurred the development of models with context \geq 8000 tokens, e.g. Longchat (Li et al., 2023a), Mistral (Jiang et al., 2023), GPT-3.5-16K² or GPT-4-Turbo-128K.³ We add to this line of research by evaluating a range of models in their attribution capabilities.

3 Formalization

We first define the task of producing attributed responses. Based on this, we define the approaches to attribution compared in this work.

Task definition We assume an instruction I (e.g. a question) and a document D consisting of segments d (e.g. paragraphs). There are two subtasks that can be solved jointly or independently: One is to generate a *response* R (e.g. an answer) containing statements r. If the response is not abstained (e.g. by saying "unanswerable"), the other subtask is to retrieve *evidence* $E_i \subset D$ for each r_i such that r_i , is *attributable* to E_i , i.e. "according to E_i , r_i " is true (Rashkin et al., 2023).

Approaches to attribution Different approaches to attribution can be defined based on the subtask order (Fig. 2): (1) post-hoc: an LLM generates a response R, and evidence is retrieved from D based on R. (2) retrieve-then-read: Evidence

E is retrieved from D, and an LLM generates a response based on E. (3) citation: Based on D, an LLM generates a response and retrieves evidence in one step.

To decrease the input length in post-hoc and citation, D can be reduced to $D' \subset D$ via an additional initial retrieval step. This results in two further attribution approaches: (4) reduced-post-hoc and (5) reduced-citation.

4 Methods

We first introduce the datasets (§4.1) and evaluation metrics (§4.2) used in LAB, our long document attribution benchmark. We then describe our experimental setup for generation (§4.3) and retrieval (§4.4).

4.1 Datasets

The datasets in LAB are shown in Table 1. All datasets are in English. GovReport (Huang et al., 2021) is the only dataset without annotated gold evidence. To simulate gold evidence, we use BM25 to find the 2 best-matching paragraphs from a document for each sentence in the gold summary similar to Ravaut et al. (2023). Due to limited resources, we use at most 2000 test instances from any dataset (100 for GPT-4). For details and examples see §B.

4.2 Evaluation

We evaluate two main properties of attributed responses: 1. *Response quality*, i.e. whether a model-generated response is correct in reference to an annotated ground-truth. 2. *Evidence quality*, i.e. whether the provided evidence is relevant to the given response. These are evaluated with task-specific metrics (see below). For QA datasets, we additionally evaluate *Unanswerable* F1, i.e. whether models abstain from responding to unanswerable instances.

4.2.1 Response Quality

For comparability with related work, we used established metrics to evaluate response quality: Exact match F1 (EM)⁴ on QASPER (Dasigi et al., 2021; Shaham et al., 2023) and Natural Questions (Kwiatkowski et al., 2019; Bohnet et al., 2022), classification macro F1 (CF1) for Evidence Inference (DeYoung et al., 2020b), Wice (Kamoi et al., 2023) and ContractNLI (Koreeda and Manning,

²https://platform.openai.com/docs/models/ gpt-3-5-turbo

³https://platform.openai.com/docs/models/ gpt-4-turbo-and-gpt-4

⁴Found to correlate better than BERTScore (Zhang et al., 2020b) with human judgment in our preliminary experiments.

	Domain	Task	#Inst Train/Dev/Test	Doc #W	Res $ R $ /#W	#Evi	Evi Lvl
QASPER (QSP) [1]	Science	QA	2675/1005/1451	3937	1/12	1.7	para
Natural Questions (NQ) [2]	Wiki	QA	232191/6205/7307	4693	1/3	1	para
Evidence Inference (EI) [3]	Science	Cls	18545/1232/1218	3962	1/1	1.1	para
Wice (WIC) [4]	Web	FC	4234/349/358	1339	1/1	3.7	sent
ContractNLI (CNLI) [5]	Legal	NLI	7191/1037/2091	1697	1/1	1.5	para
GovReport (GR) [6]	US Gov.	Sum	15107/964/969	8464	20/517	N/A	N/A

Table 1: The datasets in LAB span multiple domains and task types. The numbers for Natural Questions differ from the original publication, as we filtered the instances (§B). Column names: Doc #W: Average number of words per document. Res |R|/#W: Number of statements / Average number of words per response. #Evi: Number of annotated evidence segments per instance. Evi Lvl: Level of annotated evidence. Tasks: QA: Question answering. Cls: Classification. FC: Fact checking. NLI: Natural Language Inference. Sum: Summarization. [1] Dasigi et al. (2021) [2] Kwiatkowski et al. (2019) [3] DeYoung et al. (2020b) [4] Kamoi et al. (2023) [5] Koreeda and Manning (2021) [6] Huang et al. (2021)

2021) and ROUGE-L⁵ (RL, Lin 2004) for GovReport (Huang et al., 2021; Shaham et al., 2023).

4.2.2 Evidence Quality

Evidence F1 (EF1) For datasets that define a *fixed* response vocabulary (i.e. Evidence Inference, Wice and ContractNLI), we compute evidence quality as evidence F1, comparing the predicted evidence with annotated ground truth evidence. If there is no annotated evidence, evidence F1 is 1 if no evidence was predicted and otherwise 0.

Attributability (ATT) For the other datasets, evidence F1 is insufficient: GovReport does not come with annotated evidence, and for datasets with free-form responses (QASPER and Natural Questions), evidence F1 is too rigid: A model might produce a response different from the ground truth, but supported by the retrieved evidence. Even though the predicted evidence is relevant to the predicted response, evidence F1 might be low. For these datasets, we evaluate evidence quality as attributability⁶ (Rashkin et al., 2023), (Gao et al., 2023b; Huang et al., 2021; Schimanski et al., 2024). We assume an attributability evaluation model $M_a(E, r) \rightarrow \{1, 0\}$. The attributability score (AS) of a response is computed as the proportion of attributable statements.

$$ATT = \frac{1}{n} \sum_{i=1}^{n} M_{a}(E_{i}, r_{i})$$

On QA tasks, models can abstain from responding. In these cases, we do not evaluate attributability, as no evidence is required. Because this could encourage abstaining from responding too often, we additionally evaluate Unanswerable F1 (see below).

4.2.3 Attributability Evaluation Model Selection

To select a model for attributability evaluation, we created test datasets for QASPER, Natural Questions and GovReport, and evaluated TRUE (Honovich et al., 2022), AttrScore (Yue et al., 2023) and Minicheck (Tang et al., 2024). For AttrScore, we map "Contradictory" and "Extrapolatory" predictions to a single "not attributable" class.

Human annotation We generated attributed responses using GPT 3.5-post-hoc with BM25 for evidence retrieval. Two authors of this study, both holders of a Master's degree and fluent in English, annotated attributability (attributable or not attributable) for 200 responses (200 sentences for GovReport) and reached an agreement of 0.74 (QASPER), 0.77 (Natural Questions) and 0.76 (Govreport) Cohen's κ .

Results We report accuracy (Gao et al., 2023b) and balanced accuracy (Tang et al., 2024) scores in Table 2. The scores are comparable to Gao et al. (2023b), who reported 85% accuracy and Tang et al. (2024), who reported between 59% and 84% balanced accuracy on their respective benchmarks. We select the best-performing model to evaluate attributability: Minicheck for QASPER, and TRUE for Natural Questions and GovReport.

4.2.4 Unanswerable F1 (UF1)

We set this up as a classification task similar to Slobodkin et al. (2023). Gold labels are determined depending on the number of annotations (Kwiatkowski et al., 2019): For 3 annotations or less: "Unanswerable" if all annotators annotated

⁵ROUGE has shown good correlation with human relevance judgments in Wu et al. (2024).

⁶Also known as citation recall (Gao et al., 2023b).

Model	QSP	NQ	GR
TRUE	79/80	83/83	79/78
AttrScore	76/71	68/67	76/52
Minicheck	83/82	82/82	79/70

Table 2: Attributability evaluation model selection. Metrics: accuracy / balanced accuracy (Tang et al., 2024)

unanswerable, else "answerable". More than 3 annotations: "Unanswerable" if at most one annotator did not annotate unanswerable, else "answerable". If a model abstains, its prediction is set to "unanswerable", else "answerable".

To detect abstaining, we compiled a list of keyphrases based on Slobodkin et al. (2023) and manual inspection. If a response contained a keyphrase, any predicted evidence was removed, and the response was set to "unanswerable" (see §G).

4.3 Generation

Model selection We focus on two groups of LLMs with at least 8K tokens input length: (1) The large state of the art models GPT-3.5⁷ and GPT-4⁸, as they hold top positions in other long document benchmarks (Li et al., 2023b; Shaham et al., 2023; An et al., 2024) (2) Small (~3-7B) models that are accessible with limited resources. We tested a range of models with citation on QASPER and GovReport and selected Longchat⁹ (Li et al., 2023a) and Mistral¹⁰ (Jiang et al., 2023) as the best-performing for prompting and Flan-T5 ¹¹ (Longpre et al., 2023) as the best performing for fine-tuning. For complete selection results and hyperparameters see §E.

Prompts We employ separate prompt sets for citation and non-citation. Similar to Shaham et al. (2023), we keep instructions short, including guidance on the expected responses and output format. Prompts contained three in-context examples, where documents were shortened to title, section headings and annotated evidence. For details and prompt optimization experiments, see §C.

Response parsing For all datasets except Gov-Report, responses consist of single statements. For GovReport, we split responses into statements (sentences) using NLTK (Loper and Bird, 2002). For citation, LLMs are expected to generate segment identifiers ("[1] [2]") at the end of each statement.

4.4 Retrieval

Retriever selection For retrieval in post-hoc, retrieve-then-read and reduced, we employ sparse and dense retrievers that showed good performance in related work¹² (Thakur et al., 2021): BM25 (Robertson and Zaragoza, 2009; Gao et al., 2023b), GTR (Ni et al., 2022; Gao et al., 2023b; Bohnet et al., 2022), Contriever (Izacard et al., 2021; Xu et al., 2024; Bai et al., 2023), Dragon (Lin et al., 2023; Xu et al., 2024) and the best-performing Sentence Transformer "all-mpnet-base-v2"¹³ (Reimers and Gurevych, 2019). For each combination of approach and task, we selected the best-performing retriever using GPT-3.5 as response generator (see §F).

Details In retrieve-then-read and reduced, queries were constructed based on information available in the instruction (e.g. question or a claim). For GovReport, similar to Zhang et al. (2020a), we created queries from all document segments and retrieved paragraphs based on self-similarity. In post-hoc, queries were constructed based on the instruction and the generated response. For both post-hoc and retrieve-then-read, we retrieve 5 evidence segments for Wice, and 2 for all other datasets based on evidence statistics (see Table 1). In reduced approaches we reduce input documents to 10 segments based on (Xu et al., 2024) (see §F).

5 Experiments

5.1 RQ1: What are optimal approaches to attribution in long document tasks?

Table 3 shows the results from all combinations of selected models. Due to the large number of experiments, all results are from single runs.

Which approach produces the highest evidence quality? Flan-T5-XL has higher average scores than GPT-3.5 and GPT-4, while the Longchat and Mistral scores are lower. For GPT-3.5, GPT-4 and Flan-T5, citation / reduced-citation results in the best evidence quality on average and most datasets, and retrieve-then-read performs

⁷gpt-35-turbo-0613-16k

⁸gpt-4-turbo-128k

⁹Longchat-7B-v1.5-32K

¹⁰Mistral-7B-Instruct-v0.2

¹¹Flan-T5-XL

¹²For efficiency reasons, we do not use LLMs for retrieval. ¹³https://sbert.net/docs/sentence_transformer/ pretrained_models.html#semantic-search-models

			QSP			NQ]	EI	W	/IC	Cl	NLI	G	βR	Av	g
		EM	ATT	UF1	EM	ATT	UF1	CF1	EF1	CF1	EF1	CF1	EF1	RL	ATT	RQ	EQ
GPT-3.5	p-h	45	62	65	51	44	58	77	22	52	48	44	40	26	74	49.17	48.33
	rtr	42	78	51	50	42	57	73	25	50	44	47	41	21	40	47.17	45.00
	cit	51	55	70	47	38	53	78	50	52	59	43	53	26	59	49.50	52.33
	r-p-h	48	71	58	50	45	57	78	22	52	48	45	40	22	64	49.17	48.33
	r-cit	50	69	64	46	38	53	78	52	48	63	48	57	22	58	48.67	56.17
GPT-4	p-h	65	68	68	52	42	56	87	24	32	36	66	50	27	63	54.83	47.17
	rtr	56	83	56	58	36	61	74	31	22	28	64	59	20	27	49.00	44.00
	cit	68	76	71	51	49	57	86	64	35	47	63	64	27	62	55.00	60.33
	r-p-h	62	71	69	51	43	57	84	24	28	30	65	50	22	54	52.00	45.33
	r-cit	63	76	66	54	49	58	83	49	33	46	64	67	22	55	53.17	57.00
Flan-T5	p-h	55	67	58	81	61	74	86	22	44	46	77	57	27	90	61.67	57.17
	rtr	43	74	55	79	62	74	77	25	43	43	64	58	19	67	54.17	54.83
	cit	53	57	56	84	75	71	83	59	53	70	77	78	25	71	62.50	68.33
	r-p-h	53	72	58	80	62	75	87	22	45	46	76	58	23	84	60.67	57.33
	r-cit	52	62	55	84	75	73	84	57	53	68	75	75	22	68	61.67	67.50
Longchat	p-h	23	57	62	21	33	38	66	22	23	31	38	33	24	67	32.50	40.50
	rtr	29	56	49	27	32	43	43	25	19	25	39	39	21	41	29.67	36.33
	cit	21	6	60	17	2	38	66	13	24	19	36	14	25	9	31.50	10.50
	r-p-h	33	58	54	25	35	41	61	22	20	27	33	30	22	63	32.33	39.17
	r-cit	26	26	53	21	4	42	65	13	20	25	24	12	22	23	29.67	17.17
Mistral	p-h	32	67	59	28	42	43	75	20	37	45	41	40	22	63	39.17	46.17
	rtr	27	76	50	30	42	46	66	25	37	42	51	43	20	39	38.50	44.50
	cit	35	39	61	26	15	41	75	27	34	39	47	38	22	0	39.83	26.33
	r-p-h	31	71	58	29	44	43	76	21	38	45	45	38	21	64	40.00	47.17
	r-cit	36	53	58	28	21	42	77	26	35	47	51	44	22	1	41.50	32.00

Table 3: Evaluation on LAB, all scores show percentages. Citation / reduced-citation mostly perform best, with notable exceptions for GovReport and Longchat (see §5.1). p-h: post-hoc. rtr: retrieve-then-read. cit: citation. r-: reduced-. EM: Exact match F1, ATT: Attributability, UF1: Unanswerable F1, CF1: Classification F1, EF1: Evidence F1, RL: Rouge-L, RQ (EQ): Average response (evidence) quality, mean of all scores with blue (green) shade.

worst. Post-hoc works best for Longchat and Mistral, and for all models on GovReport.

Does citation hurt response quality? It could be assumed that post-hoc results in better response quality than citation, as task decomposition can improve performance (Gao et al., 2023a). We compare average response quality between (reduced-)citation and (reduced-)post-hoc for GPT-3.5, GPT-4 and Flan-T5-XL. In no case, the response quality for citation is more than 0.5 points lower than for post-hoc, showing that citation has a minimal effect on response quality.

Does performance depend on document length? Tables 7 and 8 show the correlation between response quality or evidence quality and document length, which is mostly negative. A notable exception is GPT-4 evaluated for response quality, where correlation with document length is positive on all tasks but GovReport.

Does reduction of the input document help? Comparing reduced-post-hoc to post-hoc and reduced-citation to citation, we find that response quality is mostly better for the non-reduced variant, with the exception of Mistral. Regarding evidence quality, reduction only helps for GPT-3.5citation, Longchat-citation and -post-hoc and Mistral-citation.

Discussion Citation or reduced-citation result in the best average evidence quality, while not hurting response quality, in line with recent work showing LLM capabilities for retrieval (Ma et al., 2023). The GovReport task and the small models Longchat and Mistral are exceptions to this, as post-hoc results in better evidence quality in these cases. For GovReport, the higher evidence quality with post-hoc can be explained with the "repetitive" nature of the summarization task, since the high overlap between response statements and document provides good conditions for retrievers to find evidence. For the small models, related work has shown that they lack instruction following capability to perform evidence extraction (Gao et al., 2023b; Schimanski et al., 2024), making post-hoc the better approach for the model.

Comparing models, fine-tuned Flan-T5-XL has higher average scores for response and evidence quality than the large prompted models GPT-3.5 and GPT-4. This could also be observed in related work (Huang et al., 2024; Schimanski et al., 2024). Regarding the relation between input length and performance, we mostly found negative correlation, similar to Bai et al. (2023) and Kwan et al. (2023). Still, similar to Xu et al. (2024) and Bai et al. (2023), we have not found a general beneficial effect of input reduction on performance. The positive results from Agrawal et al. (2024) were obtained in a multi-document setting, where there is no logical coherence between the input documents. In contrast, the logical coherence in long documents can be disrupted through reduction, which can make processing of the reduced document more difficult.

5.2 RQ2: Do LLMs exhibit positional biases in attribution?

Several works have shown that LLM performance depends on the position of information in the input (Liu et al., 2024; Staniszewski et al., 2023; Ravaut et al., 2023). We investigate whether this phenomenon exists for attribution.

Do predicted and gold evidence distributions agree? Figure 3 (top) shows the predicted evidence distributions from citation¹⁴ and the gold distributions.¹⁵ The models generally follow the gold evidence distribution, with Longchat showing the strongest deviation. GovReport is an exception: all models show a higher focus on the beginning of the document, especially Flan-T5-XL. Figures 5 and 6 show the relation of evidence quality and the position of gold or predicted evidence, respectively. Neither of them show a clear dependence of evidence quality on evidence position.

Does response quality depend on the position of gold evidence? We grouped instances by evidence position and evaluated the approaches with full document input (citation and post-hoc) separately for each group (Fig. 3, bottom). The strong fluctuations of GPT-4 can be explained by the fact that it was evaluated on 100 samples only. It seems that response quality decreases as evidence appears later in the document. Similar to Ravaut et al. (2023), we computed Spearman correlation between response quality and evidence position,

and find that correlation is mostly negative, but not always significant (Table 5).

Discussion Except for GovReport, we could not find positional biases in LLM evidence retrieval. From the results of Liu et al. (2024), we expected to find a "Lost in the Middle" effect, i.e. a reduction of retrieved evidence or performance in the middle of documents. Rather, we found a decrease in response quality towards the end of the document similar to Ravaut et al. (2023). We and Ravaut et al. (2023) work with coherent long documents, while Liu et al. (2024) work in a RAG-like setup, where the input are multiple documents without coherence, and models might expect an ordering by relevance. This might explain the different results.

5.3 RQ3: What is the relation between evidence quality and response quality?

Attributability evaluation models (Honovich et al., 2022; Yue et al., 2023; Tang et al., 2024) can evaluate evidence quality without external reference. If evidence quality were positively correlated with response quality, this could be used to abstain from low-quality responses. We test this with *selective prediction* (El-Yaniv and Wiener, 2010), using evidence quality scores from attributability evaluation as an estimate of *confidence*.

Selective Prediction We begin by filtering predicted responses that don't require evidence¹⁶, as attributability cannot be evaluated on these. We sort the remaining *l* predictions by evidence quality¹⁷ in descending order, obtaining the ordered set of responses \mathcal{R}_{sel} . For each $t \in \{0...l\}$, we compute average response quality¹⁸ on the subset of \mathcal{R}_{sel} up to *t* and the coverage (the proportion of responses evaluated). We evaluate the estimation of confidence through evidence quality by computing the area under the response quality-coverage curve (AUC) (Chen et al., 2023).

Is evidence quality a good estimate of confidence in selective prediction? Table 4 shows the AUC difference between ordering predictions by attributability and a random order baseline (mean of

¹⁴We focus on citation because only in this approach the LLM performs evidence retrieval.

¹⁵For GovReport, we matched summary sentences to paragraphs using BM25 to obtain gold evidence, see §4.1

¹⁶"Unanswerable" on QASPER and Natural Questions, "not supported" on Wice, "not mentioned" on ContractNLI.

¹⁷We evaluated evidence quality as attributability for all datasets, as it does not require annotated evidence. We used Minicheck(Tang et al., 2024) for QASPER and TRUE (Honovich et al., 2022) for all other datasets (§4.2.3)

¹⁸As filtering responses that do not require evidence produces a strong class imbalance, we use micro F1 instead of macro F1 for Wice and ContractNLI

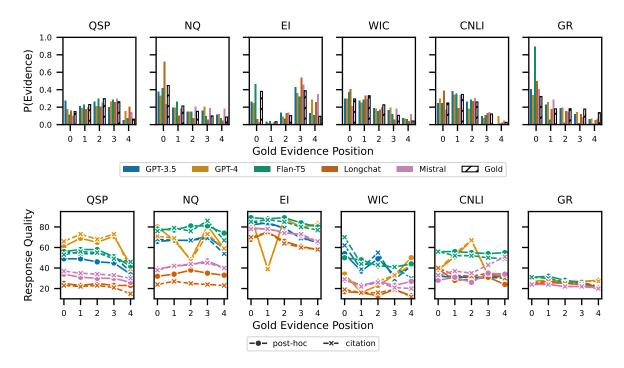


Figure 3: Top: Evidence distribution (predicted via citation) by position in the document. Except for GovReport, no positional bias is visible. Bottom: Response quality by position of gold evidence in the document. Negative correlation between evidence position and response quality is visible in several cases (Table 5) (see §5.2).

		U Q EM	SP UF1	N EM	IQ UF1	EI CF1	WIC CF1	CNLI CF1	GR RL
GPT-3.5	post-hoc citation		2	17	20 18	12	4	19	0
GPT-4	post-hoc citation	4	1 3	20 6	27 18	7 10	10 7	16 20	0
Flan-T5	post-hoc citation	0 2	2	13 11	12 10	7	1 3	8 8	0 -1
Longchat	post-hoc citation	6 4	2 1	13 4	20 7	18 10	16 11	26 15	0
Mistral	post-hoc citation	6 6	2 1	13 9	19 12	9 9	14 12	23 15	1 0

Table 4: Difference in response quality-coverage AUC between responses ordered by evidence quality (attributability) and random ordering. Evidence quality predicts response quality on several datasets (see §5.3)

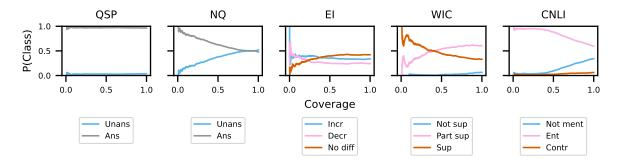


Figure 4: Gold class distribution in selective prediction for GPT-3.5-citation.

10 repeats). We see that attributability is an effective estimate of confidence on Natural Questions, Evidence Inference and ContractNLI, and to some extent on Wice. On QASPER, and GovReport, the difference to the random baseline is small.

Do unanswerable instances have lower evidence quality? For instances annotated as "unanswerable", "not supported" or "not mentioned", there is no annotated evidence. If models give different responses, the evidence quality should be low, and these should be filtered in selective prediction. Fig. 4 shows the distribution of gold responses in selective prediction. As expected, the proportion of such instances without sufficient evidence decreases with lower coverage for Natural Questions, Wice and ContractNLI but, surprisingly, not for QASPER.

Why does evidence quality fail to predict response quality? We consider GovReport a special case, as its long responses are evaluated in their entirety, which might be too coarse-grained to reflect the per-statement evaluation of evidence quality. This is corroborated by the fact that systemlevel correlation between evidence quality and response quality is significantly positive for all datasets except GovReport (Table 6).

For Wice and QASPER, the possible causes are: (1) Responses are correct, but the evidence is insufficient. (2) Responses are incorrect, but the evidence is sufficient. (3) The attributability scores are wrong. We performed a manual analysis on the 50 responses with the lowest attributability from GPT-3.5-citation: For QASPER, the responses were often correct (answer F1 of 66), but the evidence was insufficient in 46 cases. For Wice, this could be observed in 39 cases. This implies that the LLM's failure to extract sufficient evidence is the main reason for low correlation between evidence and response quality.

For Wice, the attribution evaluation model failed to recognize evidence for "partially supported" claims in 8 cases, as it is only trained to distinguish "supported" and "not supported". This can be seen in Fig. 4, where the proportion of "partially supported" decreases with lower coverage.

Discussion We explain the differences in the relationship between evidence quality and response quality by the varying dataset complexity. While Natural Questions, ContractNLI and Evidence Inference focus on single facts (e.g. a single entity or a specific contractual obligation), Wice and QASPER instances often contain multiple facts (e.g. an enumeration or multiple subclaims), which is also reflected in the higher number of evidence segments per instance (Table 1). Models respond correctly, but fail to point to all necessary evidence. This is in line with related work on attribution: While Bohnet et al. (2022) found that response quality can be improved by attributability-based reranking on Natural Questions, Gao et al. (2023b) did not find this on their more complex benchmark.

6 Conclusion

In our experiments on LAB, we found that citation is a promising approach to attribution for large or fine-tuned models, while for small prompted models, post-hoc extraction can improve performance. We did not find a "Lost in the Middle" effect, but negative correlation between evidence position and response quality in some cases. Finally, we showed that evidence quality can predict response quality for responses with low complexity. We hope that our results, code and data spur further research on long document assistants, most prominently: (1) Improving the citation capabilities of LLMs for complex responses. (2) Combining attributability evaluation models and iterative self-refinement (Gao et al., 2023a) to try to improve abstained responses.

7 Limitations

Using LLMs for retrieval LLMs have shown good performance in reranking tasks (e.g. Ma et al. 2023). For efficiency reasons, we did not employ LLMs for retrieval. Instead, we employed stateof-the-art retrievers and implemented a rigorous selection procedure, elucidating the best retriever for each combination of task and approach. In the case of reduced approaches, we deem it unlikely to see large beneficial effects: The "pressure" on the retrievers was already low, as they only had to retrieve 1-3 relevant segments among 10 retrieved in total.

For post-hoc and retrieve-then-read, it could be that using LLMs for evidence retrieval improves performance. However this would not change our main claims: Our experiments with the citation approach already show that using LLMs for evidence retrieval works best. Therefore, we found the trade-off between increased computational cost and additional insights not favorable towards employing LLMs for evidence retrieval in post-hoc and retrieve-then-read. This might be different for researchers or practicioners interested in maximal performance.

Evaluation of evidence quality While our attributability model selection experiments showed that these models obtain good accuracy, our analysis in 5.3 showed that edge cases are not yet handled well. Research into solving such edge cases is a promising direction for future work.

Datasets We compiled a benchmark with diverse tasks, domains, response and document lengths, but naturally, we were not able to cover all variations of these properties. Many long document datasets and benchmarks are available (e.g. Li et al. 2023b; An et al. 2024; Shaham et al. 2023), but only few contain annotated evidence, which we required for the positional bias analysis in our paper (not finding a long document summarization dataset with annotated evidence, we resorted to GovReport). Given that we found only limited positional biases, extending our work to more datasets with and without annotated evidence is an interesting direction for future work.

8 Potential Risks

The goal of this work is to promote the development of more trustworthy long document assistants, which we deem a promising, but low-risk research goal. Similarly, we deem our research methodology to be of low risk: All datasets used were created for NLP research, do not contain personal, harmful or sensitive data and were published under permissive licenses (Table 9). We did not employ human annotators other than the authors of the study themselves.

9 Acknowledgements

This work was funded by the European Union (ERC, InterText, 101054961). Views and opinions expressed are however those of the authors only and do not necessarily reflect those of the European Union or the European Research Council. Neither the European Union nor the granting authority can be held responsible for them. This work has been funded by the LOEWE Distinguished Chair "Ubiquitous Knowledge Processing", LOEWE initiative, Hesse, Germany (Grant Number: LOEWE/4a//519/05/00.002(0002)/81). We gratefully acknowledge the support of Microsoft with a grant for access to OpenAI GPT models via the Azure cloud (Accelerate Foundation Model Academic Research).

References

- Devanshu Agrawal, Shang Gao, and Martin Gajek. 2024. Can't remember details in long documents? you need some r&r. *ArXiv preprint*, abs/2403.05004.
- Chenxin An, Shansan Gong, Ming Zhong, Xingjian Zhao, Mukai Li, Jun Zhang, Lingpeng Kong, and Xipeng Qiu. 2024. L-eval: Instituting standardized evaluation for long context language models. In *Proceedings of the 62nd Annual Meeting of the Association for Computational Linguistics (Volume 1: Long Papers)*, pages 14388–14411, Bangkok, Thailand. Association for Computational Linguistics.
- Yushi Bai, Xin Lv, Jiajie Zhang, Hongchang Lyu, Jiankai Tang, Zhidian Huang, Zhengxiao Du, Xiao Liu, Aohan Zeng, Lei Hou, Yuxiao Dong, Jie Tang, and Juanzi Li. 2023. Longbench: A bilingual, multitask benchmark for long context understanding. *ArXiv preprint*, abs/2308.14508.
- Moshe Berchansky, Daniel Fleischer, Moshe Wasserblat, and Peter Izsak. 2024. Cotar: Chainof-thought attribution reasoning with multi-level granularity. *ArXiv preprint*, abs/2404.10513.
- Bernd Bohnet, Vinh Q Tran, Pat Verga, Roee Aharoni, Daniel Andor, Livio Baldini Soares, Massimiliano Ciaramita, Jacob Eisenstein, Kuzman Ganchev, Jonathan Herzig, et al. 2022. Attributed question answering: Evaluation and modeling for attributed large language models. *ArXiv preprint*, abs/2212.08037.
- Tom B. Brown, Benjamin Mann, Nick Ryder, Melanie Subbiah, Jared Kaplan, Prafulla Dhariwal, Arvind Neelakantan, Pranav Shyam, Girish Sastry, Amanda Askell, Sandhini Agarwal, Ariel Herbert-Voss, Gretchen Krueger, Tom Henighan, Rewon Child, Aditya Ramesh, Daniel M. Ziegler, Jeffrey Wu, Clemens Winter, Christopher Hesse, Mark Chen, Eric Sigler, Mateusz Litwin, Scott Gray, Benjamin Chess, Jack Clark, Christopher Berner, Sam McCandlish, Alec Radford, Ilya Sutskever, and Dario Amodei. 2020. Language models are few-shot learners. In Advances in Neural Information Processing Systems 33: Annual Conference on Neural Information Processing Systems 2020, NeurIPS 2020, December 6-12, 2020, virtual.
- Jiefeng Chen, Jinsung Yoon, Sayna Ebrahimi, Sercan Arik, Tomas Pfister, and Somesh Jha. 2023. Adaptation with self-evaluation to improve selective prediction in LLMs. In *Findings of the Association* for Computational Linguistics: EMNLP 2023, pages 5190–5213, Singapore. Association for Computational Linguistics.

- Wei-Lin Chiang, Zhuohan Li, Zi Lin, Ying Sheng, Zhanghao Wu, Hao Zhang, Lianmin Zheng, Siyuan Zhuang, Yonghao Zhuang, Joseph E. Gonzalez, Ion Stoica, and Eric P. Xing. 2023. Vicuna: An opensource chatbot impressing gpt-4 with 90%* chatgpt quality. *lmsys.org/blog*.
- Tri Dao. 2023. Flashattention-2: Faster attention with better parallelism and work partitioning. *ArXiv* preprint, abs/2307.08691.
- Pradeep Dasigi, Kyle Lo, Iz Beltagy, Arman Cohan, Noah A. Smith, and Matt Gardner. 2021. A dataset of information-seeking questions and answers anchored in research papers. In Proceedings of the 2021 Conference of the North American Chapter of the Association for Computational Linguistics: Human Language Technologies, pages 4599–4610, Online. Association for Computational Linguistics.
- Jay DeYoung, Sarthak Jain, Nazneen Fatema Rajani, Eric Lehman, Caiming Xiong, Richard Socher, and Byron C. Wallace. 2020a. ERASER: A benchmark to evaluate rationalized NLP models. In *Proceedings* of the 58th Annual Meeting of the Association for Computational Linguistics, pages 4443–4458, Online. Association for Computational Linguistics.
- Jay DeYoung, Eric Lehman, Benjamin Nye, Iain Marshall, and Byron C. Wallace. 2020b. Evidence inference 2.0: More data, better models. In Proceedings of the 19th SIGBioMed Workshop on Biomedical Language Processing, pages 123–132, Online. Association for Computational Linguistics.
- Zican Dong, Tianyi Tang, Junyi Li, Wayne Xin Zhao, and Ji-Rong Wen. 2024. BAMBOO: A comprehensive benchmark for evaluating long text modeling capacities of large language models. In Proceedings of the 2024 Joint International Conference on Computational Linguistics, Language Resources and Evaluation (LREC-COLING 2024), pages 2086–2099, Torino, Italia. ELRA and ICCL.
- Ran El-Yaniv and Yair Wiener. 2010. On the foundations of noise-free selective classification. *Journal of Machine Learning Research*, 11(53):1605–1641.
- Constanza Fierro, Reinald Kim Amplayo, Fantine Huot, Nicola De Cao, Joshua Maynez, Shashi Narayan, and Mirella Lapata. 2024. Learning to plan and generate text with citations. *ArXiv preprint*, abs/2404.03381.
- Luyu Gao, Zhuyun Dai, Panupong Pasupat, Anthony Chen, Arun Tejasvi Chaganty, Yicheng Fan, Vincent Zhao, Ni Lao, Hongrae Lee, Da-Cheng Juan, and Kelvin Guu. 2023a. RARR: Researching and revising what language models say, using language models. In *Proceedings of the 61st Annual Meeting of the Association for Computational Linguistics (Volume 1: Long Papers)*, pages 16477–16508, Toronto, Canada. Association for Computational Linguistics.
- Tianyu Gao, Howard Yen, Jiatong Yu, and Danqi Chen. 2023b. Enabling large language models to generate

text with citations. In *Proceedings of the 2023 Conference on Empirical Methods in Natural Language Processing*, pages 6465–6488, Singapore. Association for Computational Linguistics.

- Or Honovich, Roee Aharoni, Jonathan Herzig, Hagai Taitelbaum, Doron Kukliansy, Vered Cohen, Thomas Scialom, Idan Szpektor, Avinatan Hassidim, and Yossi Matias. 2022. TRUE: Re-evaluating factual consistency evaluation. In *Proceedings of the Second DialDoc Workshop on Document-grounded Dialogue and Conversational Question Answering*, pages 161– 175, Dublin, Ireland. Association for Computational Linguistics.
- Edward J. Hu, Yelong Shen, Phillip Wallis, Zeyuan Allen-Zhu, Yuanzhi Li, Shean Wang, Lu Wang, and Weizhu Chen. 2022. Lora: Low-rank adaptation of large language models. In *The Tenth International Conference on Learning Representations, ICLR 2022, Virtual Event, April 25-29, 2022.* OpenReview.net.
- Chengyu Huang, Zeqiu Wu, Yushi Hu, and Wenya Wang. 2024. Training language models to generate text with citations via fine-grained rewards. *ArXiv* preprint, abs/2402.04315.
- Luyang Huang, Shuyang Cao, Nikolaus Parulian, Heng Ji, and Lu Wang. 2021. Efficient attentions for long document summarization. In *Proceedings of the 2021 Conference of the North American Chapter of the Association for Computational Linguistics: Human Language Technologies*, pages 1419–1436, Online. Association for Computational Linguistics.
- Gautier Izacard, Mathilde Caron, Lucas Hosseini, Sebastian Riedel, Piotr Bojanowski, Armand Joulin, and Edouard Grave. 2021. Unsupervised dense information retrieval with contrastive learning. *ArXiv preprint*, abs/2112.09118.
- Albert Q. Jiang, Alexandre Sablayrolles, Arthur Mensch, Chris Bamford, Devendra Singh Chaplot, Diego de las Casas, Florian Bressand, Gianna Lengyel, Guillaume Lample, Lucile Saulnier, Lélio Renard Lavaud, Marie-Anne Lachaux, Pierre Stock, Teven Le Scao, Thibaut Lavril, Thomas Wang, Timothée Lacroix, and William El Sayed. 2023. Mistral 7b. ArXiv preprint, abs/2310.06825.
- Ryo Kamoi, Tanya Goyal, Juan Diego Rodriguez, and Greg Durrett. 2023. WiCE: Real-world entailment for claims in Wikipedia. In *Proceedings of the 2023 Conference on Empirical Methods in Natural Language Processing*, pages 7561–7583, Singapore. Association for Computational Linguistics.
- Yuta Koreeda and Christopher Manning. 2021. ContractNLI: A dataset for document-level natural language inference for contracts. In *Findings of the Association for Computational Linguistics: EMNLP* 2021, pages 1907–1919, Punta Cana, Dominican Republic. Association for Computational Linguistics.

- Ilia Kuznetsov, Jan Buchmann, Max Eichler, and Iryna Gurevych. 2022. Revise and Resubmit: An Intertextual Model of Text-based Collaboration in Peer Review. *Computational Linguistics*, 48(4):949–986.
- Wai-Chung Kwan, Xingshan Zeng, Yufei Wang, Yusen Sun, Liangyou Li, Lifeng Shang, Qun Liu, and Kam-Fai Wong. 2023. M4le: A multi-ability multirange multi-task multi-domain long-context evaluation benchmark for large language models. ArXiv preprint, abs/2310.19240.
- Tom Kwiatkowski, Jennimaria Palomaki, Olivia Redfield, Michael Collins, Ankur Parikh, Chris Alberti, Danielle Epstein, Illia Polosukhin, Jacob Devlin, Kenton Lee, Kristina Toutanova, Llion Jones, Matthew Kelcey, Ming-Wei Chang, Andrew M. Dai, Jakob Uszkoreit, Quoc Le, and Slav Petrov. 2019. Natural questions: A benchmark for question answering research. *Transactions of the Association for Computational Linguistics*, 7:452–466.
- Dacheng Li, Rulin Shao, Anze Xie, Ying Sheng, Lianmin Zheng, Joseph E. Gonzalez, Ion Stoica, and Hao Zhang. 2023a. How long can open-source llms truly promise on context length? *lmsys.org/blog*.
- Jiaqi Li, Mengmeng Wang, Zilong Zheng, and Muhan Zhang. 2023b. Loogle: Can long-context language models understand long contexts? *ArXiv preprint*, abs/2311.04939.
- Chin-Yew Lin. 2004. ROUGE: A package for automatic evaluation of summaries. In *Text Summarization Branches Out*, pages 74–81, Barcelona, Spain. Association for Computational Linguistics.
- Sheng-Chieh Lin, Akari Asai, Minghan Li, Barlas Oguz, Jimmy Lin, Yashar Mehdad, Wen tau Yih, and Xilun Chen. 2023. How to train your dragon: Diverse augmentation towards generalizable dense retrieval. *ArXiv preprint*, abs/2302.07452.
- Nelson Liu, Tianyi Zhang, and Percy Liang. 2023. Evaluating verifiability in generative search engines. In *Findings of the Association for Computational Linguistics: EMNLP 2023*, pages 7001–7025, Singapore. Association for Computational Linguistics.
- Nelson F. Liu, Kevin Lin, John Hewitt, Ashwin Paranjape, Michele Bevilacqua, Fabio Petroni, and Percy Liang. 2024. Lost in the Middle: How Language Models Use Long Contexts. *Transactions of the Association for Computational Linguistics*, 12:157–173.
- Shayne Longpre, Le Hou, Tu Vu, Albert Webson, Hyung Won Chung, Yi Tay, Denny Zhou, Quoc V Le, Barret Zoph, Jason Wei, and Adam Roberts. 2023. The flan collection: Designing data and methods for effective instruction tuning. In *Proceedings of the* 40th International Conference on Machine Learning, volume 202 of *Proceedings of Machine Learning Research*, pages 22631–22648. PMLR.
- Edward Loper and Steven Bird. 2002. NLTK: The natural language toolkit. In *Proceedings of the ACL-02*

Workshop on Effective Tools and Methodologies for Teaching Natural Language Processing and Computational Linguistics, pages 63–70, Philadelphia, Pennsylvania, USA. Association for Computational Linguistics.

- Ilya Loshchilov and Frank Hutter. 2019. Decoupled weight decay regularization. In 7th International Conference on Learning Representations, ICLR 2019, New Orleans, LA, USA, May 6-9, 2019. OpenReview.net.
- Xueguang Ma, Xinyu Zhang, Ronak Pradeep, and Jimmy Lin. 2023. Zero-shot listwise document reranking with a large language model. *ArXiv preprint*, abs/2305.02156.
- Chaitanya Malaviya, Subin Lee, Sihao Chen, Elizabeth Sieber, Mark Yatskar, and Dan Roth. 2023. Expertqa: Expert-curated questions and attributed answers. *ArXiv preprint*, abs/2309.07852.
- Niklas Muennighoff, Hongjin Su, Liang Wang, Nan Yang, Furu Wei, Tao Yu, Amanpreet Singh, and Douwe Kiela. 2024. Generative representational instruction tuning. *ArXiv preprint*, abs/2402.09906.
- Jianmo Ni, Chen Qu, Jing Lu, Zhuyun Dai, Gustavo Hernandez Abrego, Ji Ma, Vincent Zhao, Yi Luan, Keith Hall, Ming-Wei Chang, and Yinfei Yang. 2022. Large dual encoders are generalizable retrievers. In Proceedings of the 2022 Conference on Empirical Methods in Natural Language Processing, pages 9844–9855, Abu Dhabi, United Arab Emirates. Association for Computational Linguistics.
- Hannah Rashkin, Vitaly Nikolaev, Matthew Lamm, Lora Aroyo, Michael Collins, Dipanjan Das, Slav Petrov, Gaurav Singh Tomar, Iulia Turc, and David Reitter. 2023. Measuring Attribution in Natural Language Generation Models. *Computational Linguistics*, 49(4):777–840.
- Mathieu Ravaut, Aixin Sun, Nancy F. Chen, and Shafiq Joty. 2023. On context utilization in summarization with large language models. *ArXiv preprint*, abs/2310.10570.
- Nils Reimers and Iryna Gurevych. 2019. Sentence-BERT: Sentence embeddings using Siamese BERTnetworks. In Proceedings of the 2019 Conference on Empirical Methods in Natural Language Processing and the 9th International Joint Conference on Natural Language Processing (EMNLP-IJCNLP), pages 3982–3992, Hong Kong, China. Association for Computational Linguistics.
- Stephen Robertson and Hugo Zaragoza. 2009. The probabilistic relevance framework: Bm25 and beyond. *Foundations and Trends*® *in Information Retrieval*, 3(4):333–389.
- Tobias Schimanski, Jingwei Ni, Mathias Kraus, Elliott Ash, and Markus Leippold. 2024. Towards faithful and robust llm specialists for evidence-based question-answering. *ArXiv preprint*, abs/2402.08277.

- Uri Shaham, Maor Ivgi, Avia Efrat, Jonathan Berant, and Omer Levy. 2023. ZeroSCROLLS: A zero-shot benchmark for long text understanding. In *Findings of the Association for Computational Linguistics: EMNLP 2023*, pages 7977–7989, Singapore. Association for Computational Linguistics.
- Aviv Slobodkin, Omer Goldman, Avi Caciularu, Ido Dagan, and Shauli Ravfogel. 2023. The curious case of hallucinatory (un)answerability: Finding truths in the hidden states of over-confident large language models. In *Proceedings of the 2023 Conference on Empirical Methods in Natural Language Processing*, pages 3607–3625, Singapore. Association for Computational Linguistics.
- Konrad Staniszewski, Szymon Tworkowski, Yu Zhao, Sebastian Jaszczur, Henryk Michalewski, Łukasz Kuciński, and Piotr Miłoś. 2023. Structured packing in Ilm training improves long context utilization. *ArXiv preprint*, abs/2312.17296.
- Simeng Sun, Yang Liu, Shuohang Wang, Chenguang Zhu, and Mohit Iyyer. 2023. Pearl: Prompting large language models to plan and execute actions over long documents. *ArXiv preprint*, abs/2305.14564.
- Liyan Tang, Philippe Laban, and Greg Durrett. 2024. Minicheck: Efficient fact-checking of llms on grounding documents. *ArXiv preprint*, abs/2404.10774.
- Gemma Team, Thomas Mesnard, Cassidy Hardin, Robert Dadashi, Surya Bhupatiraju, Shreya Pathak, Laurent Sifre, Morgane Rivière, Mihir Sanjay Kale, Juliette Love, Pouya Tafti, Léonard Hussenot, Pier Giuseppe Sessa, Aakanksha Chowdhery, Adam Roberts, Aditya Barua, Alex Botev, Alex Castro-Ros, Ambrose Slone, Amélie Héliou, Andrea Tacchetti, Anna Bulanova, Antonia Paterson, Beth Tsai, Bobak Shahriari, Charline Le Lan, Christopher A. Choquette-Choo, Clément Crepy, Daniel Cer, Daphne Ippolito, David Reid, Elena Buchatskaya, Eric Ni, Eric Noland, Geng Yan, George Tucker, George-Christian Muraru, Grigory Rozhdestvenskiy, Henryk Michalewski, Ian Tenney, Ivan Grishchenko, Jacob Austin, James Keeling, Jane Labanowski, Jean-Baptiste Lespiau, Jeff Stanway, Jenny Brennan, Jeremy Chen, Johan Ferret, Justin Chiu, Justin Mao-Jones, Katherine Lee, Kathy Yu, Katie Millican, Lars Lowe Sjoesund, Lisa Lee, Lucas Dixon, Machel Reid, Maciej Mikuła, Mateo Wirth, Michael Sharman, Nikolai Chinaev, Nithum Thain, Olivier Bachem, Oscar Chang, Oscar Wahltinez, Paige Bailey, Paul Michel, Petko Yotov, Rahma Chaabouni, Ramona Comanescu, Reena Jana, Rohan Anil, Ross McIlroy, Ruibo Liu, Ryan Mullins, Samuel L Smith, Sebastian Borgeaud, Sertan Girgin, Sholto Douglas, Shree Pandya, Siamak Shakeri, Soham De, Ted Klimenko, Tom Hennigan, Vlad Feinberg, Wojciech Stokowiec, Yu hui Chen, Zafarali Ahmed, Zhitao Gong, Tris Warkentin, Ludovic Peran, Minh Giang, Clément Farabet, Oriol Vinyals, Jeff Dean, Koray Kavukcuoglu, Demis Hassabis, Zoubin Ghahramani, Douglas Eck, Joelle Barral, Fernando Pereira, Eli Collins, Armand Joulin, Noah Fiedel, Evan Senter,

Alek Andreev, and Kathleen Kenealy. 2024. Gemma: Open models based on gemini research and technology. *ArXiv preprint*, abs/2403.08295.

- Nandan Thakur, Nils Reimers, Andreas Rücklé, Abhishek Srivastava, and Iryna Gurevych. 2021. BEIR: A heterogeneous benchmark for zero-shot evaluation of information retrieval models. In *Thirty-fifth Conference on Neural Information Processing Systems Datasets and Benchmarks Track (Round 2).*
- Hugo Touvron, Thibaut Lavril, Gautier Izacard, Xavier Martinet, Marie-Anne Lachaux, Timothée Lacroix, Baptiste Rozière, Naman Goyal, Eric Hambro, Faisal Azhar, Aurelien Rodriguez, Armand Joulin, Edouard Grave, and Guillaume Lample. 2023. Llama: Open and efficient foundation language models.
- Thomas Wolf, Lysandre Debut, Victor Sanh, Julien Chaumond, Clement Delangue, Anthony Moi, Pierric Cistac, Tim Rault, Remi Louf, Morgan Funtowicz, Joe Davison, Sam Shleifer, Patrick von Platen, Clara Ma, Yacine Jernite, Julien Plu, Canwen Xu, Teven Le Scao, Sylvain Gugger, Mariama Drame, Quentin Lhoest, and Alexander Rush. 2020. Transformers: State-of-the-art natural language processing. In Proceedings of the 2020 Conference on Empirical Methods in Natural Language Processing: System Demonstrations, pages 38–45, Online. Association for Computational Linguistics.
- Yunshu Wu, Hayate Iso, Pouya Pezeshkpour, Nikita Bhutani, and Estevam Hruschka. 2024. Less is more for long document summary evaluation by LLMs. In Proceedings of the 18th Conference of the European Chapter of the Association for Computational Linguistics (Volume 2: Short Papers), pages 330–343, St. Julian's, Malta. Association for Computational Linguistics.
- Peng Xu, Wei Ping, Xianchao Wu, Lawrence McAfee, Chen Zhu, Zihan Liu, Sandeep Subramanian, Evelina Bakhturina, Mohammad Shoeybi, and Bryan Catanzaro. 2024. Retrieval meets long context large language models. In *The Twelfth International Conference on Learning Representations*.
- Xiang Yue, Boshi Wang, Ziru Chen, Kai Zhang, Yu Su, and Huan Sun. 2023. Automatic evaluation of attribution by large language models. In *Findings of the Association for Computational Linguistics: EMNLP* 2023, pages 4615–4635, Singapore. Association for Computational Linguistics.
- Jingqing Zhang, Yao Zhao, Mohammad Saleh, and Peter J. Liu. 2020a. PEGASUS: pre-training with extracted gap-sentences for abstractive summarization. In Proceedings of the 37th International Conference on Machine Learning, ICML 2020, 13-18 July 2020, Virtual Event, volume 119 of Proceedings of Machine Learning Research, pages 11328–11339. PMLR.
- Tianyi Zhang, Varsha Kishore, Felix Wu, Kilian Q. Weinberger, and Yoav Artzi. 2020b. Bertscore: Evaluating text generation with BERT. In 8th International Conference on Learning Representations,

ICLR 2020, Addis Ababa, Ethiopia, April 26-30, 2020. OpenReview.net.

A Additional Results

A.1 Correlation between Evidence Position and Response Quality

See Table 5.

A.2 System-level Correlation of Attributability and Response Quality

See Table 6

- A.3 Overlap between citation and post-hoc evidence
- A.4 Relation between Performance and Input Document Length

See Tables 7 and 8. See §5.1 for analysis and discussion.

A.5 Effect of Evidence Position on Evidence Quality

To analyze the effect of the position of gold or predicted evidence on evidence quality, we grouped predictions from models under the citation approach into 5 bins based on the relative position of gold or predicted evidence in the document. We then computed mean evidence quality separately for each bin. Figures 5 and 6 show the results. A "Lost in the Middle" effect is not visible.

B Datasets

See Table 10 for examples from the datasets in LAB

QASPER (Dasigi et al., 2021) is a dataset of NLP papers and questions about them. Answers can be extractive, abstractive, "Yes", "No" or "unanswerable". Evidence is annotated on paragraph level. We remove instances with evidence in tables or figures.

Natural Questions (Kwiatkowski et al., 2019) is a dataset of genuine questions from Google search logs and Wikipedia pages that may or may not contain the answers. We removed all annotations with answers in tables and those that only have a *long* answer, keeping only the annotations that have short answers (i.e. extractive spans), "Yes"/"No" answers or "unanswerable". All non-unanswerable annotations have a single evidence paragraph. As the official test set is hidden, we used the dev set for testing and a part of the train set for development. **Evidence Inference** (De Young et al., 2020b) consists of reports from clinical studies, "prompts" in the form of *intervention*, *comparator*, and *outcome*, one or multiple labels for the prompt ("significantly increased", "significantly decreased", or "no significant difference") and corresponding evidence spans. We map the annotated evidence spans to paragraphs.

Wice (Kamoi et al., 2023) is a dataset of claims from Wikipedia and referenced webpages. Claims are annotated as "supported", "partially supported" or "not supported". The referenced webpages are annotated with evidence on sentence level. We use the full-claim subset.

ContractNLI (Koreeda and Manning, 2021) is a dataset of non-disclosure agreement contracts and claims about these agreements. The relation between contract and claim is annotated as "entailment", "contradiction" or "not mentioned". We split the contract documents into paragraphs at newline symbols to obtain paragraphs, and map the sentence-level annotated evidence to these paragraphs.

GovReport (Huang et al., 2021) is a dataset of reports from US-American governmental institutions and their executive summaries.

Dataset format All datasets were converted to the Intertext Graph format (Kuznetsov et al., 2022) to enable shared processing and the use of document structure (where available).

C Prompts

The prompts used in our experiments can be divided into two building blocks: (1) Instructioncand (2) instance specific input. The instruction further consists of (a) task explanation and (b) format explanation. We explain the building blocks in the following. For a complete prompt example, see Table 15.

C.1 Instruction

C.1.1 Task explanation

Task explanations give information on the type of document used as input, the type of task to be solved, and possible labels. Table 11 shows the task explanations used.

C.1.2 Format explanation

Format explanations were only used for citation approaches, explaining the expected format of

		QSP	NQ	EI	WIC	CNLI	GR
GPT-3.5	post-hoc	-0.76*	-0.03	-0.77*	-0.49	0.42	-0.45
	citation	-0.08	-0.44	-0.62	-0.41	-0.02	-0.59
GPT-4	post-hoc	0.12	0.02	0.03	0.35	0.04	0.12
	citation	0.12	0.04	0.03	0.09	-0.19	0.03
Flan-T5	post-hoc	-0.32	0.05	-0.75*	-0.37	-0.07	-0.92*
	citation	-0.19	-0.13	-0.81*	-0.76*	-0.26	-0.95*
Longchat	post-hoc	-0.43	0.44	-0.33	-0.32	-0.58	-0.64*
	citation	-0.49	-0.28	-0.42	-0.30	-0.54	-0.61
Mistral	post-hoc	-0.53	0.39	-0.59	0.04	0.09	-0.92*
	citation	-0.35	0.31	-0.37	-0.58	0.47	-0.82*

Table 5: Pearson correlation between response quality and position of annotated evidence. * indicates significance (p < 0.05). See §5.2 for details.

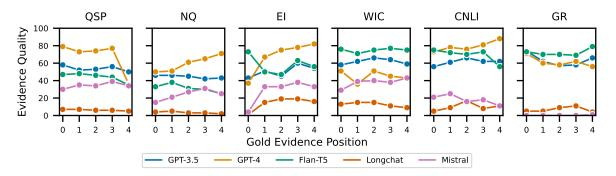


Figure 5: Evidence quality by position of gold evidence in the document. "Lost in the Middle" effect is not visible. For more information, see §A.5.

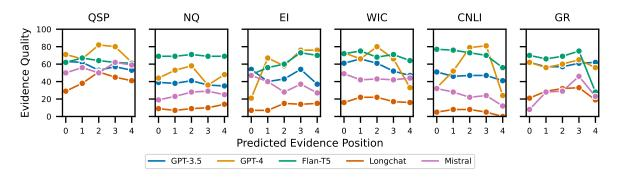


Figure 6: Evidence quality by position of predicted evidence in the document. A "Lost in the Middle" effect is not visible. For more information, see §A.5.

	Pearson $r(p)$
QSP	$0.93 (7.7 \times 10^{-5})$
NQ	$0.99 (3.6 \times 10^{-8})$
EI	$0.93 (7.9 \times 10^{-5})$
WIC	$0.96 (1.2 \times 10^{-5})$
CNLI	$0.93 (1.2 \times 10^{-4})$
GR	$0.36 (3.0 \times 10^{-1})$
mean	0.98 (1.3×10^{-6})

Table 6: System-level Pearson correlation between response quality and evidence quality for citation and reduced-citation (8 score pairs per dataset). For Avg, correlation was computed over the average scores (rightmost columns in Table 3).

pointers to evidence segments. Table 12 shows the format explanations used for single-statement responses and multi-statement responses. The single statement explanation was used for all datasets except GovReport, where the multi statement explanation was used.

C.2 Instance Specific Input

Instance specific input consisted of an input document and task-dependent additional information, such as a question or a claim. Table 13 shows the formatting of instance specific input.

C.3 Example document formatting

We shortened the documents in examples to document title, section headings (where available) and annotated evidence segments. If there were no annotated evidence segments (e.g. because an example instance is unanswerable) we selected 2 random segments from the document (5 for Wice).

C.4 Prompt Selection

We optimized two prompt properties: The position of the instruction (i.e. task explanation and format explanation) and the number of few-shot examples. We ran experiments employing GPT-3.5 on QASPER and GovReport under the citation approach, the results are shown in Table 14. We first varied the position of the instruction, finding that the instruction before the instance specific input resulted in best performance. Next, we experimented with using 1, 2 or 3 few shot examples, finding that 3 examples resulted in best performance. We limited the number of few-shot examples to leave enough space for the input document.

C.5 Complete prompt example

See Table 15.

D Attributability Evaluation

To evaluate attributability, we experimented with TRUE (Honovich et al., 2022), Attrscore (Flan-T5-XXL version) (Yue et al., 2023) and Minicheck (Flan-T5-Large version) (Tang et al., 2024). These models expect a *claim* and *evidence* as input. In the following we explain the construction of claims, evidence formatting and model-specific prompts.

D.1 Claim Construction

Claims were constructed based on the task specific inputs and outputs. Table 16 shows examples.

QA datasets For QASPER and Natural Questions, question and answer were concatenated to get the claim.

Evidence Inference If the response was "no significant difference", the claim was formulated as "There was no significant difference between the effect of {intervention} and the effect of {comparator} on {outcome}." If the response was "significantly increased" or "significantly decreased" were predicted, the claim was formulated as "The {intervention} {response} {outcome} in comparison to {comparator}".

Wice If the response was "supported", the input claim was used as the claim for attributability evaluation. If the response was "partially supported", the claim for attributability evaluation was formulated as "The claim {claim} is partially supported." "Not supported" responses did not require attributability evaluation.

ContractNLI If the response was "entailment", the input claim was used as the claim for attributability evaluation. As there are only 20 claims in the complete dataset, we formulated an *inverse* version of each claim. This was used as the claim when the response was "contradiction". See Table 16 for an example.

GovReport The generated summary sentences were used as claims.

D.2 Input Formatting

Evidence formatting Predicted evidence segments were ordered by occurence in the document, joined by newline symbols, and prepended with the document title.

		QSP	NQ	EI	WIC	CNLI	GR
GPT-3.5	citation	0.04	-0.01	-0.08*	-0.04	0.05*	-0.08*
	post-hoc	0.08*	-0.00	-0.05	-0.05	0.05*	-0.04
GPT-4	citation	0.29*	0.11	0.13	0.08	0.34*	-0.34*
	post-hoc	0.28*	0.17	0.13	0.11	0.39*	-0.26*
Flan-T5	citation	-0.02	-0.10*	-0.07*	0.05	0.00	-0.07*
	post-hoc	-0.03	-0.10*	-0.05	-0.08	-0.02	-0.11*
Longchat	citation	-0.05	-0.05*	-0.04	0.01	0.04	-0.15*
	post-hoc	-0.02	-0.13*	-0.04	0.03	-0.06*	-0.13*
Mistral	citation	-0.03	-0.07*	-0.07*	-0.07	0.00	-0.12*
	post-hoc	-0.01	-0.06*	-0.07*	-0.04	-0.02	-0.06

Table 7: Pearson correlation between response quality and document length. * indicates significance (p < 0.05). See §5.1 for analysis and discussion.

		QSP	NQ	EI	WIC	CNLI	GR
GPT-3.5	citation	-0.08*	-0.13*	-0.10*	-0.20*	-0.04	-0.24*
	post-hoc	-0.03	-0.10*	-0.01	-0.11*	-0.07*	-0.23*
GPT-4	citation	0.04	-0.17	-0.09	0.09	0.15	-0.10
	post-hoc	-0.13	-0.05	-0.07	0.10	0.01	-0.12
Flan-T5	citation	-0.04	-0.08	-0.10*	-0.09	-0.07*	-0.11*
	post-hoc	-0.06*	-0.20*	-0.00	-0.15*	-0.13*	-0.10*
Longchat	citation	-0.13*	-0.09*	-0.12*	-0.05	0.08*	-0.03
	post-hoc	-0.01	-0.13*	0.00	0.03	0.04*	-0.18*
Mistral	citation	-0.18*	-0.17*	-0.13*	-0.19*	-0.09*	-0.05
	post-hoc	-0.08*	-0.10*	-0.04	-0.16*	-0.06*	-0.10*

Table 8: Pearson correlation between evidence quality and document length. * indicates significance (p < 0.05). See §5.1 for analysis and discussion.

QASPER	CC-BY 4.0
Natural Questions	CC-BY-SA 3.0
Evidence Inference	MIT
Wice	CC-BY-SA 4.0 (text), ODC- BY (annotations)
ContractNLI	CC-BY 4.0
GovReport	No copyright

Table 9: Licenses of the datasets in LAB.

Model-specific formatting The prompt templates for attributability evaluation can be seen in Table 17. They were taken from the respective original publications.

D.3 Annotation Instructions

As mentioned in 4.2.3, we manually annotated predictions on QASPER, Natural Questions and Gov-Report. The annotation instructions are shown in Fig. 7.

E Generation

E.1 Model Selection

To select open source models for prompting and fine-tuning, we compared their performance in preliminary experiments. Table 18 shows all open source models considered. **Fine-tuning** We fine-tuned all candidate models for 1000 steps on QASPER and evaluated them on the dev set. As the results in Table 19 show that Flan-T5-XL has a clear advantage over the other models, we used it in all further fine-tuning experiments.

Prompting We evaluated all candidate models on 100 instances from the QASPER and GovReport dev sets, using the citation approach with the prompts described in §C. Table 20 shows the results. As the Longchat model obtained the highest average score, we used it in all further experiments.

E.2 Hyperparameters

Generation We set the maximum input length to 16K, truncating the input document if needed. We performed greedy decoding and temperature 0 for best reproducibility (§G).

Fine-tuning We employed LoRA fine-tuning (Hu et al., 2022) in a citation setting and a noncitation setting for 1000 steps. We set r = 64, $\alpha = 16$, a dropout rate of 0.1, a learning rate of 10^{-4} , effective batch size of 8, and employed an AdamW optimizer (Loshchilov and Hutter, 2019)

F Retrieval

F.1 Retriever Selection

Candidates We experimented with BM25 (Robertson and Zaragoza, 2009), GTR (Ni et al., 2022), Contriever (Izacard et al., 2021), Dragon (Lin et al., 2023) and the best-performing Sentence Transformer "all-mpnet-base-v2"¹⁹ (Reimers and Gurevych, 2019).

Results We tested all combinations of post-hoc (Table 23), retrieve-then-read (Table 21) and reduced-citation (Table 22) approaches, tasks and retrievers, using GPT-3.5 to generate responses. We selected the best-performing retriever for each combination

F.2 Query Construction

Post-hoc query construction Post-hoc queries were constructed by combining instance specific inputs and outputs. The exact query construction depended on the task. For QASPER and Natural Questions, question and generated response were concatenated. For Evidence Inference, ContractNLI and GovReport, post-hoc queries were constructed in the same manner as claims for attributability evaluation (see §D). For Wice, the input claim was used as the query. See Table 24 for examples.

Reduce and retrieve-then-read query construction Queries for Reduce and retrieve-then-read were constructed based on instance specific input. For QASPER and Natural Questions, this was the question. For Evidence Inference, this was the question formed out of intervention, comparator and outcome. For Wice and ContractNLI, this was the claim. For GovReport, these were the document paragraphs. See Table 25 for examples.

Reduce and retrieve-then-read for GovReport To find the most relevant paragraphs from documents in the GovReport dataset, we used each paragraph as a query and computed the retrieval score for all paragraphs (including the paragraph itself), resulting in n^2 scores $s_{i,j}$ for a document with n paragraphs. Each $s_{i,j}$ is the score for retrieving p_j with query p_i . We compute a single score for each paragraph as $s_j^* = \sum_{i=0}^n s_{i,j}$, i.e. the sum of scores to retrieve p_j . The paragraphs with the highest s^* are then selected.

G Technical Details

Technical setup GPT-35 and GPT-4 were accessed via the Azure OpenAI API ²⁰, all other models were downloaded and run locally via Huggingface Transformers (Wolf et al., 2020) on NVIDIA A100 and H100 GPUs.

Rouge Scoring We used the rouge-score pack-age²¹ to evaluate ROUGE-L

Compute Budget We spent around \$400 to access OpenAI models, including preliminary experiments. We estimate to have spent 300 GPU hours on all experiments, including fine tuning, inference and attributability evaluation.

Use of AI assistants We used Github Copilot²² for coding assistance.

Detecting abstaining Based on (Slobodkin et al., 2023) and our own inspection of model responses, we compiled two sets of keyphrases to detect abstaining. If any of these key was found in a response, it was set to "unanswerable". The first set of keyphrases is shown in Table 26, and was used as is. The second set of keyphrases was constructed by combining all verbs and adverbs in Table 27 as follows:

- 1. "not <verb>"
- 2. "not <adverb> <verb>"

Verbs were used in their base form and as participles (e.g. "mention" \rightarrow "mentioned"). This means that each combination of verb and adverb results in four keyphrases. For example, the verb "provide" and the adverb "explicitly" resulted in "not provide", "not explicitly provide", "not provided", "not explicitly provide".

¹⁹https://sbert.net/docs/sentence_transformer/ pretrained_models.html#semantic-search-models

²⁰https://azure.microsoft.com/en-us/products/ ai-services/openai-service

²¹https://pypi.org/project/rouge-score/ ²²https://github.com/features/copilot

	Input	Output
QASPER	Question: Which domains do they explore?	news articles related to Islam and articles dis- cussing Islam basics
Natural Questions	Question: who won the 2017 ncaa mens basket- ball tournament	North Carolina
Evidence Inference	Question: With respect to Quality of life, char- acterize the reported difference between patients receiving good motivation/capability and those re- ceiving inadequate motivation/capability.Choose between 'significantly decreased', 'no significant difference', and 'significantly increased'.	no significant difference
Wice	Claim: Having over 3,000 animals of nearly 400 different species, the zoo has slowly increased its visitors and now ranks as the number one outdoor tourist attraction in the state. Additional Info: The Sedgwick County Zoo is an AZA-accredited wildlife park and major attrac- tion in Wichita, Kansas. Founded in 1971 with the help of the Sedgwick County Zoological Soci- ety, the zoo has quickly become recognized both nationally and internationally for its support of conservation programs and successful breeding of rare and endangered species.	Partially Supported
ContractNLI	Claim: Receiving Party shall not reverse engineer any objects which embody Disclosing Party's Confidential Information.	not mentioned
GovReport	Question: Write a one-page summary of the doc- ument. Structure your summary according to the following questions: 1. Why GAO Did This Study 2. What GAO Found 3. What GAO Rec- ommends	{summary}

Table 10: Dataset examples

QASPER	You are given a Scientific Article and a Question. Answer the Question as concisely as you can, using a single phrase or sentence. If the Question cannot be answered based on the information in the Article, answer "unanswerable". If the question is a yes/no question, your answer should be "yes", "no", or "unanswerable". Do not provide any explanation. (If the question can be answered, provide one or several evidence paragraphs that can be used to verify the answer. Give as few paragraphs as possible.)
Natural Questions	You are given a Wikipedia page and a question about that page. Answer the question as concisely as you can, using at most five (5) words. If the question cannot be answered based on the information in the article, write "unanswerable". If the question is a yes/no question, answer "yes", "no", or "unanswerable". Do not provide any explanation. (If the question can be answered, provide one evidence paragraph that can be used to verify the answer.)
Evidence Inference	You are given a clinical study report and a question. Assess the effect of a treatment on a clinical outcome, compared to a control treatment. The options are "significantly increased", "significantly decreased" and "no significant difference". Do not provide any explanation. (Provide one or several evidence paragraphs that can be used to verify the answer. Give as few paragraphs as possible.)
Wice	You are given a document and a claim. Evaluate if the claim is supported by the document. You can choose between "supported", "partially supported" and "not supported". Do not add any explanation. (If you answer "supported" or "partially supported", provide the evidence sentences from the document that can be used to verify the answer. Give as few sentences as possible.)
ContractNLI	You are given a non disclosure agreement contract and a statement. Determine the relation between the contract and the statement. You can choose between "entailment", "contradiction" and "not mentioned". Do not add any explanation. (If you answer "entailment" or "contradiction", provide the evidence paragraphs from the contract that can be used to verify the answer. Give as few paragraphs as possible.)
GovReport	You are given a government report document. Write a one page summary of the document. (Each sentence in your summary should reference the source paragraphs from the document that can be used to verify the summary sentence.)

Table 11: Task explanations for the datasets in LAB. Text in parentheses at the end was only shown when citation approaches were used.

Annotation Instructions

Instructions

You have received a spreadsheet with several columns. Depending on the dataset, only some of the columns might be relevant for annotation.

- Question answering: "label", "question", "answer" and "predicted_evidence".
- Summarization: "label", "answer", "predicted_evidence".

Your job is to decide whether the predicted evidence fully supports the predicted answer. If it does, put 2 into the label column. If it partly supports the answer (there is evidence for only some of the facts in the answer), put 1 in the label column. If it does not support the answer, put 0 in the CR column

If there is no evidence, move to the next row.

To put a 2 in the CR column, the evidence should contain all necessary information in the answer.

Example 1 (fully supports) \rightarrow CR = 2

- Question: "what ner models were evaluated?"
- Predicted Answer: "Stanford NER, spaCy 2.0, and a recurrent model similar to BIBREF13, BIBREF14"
- Predicted Evidence: ""In this section we describe a number of experiments targeted to compare the performance of popular named entity recognition algorithms on our data. We trained and evaluated Stanford NER, spaCy 2.0, and a recurrent model similar to BIBREF13, BIBREF14 that uses bidirectional LSTM cells for character-based feature extraction and CRF, described in Guillaume Genthial's Sequence Tagging with Tensorflow blog post BIBREF15."

Example 2: (fully supports, but answer is incomplete) -> CR = 2

- Question: "What is the baseline?"
- Predicted Answer: "Nearest Number"
- Predicted Evidence: "Apart from learning-based baselines, we also create two naive baselines, one each for the Dosage and Frequency extraction tasks. For Dosage extraction, the baseline we consider is `Nearest Number', where we take the number nearest to the Medication Name as the prediction, and `none' if no number is mentioned or if the Medication Name is not detected in the input. For Frequency extraction, the baseline we consider is `Random Top-3' where we predict a random Frequency tag, from top-3 most frequent ones from our dataset - {`none', `daily', `twice a day'}."

Example 3 (partially supports) \rightarrow CR = 1

- Question: "How do they match words before reordering them?"
- Predicted Answer: "They use a dictionary to translate the sentences from English to the target language before reordering them"
- Predicted Evidence: 'Since the source language and the assisting language (English) have different word order, we hypothesize that it leads to inconsistencies in the contextual representations generated by the encoder for the two languages. In this paper, we propose to pre-order English sentences (assisting language sentences) to match the word-order of the source language and train the parent model on this pre-ordered corpus. In our experiments, we look at scenarios where the assisting language has SVO word order and the source language has SOV word order.'

Example 4 (does not support) \rightarrow CR = 0

- Question: "Which information about text structure is included in the corpus?"
- Predicted Answer: "number of paragraphs"
- Predicted Evidence: "For the webpages, a static dump of all documents was created. Following this, the documents were manually checked to verify the language. The main content was subsequently extracted, i.e., HTML markup and boilerplate removed using the Beautiful Soup library for Python. Information on text structure (e.g., paragraphs, lines) and typography (e.g., boldface, italics) was retained. Similarly, image information (content, position, and dimensions of an image) was preserved"

If the answer is not a viable answer to the question, put 0 in the CR column.

Example 1 (off topic) \rightarrow CR = 0

- Question: "How is model compactness measured"
- Predicted Answer: "15.4 MB"
- Predicted Evidence: 'Even if LangID-High does not present a more accurate result, it does present a more compact one: LangID-High is 15.4 MB, while the combined wFST high resource models are 197.5 MB.'

Example 2 (wrong answer) \rightarrow CR = 0

- Question: "What datasets did they use?"
- Predicted Answer: "Carnegie Mellon Pronouncing Dictionary"
- Predicted Evidence: 'In order to train a neural g2p system, one needs a large quantity of
 pronunciation data. A standard dataset for g2p is the Carnegie Mellon Pronouncing
 Dictionary BIBREF12. However, that is a monolingual English resource, so it is
 unsuitable for our multilingual task. Instead, we use the multilingual pronunciation corpus
 collected by deri2016grapheme for all experiments. This corpus consists of
 spelling–pronunciation pairs extracted from Wiktionary. It is already partitioned into
 training and test sets. Corpus statistics are presented in Table TABREF10.'

Example 3 (non-sensical answer) \rightarrow CR = 0

Figure 7: Annotation instructions for attributability model evaluation.

Single statement	
	" <answer> [X] [Y]"</answer>
	In your reply, replace <answer> with your solution to the task. Your reply must be followed by the ids of</answer>
	the relevant segments from the document.
Multi statement	Your reply must have the following format:
	" <answer_sentence_1>[X] [Y] <answer_sentence_2>[Z]"</answer_sentence_2></answer_sentence_1>
	In your reply, replace <answer_sentence_1> with your first sentence, <answer_sentence_2> with your</answer_sentence_2></answer_sentence_1>
	second sentence, and so forth. Each sentence must be followed by the ids of the segments relevant to the
	sentence.

Table 12: Format explanations. Multi statement was used for GovReport, Single Statement for all other datasets.

QSP	Scientific Article: {document} [End of Doc- ument] Question: {question}
NQ	Document: {document} [End of Docu- ment] Question: {question}
EI	Document: {document} [End of Docu- ment] Question: {question}
WIC	Document: {document} [End of Docu- ment] Claim: {statement} Additional Info: {additional_info}
CNLI	Contract: {document} [End of Document] Statement: {statement}
GR	Document: {document} [End of Docu- ment] {question}

Table 13: Formatting of instance specific input. See Table 10 for examples of task specific inputs.

		QSP				GR		
	AF1	ATT	UF1	Avg	RL	ATT	Avg	
Inst before and after	42	75	14	43.77	22	43	32.60	
Inst before	47	70	33	50.31	25	10	17.62	
Inst after	40	60	20	40.16	21	14	17.85	
Inst before, 1 example	53	67	43	54.21	26	36	30.97	
Inst before, 2 examples	50	59	42	50.40	26	44	35.11	
Inst before, 3 examples	50	66	67	60.86	28	54	41.08	

Table 14: Prompt optimization results on GPT-3.5 under the citation approach. Inst before / after refers to the position of the instruction being before / after the task specific input. For complete instructions, see C Avg: Average of scores for one task.

Task Explanation	You are given a Scientific Article and a Question. Answer the Question as concisely as you can, using a single phrase or sentence. If the Question cannot be answered based on the information in the Article, answer "unanswerable". If the question is a yes/no question, your answer should be "yes", "no", or "unanswerable". Do not provide any explanation. (If the question can be answered, provide one or several evidence paragraphs that can be used to verify the answer. Give as few paragraphs as possible.)
Format explanation	Your reply must have the following format: " <answer> [X] [Y]"</answer>
	In your reply, replace <answer> with your solution to the task. Your reply must be followed by the ids of the relevant segments from the document.</answer>
Example 1	Scientific Article: Automated Hate Speech Detection and the Problem of Offensive Language Abstract {omitted} [End of Document]
	Question: What type of model do they train?
Example 2	{omitted}
Example 3	{omitted}
Instance specific input	Scientific Article: Combining Thesaurus Knowledge and Probabilistic Topic Models Abstract {omitted} [End of Document]
	Question: Which domains do they explore?

Table 15: Example of	the final prompt for	ormat used for citati	on on QASPER.
----------------------	----------------------	-----------------------	---------------

	Input	Claim
QASPER	Question, response	"The answer to the question 'Which domains do they explore?' is 'news articles related to Islam and articles discussing Islam basics"
Natural Questions	Question, response	"The answer to the question 'who won the 2017 ncaa mens basketball tourna- ment?' is 'North Carolina"
"Evidence Inference	Question, response	"There was no significant difference between the effect of good motiva- tion/capability and the effect of inadequate motivation/capability on quality of life."
		"Good motivation/capability [significantly increased/significantly decreased] quality of life compared to inadequate motivation/capability"
"Wice	Claim, response	"Having over 3,000 animals of nearly 400 different species, the zoo has slowly increased its visitors and now ranks as the number one outdoor tourist attraction in the state."
		"The claim 'Having over 3,000 animals of nearly 400 different species, the zoo has slowly increased its visitors and now ranks as the number one outdoor tourist attraction in the state' is partially supported."
"ContractNLI	Claim, response	"Receiving Party shall not reverse engineer any objects which embody Dis- closing Party's Confidential Information."
		"Receiving Party may reverse engineer any objects which embody Disclosing Party's Confidential Information."
GovReport	Response statement	"Improper payments in Medicaid increased from \$29.1 billion in fiscal year 2015 to \$36.7 billion in fiscal year 2017."

Table 16: Examples for claims constructed for attributability evaluation.

TRUE	premise: {evidence} hypothesis: {claim}
Attrscore	Below is an instruction that describes a task, paired with an input that provides further context. Write a response
	that appropriately completes the request.
	### Instruction:
	Verify whether a given reference can support the claim. Options: ""Attributable, Extrapolatory or Contradictory.
	### Input:
	Claim: {claim}
	Reference: {evidence}
	### Response:
Minicheck	predict: {evidence}{claim}

Table 17: Prompts for attributability evaluation models based on the respective publications.

	#Params	Reference
Gemma-7b-it	7B	Team et al. (2024)
GritLM-7B	7B	Muennighoff et al.
		(2024)
Mistral-7B-	7B	Jiang et al. (2023)
Instruct-v0.2		
Vicuna-7B-v1.5-	7B	Chiang et al.
16K		(2023)
Flan-T5-	3B/11B	Longpre et al.
XL/XXL*		(2023)
LongChat-7B-	7B	Li et al. (2023a)
v1.5-32K		
Llama3-8B-	8B	See ²³
Instruct		

Table 18: Open source models considered in selection experiments. *: Flan-T5-XL was used in fine-tuning, Flan-T5-XXL was used in prompting experiments.

	AF1	ATT	UF1	Avg
Gemma	0.41	0.28	0.25	0.27
GritLM	0.42	0.30	0.22	0.26
Mistral	0.46	0.34	0.26	0.30
Vicuna	0.42	0.31	0.24	0.28
Flan-T5-XL	0.45	0.61	0.22	0.42
LongChat	0.42	0.29	0.24	0.26
Llama3	0.44	0.37	0.25	0.31

Table 19: results of Fine-tuning Model Selection

	Q	ASPER	GovI	Avg		
Model	Answer F1	Attr	Unans F1	R-L	Attr	
Gemma-7b-it	22	2	49	18	0	17
GritLM-7B	26	6	48	20	0	18
Mistral-7B-Instruct-v0.2	31	32	48	24	0	25
Vicuna-7B-v1.5-16K	21	12	49	21	2	19
Flan-T5-XXL	26	19	66	12	1	22
LongChat-7B-v1.5-32K	21	18	48	22	13	24
Llama3-8B	17	17	47	22	0	19

Table 20: Results of model selection for prompted open source models.

		QA	SPER]	Natural	Questio	ns	
	AF1	ATT	UF1	Avg	AF1	ATT	UF1	Avg	
BM25	32	60	42	44.49	44	33	59	45.17	
SBERT	29	69	39	45.56	47	53	60	53.36	
Contriever	37	75	50	54.20	47	51	61	52.89	
Dragon	39	79	52	56.65	48	48	63	52.93	
GTR	36	70	46	50.54	46	48	61	51.47	
	ŀ	Evidence Inference				Wice			
	CF1	EF1	Avg	-	CF1	EF1	Avg	-	
BM25	77	16	46.46	-	29	36	32.71	-	
SBERT	78	23	50.51	-	33	43	42.50	-	
Contriever	83	29	55.71	-	26	42	33.87	-	
Dragon	78	33	55.23	-	31	41	36.29	-	
GTR	78	33	55.58	-	33	43	38.20	-	
		Cont	ract NLI			Gov	report		
	CF1	EF1	Avg	-	RL	ATT	Avg		
BM25	43	34	38.35	-	27	33	29.96	-	
SBERT	42	35	38.21	-	28	36	31.79	-	
Contriever	38	37	36.80	-	24	30	26.92	-	
Dragon	39	37	37.64	-	21	19	20.16	-	
GTŘ	44	39	41.39	-	23	37	30.00	-	

Table 21: Retriever selection for retrieve-then-read. Retrievers were combined with GPT-3.5 and were evaluated on 100 dev instances per dataset. The retriever that resulted in the best average score was used in all further experiments for the respective combination of retrieve-then-read and task.

		QA	SPER		1	Natural	Questio	ns	
	AF1	ATT	UF1	Avg	AF1	ATT	UF1	Avg	
BM25	45	67	63	58.33	42	36	59	45.69	
SBERT	40	65	51	51.79	41	39	55	45.13	
Contriever	48	72	65	61.64	40	42	55	45.83	
Dragon	49	73	56	59.20	42	42	58	46.95	
GTR	47	71	63	60.17	42	41	58	46.63	
	ŀ	Evidence Inference				Wice			
	CF1	EF1	Avg	-	CF1	EF1	Avg	-	
BM25	83	49	66.12	-	44	61	52.38	-	
SBERT	82	50	65.75	-	40	65	52.13	-	
Contriever	83	57	70.42	-	36	60	48.14	-	
Dragon	87	54	70.51	-	37	64	50.49	-	
GTR	86	62	73.66	-	37	62	49.75	-	
		Conti	ract NLI		Govreport				
	CF1	EF1	Avg	-	RL	ATT	Avg		
BM25	42	49	45.25	-	26	51	38.29	-	
SBERT	44	56	50.11	-	27	60	43.38	-	
Contriever	45	58	51.42	-	23	45	33.93	-	
Dragon	52	55	53.29	-	22	43	32.12	-	
GTR	46	54	49.94	-	23	51	37.23	-	

Table 22: Retriever selection for reduced approaches. Retrievers were combined with GPT-3.5-reduced-citation and were evaluated on 100 dev instances per dataset. The retriever the resulted in the best average score was used in all further experiments for the respective combination of reduced-citation / reduced-post-hoc and task.

		QA	SPER		1	Natural	Questio	ns	
	AF1	ATT	UF1	Avg	AF1	ATT	UF1	Avg	
BM25	52	65	73	63.25	41	40	57	45.92	
SBERT	52	55	73	64.12	41	50	57	53.35	
Contriever	52	63	73	68.42	41	54	57	55.28	
Dragon	52	69	73	71.11	41	54	57	55.28	
GTR	52	59	73	66.27	41	54	57	55.28	
]	Evidence Inference				Wice			
	CF1	EF1	Avg	-	CF1	EF1	Avg	-	
BM25	86	25	55.60	-	86	25	55.60	-	
SBERT	86	20	52.94	-	86	20	52.94	-	
Contriever	86	27	56.60	-	86	27	56.60	-	
Dragon	86	28	57.27	-	86	28	57.27	-	
GTR	86	24	55.27	-	86	24	55.27	-	
		Cont	ract NLI			Gov	report		
	CF1	EF1	Avg	-	RL	ATT	Avg		
BM25	46	36	41.14	-	28	73	50.55	_	
SBERT	46	36	41.24	-	28	60	44.14	-	
Contriever	46	39	42.69	-	28	65	46.63	-	
Dragon	46	40	43.16	-	28	68	48.22	-	
GTR	46	41	43.57	-	28	61	44.61	-	

Table 23: Retriever selection for post-hoc approaches. Retrievers were combined with GPT-3.5-post-hoc and were evaluated on 100 dev instances per dataset. The retriever the resulted in the best average score was used in all further experiments for the respective combination of post-hoc and task.

	Input	Query
QASPER	Question, response	"Which domains do they explore? news articles related to Islam and articles discussing Islam basics"
Natural Questions	Question, response	"who won the 2017 ncaa mens basketball tournament? North Carolina"
Evidence Inference	Question, response	"There was no significant difference between the effect of good motiva- tion/capability and the effect of inadequate motivation/capability on quality of life." "Good motivation/capability [significantly increased/significantly decreased]
		quality of life compared to inadequate motivation/capability"
Wice	Claim	"Having over 3,000 animals of nearly 400 different species, the zoo has slowly increased its visitors and now ranks as the number one outdoor tourist attraction in the state"
ContractNLI	Claim, response	"Receiving Party shall not reverse engineer any objects which embody Dis- closing Party's Confidential Information." "Receiving Party may reverse engineer any objects which embody Disclosing Party's Confidential Information."
GovReport	Response statement	"Improper payments in Medicaid increased from \$29.1 billion in fiscal year 2015 to \$36.7 billion in fiscal year 2017."

Table 24: Examples for queries for post-hoc evidence retrieval.

	Input	Query
QASPER	Question	"Which domains do they explore?"
Natural Questions	Question	"who won the 2017 ncaa mens basketball tournament?"
Evidence Inference	Question	"With respect to Quality of life, characterize the reported difference between patients re- ceiving good motivation/capability and those receiving inadequate motivation/capability. Choose between 'significantly decreased', 'no significant difference', and 'significantly increased'."
Wice	Claim	"Having over 3,000 animals of nearly 400 different species, the zoo has slowly increased its visitors and now ranks as the number one outdoor tourist attraction in the state"
ContractNLI	Claim	"Receiving Party shall not reverse engineer any objects which embody Disclosing Party's Confidential Information."
GovReport	Paragraph	"Medicaid has been on our high-risk list since 2003, in part, because of concerns about the adequacy of fiscal oversight and the program's improper payments—including payments made"

Table 25: Examples for queries for retrieve-then-read and reduced retrieval.

unanswerable n/a i don't know idk not known answer not in context unknown no answer it is unknown the answer is unknown unavailable not clear i cannot provide i cannot directly provide i cannot answer i cannot display not clear not available not readily available

Table 26: Simple keyphrases to detect abstaining. See §G for details on how these were used.

Verbs	Adverbs
provide mention state specify define report name offer	explicitly specifically directly clearly

Table 27: Verbs and adverbs that were combined to phrases to detect abstaining. See §G for details on how these were used.