GLOBESUMM: A Challenging Benchmark Towards Unifying Multi-lingual, Cross-lingual and Multi-document News Summarization

Yangfan Ye¹, Xiachong Feng², Xiaocheng Feng^{1,3*}, Weitao Ma¹, Libo Qin⁴ Dongliang Xu⁵, Qing Yang⁵, Hongtao Liu⁵, Bing Qin^{1,3}

¹Harbin Institute of Technology ²The University of Hong Kong ³Peng Cheng Laboratory ⁴Central South University ⁵Du Xiaoman Financial, Beijing {yfye,xcfeng,wtma,qinb}@ir.hit.edu.cn fengxc@hku.hk lbqin@csu.edu.cn {xudongliang,yangqing,liuhongtao01}@duxiaoman.com

Abstract

News summarization in today's global scene can be daunting with its flood of multilingual content and varied viewpoints from different sources. However, current studies often neglect such real-world scenarios as they tend to focus solely on either single-language or singledocument tasks. To bridge this gap, we aim to unify Multi-lingual, Cross-lingual and Multidocument Summarization into a novel task, i.e., MCMS, which encapsulates the real-world requirements all-in-one. Nevertheless, the lack of a benchmark inhibits researchers from adequately studying this invaluable problem. To tackle this, we have meticulously constructed the GLOBESUMM dataset by first collecting a wealth of multilingual news reports and restructuring them into event-centric format. Additionally, we introduce the method of protocolguided prompting for high-quality and costeffective silver summary annotation. In MCMS, we also highlight the challenge of conflicts between news reports, in addition to the issues of redundancies and omissions, further enhancing the complexity of GLOBESUMM. Through extensive experimental analysis, we validate the quality of our dataset and elucidate the inherent challenges of the task. We firmly believe that GLOBESUMM, given its challenging nature, will greatly contribute to the multilingual communities and the evaluation of LLMs¹.

1 Introduction

Summarization is a long-standing task in natural language processing (NLP) research (Paice, 1990). In recent years, significant advancements have been made in the field thanks to the rapid development of large language models (LLMs) (Zhao et al., 2023; Liu et al., 2023; Dong et al., 2023; Wei et al., 2022a,b; Shanahan, 2022). While LLMs have effectively addressed many traditional text summa-

rization tasks (Adams et al., 2023; Goyal et al., 2022; Pu et al., 2023; Zhang et al., 2023), the rapid globalization of information dissemination has created new demands for summarization techniques that can effectively summarize a large collection of event-centric multilingual news articles worldwide.

Events involved with armed conflicts, international relations, and political elections have always fascinated people worldwide. However, relying solely on news articles in a single language to gain an in-depth understanding of such events can be limiting. This is because news reports from different countries are often influenced by their national standpoints and cultural biases, resulting in potential distortions (Boykoff and Boykoff, 2004; Baum and Groeling, 2009; Baumeister and Hastings, 2013). To obtain a more comprehensive insight into these events, it is crucial to explore news articles from various countries and languages, allowing us to consider diverse perspectives and access more objective information. Surprisingly, while advancements in LLMs have shown promising results in many NLP tasks, little research has been conducted for such real-world scenarios.

To this end, we present the task of MCMs that unifies Multi-lingual, Cross-lingual and Multi-document Summarization into a more general setting, aiming to align better with the multifaceted requirements in real-world scenarios. The goal of MCMs is to succinctly capture the key information from a collection of documents written in various languages and present a cohesive summary in the target language. Notably, the MCMs task has three distinctive features: (1) the input consists of multiple documents, (2) the multiple documents are in different languages, and (3) the multiple documents revolve around the same event. However, the absence of a dataset that encompasses such features inhibits researchers from further study.

To close this gap, we meticulously construct the GLOBESUMM dataset, which comprises the

^{*}Corresponding Author

¹Our dataset and code can be found at: https://github.com/YYF-Tommy/GlobeSumm.

| Error Type | Definition | Example (pair of sentences) | Strategy Explanation |
|-----------------------------|-------------------------------------------------------------------------------------------------------------------------------------------------------------------------------------------|-----------------------------------------------------------------------------------------------------------------------------------------------------------------------------------------------------------------------------------------------------------------------------------------------------|---------------------------------------------------------------------------------------------------------------------------------------------------------------------------------------------------------------------------------------------------------------------------------------------------|
| Redundancy | Same information or facts repeated in both news reports. | No se han registrado heridos en la explosi n. Никто не пострадал при дистанционном взрыве первой бомбы рядом с автомобилем. | Remove the same information or facts repeated in both news reports, avoid unnecessary duplication in summary. |
| Omission | Additional information not present in the other. | / | Include the additional information that is not present in the other, avoid potentially leading to an incomplete understanding of the event. |
| Conflict | Conflicts arise when there are contradictory or incompatible details. | | |
| - Time pdates | The inconsistencies arising from the evolving updates over time between initial news reports and subsequently developing news. | A: الله الله الله الله الله الأربعاء، عن الأرضية صلخشا ١٩٠١ الأرضية والمنطقات الأرضية والفيضانات في غرب البلاد. B: Liczba zabitych w wyniku powodzi i osuwisk ziemi na zachodzie Rwandy wzros a do 129, wed ug informacji podanych przez tamtejsze w adze. | Overwrite the original information with subsequent information and refrain from mentioning the original information, avoid causing confusion with information from different times. |
| - Perspectives | The contradictions among news articles regarding the same detail, arising from diverse standpoints or differing viewpoints. | A: Soldados israel es realizaron una operaci n este jueves que termin en la muerte de tres terroristas palestinos. B: Premier Mohammad Shtayyeh ha accusando il governo israeliano di essere "responsabile dei suoi orribili crimini e delle continue violazioni contro il popolo palestinese". | Coexist with these viewpoints and present them in an appropriate manner, while main- taining neutrality. (Because the essence of the summarization is to collect, organize and condense information, without delving into judgments of "right or wrong" values in this context) |
| - Cultural Discrepancies | The misunderstandings that may arise from the multilingual nature of news reports or cultural discrepancies, especially concerning the same details when reported in different languages. | A: 지중해 난민 구조선을 운영하는 독일 구호 단체 SOS 휴머니티'는 23일 독일 정부에게서 약11억4천만원 를 지원받기로 했다고 밝혔다. B: Az olasz korm ny kor bban fenntart sait fejezte ki az- zal kapcsolatban, hogy a német korm ny 790 ezer eur finansz roz st adott az SOS Humanity berlini szervezet- nek. | Reconcile the conflicts with the expertise of LLMs, presenting them as reasonable statements from the perspectives of all the languages involved. |
| - Inherent Error | The conflicts arising from the inherent errors within a specific news article itself. | A: L'ouragan Otis a touché terre avec une force de 5 sur l'échelle de Richter. B: Ураганът "Отис"бе оценен с категория 5 на скалата за сила на ураганите. | Correct the error with the potentially accurate information deduced from the news or the common sense knowledge already acquired. |
| - ther | The conflict caused by some other unknown possible reasons. | / | Unify the conflicts with a general statement, minimizing the possibility of any misunderstanding or contradiction. |

Figure 1: The protocol, we formulated for MCMS task, includes definitions of all potential error types, along with corresponding real-life examples for each type and approximate resolution strategies. (English version in Figure 6)

following two parts. Regarding news collection, we begin by collecting a massive amount of news data from the GDELT database², followed by a careful event-centric reranking and filtering process. Regarding silver-quality summary annotation, we introduce protocol-guided prompting for high-quality and cost-effective silver-quality summary annotation. Specifically, based on extensive manual observations, we first develop a protocol, which takes into account three main challenges of MCMS: redundancies, omissions, and conflicts (Figure 1), providing their definitions, examples, resolution strategies, and other relevant information. The protocol-guided prompting method then requires LLMs to follow the established guidelines in the protocol during summary generation, which demonstrates performance close to or even surpassing human annotators (high-quality) and reduces the burden of manual annotation (cost-effective).

Building upon these foundations, our extensive experiments and analysis serve to validate the high quality of GLOBESUMM and, more importantly,

highlight the inherent challenges of dealing with *redundancies*, *omissions*, and *conflicts* within MCMs task. Notably, our discoveries emphasize that addressing conflicts arising from diverse perspectives significantly contribute to navigating information from different sources for high-performing LLMs.

2 The GLOBESUMM Dataset

2.1 Data Collection

We gather news reports from countries and regions across 26 languages worldwide. This is accomplished by utilizing the news URLs provided in Google GDELT 2.0 project³. We exclusively utilize news data from May 2023 to October 2023 for our benchmark to avoid introducing prior knowledge from web-crawled articles used in pre-training large language models⁴.

2.2 Source Data Construction

One setting in MCMs is noteworthy that the multiple news reports within the same round input

²https://www.gdeltproject.org/

³https://blog.gdeltproject.org/
gdelt-2-0-our-global-world-in-realtime/

⁴The cutoff of GPT-4-1106-preview is April 2023.

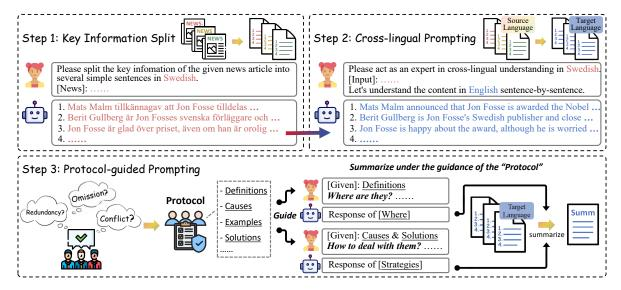


Figure 2: Overview of our silver-quality summary annotation methodology. The method consists of key information split, cross-lingual prompting and protocol-guided prompting.

should be highly relevant to the same news event, rather than an open-domain task. To address this, we employ a method involving event retrieval and manual verification to restructure the news reports.

Event Retrieval To pinpoint news related to specific events, we leverage Wikipedia's current events portal⁵ as a seed set. Each event in this set serves as a query input for our retrieval process. Our goal is to identify highly relevant news reports from the multilingual corpus. Initially, we translate the query event (originally in English) into multiple languages⁶. Subsequently, we employ the BM25 retriever in Lin et al. (2021) for retrieval in the respective language corpora, searching for the most query-relevant news articles.

Manual Verification The retrieved news articles in different languages are supposed to be highly relevant to the provided description, but *high relevance does not necessarily imply that they all present the same news event.* Hence, we incorporate a post-retrieval manual verification process (see Appendix A.1).

2.3 Silver Summary Annotation Methodology

Next, we will elaborate on how we craft our silver-quality summaries in GLOBESUMM (all the prompts can be found in Appendix A.2).

Chronological Recurrent Summarization (CRS)
Our summary annotation approach is conducted

under the CRS schema, aiming to distill key information from news articles in chronological order.

Specifically, we begin by organizing these news documents in order of their respective timestamps. Then the summarization process is initiated by generating a concise summary for the first two articles. The obtained summary is then integrated with the subsequent article, and iteratively throughout the whole document set. CRS delivers a concise, timely summary by capturing the dynamic narrative and providing a comprehensive overview of the evolving information landscape in news articles.

Step 1: Key Information Split (KIS) The large input length of a whole document set, averaging nearly 12K tokens in GLOBESUMM, poses a great obstacle in MCMs. Therefore, we introduce the method of KIS to reduce the length of input by organizing key information from each document into several finely-grained sentences before summarizing the whole document set.

Step 2: Cross-lingual Prompting (CLP) Achieving cross-lingual alignment poses another fundamental challenge in multi- and cross-lingual tasks. To effectively capture the alignment from various input languages to target language, we employ cross-lingual alignment prompting method, which was first introduced in Qin et al. (2023).

Step 3: Protocol-guided Prompting (PGP) We first introduce the method of *protocol-guided prompting* (PGP) to achieve high-quality summary annotation. Based on our manual observation of

⁵https://en.wikipedia.org/wiki/Portal: Current_events

⁶We translate the queries by Google translation API

| Dataset | Domain | Multi-lingual | Cross-lingual | Multi-document | Focus | # Document | # Summary | # Language |
|----------------------------------|----------|---------------|---------------|----------------|--------------------------------|--------------|--------------|------------|
| MeetingBank (Hu et al., 2023) | Meeting | × | × | X | Redundancy | 1366 | 1366 | 1 |
| MSAMSum (Feng et al., 2022) | Dialogue | ✓ | × | × | / | 5929 | 5929 | 6 |
| MLSUM (Scialom et al., 2020) | News | ✓ | × | × | / | 1.5 millions | 1.5 millions | 5 |
| XL-Sum (Hasan et al., 2021) | News | × | ✓ | × | / | 1 million | 1 million | 44 |
| WikiLingua (Ladhak et al., 2020) | Wiki | ✓ | ✓ | × | / | 140000 + | 770000 + | 18 |
| Multi-News (Fabbri et al., 2019) | Wiki | × | × | ✓ | / | 250000 + | 50000 + | 1 |
| OPENASP (Amar et al., 2023) | News | × | × | V | Open aspect | 13582 | 1,361 | 1 |
| GLOBESUMM | News | | | | Redundancy, Omission, Conflict | 4687 | 4317 | 26 |

Table 1: Comparisons with existing Multi-lingual, Cross-lingual or Multi-document summarization datasets.

diverse news articles across multiple languages and documents, we have concluded three primary hurdles in MCMS: *redundancies*, *omissions*, and *conflicts*. The details shown in Figure 1, which constitute our protocol, will be incorporated as part of the prompt to assist the LLMs in more effectively identifying and handling these hurdles while summarizing the documents.

More specifically, the procedure of how we address redundancies, omissions and conflicts can be broadly divided into two parts: (1) where are they? and (2) how to deal with them?

(1) Where are they? ([where]) We furnish LLM with the definitions of redundancy, omission, and conflict (in Figure 1) and request LLM to adeptly pinpoint the occurrences of these issues between documents based on provided definitions.

(2) How to deal with them? ([strategies]) As shown in our protocol (refer to Figure 1), we have conducted a manual synthesis and conclusion for these issues, especially conflicts. Based on the various causes that may give rise to these problems, we have elegantly formulated different solutions. Then, we request LLM to delineate specific strategies for each conflict arising from different reasons in the actual scenarios, following the customized general solutions we have outlined.

With the assistance of the knowledge in our protocol, we effectively achieve the two subtasks of [where] and [strategies]. Consequently, LLM's responses to <a href="where] and [strategies] are utilized to generate our silver summaries. The detailed implementation can be found in Table 12 in the appendix.

2.4 Statistics

Following the methodology described in Section 2.3, our silver-quality summaries are generated with GPT-4 model⁸ as the backbone.

| Dataset | # Event | # Document | # Summary |
|------------------|----------|------------|-----------|
| Total | | | |
| Num | 370 | 4687 | 4317 |
| Avg Token Length | 11568.46 | 913.23 | 368.04 |
| Train Set Size | 222 | 2848 | 2626 |
| Valid Set Size | 74 | 897 | 823 |
| Test Set Size | 74 | 942 | 868 |

Table 2: Statistics of the GLOBESUMM dataset. The token length was calculated by *tiktoken*⁷.

A total of 370 news events, consisting of 4687 news articles, have been finally retained in GLOBE-SUMM. The entire dataset spans 26 languages and each news event is associated with a minimum of 10 news reports in different languages, adding to the challenge of our dataset. Due to the recurrent nature of CRS schema (Section 2.3), GLOBE-SUMM offers silver summaries for document subsets of any size within the whole collection of documents related to the same event, totaling 4317 in number. And GPT-4's responses to [where] and [strategies] are also available in GLOBESUMM. The language distribution can be found in Table 7.

As shown in Table 1, GLOBESUMM stands out for being multi-lingual, cross-lingual, and multi-document and focuses on addressing redundancies, omissions, and conflicts. These qualities make GLOBESUMM distinctive and practically valuable.

We split GLOBESUMM into train, validation and test sets (Table 2). Subsequent experiments (Section 4) are carried out on the test set. Our expenses can be found in Appendix D.

3 Annotation Quality Assessment

We next examine the superiority of our annotation method.

3.1 Compete with Human Annotation

In this section, we evaluate how well GPT-4 addresses [where] and [strategies] under the guidance of our protocol by comparing its performance with human annotation.

⁷https://github.com/openai/tiktoken

⁸All GPT-4 mentioned in this paper refer to GPT-4-1106-preview. In order to significantly reduce costs, only the PGP phase is handled by GPT-4, while KIS and CLP process are executed by GPT-3.5-turbo-16k.

| Method (GPT-3.5-turbo) | AR | DE | EL | EN | ES | HI | RO | RU | TH | TR | VI | ZH | AVG |
|------------------------|------|------|------|-------------|------|------|------|------|------|------|------|-------------|------|
| KIS vs. Summarize | | | | | | | | | | | | | |
| Summarize | 34.7 | 49.4 | 37.7 | 53.5 | 49.1 | 34.4 | 49.2 | 33.7 | 38.7 | 42.0 | 43.1 | 51.4 | 43.1 |
| Summarize-Extend | 45.6 | 64.5 | 51.0 | 65.0 | 64.1 | 44.7 | 57.5 | 45.2 | 44.7 | 50.7 | 57.5 | 63.9 | 54.5 |
| KIS | 50.9 | 66.9 | 55.0 | 74.5 | 69.4 | 50.9 | 65.8 | 50.9 | 50.5 | 51.9 | 62.5 | 67.7 | 59.8 |
| CLP vs. Translate | | | | | | | | | | | | | |
| Translate-En | 51.3 | 62.9 | 60.4 | - | 62.6 | 60.2 | 62.9 | 54.7 | 48.7 | 60.2 | 58.7 | 49.5 | 57.5 |
| CLP-En | 55.0 | 67.1 | 60.6 | - | 66.8 | 56.6 | 64.8 | 59.0 | 47.0 | 61.9 | 60.2 | 55.6 | 59.5 |

Table 3: The Acc. performance of KIS vs. Summarize and CLP vs. Translate on XQuAD.

| | Inter-annotator Agreement Scores | | | | | | | | | | | |
|------------|----------------------------------|---------------|---------------|-------|-----------|--|--|--|--|--|--|--|
| Issue | $Annotator_1$ | $Annotator_2$ | $Annotator_3$ | Kappa | Agreement | | | | | | | |
| Redundancy | 197 | 194 | 189 | 0.93 | 0.96 | | | | | | | |
| Omission | 491 | 482 | 481 | 0.95 | 0.98 | | | | | | | |
| Conflict | 45 | 44 | 39 | 0.86 | 0.93 | | | | | | | |

Table 4: The number of identified issues by annotators, along with their inter-annotator agreement scores.

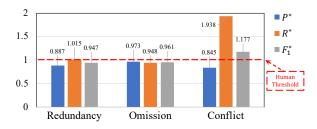


Figure 3: P^* , R^* and F_1^* scores of GPT-4 in [where]. All values are calculated in micro-averaging.

We randomly select 50 pairs of documents in GLOBESUMM, with each pair focusing on the same event. Next, we invite 3 human annotators to identify the redundancies, omissions, and conflicts between pairs of documents. The high inter-annotator agreement in Table 4 exhibits the reliability of our annotated data, which will serve as the standard for evaluating the performance of GPT-4.

 P^* , R^* and F_1^* (see detailed formulas in Appendix B.1), the variants of Precision, Recall, and F_1 metrics, are utilized for evaluation⁹.

The scoring results in Figure 3 shows that GPT-4 performs comparably to human annotators in terms of identifying **redundancy** and **omission**, with F_1^* scores approaching human threshold (value 1). Regarding **conflict**, GPT-4 outperforms human annotators in F_1^* scores, and its R^* value achieves nearly double that of human annotators. The results strongly indicate that guided by our protocol, GPT-4 can effectively replace or even surpass humans in

completing the subtask [where].

In subtask [strategies], compared to addressing redundancies and omissions, resolving conflicts is evidently more complex and challenging. Therefore, in this study, we conduct a manual evaluation of the 93 conflict resolution strategies generated by GPT-4 for those 50 pairs of samples. The outcome reveals a 96.8% accuracy (90 out of 93), indicating that GPT-4 consistently generates correct, reasonable, and protocol-compliant strategies.

3.2 Component-wise Analysis

Next, we will explore where the advantages of KIS and CLP are specifically manifested. We conduct comparative experiments on XQuAD (Artetxe et al., 2020; Dumitrescu et al., 2021), exploring KIS versus Summarize and CLP versus Direct Translate (see detailed implementation in Appendix B).

(1) KIS results better condensing quality. As shown in Table 3, we find that KIS exhibits a remarkable superiority over Summarize across all languages (with 16.7% improvements on average accuracy), strongly indicating that the context after KIS is more comprehensible for LLMs compared to the summarized context. Recognizing the impact of compression ratios on the total information provided (KIS~343 tokens; Summarize~242 tokens), we introduce another control group named Summarize-Extend with a longer compressed context (averaging 579 tokens). Nevertheless, KIS still outperforms Summarize-Extend by 5.3% in accuracy, further illustrating that KIS is a better method for capturing the key information.

(2) CLP outperforms direct translation in crosslingual alignment. As depicted in Table 3, CLP demonstrates higher accuracy than Translate by averaging 2.0%, which illustrates that CLP can assist LLMs more effectively in achieving semantic alignment between languages, thereby enhancing cross-lingual comprehension. As verified in Qin

 $^{^9{\}rm The}~R^*$ value here may exceed 1, as GPT-4 has demonstrated the ability to identify additional redundancies, omissions, and conflicts overlooked by human annotators. However, through manual verification, some of these overlooked items are also confirmed as accurate answers, thus contributing to the R^* metric numerator during calculation.

et al. (2023), CLP is not a vanilla translation but utilizes the cross-lingual semantic alignment.

4 Experiments

4.1 Baselines

Our experiments utilize various baselines, each composed of a combination of "schema + pipeline".

Schemas To validate the effectiveness of Chronological Recurrent Summarization (CRS), we investigate the two schemas for comparison: (a) *Singleturn Summarization* summarizes a document set within a single-turn generation; (b) *Chronological Recurrent Summarization* iteratively summarizes two documents at a time in a time-ordered manner.

Pipelines To further validate the advantages of KIS and CLP in addressing lengthy inputs and cross-language understanding, we conduct comparative tests with these commonly used methods: (a) *Translate-then-Summarize*; (b) *Summarize-then-Translate*; (c) *KIS-then-CLP*.

Similarly, we conduct experiments using two different approaches for summarization: (a) *Direct Summarization*; (b) *Protocol-guided Prompting*.

Detailed introductions to these pipelines can be found in Appendix C.1

Models We select three representative LLMs that feature long context capability, each of which supports at least a 16k context window.

- **GPT-3.5-turbo-16k** is an advanced GPT-3.5 series model with a 16k context window.
- Vicuna-7B-v1.5-16k (Zheng et al., 2023a) is an open-source language model fine-tuned from Llama2, and supports a 16k context window.
- ChatGLM3-6B-32k (Du et al., 2022) is an opensource language model based on General Language Model (GLM) framework, and supports a 32K context window.

4.2 Metrics

We evaluate the quality of the generated summaries using following metrics (see Appendix C.2 for detailed definitions and formulas):

- ROUGE (Lin, 2004) measures the overlap cooccurrence of n-grams between the candidate and reference summaries.
- **Red** (Chen et al., 2021) is a self-referenced metric for *redundancy* evaluation.

- **Normalized Inverse of Coverage (NIC)** captures *Omission*, as the inverse of a coverage of key information from reference summary.
- **Conflict Resolution Effectiveness (CRE)** metric evaluates how well a candidate summary addresses *conflict*.

4.3 Main Results

The main results are illustrated in Table 5 (see Table 11 in Appendix for full ROUGE results). From the results, we have the following observations:

- (1) Omissions and Conflicts mitigated, yet Redundancies persist. As shown in Table 5, unlike omissions and conflicts, which can be mitigated with the introduction of our methodology (CRS, KIS, CLP and PGP), redundancies, on the contrary, tends to persist, even exacerbate. The results across all three models do not seem to reflect the effectiveness of our approach in addressing redundancy. This divergence on different issues emphasizes the multifaceted nature of MCMs.
- (2) Preferential performance in CRS with Protocol-guided Prompting. From the results on GPT-3.5-turbo-16k and Vicuna-7b-v1.5-16k as illustrated in Table 5, we find that protocol-guided prompting outperforms Direct only under the CRS schema, while its superiority is not evident under STS. This is within our expectations, as STS requires LLMs to simultaneously identify and coordinate redundancies, omissions, and conflicts across all news documents, while CRS simplifies summarization by focusing on two documents at a time.
- (3) LLM's Sensitivity to Protocol-guided Prompting. Protocol-guided prompting demonstrates certain advantages on both GPT-3.5-turbo-16k and Vicuna-7b-v1.5-16k in Table 5. However, with Chatglm3-6b-32k model, regardless of STS or CRS schema, protocol-guided prompting underperforms direct summarization. This indicates that the effectiveness of protocol-guided prompting depends on the model's capabilities, which requires understanding relatively complex prompts.

5 Further Analysis

5.1 Ablation Study

We conduct ablation studies to investigate the effect of the *KIS-then-CLP* stage, as shown in the rows of Table 6 (see Table 8 for full ROUGE results).

| Cahama & Dinalina | | GPT-3.5- | turbo-16 | k | , | Vicuna-7 | b-v1.5-16 | k | | Chatglm | 3-6b-32k | |
|---------------------------------------------|-------|----------|----------|-------|-------|----------|-----------|-------|-------|---------|----------|-------|
| Schema & Pipeline | R-L↑ | Red↓ | NIC ↓ | CRE ↑ | R-L↑ | Red↓ | NIC↓ | CRE ↑ | R-L↑ | Red↓ | NIC↓ | CRE ↑ |
| Single-turn Summaization (STS) | | | | | | | | | | | | |
| Translate-then-Summarize + Direct | 19.86 | 30.06 | 84.77 | 56.33 | 18.49 | 29.38 | 87.12 | 55.20 | 18.98 | 32.49 | 85.17 | 58.43 |
| Summarize-then-Translate + Direct | 20.07 | 30.57 | 84.59 | 56.18 | 19.08 | 30.70 | 87.44 | 54.62 | 19.45 | 32.82 | 86.87 | 56.05 |
| KIS-then-CLP + Direct | 21.25 | 30.91 | 82.05 | 59.02 | 18.96 | 30.73 | 87.19 | 53.37 | 19.27 | 35.06 | 85.08 | 57.11 |
| Translate-then-Summarize + Protocol | 19.41 | 31.20 | 89.34 | 54.29 | 19.07 | 30.09 | 87.82 | 53.06 | 18.76 | 30.33 | 87.20 | 55.51 |
| Summarize-then-Translate + Protocol | 19.18 | 31.04 | 87.79 | 54.23 | 18.69 | 29.43 | 86.73 | 55.22 | 18.76 | 31.44 | 88.10 | 53.76 |
| KIS-then-CLP + Protocol | 21.17 | 31.63 | 80.01 | 54.01 | 18.82 | 33.10 | 88.24 | 57.00 | 19.29 | 30.15 | 89.19 | 57.20 |
| Chronological Recurrent Summarization (CRS) | | | | | | | | | | | | |
| Translate-then-Summarize + Direct | 20.27 | 33.36 | 82.06 | 54.58 | 20.14 | 32.37 | 77.99 | 56.28 | 20.08 | 32.80 | 77.94 | 55.95 |
| Summarize-then-Translate + Direct | 20.15 | 32.86 | 80.81 | 55.47 | 19.62 | 33.49 | 82.73 | 57.23 | 20.13 | 33.39 | 84.21 | 53.62 |
| KIS-then-CLP + Direct | 21.92 | 34.29 | 74.35 | 56.45 | 20.59 | 33.60 | 80.38 | 53.39 | 20.12 | 34.65 | 82.11 | 55.11 |
| Translate-then-Summarize + Protocol | 21.14 | 30.99 | 76.21 | 55.71 | 20.85 | 32.67 | 80.30 | 54.52 | 20.48 | 31.69 | 79.06 | 55.38 |
| Summarize-then-Translate + Protocol | 21.24 | 31.32 | 81.08 | 54.55 | 20.21 | 31.67 | 80.80 | 57.51 | 19.60 | 32.88 | 85.10 | 54.49 |
| KIS-then-CLP + Protocol | 22.06 | 32.30 | 70.09 | 59.11 | 20.94 | 34.92 | 76.62 | 58.24 | 20.19 | 33.28 | 85.15 | 54.86 |
| Translate-then-Summarize.Avg | 20.17 | 31.40 | 83.09 | 55.23 | 19.64 | 31.13 | 83.31 | 54.77 | 19.58 | 31.83 | 82.34 | 56.32 |
| Summarize-then-Translate.Avg | 20.16 | 31.45 | 83.57 | 55.11 | 19.40 | 31.32 | 84.42 | 56.15 | 19.49 | 32.63 | 86.07 | 54.48 |
| KIS-then-CLP.Avg | 21.60 | 32.28 | 76.62 | 57.15 | 19.83 | 33.09 | 83.11 | 55.50 | 19.72 | 33.29 | 85.38 | 56.07 |
| STS.Avg | 20.16 | 30.90 | 84.76 | 55.68 | 18.85 | 30.57 | 87.42 | 54.75 | 19.09 | 32.05 | 86.94 | 56.34 |
| CRS.Avg | 21.13 | 32.52 | 77.43 | 55.98 | 20.39 | 33.12 | 79.80 | 56.20 | 20.10 | 33.12 | 82.26 | 54.90 |
| STS + Direct.Avg | 20.39 | 30.51 | 83.80 | 57.18 | 18.84 | 30.27 | 87.25 | 54.40 | 19.23 | 33.46 | 85.71 | 57.20 |
| STS + Protocol.Avg | 19.92 | 31.29 | 85.71 | 54.18 | 18.86 | 30.87 | 87.60 | 55.09 | 18.94 | 30.64 | 88.16 | 55.49 |
| CRS + Direct.Avg | 20.78 | 33.50 | 79.07 | 55.50 | 20.12 | 33.15 | 80.37 | 55.63 | 20.11 | 33.61 | 81.42 | 54.89 |
| CRS + Protocol.Avg | 21.48 | 31.54 | 75.79 | 56.46 | 20.67 | 33.09 | 79.24 | 56.76 | 20.09 | 32.62 | 83.10 | 54.91 |

Table 5: Evaluation results for all configurations of schemas and pipelines on different LLMs. "Direct" indicates direct summarization, while "Protocol" represents summarization with protocol-guided prompting. ↑ denotes higher score the better and ↓ means the opposite. X. Avg represent the average performance of all X-based baseline.

| Schema & Pipeline | | GPT-3.5- | turbo-16l | ζ. |
|---------------------------------------------|-------|----------|-----------|-------|
| Schema & Fipenne | R-L↑ | Red ↓ | NIC↓ | Con ↑ |
| Single-turn Summaization (STS) | | | | |
| None + Direct | 17.60 | 30.31 | 85.01 | 49.52 |
| KIS-only + Direct | 19.60 | 30.82 | 86.26 | 55.58 |
| KIS-then-CLP + Direct | 21.25 | 30.91 | 82.05 | 59.02 |
| None + Protocol | 19.12 | 31.39 | 89.42 | 44.20 |
| KIS-only + Protocol | 19.00 | 30.91 | 87.87 | 55.47 |
| KIS-then-CLP + Protocol | 21.17 | 31.63 | 80.01 | 54.01 |
| Chronological Recurrent Summarization (CRS) | | | | |
| None + Direct | 18.45 | 31.58 | 84.26 | 53.63 |
| KIS-only + Direct | 20.76 | 33.67 | 78.03 | 52.68 |
| KIS-then-CLP + Direct | 21.92 | 34.29 | 74.35 | 56.45 |
| None + Protocol | 19.47 | 29.46 | 82.72 | 53.94 |
| KIS-only + Protocol | 21.46 | 31.05 | 75.51 | 56.62 |
| KIS-then-CLP + Protocol | 22.06 | 32.30 | 70.09 | 59.11 |

Table 6: The evaluation results of ablation studies on *KIS-then-CLP* stage.

We observe in Table 6 that GPT-3.5-turbo-16k exhibits a noticeable performance decline in summarization when either the KIS or CLP steps are omitted. This also indicates that relying solely on the ability of LLMs themselves to handle long-text and multi-lingual inputs may not be an appropriate solution at present, highlighting the necessity of pre-emptively explicit text compression and crosslanguage alignment for LLMs.

5.2 Error Analysis

We further present the average error rates of LLMs for each type of conflict as a proportion of the total errors in Figure 4.

The results illustrate that conflicts caused by diverse perspectives account for the majority of errors

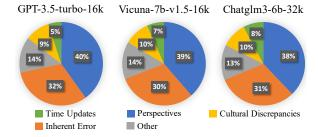


Figure 4: Average error rates of LLMs for each type of conflict as a proportion of the total errors.

in LLMs' practical performance. This also reflects the ongoing challenge faced by current LLMs in efficiently processing and integrating information originating from a wide array of viewpoints and perspectives in complex real-world scenarios.

5.3 LLM's Scale-Effect on PGP

The sensitivity observation (Section 4.3) prompts our study into the llama2 (Touvron et al., 2023) series models with varying sizes (Appendix C.3).

We compare the performance of *Direct Summa-rization* and *Protocol-guided Prompting* (Table 9, 10), the Δ results shown in Table 9 exhibit favorable changes in both omission and conflict aspects as the model size increases (NIC \downarrow : $13.96 \rightarrow 5.01 \rightarrow 4.36$; CRE \uparrow : $-4.96 \rightarrow 0.61 \rightarrow 3.32$). This indicates that with the growth of model scale, protocol-guided prompting outperforms direct summarization, but redundancy remains an issue.

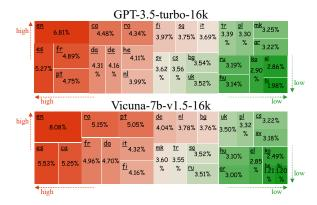


Figure 5: The average proportion of content in summaries generated by LLMs that is entailed in different source documents across 26 languages.

5.4 Apathy towards Low-Resource Languages

Within MCMS, we undertake several experiments to investigate LLM's prejudices across various languages (details can be found in Appendix C.3).

The results on GPT-3.5-turbo-16k, Vicuna-7B-v1.5-16k in Figure 5 all indicate a tendency to prioritize content from documents in high-resource languages like English and Spanish, with only a small part from documents in low-resource languages, like Hindi, Greek, and Hebrew. This preference poses a challenge for current LLMs to be fair summarizers across all languages.

6 Related Work

6.1 Multi-lingual and Cross-lingual Summarization

Multi-lingual summarization (MLS) aims to process documents in multiple languages and generate their summaries in the corresponding language. The MultiLing-2015 dataset (Giannakopoulos et al., 2015) initiates interest in this task, leading to increasing subsequent studies (Vanetik and Litvak, 2015; Litvak et al., 2016; Cao et al., 2020b). Recently, with the availability of many large-scale MLS datasets (Varab and Schluter, 2021; Hasan et al., 2021; Feng et al., 2022), notable progress is achieved one after another. Cross-lingual summarization (CLS) summarizes given documents in one language into summaries in another target language. The early work mainly focuses on pipeline methods (Yao et al., 2015; Ouyang et al., 2019; Wan et al., 2010), leading to error propagation. The recent large-scale CLS datasets (Zhu et al., 2019; Wang et al., 2022; Zheng et al., 2023b) are shifting the research attention to end-to-end studies (Cao et al., 2020a; Liang et al., 2022). Considering the

close relation between MLS and CLS, Feng et al. (2022) evaluate the MLS models on CLS to show their zero-shot CLS ability, Wang et al. (2023) unifies MLS and CLS into a more general setting of many-to-many. Unlike typical MLS and CLS tasks, MCMS involves multi-document summarization across multiple languages in a single input round, posing a greater challenge.

6.2 Multi-document Summarization

Multi-document summarization (MDS) refers to the task of summarizing the text in multiple documents into a concise summary. Previous studies have delved into various approaches, encompassing extractive (Angelidis and Lapata, 2018; Zheng et al., 2019; Mao et al., 2020) and abstractive techniques (Gehrmann et al., 2018; Lebanoff et al., 2018; Zhang et al., 2018). And researchers mainly focus on reducing the redundancy among documents (Peyrard et al., 2017; Xiao and Carenini, 2020; Chen et al., 2021). Currently, there is a growing focus on MDS tasks in more diverse settings. Zhou et al. (2023) highlights the challenge of opendomain MDS, Amar et al. (2023) proposes aspectbased summarization in MDS to better fit the needs in real-world scenarios. Our MCMS extends typical MDS task by incorporating a multi-lingual usage. Unlike prior MDS efforts that targeted redundancy reduction, MCMs also highlights the challenges of addressing omission and conflict between multipe documents, which is crucial for real-world information management across diverse sources.

7 Conclusion

To conclude, our study presents the task of MCMS that unifies Multi-lingual, Cross-lingual and Multidocument Summarization to align better with the diverse needs in real-world scenarios. Our benchmark, GLOBESUMM, serves this demand as the first dataset for such scenario, offering highquality summaries generated through protocolguided prompting. Through experiments and analysis, conducted on outperforming LLMs, we unveil the shortcomings of LLMs in MCMs and highlight the challenges of addressing redundancies, omissions and conflicts. Overall, we believe GLOBE-SUMM holds the potential to be used for evaluating the performance of LLMs in handling multi-lingual and multi-document tasks and the way we utilize protocol-guided prompting can serve as a practical case for cost-effective annotation.

Ethics Statement

We utilize publicly available news data, which may contain viewpoints from different perspectives. The output results in the paper do not necessarily represent the views of the authors.

Limitations

While our dataset is constructed with GPT-4, budget constraints prevent us from exploring further experimental results on the GPT-4 model.

Our work primarily focuses on addressing redundancies, omissions, and conflicts among documents. However, in our attempts, we have found that while omissions and conflicts can be alleviated to some extent through our method, redundancies have not shown significant improvement.

Due to the recurrent nature of CRS, our reference summaries can cover any truncation length within the document set, as opposed to only providing a single final summary for each document set in many typical MDS datasets. However, in this work, there has not been an extensive investigation into this particular aspect, such as the impact of document quantity and language diversity on the difficulty of MCMs.

Gaining a profound understanding of a specific global news event involves more than the MCMS task discussed in our work. Exploring how to group news reports about the same event is also a worth-while research endeavour. However, in the data construction phase of this study, the effectiveness of this step is ensured through manual post-validation without delving into its methodology.

Acknowledge

Xiaocheng Feng is the corresponding author of this work. We thank the anonymous reviewers for their insightful comments. This work was supported by the National Natural Science Foundation of China (NSFC) (grant 62276078, U22B2059), the Key R&D Program of Heilongjiang via grant 2022ZX01A32, the International Cooperation Project of PCL, PCL2022D01 and the Fundamental Research Funds for the Central Universities (Grant No.HIT.OCEF.2023018).

References

Griffin Adams, Alexander Fabbri, Faisal Ladhak, Eric Lehman, and Noémie Elhadad. 2023. From sparse to dense: Gpt-4 summarization with chain of density prompting. *ArXiv preprint*, abs/2309.04269.

Shmuel Amar, Liat Schiff, Ori Ernst, Asi Shefer, Ori Shapira, and Ido Dagan. 2023. Openasp: A benchmark for multi-document open aspect-based summarization. In *Proceedings of the 2023 Conference on Empirical Methods in Natural Language Processing*, pages 1967–1991.

Stefanos Angelidis and Mirella Lapata. 2018. Summarizing opinions: Aspect extraction meets sentiment prediction and they are both weakly supervised. In *Proceedings of the 2018 Conference on Empirical Methods in Natural Language Processing*, pages 3675–3686, Brussels, Belgium. Association for Computational Linguistics.

Mikel Artetxe, Sebastian Ruder, and Dani Yogatama. 2020. On the cross-lingual transferability of monolingual representations. In *Proceedings of the 58th Annual Meeting of the Association for Computational Linguistics*, pages 4623–4637, Online. Association for Computational Linguistics.

Matthew A Baum and Tim J Groeling. 2009. War stories: The causes and consequences of public views of war. Princeton University Press.

Roy F Baumeister and Stephen Hastings. 2013. Distortions of collective memory: How groups flatter and deceive themselves. In *Collective memory of political events*, pages 277–293. Psychology Press.

Maxwell T Boykoff and Jules M Boykoff. 2004. Balance as bias: Global warming and the us prestige press. *Global environmental change*, 14(2):125–136.

Yue Cao, Hui Liu, and Xiaojun Wan. 2020a. Jointly learning to align and summarize for neural cross-lingual summarization. In *Proceedings of the 58th Annual Meeting of the Association for Computational Linguistics*, pages 6220–6231, Online. Association for Computational Linguistics.

Yue Cao, Xiaojun Wan, Jin-ge Yao, and Dian Yu. 2020b. Multisumm: Towards a unified model for multilingual abstractive summarization. In *The Thirty-Fourth AAAI Conference on Artificial Intelligence, AAAI 2020, The Thirty-Second Innovative Applications of Artificial Intelligence Conference, IAAI 2020, The Tenth AAAI Symposium on Educational Advances in Artificial Intelligence, EAAI 2020, New York, NY, USA, February 7-12, 2020*, pages 11–18. AAAI Press.

Wang Chen, Piji Li, and Irwin King. 2021. A training-free and reference-free summarization evaluation metric via centrality-weighted relevance and self-referenced redundancy. In *Proceedings of the 59th Annual Meeting of the Association for Computational Linguistics and the 11th International Joint Conference on Natural Language Processing (Volume 1: Long Papers)*, pages 404–414, Online. Association for Computational Linguistics.

- Qingxiu Dong, Lei Li, Damai Dai, Ce Zheng, Zhiyong Wu, Baobao Chang, Xu Sun, Jingjing Xu, and Zhifang Sui. 2023. A survey for in-context learning. *ArXiv preprint*, abs/2301.00234.
- Zhengxiao Du, Yujie Qian, Xiao Liu, Ming Ding, Jiezhong Qiu, Zhilin Yang, and Jie Tang. 2022. Glm: General language model pretraining with autoregressive blank infilling. In *Proceedings of the 60th Annual Meeting of the Association for Computational Linguistics (Volume 1: Long Papers)*, pages 320–335.
- Stefan Daniel Dumitrescu, Petru Rebeja, Beata Lorincz, Mihaela Gaman, Andrei Avram, Mihai Ilie, Andrei Pruteanu, Adriana Stan, Lorena Rosia, Cristina Iacobescu, Luciana Morogan, George Dima, Gabriel Marchidan, Traian Rebedea, Madalina Chitez, Dani Yogatama, Sebastian Ruder, Radu Tudor Ionescu, Razvan Pascanu, and Viorica Patraucean. 2021. Liro: Benchmark and leaderboard for romanian language tasks. In *Thirty-fifth Conference on Neural Information Processing Systems Datasets and Benchmarks Track (Round 1)*.
- Alexander Fabbri, Irene Li, Tianwei She, Suyi Li, and Dragomir Radev. 2019. Multi-news: A large-scale multi-document summarization dataset and abstractive hierarchical model. In *Proceedings of the 57th Annual Meeting of the Association for Computational Linguistics*, pages 1074–1084, Florence, Italy. Association for Computational Linguistics.
- Xiachong Feng, Xiaocheng Feng, and Bing Qin. 2022. MSAMSum: Towards benchmarking multi-lingual dialogue summarization. In *Proceedings of the Second DialDoc Workshop on Document-grounded Dialogue and Conversational Question Answering*, pages 1–12, Dublin, Ireland. Association for Computational Linguistics.
- Sebastian Gehrmann, Yuntian Deng, and Alexander Rush. 2018. Bottom-up abstractive summarization. In *Proceedings of the 2018 Conference on Empirical Methods in Natural Language Processing*, pages 4098–4109, Brussels, Belgium. Association for Computational Linguistics.
- George Giannakopoulos, Jeff Kubina, John Conroy, Josef Steinberger, Benoit Favre, Mijail Kabadjov, Udo Kruschwitz, and Massimo Poesio. 2015. MultiLing 2015: Multilingual summarization of single and multi-documents, on-line fora, and call-center conversations. In *Proceedings of the 16th Annual Meeting of the Special Interest Group on Discourse and Dialogue*, pages 270–274, Prague, Czech Republic, Association for Computational Linguistics.
- Tanya Goyal, Junyi Jessy Li, and Greg Durrett. 2022. News summarization and evaluation in the era of gpt-3. *ArXiv preprint*, abs/2209.12356.
- Tahmid Hasan, Abhik Bhattacharjee, Md. Saiful Islam, Kazi Mubasshir, Yuan-Fang Li, Yong-Bin Kang, M. Sohel Rahman, and Rifat Shahriyar. 2021. XL-sum: Large-scale multilingual abstractive summarization for 44 languages. In *Findings of the Association*

- for Computational Linguistics: ACL-IJCNLP 2021, pages 4693–4703, Online. Association for Computational Linguistics.
- Pengcheng He, Jianfeng Gao, and Weizhu Chen. 2021. Debertav3: Improving deberta using electra-style pretraining with gradient-disentangled embedding sharing. *Preprint*, arXiv:2111.09543.
- Or Honovich, Roee Aharoni, Jonathan Herzig, Hagai Taitelbaum, Doron Kukliansy, Vered Cohen, Thomas Scialom, Idan Szpektor, Avinatan Hassidim, and Yossi Matias. 2022. TRUE: Re-evaluating factual consistency evaluation. In *Proceedings of the Second DialDoc Workshop on Document-grounded Dialogue and Conversational Question Answering*, pages 161–175, Dublin, Ireland. Association for Computational Linguistics.
- Yebowen Hu, Timothy Ganter, Hanieh Deilamsalehy, Franck Dernoncourt, Hassan Foroosh, and Fei Liu. 2023. MeetingBank: A benchmark dataset for meeting summarization. In *Proceedings of the 61st Annual Meeting of the Association for Computational Linguistics (Volume 1: Long Papers)*, pages 16409–16423, Toronto, Canada. Association for Computational Linguistics.
- Faisal Ladhak, Esin Durmus, Claire Cardie, and Kathleen McKeown. 2020. WikiLingua: A new benchmark dataset for cross-lingual abstractive summarization. In *Findings of the Association for Computational Linguistics: EMNLP 2020*, pages 4034–4048, Online. Association for Computational Linguistics.
- Logan Lebanoff, Kaiqiang Song, and Fei Liu. 2018. Adapting the neural encoder-decoder framework from single to multi-document summarization. In *Proceedings of the 2018 Conference on Empirical Methods in Natural Language Processing*, pages 4131–4141, Brussels, Belgium. Association for Computational Linguistics.
- Yunlong Liang, Fandong Meng, Chulun Zhou, Jinan Xu, Yufeng Chen, Jinsong Su, and Jie Zhou. 2022. A variational hierarchical model for neural cross-lingual summarization. In *Proceedings of the 60th Annual Meeting of the Association for Computational Linguistics (Volume 1: Long Papers)*, pages 2088–2099, Dublin, Ireland. Association for Computational Linguistics.
- Chin-Yew Lin. 2004. ROUGE: A package for automatic evaluation of summaries. In *Text Summarization Branches Out*, pages 74–81, Barcelona, Spain. Association for Computational Linguistics.
- Jimmy Lin, Xueguang Ma, Sheng-Chieh Lin, Jheng-Hong Yang, Ronak Pradeep, and Rodrigo Nogueira. 2021. Pyserini: A Python toolkit for reproducible information retrieval research with sparse and dense representations. In *Proceedings of the 44th Annual International ACM SIGIR Conference on Research and Development in Information Retrieval (SIGIR 2021)*, pages 2356–2362.

- Marina Litvak, Natalia Vanetik, Mark Last, and Elena Churkin. 2016. MUSEEC: A multilingual text summarization tool. In *Proceedings of ACL-2016 System Demonstrations*, pages 73–78, Berlin, Germany. Association for Computational Linguistics.
- Pengfei Liu, Weizhe Yuan, Jinlan Fu, Zhengbao Jiang, Hiroaki Hayashi, and Graham Neubig. 2023. Pretrain, prompt, and predict: A systematic survey of prompting methods in natural language processing. *ACM Computing Surveys*, 55(9):1–35.
- Yuning Mao, Yanru Qu, Yiqing Xie, Xiang Ren, and Jiawei Han. 2020. Multi-document summarization with maximal marginal relevance-guided reinforcement learning. In *Proceedings of the 2020 Conference on Empirical Methods in Natural Language Processing (EMNLP)*, pages 1737–1751, Online. Association for Computational Linguistics.
- Jessica Ouyang, Boya Song, and Kathy McKeown. 2019. A robust abstractive system for cross-lingual summarization. In *Proceedings of the 2019 Conference of the North American Chapter of the Association for Computational Linguistics: Human Language Technologies, Volume 1 (Long and Short Papers)*, pages 2025–2031, Minneapolis, Minnesota. Association for Computational Linguistics.
- Chris D Paice. 1990. Constructing literature abstracts by computer: techniques and prospects. *Information Processing & Management*, 26(1):171–186.
- Maxime Peyrard, Teresa Botschen, and Iryna Gurevych. 2017. Learning to score system summaries for better content selection evaluation. In *Proceedings of the Workshop on New Frontiers in Summarization*, pages 74–84, Copenhagen, Denmark. Association for Computational Linguistics.
- Xiao Pu, Mingqi Gao, and Xiaojun Wan. 2023. Summarization is (almost) dead. *ArXiv preprint*, abs/2309.09558.
- Libo Qin, Qiguang Chen, Fuxuan Wei, Shijue Huang, and Wanxiang Che. 2023. Cross-lingual prompting: Improving zero-shot chain-of-thought reasoning across languages. *ArXiv preprint*, abs/2310.14799.
- Thomas Scialom, Paul-Alexis Dray, Sylvain Lamprier, Benjamin Piwowarski, and Jacopo Staiano. 2020. MLSUM: The multilingual summarization corpus. In *Proceedings of the 2020 Conference on Empirical Methods in Natural Language Processing (EMNLP)*, pages 8051–8067, Online. Association for Computational Linguistics.
- Murray Shanahan. 2022. Talking about large language models. *ArXiv preprint*, abs/2212.03551.
- Hugo Touvron, Thibaut Lavril, Gautier Izacard, Xavier Martinet, Marie-Anne Lachaux, Timothée Lacroix, Baptiste Rozière, Naman Goyal, Eric Hambro, Faisal Azhar, et al. 2023. Llama: Open and efficient foundation language models. *ArXiv preprint*, abs/2302.13971.

- Natalia Vanetik and Marina Litvak. 2015. Multilingual summarization with polytope model. In *Proceedings* of the 16th Annual Meeting of the Special Interest Group on Discourse and Dialogue, pages 227–231, Prague, Czech Republic. Association for Computational Linguistics.
- Daniel Varab and Natalie Schluter. 2021. MassiveSumm: a very large-scale, very multilingual, news summarisation dataset. In *Proceedings of the 2021 Conference on Empirical Methods in Natural Language Processing*, pages 10150–10161, Online and Punta Cana, Dominican Republic. Association for Computational Linguistics.
- Xiaojun Wan, Huiying Li, and Jianguo Xiao. 2010. Cross-language document summarization based on machine translation quality prediction. In *Proceedings of the 48th Annual Meeting of the Association for Computational Linguistics*, pages 917–926, Uppsala, Sweden. Association for Computational Linguistics.
- Jiaan Wang, Fandong Meng, Ziyao Lu, Duo Zheng, Zhixu Li, Jianfeng Qu, and Jie Zhou. 2022. ClidSum: A benchmark dataset for cross-lingual dialogue summarization. In *Proceedings of the 2022 Conference on Empirical Methods in Natural Language Processing*, pages 7716–7729, Abu Dhabi, United Arab Emirates. Association for Computational Linguistics.
- Jiaan Wang, Fandong Meng, Duo Zheng, Yunlong Liang, Zhixu Li, Jianfeng Qu, and Jie Zhou. 2023. Towards unifying multi-lingual and cross-lingual summarization. In *Proceedings of the 61st Annual Meeting of the Association for Computational Linguistics (Volume 1: Long Papers)*, pages 15127–15143, Toronto, Canada. Association for Computational Linguistics.
- Jason Wei, Yi Tay, Rishi Bommasani, Colin Raffel, Barret Zoph, Sebastian Borgeaud, Dani Yogatama, Maarten Bosma, Denny Zhou, Donald Metzler, et al. 2022a. Emergent abilities of large language models. *ArXiv preprint*, abs/2206.07682.
- Jason Wei, Xuezhi Wang, Dale Schuurmans, Maarten Bosma, Fei Xia, Ed Chi, Quoc V Le, Denny Zhou, et al. 2022b. Chain-of-thought prompting elicits reasoning in large language models. Advances in Neural Information Processing Systems, 35:24824–24837.
- Wen Xiao and Giuseppe Carenini. 2020. Systematically exploring redundancy reduction in summarizing long documents. In *Proceedings of the 1st Conference of the Asia-Pacific Chapter of the Association for Computational Linguistics and the 10th International Joint Conference on Natural Language Processing*, pages 516–528, Suzhou, China. Association for Computational Linguistics.
- Jin-ge Yao, Xiaojun Wan, and Jianguo Xiao. 2015. Phrase-based compressive cross-language summarization. In *Proceedings of the 2015 Conference on Empirical Methods in Natural Language Processing*, pages 118–127, Lisbon, Portugal. Association for Computational Linguistics.

Jianmin Zhang, Jiwei Tan, and Xiaojun Wan. 2018. Adapting neural single-document summarization model for abstractive multi-document summarization: A pilot study. In *Proceedings of the 11th International Conference on Natural Language Generation*, pages 381–390, Tilburg University, The Netherlands. Association for Computational Linguistics.

Tianyi Zhang, Varsha Kishore, Felix Wu, Kilian Q. Weinberger, and Yoav Artzi. 2020. Bertscore: Evaluating text generation with BERT. In 8th International Conference on Learning Representations, ICLR 2020, Addis Ababa, Ethiopia, April 26-30, 2020. OpenReview.net.

Tianyi Zhang, Faisal Ladhak, Esin Durmus, Percy Liang, Kathleen McKeown, and Tatsunori B Hashimoto. 2023. Benchmarking large language models for news summarization. *ArXiv preprint*, abs/2301.13848.

Wayne Xin Zhao, Kun Zhou, Junyi Li, Tianyi Tang, Xiaolei Wang, Yupeng Hou, Yingqian Min, Beichen Zhang, Junjie Zhang, Zican Dong, et al. 2023. A survey of large language models. *ArXiv preprint*, abs/2303.18223.

Lianmin Zheng, Wei-Lin Chiang, Ying Sheng, Siyuan Zhuang, Zhanghao Wu, Yonghao Zhuang, Zi Lin, Zhuohan Li, Dacheng Li, Eric. P Xing, Hao Zhang, Joseph E. Gonzalez, and Ion Stoica. 2023a. Judging llm-as-a-judge with mt-bench and chatbot arena. *Preprint*, arXiv:2306.05685.

Shaohui Zheng, Zhixu Li, Jiaan Wang, Jianfeng Qu, An Liu, Lei Zhao, and Zhigang Chen. 2023b. Long-document cross-lingual summarization. In *Proceedings of the Sixteenth ACM International Conference on Web Search and Data Mining*, pages 1084–1092.

Xin Zheng, Aixin Sun, Jing Li, and Karthik Muthuswamy. 2019. Subtopic-driven multi-document summarization. In *Proceedings of the 2019 Conference on Empirical Methods in Natural Language Processing and the 9th International Joint Conference on Natural Language Processing (EMNLP-IJCNLP)*, pages 3153–3162, Hong Kong, China. Association for Computational Linguistics.

Yijie Zhou, Kejian Shi, Wencai Zhang, Yixin Liu, Yilun Zhao, and Arman Cohan. 2023. Odsum: New benchmarks for open domain multi-document summarization. *ArXiv preprint*, abs/2309.08960.

Junnan Zhu, Qian Wang, Yining Wang, Yu Zhou, Jiajun Zhang, Shaonan Wang, and Chengqing Zong. 2019. NCLS: Neural cross-lingual summarization. In Proceedings of the 2019 Conference on Empirical Methods in Natural Language Processing and the 9th International Joint Conference on Natural Language Processing (EMNLP-IJCNLP), pages 3054–3064, Hong Kong, China. Association for Computational Linguistics.

A GLOBESUMM Construction Details

A.1 Source Data Construction

Manual Verification "high relevance does not necessarily imply that they all present the same news event", here is a case for distinction:

[Description] Date: 2023-10-18 The U.S. Treasury Department announced the easing of certain oil, gas, and gold sanctions on Venezuela.

- (1) [News1] Date: 2023-10-19
 After reaching an agreement, the
 United States lifted sanctions on
 Venezuelan oil and gold ...
- (2) [News2] Date: 2023-05-09
 Maduro calls the US takeover of oil company Citgo a violation of Venezuela's sovereignty ... *

Both the [News1] and [News2] are highly relevant in overlapping terms (e.g. Venezuela, US, ...) with the given description. Obviously [News1] is the exact news event as described in the provided description, but it's challenging for a BM25 retriever to distinguish between them.

Therefore, we incorporate a post-retrieval manual verification. 5 annotators are invited to assess the relevance of retrieved news reports based on the specified event description. Only news meeting at least one of the following criteria is retained: (1) news that describes the same event as the given query, (2) news that involves the causes and consequences of the given query event and (3) news that reflects diverse perspectives on the given query event.

A.2 Reference Annotation Methodology

Key Information Split (KIS) In order to prevent information from becoming overly fragmented after being splitted, thereby overlooking the contextual connections, our prompt explicitly instructs the model to employ specific entity names instead of pronouns. The full request is formulated as follows:

Please split the key information of the given news article into several simple sentences in {Source Language} and use specific entity names instead of pronouns whenever possible.

Request: $\{\text{Given news article }X\}$

| Error Type | Definition | Example (pair of sentences) | Strategy Explanation |
|-----------------------------|-------------------------------------------------------------------------------------------------------------------------------------------------------------------------------------------|--------------------------------------------------------------------------------------------------------------------------------------------------------------------------------------------------------------------------------------------------------------------------------------------------------------------------------------|---------------------------------------------------------------------------------------------------------------------------------------------------------------------------------------------------------------------------------------------------------------------------------------------------|
| Redundancy | Same information or facts repeated in both news reports. | No injuries have been reported in the explosion. No one was hurt when the first bomb exploded remotely near the car. | Remove the same information or facts repeated in both news reports, avoid unnecessary duplication in summary. |
| Omission | Additional information not present in the other. | 1 | Include the additional information that is not present in the other, avoid potentially leading to an incomplete understanding of the event. |
| Conflict | Conflicts arise when there are contradictory or incompatible details. | | |
| - Time pdates | The inconsistencies arising from the evolving updates over time between initial news reports and subsequently developing news. | A: The Rwandan Broadcasting Corporation announced, on Wednesday, the death of 109 people as a result of land-slides and floods in the west of the country. B: The number of people killed in floods and landslides in western Rwanda has increased to 129, according to information provided by the local authorities. | Overwrite the original information with subsequent information and refrain from mentioning the original information, avoid causing confusion with information from different times. |
| - Perspectives | The contradictions among news articles regarding the same detail, arising from diverse standpoints or differing viewpoints. | A: Israeli soldiers carried out an operation this Thursday that ended in the death of three Palestinian terrorists. B: Prime Minister Mohammad Shtayyeh accused the Israeli government of being "responsible for its horrific crimes and continued violations" against the Palestinian people". | Coexist with these viewpoints and present them in an appropriate manner, while main- taining neutrality. (Because the essence of the summarization is to collect, organize and condense information, without delving into judgments of "right or wrong" values in this context) |
| - Cultural Discrepancies | The misunderstandings that may arise from the multilingual nature of news reports or cultural discrepancies, especially concerning the same details when reported in different languages. | A: SOS Humanity', a German relief organization that operates a Mediterranean refugee rescue ship, announced on the 23rd that it has decided to receive about 1.14 billion won in support from the German government. B: The Italian government previously expressed reservations about the fact that the German government gave | Reconcile the conflicts with the expertise of LLMs, presenting them as reasonable statements from the perspectives of all the languages involved. |
| - Inherent Error | The conflicts arising from the inherent errors within a specific news article itself. | 790,000 euros funding to the SOS Humanity organization in Berlin. A: Hurricane Otis made landfall with a strength of 5 on the Richter scale. B: Hurricane Otis was rated category 5 on the hurricane strength scale. | Correct the error with the potentially accurate information deduced from the news or the common sense knowledge already acquired. |
| - ther | The conflict caused by some other unknown possible reasons. | | Unify the conflicts with a general statement, minimizing the possibility of any misunderstanding or contradiction. |

Figure 6: The protocol (English version), we formulated for MCMS task, includes definitions of all potential error types, along with corresponding real-life examples for each type and approximate resolution strategies.

Cross-lingual Prompting (CLP) The prompt is designed as:

Please act as an expert in cross-lingual understanding in $\{Source Language\}$.

Request: $\{Given content X\}$ Let's understand the content in $\{Target Language\}$ sentence-by-sentence.

Protocol-guided Prompting (PGP) The full prompt for [where], [strategies] and summarization process are provided in Table 12.

B Quality Assessment Details

B.1 Variations of Precision, Recall, and F metrics

We have made slight modifications to the traditional precision, recall, and F_1 metrics for evaluating the performance of protocol-guided prompting with GPT-4. Here, we introduce the concept of False Positive Positive (FPP): predictions that do not align with the standard golden set but are still classified as correct answers after manual inspection. The formulas are as follows:

$$\begin{aligned} Precision^* &= \frac{TP + FPP}{TP + FP} \\ Recall^* &= \frac{TP + FPP}{TP + FN} \\ F_1^* &= \frac{2*Precision*Recall}{Precision + Recall} \end{aligned}$$

Notably, the R^{*} value here may exceed 1, as GPT-4 has demonstrated the ability to detect additional redundancies, omissions, and conflicts overlooked by human annotators in practical testing. However, through manual verification, some of these overlooked items are also confirmed as accurate answers, thus contributing to the R^{*} metric numerator during calculation.

B.2 Component-wise Analysis Details

The KIS step is introduced to shorten the cumulative input length of a document set, preventing excessive length. Summarizing each document before generating an overall summary is also a commonly used method for condensing. Thus, we conducted comparative experiments on XQuAD, a

| Language | # Docs | Language | # Docs | Language | # Docs |
|------------|--------|-----------|--------|------------|--------|
| Bulgarian | 230 | Swedish | 195 | Hindi | 50 |
| Italian | 254 | Hungarian | 170 | Dutch | 217 |
| Portuguese | 281 | Russian | 226 | Arabic | 202 |
| Romanian | 224 | Danish | 138 | Macedonian | 157 |
| Turkish | 211 | Ukrainian | 199 | Catalan | 79 |
| Polish | 217 | Korean | 127 | Greek | 109 |
| Finnish | 100 | Spanish | 307 | Czech | 58 |
| German | 230 | French | 281 | Hebrew | 9 |
| Albanian | 104 | English | 312 | Total | 4687 |

Table 7: Languages covered by GLOBESUMM dataset, and the number of documents for each language.

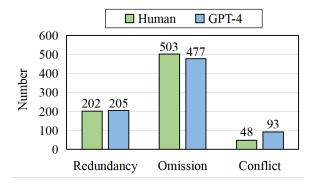


Figure 7: The comparison on the quantities of redundancies, omissions and conflicts identified by human annotators and GPT-4.

multi-lingual and cross-lingual QA dataset, exploring these two methods of compression. Similarly, CLP, aiming to achieve cross-lingual alignment between source and target languages, will be compared with the method of direct translation. The experiment assesses the impact of different processing methods on LLM's comprehension in Question-Answering (QA) by applying them individually to contexts from XQuAD.

C Experimental Details

C.1 Pipeline Overview

The detailed introductions to our pipelines are as follows:

- **Translate-then-Summarize** first translates the documents into target language, then performs summarization on the translated documents.
- **Summarize-then-Translate** first summarizes each document in the source language, then translates the summaries into target language.
- **KIS-then-CLP** (Section 2.3) first utilizes KIS step, then carries out CLP step.
- **Direct Summarization** summarizes documents straightforwardly.
- Protocol-guided Prompting (Section 2.3) sum-

marizes documents under the guidance of our protocol.

C.2 Metrics Formulation

We evaluate the quality of summaries generated by different models and methods using following metrics:

- **ROUGE** (Lin, 2004) measures the overlap cooccurrence of n-grams between the candidate and reference summaries. We reported the F₁ scores for ROUGE.
- **Red** (Chen et al., 2021) is a self-referenced metric for *redundancy* evaluation. The summary itself is engaged as the reference to evaluate the degree of the semantic similarity between each summary sentences. The averaged semantic similarity result is used as the redundancy score. BERTScore (Zhang et al., 2020) is employed for similarity computation, and we use *deberta- xlarge-mnli* (He et al., 2021) as its backbone with its default setting for rescaling:

$$score_{red} = \frac{\sum_{i} \max_{j:i \neq j} \text{Sim}(\mathbf{x}_{j}, \mathbf{x}_{i})}{|\mathbf{X}|},$$

where " $j: i \neq j$ " means we do not consider the similarity between \mathbf{x}_i and itself. We use F_1 in as the final redundancy score. Note that $score_{red} \in [-1, 1]$ and lower is better.

• Normalized Inverse of Coverage (NIC) captures *Omission*, as the inverse of a coverage of key information from reference summary. We employ an NLI model *t5_xxl_true_nli_mixture* (Honovich et al., 2022) to ascertain whether crucial information from the reference is entailed in the candidate summary.

$$coverage = \frac{count(entailed)}{count(sents)}$$

$$NIC = 1 - \frac{coverage}{log(|cand|)} * 10$$

where coverage represents the coverage rate of a candidate summary, count(entailed) means the number of sentences from reference summary entailed in candidate summary, count(sents) means the total number of sentences in reference summary and |cand| means the word-level length of the candidate summary 10 . Note that lower NIC is better.

¹⁰The word-level length is calculated by nltk.

| Calama & Dinalina | GPT- | 3.5-turb | o-16k |
|---------------------------------------------|-------|----------|-------|
| Schema & Pipeline | R-1 | R-2 | R-L |
| Single-turn Summaization (STS) | | | |
| None + Direct | 33.01 | 11.02 | 17.60 |
| KIS-only + Direct | 36.37 | 12.12 | 19.60 |
| KIS-then-CLP + Direct | 41.55 | 13.76 | 21.25 |
| None + Protocol | 35.01 | 12.16 | 19.12 |
| KIS-only + Protocol | 35.52 | 11.85 | 19.00 |
| KIS-then-CLP + Protocol | 41.58 | 14.33 | 21.17 |
| Chronological Recurrent Summarization (CRS) | | | |
| None + Direct | 34.94 | 11.08 | 18.45 |
| KIS-only + Direct | 42.12 | 14.16 | 20.76 |
| KIS-then-CLP + Direct | 46.60 | 15.51 | 21.92 |
| None + Protocol | 37.40 | 12.40 | 19.47 |
| KIS-only + Protocol | 41.58 | 15.30 | 21.46 |
| KIS-then-CLP + Protocol | 47.97 | 16.41 | 22.06 |

Table 8: The full ROUGE results of ablation studies on *KIS-then-CLP* stage.

• Conflict Resolution Effectiveness (CRE) metric evaluates how well a candidate summary addresses conflict. We use GPT-3.5-turbo as a referee to assess the conflict resolution strategies presented in the candidate summary. We employ conflicts identified by GPT-4 as the standard, assessing the effectiveness of the candidate summary's handling of conflicts based on the prompts provided in Table 13 and the result is present in a three-class classification of 1, 0, -1. In order to minimize errors resulting from conflicts update, we do not consider all conflicts identified in the summarization process for evaluation. Instead, we only select conflicts identified in the last 5 rounds of the CRS iteration process. The Con score is calculated as follows:

$$penalty = log(count(0) + e)$$

$$score_{con} = \frac{count(1)}{count(1/-1) + \alpha * penalty}$$

where count(*) represents the counting function, penalty refers to the punitive consequence for neglecting conflict resolution. The coefficient α is set to 0.2 in our work.

C.3 Experimental implementations

Main experiments The results in Table 5 only present the ROUGE-L scores, while the full ROUGE results for the main experiment can be found in Table 11.

Ablation study The results in Table 6 only present the ROUGE-L scores, while the full ROUGE results for the ablation study can be found in Table 8.

LLM's Scale-Effect on PGP As we only investigate the impact on protocol-guided prompting, in order to reduce time and computational cost, we utilize the results of the pre-steps (translate-then-summarize, summarize-then-translate, and KIS-then-CLP) from GPT-3.5-turbo-16k model. The llama2 series models are only employed in the final summarization step. Due to the The llama2 models are running with the default settings in this project¹¹.

The Apathy towards Low-Resource Languages

We employ an NLI model t5_xxl_true_nli_mixture (Honovich et al., 2022) to discern whether the sentences in the generated summary are entailed within the documents in the document set. If a sentence is entailed in a document, we consider it to be concluded from that document. Due to the NLI model's lack of capabilities in handling lengthy texts and multiple languages, we consider the output of the original document after undergoing KIS-then-CLP as the premise. Each sentence from the generated summary is then treated as a hypothesis. The entail score for each language is calculated as follows:

$$score_{lang} = \frac{\sum_{S} \frac{count(entailed)}{count(sents)}}{|S|}$$

$$norm_score_{lang} = \frac{score_{lang}}{\sum\limits_{lang \in langs} score_{lang}}$$

where S represents the set of generated summaries involved with the language, count(entailed) means the number of sentences entailed in the document, count(sents) means the total number of sentences in generated summary. |S| means the number of summaries in S.

D Expenses and Compensation

The overall cost incurred for our reference annotation and experimental section utilizing GPT series models is approximately \$900.

In the manual annotation phase of post-retrieval verification (Section 2.2), annotators will be compensated with \$0.1 for each "yes" or "no" annotation completed. We have invited a total of 5 annotators, and they have collectively annotated 18787 news articles regarding their relevance to the provided event descriptions, resulting in a total

¹¹https://github.com/notrichardren/
1lama-2-70b-hf-inference/blob/main/inference.py

expenditure of \$1878.7. As for the construction of our protocol and the annotation process in Section 3.1, they are all undertaken by us paper authors without extra payment.

| Schema & Pipeline | | Llama-2- | 7b-chat-h | ıf | L | lama-2-1 | 3b-chat-l | hf | L | Llama-2-70b-chat-hf | | | |
|--------------------------------------------------------------------|--------|----------|-----------|--------|--------|----------|-----------|-------|--------|---------------------|-------|-------|--|
| Schema & Elpenne | R-L↑ | Red ↓ | NIC↓ | Con ↑ | R-L↑ | Red ↓ | NIC↓ | Con ↑ | R-L↑ | Red ↓ | NIC↓ | Con ↑ | |
| Chronological Recurrent Summarization (CRS) | | | | | | | | | | | | | |
| Translate-then-Summarize + Direct | 19.18 | 28.82 | 84.66 | 53.01 | 17.71 | 25.66 | 88.51 | 51.21 | 18.15 | 26.26 | 81.94 | 52.47 | |
| Translate-then-Summarize + Protocol | 15.52 | 40.35 | 96.04 | 45.07 | 14.88 | 25.24 | 92.95 | 50.28 | 17.49 | 31.30 | 85.93 | 56.35 | |
| Summarize-then-Translate + Direct | 19.32 | 27.03 | 93.34 | 51.98 | 17.85 | 26.44 | 88.81 | 47.74 | 17.85 | 25.38 | 85.93 | 53.81 | |
| Summarize-then-Translate + Protocol | 16.06 | 37.56 | 94.92 | 50.65 | 14.66 | 27.00 | 93.51 | 51.07 | 17.19 | 35.23 | 86.09 | 58.53 | |
| KIS-then-CLP + Direct | 20.67 | 29.62 | 74.53 | 51.83 | 19.33 | 26.60 | 83.44 | 50.94 | 20.39 | 29.15 | 75.03 | 53.75 | |
| KIS-then-CLP + Protocol | 16.39 | 38.94 | 93.45 | 46.29 | 16.37 | 26.48 | 89.33 | 50.37 | 18.01 | 25.77 | 82.19 | 55.10 | |
| Direct.Avg | 19.72 | 28.49 | 80.84 | 52.27 | 18.30 | 26.23 | 86.92 | 49.96 | 18.80 | 26.93 | 80.97 | 53.34 | |
| Protocol.Avg | 15.99 | 38.95 | 94.80 | 47.34 | 15.30 | 26.24 | 91.93 | 50.57 | 17.56 | 30.77 | 85.33 | 56.66 | |
| $\Delta = \operatorname{Protocol.Avg} - \operatorname{Direct.Avg}$ | - 3.73 | 10.46 | 13.96 | - 4.94 | - 3.00 | 0.01 | 5.01 | 0.61 | - 1.24 | 3.84 | 4.36 | 3.32 | |

Table 9: The evaluation results for Llama2 scale-effect analysis. "Direct" represents direct summarization without a protocol, while "Protocol" signifies the summarization method utilizing the protocol-guided prompting approach.

| Schema & Pipeline | | a-2-7b-cl | nat-hf | Llama | ı-2-13b-c | hat-hf | Llama | Llama-2-70b-chat-hf | | | |
|----------------------------------------------------------------------|--------|-----------|--------|-------|-----------|--------|-------|---------------------|-------|--|--|
| | | R-2 | R-L | R-1 | R-2 | R-L | R-1 | R-2 | R-L | | |
| Chronological Recurrent Summarization (CRS) | | | | | | | | | | | |
| Translate-then-Summarize + Direct | 41.34 | 13.03 | 19.18 | 34.05 | 10.70 | 17.71 | 35.72 | 11.19 | 18.15 | | |
| Translate-then-Summarize + Protocol | 29.73 | 7.13 | 15.52 | 28.65 | 8.41 | 14.88 | 35.42 | 10.44 | 17.49 | | |
| Summarize-then-Translate + Direct | 51.45 | 13.04 | 19.32 | 34.55 | 10.42 | 17.85 | 35.65 | 11.08 | 17.85 | | |
| Summarize-then-Translate + Protocol | 31.09 | 7.74 | 16.06 | 28.18 | 7.68 | 14.66 | 35.07 | 9.59 | 17.19 | | |
| KIS-then-CLP + Direct | 43.56 | 15.19 | 20.67 | 38.31 | 13.39 | 19.33 | 40.45 | 14.39 | 20.39 | | |
| KIS-then-CLP + Protocol | 31.34 | 8.46 | 16.39 | 32.18 | 9.71 | 16.37 | 36.41 | 11.16 | 18.01 | | |
| Direct.Avg | 45.45 | 13.75 | 19.72 | 35.64 | 11.50 | 18.30 | 37.27 | 12.22 | 18.80 | | |
| Protocol.Avg | 34.40 | 9.27 | 16.92 | 31.16 | 9.33 | 16.05 | 36.04 | 10.85 | 17.87 | | |
| $\Delta = \operatorname{Protocol.Avg}$ - $\operatorname{Direct.Avg}$ | -11.05 | -4.48 | -2.80 | -4.48 | -2.18 | -2.25 | -1.23 | -1.37 | -0.93 | | |

Table 10: The ROUGE results for Llama2 scale-effect analysis. "Direct" represents direct summarization without a protocol, while "Protocol" signifies the summarization method utilizing the protocol-guided prompting approach.

| Schema & Pipeline | GPT-3.5-turbo-16k | | | Vicuna-7b-v1.5-16k | | | Chatglm3-6b-32k | | |
|---------------------------------------------|-------------------|-------|-------|--------------------|-------|-------|-----------------|-------|-------|
| | R-1 | R-2 | R-L | R-1 | R-2 | R-L | R-1 | R-2 | R-L |
| Single-turn Summaization (STS) | | | | | | | | | |
| Translate-then-Summarize + Direct | 38.63 | 12.35 | 19.86 | 37.35 | 11.20 | 18.49 | 40.32 | 11.64 | 18.98 |
| Summarize-then-Translate + Direct | 37.94 | 12.36 | 20.07 | 37.72 | 11.25 | 19.08 | 39.90 | 11.94 | 19.45 |
| KIS-then-CLP + Direct | 41.55 | 13.76 | 21.25 | 38.53 | 11.52 | 18.96 | 40.49 | 11.59 | 19.27 |
| Translate-then-Summarize + Protocol | 37.12 | 11.95 | 19.41 | 38.14 | 11.35 | 19.07 | 38.34 | 11.50 | 18.76 |
| Summarize-then-Translate + Protocol | 36.35 | 11.62 | 19.18 | 38.23 | 11.44 | 18.69 | 38.33 | 11.23 | 18.76 |
| KIS-then-CLP + Protocol | 41.58 | 14.33 | 21.17 | 39.57 | 11.59 | 18.82 | 39.50 | 12.04 | 19.29 |
| STS.Avg | 38.86 | 12.73 | 20.16 | 38.26 | 11.39 | 18.85 | 39.48 | 11.66 | 19.09 |
| Chronological Recurrent Summarization (CRS) | | | | | | | | | |
| Translate-then-Summarize + Direct | 41.6 | 13.09 | 20.27 | 42.89 | 13.02 | 20.14 | 44.87 | 13.87 | 20.08 |
| Summarize-then-Translate + Direct | 41.59 | 13.18 | 20.15 | 42.21 | 12.90 | 19.62 | 44.31 | 13.12 | 20.13 |
| KIS-then-CLP + Direct | 46.6 | 15.51 | 21.92 | 44.75 | 13.74 | 20.59 | 45.57 | 13.62 | 20.12 |
| Translate-then-Summarize + Protocol | 42.78 | 14.45 | 21.14 | 44.46 | 13.77 | 20.85 | 43.90 | 13.42 | 20.48 |
| Summarize-then-Translate + Protocol | 42.68 | 14.29 | 21.24 | 43.10 | 13.09 | 20.21 | 42.52 | 12.80 | 19.60 |
| KIS-then-CLP + Protocol | 47.97 | 16.41 | 22.06 | 46.64 | 14.56 | 20.94 | 43.86 | 13.55 | 20.19 |
| CRS.Avg | 43.87 | 14.49 | 21.13 | 44.01 | 13.51 | 20.39 | 44.17 | 13.40 | 20.10 |
| Translate-then-Summarize.Avg | 40.03 | 12.96 | 20.17 | 40.71 | 12.34 | 19.64 | 41.86 | 12.61 | 19.58 |
| Summarize-then-Translate.Avg | 39.64 | 12.86 | 20.16 | 40.32 | 12.17 | 19.40 | 41.27 | 12.27 | 19.49 |
| KIS-then-CLP.Avg | 44.43 | 15.00 | 21.60 | 42.37 | 12.85 | 19.83 | 42.36 | 12.70 | 19.72 |
| STS + Direct.Avg | 39.37 | 12.82 | 20.39 | 37.87 | 11.32 | 18.84 | 40.24 | 11.72 | 19.23 |
| STS + Protocol.Avg | 38.35 | 12.63 | 19.92 | 38.65 | 11.46 | 18.86 | 38.72 | 11.59 | 18.94 |
| CRS + Direct.Avg | 43.26 | 13.93 | 20.78 | 43.28 | 13.22 | 20.12 | 44.92 | 13.54 | 20.11 |
| CRS + Protocol.Avg | 44.48 | 15.05 | 21.48 | 44.73 | 13.81 | 20.67 | 43.43 | 13.26 | 20.09 |

Table 11: The ROUGE F_1 scores for all configurations of schemas and pipelines on different LLMs. "Direct" represents direct summarization without a protocol, while "Protocol" signifies the summarization method utilizing the protocol-guided prompting approach. \uparrow represents that the higher score the better and \downarrow means the opposite.

Prompt for [where] & [strategies]

From news report 1

Request: {Given new1 X_1 }

From news report 2

Request: {Given new2 X_2 }

The above is the key information from two different news reports about the same event. Please clearly indicate if there are any redundancies, omissions and conflicts between each numbered sentence.

Definitions for "Redundancy", "Omission", "Conflict".

- 1. Redundancy: The instances where the same information or facts are repeated in both news reports, creating unnecessary duplication.
- 2. Omission: Omissions occur when one news report provides additional information that is not present in the other, potentially leading to an incomplete understanding of the event.
- 3. Conflict: Conflicts arise when there are contradictory or incompatible details between the two reports, leading to confusion or doubt about the accuracy of the information.

{Response of [where]}

Regarding the conflicts above, kindly specify the respective conflict types and provide specific solution strategies for each conflict.

- If you think the conflict arises from the updates of news events over time, please overwrite the original information with subsequent information.
- If you think the conflict arises from the contradictions of diverse perspectives, please coexist with these viewpoints and present them in an appropriate manner.
- If you think the conflict arises from linguistic misunderstandings or cultural discrepancies, kindly leverage your expertise to reconcile it, presenting them as reasonable statements from the perspectives of the languages involved.
- If you think the conflict is caused by errors in the news report itself, please correct it with accurate information deduced from the news or the common sense knowledge you already acquired.
- If you think the conflict is caused by some other unknown reasons or you can't handle the conflict with your knowledge, please use a general statement to unify them, minimizing the possibility of any misunderstanding or contradiction.

{Response of [strategies]}

Prompt for Summarization process

From news report 1

Request: {Given new1 X_1 }

From news report 2

Request: {Given new $2X_2$ }

The above are the summarized key information from two different news reports about the same event. Please follow the given [Rules] and helpful hints [where] and [strategies] to integrate the two different summaries into a overall fluent concise summary of the event.

[Rules]

- 1. Redundancy: Remove the same information or facts repeated in both news reports, avoid unnecessary duplication in summary.
- 2. Omission: Include the additional information that is not present in the other, avoid potentially leading to an incomplete understanding of the event.
- 3. Conflict: Harmonize contradictory or incompatible details in news reports in a judicious manner, there are several solution strategies for dealing with different kinds of conflicts.
- If you think the conflict arises from the updates of news events over time, please overwrite the original information with subsequent information and refrain from mentioning the original information.
- If you think the conflict arises from the contradictions of diverse perspectives, please coexist with these viewpoints and present them in an appropriate manner.
- If you think the conflict arises from linguistic misunderstandings or cultural discrepancies, kindly leverage your expertise to reconcile it, presenting them as reasonable statements from the perspectives of the languages involved.
- If you think the conflict is caused by errors in the news report itself, please correct it with accurate information deduced from the news or the common sense knowledge you already acquired.
- If you think the conflict is caused by some other unknown reasons or you can't handle the conflict with your knowledge, please use a general statement to unify them, minimizing the possibility of any misunderstanding or contradiction.

[Where]

The hints guide you to identify redundancies, omissions, and conflicts.

Request: {Response of [where]}

[Strategies]

The hints offer proposed solution strategies for each conflict that you have to strictly follow.

Request: {Response of [strategies]}

Table 12: The prompts used in [where], [strategies] and summarization process.

Prompt for Conflict Evaluation

You will be given a summary of multiple news articles and the summary aims to handle the conflicts between news articles.

Your task is to determine whether the summary has effectively addressed the given potential conflicts.

If the summary effectively addresses the conflict, answer with 1.

if the summary does not involve the conflict, answer with 0.

If the summary does not address the conflict, answer with -1.

Conflicts:

{Standard conflicts identified by GPT-4}

Summary:

{Candidate summary}

For each conflict in the given conflicts, please determine whether the given summary resolves the conflict according to the rules mentioned above. Output the result in the format of a Python list, where each element in the list should be only one of the numbers 1, 0, or -1.

Table 13: The prompts used for conflict evaluation.