# A Simple yet Effective Training-free Prompt-free Approach to Chinese Spelling Correction Based on Large Language Models

Houquan Zhou<sup>1</sup>, Zhenghua Li<sup>1⊠</sup>, Bo Zhang<sup>2</sup>, Chen Li<sup>2</sup> Shaopeng Lai<sup>2</sup>, Ji Zhang<sup>2</sup>, Fei Huang<sup>2</sup>, Min Zhang<sup>1</sup>

<sup>1</sup>School of Computer Science and Technology, Soochow University, China hqzhou@stu.suda.edu.cn, {zhli13,minzhang}@suda.edu.cn <sup>2</sup>DAMO Academy, Alibaba Group, China {klayzhang.zb,puji.lc,laishaopeng.lsp,zj122146,f.huang}@alibaba-inc.com

## Abstract

This work proposes a simple training-free prompt-free approach to leverage large language models (LLMs) for the Chinese spelling correction (CSC) task, which is totally different from all previous CSC approaches. The key idea is to use an LLM as a pure language model in a conventional manner. The LLM goes through the input sentence from the beginning, and at each inference step, produces a distribution over its vocabulary for deciding the next token, given a partial sentence. To ensure that the output sentence remains faithful to the input sentence, we design a minimal distortion model that utilizes pronunciation or shape similarities between the original and replaced characters. Furthermore, we propose two useful reward strategies to address practical challenges specific to the CSC task. Experiments on five public datasets demonstrate that our approach significantly improves LLM performance, enabling them to compete with state-of-the-art domain-general CSC models.

# 1 Introduction

Given a Chinese character, there may exist many others with the same or similar pronunciations, or with similar shapes. This similarity can lead to incorrect character selection when using certain keyboard input methods. It is worth noting that nowadays most Chinese users rely on Pinyinbased input methods. Besides, optical character recognition (OCR) and automatic speech recognition (ASR) systems may also introduce errors during image/speech-to-text conversion. Such incorrect characters in texts degrade communication efficiency, and sometimes even lead to misunderstanding.

As illustrated in Figure 1, the task of Chinese spelling correction (CSC) aims to correct each incorrect character in a sentence (Yu and Li, 2014),

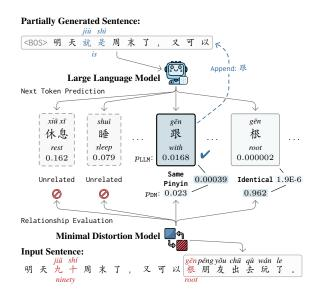


Figure 1: An illustration of our approach. The correct sentence should be "明天就是周末了,又可以跟朋友出去玩了。" (*Tomorrow is the weekend, allowing for going out to play with friends again.*).

and has attracted a lot of attention in recent years (Bao et al., 2020; Xu et al., 2021; Li et al., 2022; Wu et al., 2023; Dong et al., 2024).

Recently, witnessing the success of large language models (LLMs), researchers try to leverage LLMs for the CSC task. These approaches fall into two categories: *prompt-based* and *supervised fine-tuning* (SFT). However, their performance lags behind non-LLM approaches by large margin.

The prompt-based approach relies on carefully designed prompts, using instructions with no example (zero-shot) or a few examples (few-shot), and requires a capable LLM (typically ChatGPT) to perform CSC (Li et al., 2023a; Dong et al., 2024). However, spelling errors can sometimes make it very difficult for the LLM to correctly understand the original meaning of the sentence. As a result, the LLM either ignores errors or replace an erroneous character to another erroneous one. Moreover, extra strategies are required to help ChatGPT

 $<sup>\</sup>bowtie$  Zhenghua Li is the corresponding author.

ensure that the length of the output sentence is consistent with the input sentence.

The SFT approach also uses prompts but, in contrast to the prompt-based approach, it continues tuning the parameters of an LLM using CSC training data (Li et al., 2023a). However, we argue that the SFT approach has two weaknesses. First, the fine-tuned LLM is limited to the CSC task. Second, the fine-tuning procedure requires significant computational resources, even when only a small fraction of parameters are trained.

This work proposes a simple training-free prompt-free framework to leverage LLMs for the CSC task, consisting of two components: an LLM and a distortion model, as shown in Figure 1. The key idea is using the LLM as a pure language model in a conventional manner. The LLM goes through the input sentence from the beginning, and at each inference step, produces a distribution over its vocabulary for deciding the next token, given a partial sentence. The distortion model ensures that the resulting sentence is faithful to the input sentence, i.e., remaining the same meaning, by capturing pronunciation or shape similarity between the original and replaced characters.

Our contributions are summarized as follows:

• We for the first time propose a simple yet effective training-free prompt-free framework to leverage LLMs for the CSC task, which is totally different from all previous approaches.

• Tokens in the output vocabulary of LLMs vary in length, i.e., a token may consist of one or multiple characters. To accommodate this, we propose a length reward, which is very useful and can work well with beam search decoding.

• LLM tends to prefer high-frequency tokens, leading to the over-correction issue. We propose a faithfulness reward, which further encourages the model to be faithful successfully.

• Experiments on five public datasets demonstrate that our approach significantly improves the performance of LLMs in the CSC task and exhibits remarkable domain generalization capabilities.

Our code is available at https://github.com /Jacob-Zhou/simple-csc.

# 2 Our Approach

Given an input sentence  $x = x_1, x_2, \dots, x_n$ , where  $x_i$  denotes a character, a CSC model outputs a sentence of the same length, denoted as  $y = y_1, y_2, \dots, y_n$ . The key to the CSC task is

Туре	Exa	mple	Proportion
Identical	机	(jī)	0.962
Same Pinyin	基	( <i>jī</i> )	0.023
Similar Pinyin	セ	( <u>q</u> ī)	0.008
Similar Shape	仉	(zhǎng)	0.004
Unrelated	能	(néng)	0.003

Table 1: Examples of the different distortion types of the corrected token " $\pi$ " (*jī*). The distribution of the types is calculated from the development set.

how to model the score of the input and output sentence pair, i.e., score(x, y).

Under a perspective of probabilistic modeling, p(x, y) can be decomposed into two parts:

$$p(\boldsymbol{x}, \boldsymbol{y}) = p(\boldsymbol{x} \mid \boldsymbol{y}) p(\boldsymbol{y})$$
  
=  $p_{\text{DM}}(\boldsymbol{x} \mid \boldsymbol{y}) p_{\text{LLM}}(\boldsymbol{y})$  (1)

The first part corresponds to a distortion model, which captures the relationships between x and y. In other words, it interprets how spelling errors transform y to x. Another important function of the distortion model is to make sure that y represents the same "meaning" as x, i.e., faithfulness.

The second part corresponds to a large language model, which makes sure that y is fluent and correct from the language use perspective.

Please note that our use of LLMs is **prompt-free**. We <u>do not provide CSC-related instructions and</u> <u>examples as the prompt</u>. More importantly, we <u>do</u> <u>not give the input sentence to LLMs</u>. We use LLMs as pure traditional language models for evaluating next-token probabilities.

## 2.1 A Minimal Distortion Model

Our distortion model adopts character-level factorization:

$$\log p_{\text{DM}}(\boldsymbol{x} \mid \boldsymbol{y}) = \sum_{i} \log p_{\text{DM}}(x_i \mid y_i) \qquad (2)$$

To further simplify the model, we **do not** compute distortion probabilities for specific character pairs, i.e.,  $(c_1, c_2)$ . Instead, we first classify  $(c_1, c_2)$  into one of five distortion types, denoted as type $(c_1, c_2)$ . Then we use the probability of the type as the distortion probability of the character pair:

$$p_{\text{DM}}(c_1 \mid c_2) = p(\text{type}(c_1, c_2))$$
 (3)

Table 1 illustrates the distortion types. The proportions are obtained from small subsets of popular CSC training data, described later in §3.1, and used directly as distortion probabilities. Please note that we claim our approach as **training-free**, since <u>the LLMs are used in an off-</u> <u>the-shelf manner</u> and <u>the distortion model only re-</u> <u>lies on several frequency values</u>, which can be easily counted from a small dataset.

Given  $(c_1, c_2)$ , we implement a simple rulebased tool to decide the distortion type. Among the five types, "Similar Pinyin" and "Similar Shape" are more complex to handle. More details are given in Appendix B.

## 2.2 Next-token Probabilities from LLM

Typically, the output vocabulary of an LLM contains both single- and multi-character tokens. In other words, given a sentence  $y = y_1...y_n$ , there exists many ways to segment it into a sequence of tokens. We use  $t = t_1...t_m$  to denote a specific token-level segmentation of y, i.e., a path for the LLM to generate the character sequence, where  $t_j = c_1 ... c_k$  and  $k \ge 1$ . Then, the log probability of y can be decomposed as:

$$\log p_{\text{LLM}}(\boldsymbol{y}) = \sum_{j} \log p_{\text{LLM}}(t_j \mid \boldsymbol{t}_{< j}) \qquad (4)$$

After combining the distortion model, the probability of a partial output sentence is:

$$\log p(\boldsymbol{x}, \boldsymbol{t}_{\leq j}) = \log p(\boldsymbol{x}, \boldsymbol{t}_{< j}) + \log p_{\text{LLM}}(t_j \mid \boldsymbol{t}_{< j}) + \sum_{r=1}^k \log p_{\text{DM}}(c_r \mid x_{l+r})$$
(5)

where  $k = len(t_j)$  and  $l = len(t_{< j})$  are the lengths (i.e., character number) of  $t_j$  and  $t_{< j}$ , respectively.

#### 2.3 Beam Search Decoding

During inference, the basic operation at step j is to select a token  $t_j$  and append it to the current partial sequence  $t_{<j}$ . We follow the standard practice, and adopt beam search decoding, that only retains the top-K candidates at each decoding step for computational efficiency.

In particular, one technical detail is closely related with our length reward strategy and thus worthy of further discussion. As discussed above, most LLMs generate sentences at token-level and one token may contain either a single character or multiple characters. This implies that the beam search procedure is aligned according to token numbers rather than character positions. In other words, at any given inference step, candidates in the beam

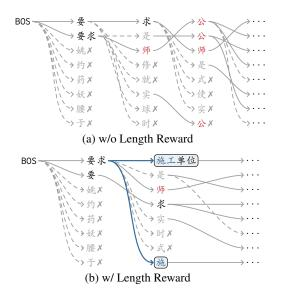


Figure 2: A real example of the decoding process for the input sentence "要求师公单位对…" (*Requesting the master unit to*…). Here, "施工" (*shīgōng, construction*) is misspelled as "师公" (*shīgōng*). Without the length reward, the correct character "施" is fail to be select into the beam.

may varies greatly in the number of characters generated so far. For instance, one candidate contains 5 characters, whereas another candidate contains 8.

## 2.4 Length Reward

Our preliminary experiments show that the vanilla approach, as described in Equation 5, produces unsatisfactory results. Detailed analysis shows that the paths explored in the beam search space are dominated by single-character tokens, as shown in Figure 2a. As we all know, multi-character tokens are created by merging characters that frequently occur together, capturing the most common patterns in the language. LLMs are trained for and, in turn, very good at generating multi-character tokens. Therefore, it is counter-intuitive to deprive such capability from LLMs.

To handle the issue, we design a simple length reward so that the model favors and keeps multichar tokens during beam search:

$$score(\boldsymbol{x}, \boldsymbol{t}_{\leq j}) = score(\boldsymbol{x}, \boldsymbol{t}_{< j}) + \log p_{LLM}(t_j \mid \boldsymbol{t}_{< j}) + \sum_{r=1}^k \log p_{DM}(c_r \mid x_{l+r}) + \alpha \times (\operatorname{len}(t_i) - 1)$$

$$(6)$$

where  $\alpha$  is a hyperparameter for balancing the weight of the length reward, considering that



Figure 3: A real example of the probabilities for the next token, given the partial sequence "小明想去" from the sentence "小明想去宿州" (*Xiaoming wants to go to Suzhou, Anhui*).

the other two components use log probabilities, whereas the length reward uses numbers directly. Please note that we use  $score(\cdot)$  instead of  $p(\cdot)$ , since the values are no longer probabilities.

As shown in Figure 2b, thanks to the length reward, the correct token "施工单位" (*construction unit*) is now ranked within the top-K candidates.

#### 2.5 Faithfulness Reward

Under our prompt-free use, the LLM component is unaware of the input sentence, and only focuses on the fluency and correctness of the output sentence from the language use perspective.

We observe that our approach, even with the length reward, tends to over-correct the input sentence, i.e., changing its original meaning. Figure 3 gives an example. Given the partial output sentence, i.e., "小明想去" (*Xiaoming wants to go to*), the LLM component gives a probability of 0.0039 to "苏州" (*sūzhōu*), which is a very famous city in Jiangsu Province. In contrast, it gives a much lower probability of  $3 \times 10^{-6}$  to the original input token, i.e., "宿州" (*sùzhōu*), which is a less famous city in Anhui Province. The distortion model fails to remedy such great gap. As the result, our approach adopts the "correction". However, under such circumstances, it is better to reserve the original tokens.

To mitigate this issue, we introduce a faithfulness reward:

$$score(\boldsymbol{x}, \boldsymbol{t}_{\leq j}) = score(\boldsymbol{x}, \boldsymbol{t}_{< j}) + \log p_{\text{LLM}}(t_j \mid \boldsymbol{t}_{< j}) + (1 + H_{\text{LLM}(\cdot)}) \times \begin{pmatrix} \sum_{r=1}^k \log p_{\text{DM}}(c_r \mid x_{l+r}) \\ + \\ \alpha \times (\text{len}(t_i) - 1) \end{pmatrix}$$
(7)

where  $H_{\text{LLM}(\cdot)}$  denote the entropy of next-token

probabilities.<sup>1</sup> If the entropy is high, meaning that the LLM is uncertain about the next token, the distortion model, along with the length reward, will play a more important role in deciding the next token. From Table 1, we can see that the "Identical" type has a much higher probability than others. That is, the distortion model always favors the original input tokens.

### **3** Experimental Setup

#### 3.1 Datasets.

**Pseudo development set** Since there is no publicly available, manually labeled, domain-general development set for CSC, we have chosen to split a small portion of the existing synthetic training data for hyperparameter tuning, naming it **Pseudo-Dev**. Specifically, we use 1,000 sentences each from the synthetic training data of Hu et al. (2024) and Wang et al. (2018) as our development set.

**Real-world test sets** We perform experiments across five distinct CSC datasets: **Sighans** (Wu et al., 2013; Yu et al., 2014; Tseng et al., 2015), **CSCD-NS** (Hu et al., 2024), **MCSCSet** (Jiang et al., 2022), **ECSpell** (Lv et al., 2023), and **Lemon** (Wu et al., 2023), covering a broad spectrum of domains and genres. The details and statistics of these datasets can be found in Appendix C.1. For Sighans, we utilize the revised versions released by Yang et al. (2023b), which have been manually verified and corrected for errors of the original datasets, and name them as **rSighans** for clarity.

Selected datasets for analyses Given the absence of a domain-general development set for CSC and the potential limitations of the **Pseudo-Dev** set in representing real-world data, we conduct in-depth analyses on three distinct datasets to cover a broad spectrum of language use. These include errors made by Chinese learners (**rSighan** 15), colloquial and diverse text from novels (**Lemon** Nov), and formal and standard text from official documents (**ECSpell** Odw).

#### **3.2** Evaluation Metrics.

We follow the convention to use the **sentence-level** correction  $F_1$  (S-F) score as the main evaluation metric. Besides, we also report **character-level** 

<sup>&</sup>lt;sup>1</sup>Since LLMs have different output vocabularies  $\mathcal{V}$ , we divide the entropy by  $\log |\mathcal{V}|$ , which can be understood as the maximum entropy, and the value will fall into [0, 1].

Swatam	l	rSigha	ns	C	SCD-I	NS	Μ	CSCS	let	F	CSpe	11	l	Lemor	ı
System	S-F	C-F	FPR <sup>↓</sup>	S-F <sup>↑</sup>	C-F <sup>↑</sup>	FPR <sup>↓</sup>	S-F <sup>↑</sup>	C-F <sup>↑</sup>	FPR↓	S-F <sup>↑</sup>	C-F <sup>↑</sup>	FPR <sup>↓</sup>	S-F <sup>↑</sup>	$C-F^{\uparrow}$	$FPR^{\natural}$
Domain-Speci	fic SO	TAs (Tr	ained o	on in-a	lomair	ı gold-	stande	ard da	ta of e	ach da	itaset)				
ReaLiSe <sup>†</sup>	69.3	80.7	10.1	41.4	44.2	27.6	17.8	27.6	12.0	34.9	45.4	13.7	28.2	31.6	19.1
Hu et al. (2024)	) –	-	-	74.4	76.6	-	-	-	-	-	-	-	-	-	-
Jiang et al. (202	22) –	-	-	-	-	-	80.9	-	-	-	-	-	-	-	-
Liu et al. (2024	) –	-	-	-	_	-	-	_	-	85.7	_	5.4	-	-	-
Domain-Gener	al SOTA	As (Tra	ined or	n abou	t 34M	synthe	etic CS	SC dat	a)						
Finetuned BEF	RT 47.5	57.5	16.9	52.0	53.9	25.7	35.3	48.5	7.5	57.1	64.9	6.4	48.0	49.3	13.1
Softmasked BE	RT <b>47.7</b>	57.4	15.1	51.0	53.4	28.5	35.3	48.5	8.1	57.6	66.2	7.6	47.2	48.8	13.1
ReLM	47.3	56.9	9.6	49.5	51.6	29.3	37.8	50.2	6.8	59.3	68.4	8.6	50.2	51.3	11.8
LLMs (without 0	CSC-sp	ecific tr	aining	)											
ZS	P 19.0	18.4	49.1	22.6	14.5	35.3	13.6	8.0	77.5	34.5	22.3	30.3	17.5	9.8	40.9
Baichuan2 FS	P 31.8		21.4	35.7	32.7	10.5	42.6	47.1	4.4	56.8	53.1	5.8	35.1	25.2	9.5
(1987) OL	IR <b>59.1</b>	70.9	10.4	63.2	66.2	16.5	66.0	76.9	1.7	84.5	89.8	4.9	53.2	56.2	9.1
ZS Owen1 F	SP 29.0	31.4	41.1	34.3		24.5	40.2	45.4	3.8	50.9	49.0	14.4	31.8	26.8	16.1
Qwen1.5 FS (14B)	SP 34.3	37.9	26.2	42.9	38.7	10.4	40.5	44.3	3.1	59.0	58.2	5.9	37.2	30.2	9.9
OL	IR <b>54.</b> 4	68.0	17.2	52.6		25.8		72.6	3.1	81.6	88.2	6.5	46.3	50.8	14.1
ZS InternLM2			57.3	34.9		40.6	19.0	12.5			37.5	31.6	32.8	26.5	27.8
(20B)	P 35.2	38.8	31.7	39.4	35.1	22.4	33.6	32.6	20.4	54.3	49.8	15.7	35.9	28.9	17.3
01	IR <b>57.1</b>	70.0	12.6	60.7	64.1	19.7	63.2	72.9	2.6	82.4	88.8	5.1	49.8	53.7	10.7

Table 2: Main Results. †: We reran the released code of ReaLiSe (Xu et al., 2021), along with their released models, to obtain the results. ReaLiSe, was trained on the in-domain, gold-standard data of the Sighans dataset and represents a SOTA model for it. The numbers in *gray* represent the out-of-domain results for ReaLiSe. Detailed results of each sub-domain are provided in Appendix E.1.

correction  $F_1$  (C-F) and sentence-level false positive rate (FPR) to provide a more complete view of the model performance. Details of the evaluation metrics can be found in Appendix D.

### 3.3 Baselines

We compare our approach against prompt-based method under two settings: zero-shot prompting (**ZSP**) and few-shot prompting (**FSP**). For few-shot settings, we select 10 examples from the **Pseudo-Dev**. The details of the prompts can be found in Appendix C.2, and the example selection strategy is described in Appendix C.3. During inference, we adopt the greedy decoding strategy?

To provide a more comprehensive comparison, we also present results from state-of-the-art domain-general CSC models trained on 34 million pairs of synthetic CSC data for reference. These models include **Finetuned BERT** (Devlin et al., 2019), **Softmasked BERT** (Zhang et al., 2020), and **ReLM** (Liu et al., 2024).<sup>3</sup>

Additionally, for datasets that have in-domain

manually annotated data, we report results from models specifically trained on it, serving as another reference point.

### 3.4 Selection of LLMs

We conduct experiments on three open-source LLMs: Baichuan2 (Yang et al., 2023a), Qwen1.5 (Bai et al., 2023), and InternLM2 (Cai et al., 2024). For the main results, we select models with parameter sizes ranging from 10B to 20B to ensure that the LLMs have sufficient zero-shot and few-shot capabilities for meaningful comparisons. Additionally, we report the ZSP and FSP results of the widely recognized best-performing LLM family, GPT, including GPT-3.5 and GPT-4.

To simplify the analysis, we select the Baichuan2 7B as a representative model to investigate the impact of components in our approach.

#### 3.5 Hyperparameters of Our Approach

We use the "Base" version of each LLM family. The distortion probabilities of distortion model were derived from the statistics of the Pseudo-Dev dataset. We tuned  $\alpha$  on Baichuan2 7B using the Pseudo-Dev dataset. Eventually,  $\alpha$  was set to 2.5 for all experiments. During inference, we adopt beam search with a beam size of 8.

<sup>&</sup>lt;sup>2</sup>We observe that the improvement of beam search is marginal and sometimes even detrimental.

<sup>&</sup>lt;sup>3</sup>The results of these models were obtained by running the released code along with the corresponding checkpoints provided at https://github.com/gingasan/lemon.git.

System		S-F <sup>↑</sup>	S-P <sup>↑</sup>	S-R <sup>↑</sup>	C-F	C-P <sup>↑</sup>	C-R	<b>FPR</b> <sup>L</sup>
rSighan J	15							
ReLM		55.5	61.1	50.8	61.0	78.5	49.9	9.5
	ZSP	42.0	41.7	42.3	47.8	42.5	54.6	25.8
GPT3.5	FSP				48.4			
GPT4	ŹŚP				49.9			
GF14	FSP	48.7	44.2	54.4	52.9	44.0	66.3	38.8
BC2 13B		59.6	66.5	54.0	67.3	78.3	59.0	8.3
Q1.514B	OUR	57.6	62.5	53.4	66.0	74.1	59.4	10.2
IL2 20B		60.5	67.2	55.0	67.8	7 <b>8.</b> 7	59.6	8.3
Lemon N	ov (1	000)						
ReLM		36.4	46.7	29.8	36.0	49.2	28.3	14.3
	ZSP	19.1	20.8	17.7	19.8	17.9	22.3	29.2
GPT3.5	FSP	25.5	31.4	21.4	24.9	27.2	23.0	19.6
	ŻŚP	30.6	$\bar{28.4}$	33.1	33.4	$\bar{26.9}$	44.1	33.5
GPT4	FSP	42.7			43.1			
BC2 13B		45.3	53.7	39.1	49.1	57.0	43.2	13.1
Q1.514B			41.7	35.3	43.7	44.5	43.0	21.8
IL2 20B		42.8	49.9	37.5	46.4	52.8	41.4	15.3
ECSpell	Odw							
ReLM		66.5	67.5	65.6	73.0	86.4	63.1	7.1
	ZSP	58.2	62.5	54.5	61.0	62.7	59.3	4.6
GPT3.5	FSP	59.3	64.1	55.2	60.7	62.4	59.0	2.4
	ŻŚP	73.1	73.0	73.3	77.3	75.5	79.2	5.0
GPT4	FSP	73.2	73.5	72.9	78.5	78.3	78.7	5.0
BC2 13B	$\square$	92.0	94.4	89.7	93.8	95.6	92.1	0.4
Q1.514B	OUR	87.4	88.6	86.3	91.6	91.8	91.3	2.9
IL2 20B		91.1	92.9	89.3	93.8	95.9	91.8	0.4

Table 3: The comparison to GPT family on the rSighan 15, Lemon Nov, and ECSpell Odw datasets. The version of GPT3.5 is 'gpt-3.5-turbo-0125', GPT4 is 'gpt-4-0613'. BC2 is short for Baichuan2, Q1.5 for Owen1.5, and IL2 for InternLM2.

# 4 Main Results

We present the main results in Table 2 and the comparison to the GPT family in Table 3. Conducting a comprehensive evaluation of the GPT family is expensive, so we limit the comparison to a small-scale study, focusing on the three datasets mentioned in Section 3.1.<sup>4</sup> Moreover, several qualitative examples are provided in Appendix E.2 to illustrate the performance of our approach.

After applying our approach, all three LLM families outperforms their prompt-based counterparts on all five datasets by a large margin.

Compared to the recent state-of-the-art domaingeneral CSC models, which are trained on 34M synthetic CSC data, our approach also achieves competitive or even superior performance on most datasets, especially on the MCSCSet and ECSpell

Syst	om		ghan							
Syst	em	S-F <sup>↑</sup>	C-F <sup>↑</sup>	<b>FPR</b> <sup> </sup>	S-F <sup>↑</sup>	C-F <sup>↑</sup>	FPR	S-F <sup>↑</sup>	C-F <sup>↑</sup>	FPR↓
BC2	7B	59.8	68.2	8.0	43.2	47.7	13.6	89.7	93.0	1.3
BUZ	13B	59.6	67.3	8.3	43.5	47.9	13.0	92.0	93.8	0.4
	0.5B	56.3	63.5	10.0	33.2	40.2	22.2	84.7	89.9	3.8
	1.8B	58.3	65.3	10.3	35.6	42.3	19.9	90.3	92.8	1.7
Q1.5	4B	58.4	66.8	10.0	35.9	42.3	21.1	88.4	91.1	3.4
Q1.5	<u>7</u> B	59.4	67.0	8.5	39.0	44.7	19.0	87.1	91.4	3.4
	14B	57.6	66.0	10.2	36.4	42.6	21.2	87.4	91.6	2.9
	32B	57.2	65.8	10.0	36.6	42.2	19.4	88.2	91.9	2.9
	1.8B	55.3	64.0	12.2	33.2	40.1	22.6	88.3	91.0	2.1
IL2	7B	58.1	65.5	10.2	38.8	44.2	18.0	89.3	92.0	2.1
	20B	60.5	67.8	8.3	40.5	45.3	15.1	91.1	93.8	0.4

Table 4: Ablation results of model size.

datasets. The results indicate that our approach has a better generalization across different domains and genres than the current domain-general SOTAs. However, our approach still largely lags behind the domain-specific SOTAs trained on the goldstandard labeled data of each dataset.

Compared to the GPT family, our approach consistently outperforms GPT3.5 on all three datasets, and achieves better performance than GPT4 in most cases. However, our approach may exhibit a lower C-R compared to GPT4, indicating that we might miss some errors that GPT4 can correct.

## **5** Discussion

### 5.1 Impact of the Size of the LLM

First, we investigate the impact of the LLM size on the performance of our approach.

As shown in Table 4, in general, larger LLMs tend to perform better than smaller ones within the same model family. However, the Qwen1.5 model family is an exception: the performance improvement becomes marginal when the model size exceeds 1.8B parameters and even decreases when the model size reaches 7B.

When comparing the performance of models of the same size across different model families, we find that the Baichuan2 family generally outperforms the other two model families.

### 5.2 Effectiveness of the Distortion Model

To investigate the effectiveness of the minimal distortion model, we first remove the distortion model  $p_{\text{DM}}(\boldsymbol{x} \mid \boldsymbol{y})$  from the decoding process. Alternatively, we adopt a constrained text generation (CTG) approach to correct the input sentence. For each step, we limit the vocabulary to tokens that are related to the corresponding characters in the

<sup>&</sup>lt;sup>4</sup>The original Lemon-Nov dataset includes 6,000 sentences, which is excessively large for our scope. Therefore, we selected the first 1,000 sentences for this comparison.

System	S-F <sup>↑</sup>	S-P <sup>↑</sup>	S-R <sup>↑</sup>	C-F <sup>↑</sup>	C-P <sup>↑</sup>	C-R <sup>↑</sup>	<b>FPR</b> <sup> </sup>
rSighan	15						
CTG	6.7	5.3	9.1	7.7	4.2	47.7	90.0
OUR	59.8	66.0	54.7	68.2	77.8	60.6	
- DT	-7.7	-12.6	$-\bar{3.9}$	-7.1	-15.7	-0.3	+9.4
- DT <sup>†</sup>	-12.3	-18.2	-7.5	-9.8	-20.5	-1.2	+11.1
Lemon	Nov						
CTG	0.7	0.5	1.1	1.4	0.7	22.5	96.2
OUR	43.2	52.2	36.9	47.7	55.5	41.9	13.6
- DT	-12.3	$-\bar{2}\bar{0}.\bar{5}$	-6.8	-10.0	$-\bar{2}\bar{0}.\bar{8}$	-0.7	+13.9
- DT <sup>†</sup>	-11.7	-20.5	-5.5	-9.7	-21.8	-1.6	+14.7
ECSpel	<b>O</b> dw						
CTG	29.3	24.5	36.3	21.4	12.4	79.5	52.9
OUR	89.7	91.6	87.8	93.0	95.3	90.8	
- DT	-4.0	-4.6	-3.4	-3.9	-5.8	-2.2	0.0
– DT <sup>†</sup>	-16.3	-16.9	-15.7	-12.7	-14.5	-10.9	+2.5

Table 5: Ablation results of distortion model on Baichuan2 7B. "CTG" means constrained text generation. "-DT" represents that we do not distinguish Same Pinyin, Similar Pinyin, and Similar Shape, and treat them as Related distortion. "-DT<sup>†</sup>" represents using the confusion set from Wang et al. (2018) to identify the Related distortion.

input sentence,<sup>5</sup> and let the model select the most likely token from the constrained vocabulary. The results are shown in the "CTG" column in Table 5. We can see that the CTG performs poorly on all datasets. This is because a Chinese character may have many similar characters. Without the distortion model, the model is prone to replacing the original character with a higher-frequency similar character, leading to a large number of errors.

Next, we investigate the impact of the distortion type by treating three types of related but not identical distortions as a single distortion type. As shown in the "-DT" column in Table 5, the performance drops significantly but not as severely as when removing the distortion model. This performance drop is mainly due to a decrease in precision.

We also examine the effectiveness of our rulebased tool for identifying related distortions. We replace our rule-based tool with the confusion set from Wang et al. (2018) to identify the related distortion. The results in the "-  $DT^{\dagger}$ " column in Table 5 show that the confusion set from Wang et al. (2018) is less effective than our rule-based tool, leading to more severe performance degradation.

#### 5.3 Impact of Two Rewards

In this work, we propose two rewards to optimize the decoding process: the length reward and the

System	S-F <sup>↑</sup>	S-P <sup>↑</sup>	S-R <sup>↑</sup>	C-F <sup>↑</sup>	C-P <sup>↑</sup>	C-R <sup>↑</sup>	<b>FPR</b> <sup>L</sup>
rSighan .	15						
Vanilla	18.0	15.9	20.6	20.7	14.3	37.6	52.9
w/LR	+39.4	+43.4	+35.0	+43.7	+53.3	+23.9	-38.4
w/ FR	+3.8	+6.2	+0.8	+5.4	+8.3	-6.6	-19.3
w/Both	+41.9	+50.1	+34.1	+47.4	+63.5	+23.0	-44.8
Lemon N	lov						
Vanilla	19.4	18.0	20.9	23.6	17.1	38.3	38.5
w/LR	+17.1	+19.5	+14.6	+19.0	+21.9	+8.6	-13.7
w/ FR	+9.0	+13.5	+4.7	+8.5	+13.5	-4.5	-18.8
w/Both	+23.9	+34.2	+16.0	+24.1	+38.4	+3.6	-25.0
ECSpell	Odw						
Vanilla	65.3	65.3	65.3	70.4	65.4	76.2	10.1
w/LR	+25.4	+26.9	+24.0	+22.5	+28.5	+15.6	-9.7
w/ FR	+4.7	+11.2	-0.8	+7.5	+19.7	-4.5	-6.7
w/Both	+24.4	+26.4	+22.5	+22.6	+29.9	+14.6	-8.8

Table 6: Ablation results of Baichuan2 7B. "LR" and "FR" represent "length reward" and "faithfulness reward" respectively. "Both" means using both length reward and faithfulness reward.

faithfulness reward. The ablation study results of the two rewards are shown in Table 6.

The results show that the length reward significantly improves performance on all three datasets. This improvement can be attributed to increases in both precision and recall, indicating that the length reward is crucial to our approach. The faithfulness reward mainly contributes to improving precision, and it may slightly reduce recall. Overall, the faithfulness reward balances the trade-off between precision and recall, leading to a higher  $F_1$  score.

The combination of the two rewards can achieve better performance than using them separately, especially when datasets contain less formal text, more colloquial expressions, and more diverse named entities.

# 5.4 Does Our Approach Work Well on Simpler LMs?

Though our primary focus is on the performance of our approach on LLMs, the language model term of Equation 1 can be substituted with simpler models, such as n-gram models, masked language models, or small-scale causal language models. In this subsection, we investigate the performance of our approach using these simpler language models.

The LMs we investigate include: *n*-gram LM: KLM,<sup>6</sup> a 5-gram language model trained on the Chinese Gigaword corpus; Masked LM: BERT,<sup>7</sup> a bidirectional language model pre-trained using the

 $<sup>^5 \</sup>rm Classified as Identical, Same Pinyin, Similar Pinyin, or Similar Shape.$ 

<sup>&</sup>lt;sup>6</sup>shibing624/chinese-kenlm-klm
<sup>7</sup>bert-base-chinese

System							ECS		
System	S-F <sup>↑</sup>	C-F <sup>↑</sup>	<b>FPR</b> <sup>I</sup>	S-F <sup>↑</sup>	C-F <sup>↑</sup>	<b>FPR</b> <sup>I</sup>	S-F <sup>↑</sup>	C-F	FPR↓
BC2 13B	59.6	67.3	8.3	43.5	47.9	13.0	92.0 9	93.8	0.4
Q1.5 14B	57.6	66.0	10.2	36.4	42.6	21.2	87.4 9	91.6	2.9
IL2 20B	60.5	67.8	8.3	40.5	45.3	15.1	91.1 9	93.8	0.4
KLM	29.3	38.9	33.8	5.8	9.4	65.8	58.3 (	55.3	23.5
BERT 110M	31.3	34.0	0.2	13.3	12.5	0.6	59.1 (	53.6	0.0
GPT2 102M	55.0	64.7	8.1	26.1	30.8	28.4	78.6 8	85.0	5.4

Table 7: Results of applying our approach to simpler LMs.

mask filling task and next sentence prediction task; **Small causal LM**: GPT2<sup>8</sup>, a small-scale causal language model (about 102M parameters) trained on the CLUECorpusSmall (about 5B characters).

The results are shown in Table 7. From these results, we can see that our approach also works with simpler LMs. In the ECSpell-Odw dataset, our approach enables simpler language models (LMs) to achieve sentence- and character-level correction F1 scores higher than 50% and 60%, respectively. However, the performance of our approach on simpler LMs still lags significantly behind that of the large language models (LLMs), highlighting the importance of the scale of pre-training data and model size.

# 5.5 How to Introduce New Knowledge into Our Approach?

The LLM part of our approach offers a straightforward way to incorporate new knowledge without the need for further training, by adding some text that describes the new knowledge as an input prefix.

Given the new knowledge k, Equation 1 can be adjusted from p(x, y) to p(x, y | k). We then have:

$$p(\boldsymbol{x}, \boldsymbol{y} \mid \boldsymbol{k}) = p(\boldsymbol{x} \mid \boldsymbol{y}, \boldsymbol{k}) p(\boldsymbol{y} \mid \boldsymbol{k})$$
  

$$\approx p_{\text{DM}}(\boldsymbol{x} \mid \boldsymbol{y}) p_{\text{LLM}}(\boldsymbol{y} \mid \boldsymbol{k}), \qquad (8)$$

where, by assuming x and k are conditionally independent given y, we approximate p(x | y, k) as  $p_{\text{DM}}(x | y)$ . The second term,  $p_{\text{LLM}}(y | k)$ , can be calculated by the LLM using the input prefix k.

To illustrate this point, we conducted a simple experiment introducing domain and text format information as new knowledge into our approach. We chose the **MCSCSet** for this experiment, as the sentences in it share a common characteristic: they are *questions from patients*. We can introduce this

System		S-F <sup>↑</sup>	C-F <sup>↑</sup>	<b>FPR</b> <sup>↓</sup>
Finetuned BFRT	ORI	35.3	48.5	7.5
FINELUNED DERI	w/ $m{k}$	+0.7	+1.7	+0.1
Softmasked BFRT	ORI	35.3	48.5	8.1
SOT LINASKEU DERT	w/ $m{k}$	+1.2	+2.1	-0.5
ReLM	ORI	37.8	50.2	6.8
Relm	w/ $m{k}$	+0.9	+1.9	-0.2
Baichuan2 13B	OUR	66.0	76.9	1.7
Dalchualiz ISD	w/ $m{k}$	+5.1	+5.4	-0.2
0wop1 5 1/P	OUR	61.1	72.6	3.1
Qwen1.5 14B	w/ $m{k}$	+9.1	+8.8	-1.0
InternLM2 20B	OUR	63.2	72.9	2.6
InternLMZ Z0B	w/ $m{k}$	+4.8	+5.4	-0.0

Table 8: The results of introducing new knowledge by adding a prefix k to the input on the MCSCSet. "ORI" denotes the original input without any prefix.

knowledge into the LLM by adding a simple input prefix k ="患者提问:"("A patient asks:").

The results in Table 8 demonstrate that introducing new knowledge into the LLM by merely modifying the input prefix can significantly improve the model's performance on the CSC task.

We provide a real case from the MCSCSet to explain why this method works.

Consider the sentence "未挨前兆" (wèi āi qián zhào, "without being near any prior warnings"), which should be corrected to "胃癌前兆" (wèi ái qián zhào, "early symptoms of stomach cancer") in the medical domain. This sentence contains only four characters, insufficient to provide enough context for accurate correction, even for humans.

CSC models fail to correct this sentence or suggest incorrect corrections, such as "未提前兆" (wèi tí qián zhào, "did not provide prior warnings") or "未按前兆" (wèi àn qián zhào, "not according to the prior warnings"). However, if we add the prefix "患者提问:" ("A patient asks:"), which provides the knowledge that the sentence is a patient's question about a medical condition, the model can correctly predict "胃癌前兆".

In addition to this simple experiment, we also provide an experiment in Appendix F.6 to show that we can use the context as new knowledge to improve the performance of the CSC model in realworld applications.

#### 5.6 More Discussions

Due to space constraints, some interesting discussions have been moved to the Appendix. These include: a discussion on how the pre-training data of the LLM affects the performance (F.1); a compar-

<sup>&</sup>lt;sup>8</sup>uer/gpt2-chinese-cluecorpussmall

ison between our approach and the SFT approach (F.2); an analysis of the influence of beam size on the performance (F.3); an exploration of whether the imperfect estimation of the distortion model impacts the performance (F.4); and a brief runtime analysis (F.5).

## 6 Related Works

## 6.1 Chinese Spelling Check

Previous research on the CSC task can be divided into three eras, accompanied with paradigm shift.

The Early Unsupervised Era Early CSC approaches mainly utilized unsupervised pipeline systems (Yeh et al., 2013; Yu et al., 2014; Yu and Li, 2014; Huang et al., 2014; Xie et al., 2015). These systems typicaly act in three main steps: error detection, candidate correction generation from a confusion set, and candidate ranking using a statistical n-gram language model.

The Supervised Learning Era By 2018, the advent of techniques for automatically generating pseudo-labeled data had begun to address the challenge of data scarcity in CSC (Wang et al., 2018), marking a shift in the paradigm of CSC research towards a supervised learning era dominated by deep neural networks. This era saw researchers exploring various avenues to enhance CSC performance. Some focused on finding better model architectures (Zhang et al., 2020; Zhu et al., 2022), while others delved into more effective training strategies (Liu et al., 2022; Wu et al., 2023; Liu et al., 2024). Additionally, there was an effort to enrich models with information beyond text, such as phonetic or visual features (Cheng et al., 2020; Xu et al., 2021; Li et al., 2022; Liang et al., 2023).

Similar to our work, Wu et al. (2023) also decomposed  $p(\boldsymbol{x} \mid \boldsymbol{y})$  into two parts to improve CSC performance. However, they achieved this by adding an *auxiliary training loss*. Our work stands out by using an off-the-shelf LLM as the backbone and a minimal distortion model to achieve good CSC performance without any additional training.

**The Era of LLMs** Our work represents an initial foray into what can be considered the third era of CSC research: the era of LLMs. This phase explores the potential of LLMs in addressing the CSC task. As discussed in the introduction, related studies in this era fall into two main categories: *prompt-based* and *supervised fine-tuning*. Li et al.

(2023a) were the first to investigate the promptbased approach under various settings. Building on this work, Dong et al. (2024) proposed enriching prompts with additional information, such as pronunciation and character glyphs. Compared to the prompt-based approach, the SFT-based approach has been shown to be more effective (Li et al., 2023a). However, the performance of SFTbased LLMs still falls significantly behind pre-LLM methods. Li et al. (2024) argue that this underperformance is due to the mixed characterword tokenization used by LLMs for Chinese text. To address this issue, they suggest replacing mixed tokenization with character-level tokenization before training LLMs on the CSC dataset.

In contrast to these methods, our approach requires neither prompts nor additional training.

#### 6.2 Decoding Methods of LLMs

Intervening in the decoding process is a common approach to improve LLMs' task-specific performance. There are two popular approaches in this category: *Contrastive decoding* and *Constrained decoding*. Contrastive decoding (Li et al., 2023b) refines the output probabilities by comparing the output probabilities of expert and amateur models (O'Brien and Lewis, 2023; Shi et al., 2023). Constrained decoding, on the other hand, uses constraints to guide the decoding process, making the output more aligned with the task-specific requirements (Wang et al., 2023; Geng et al., 2023).

Our work is closely related to the constrained decoding approaches, where a distortion model is used to influence the LLM decoding process.

### 7 Conclusion

In this work, we propose a simple, training-free, and prompt-free approach to leverage LLMs for the CSC task. Two components, a large language model and a minimal distortion model, co-operate to correct spelling errors. We alleviate the local optima problem and over-correction issue, with two simple strategies, length reward and faithfulness reward, respectively. Our comprehensive experiments have shown that our approach significantly improves LLM performance. Through our approach, LLMs demonstrate remarkable domain generalization capabilities, surpassing SOTA domain-general CSC models, that are trained on extensive synthetic CSC data, on most datasets.

# Limitations

**Feasibility** The scope of this study is limited to the task of Chinese spelling correction, which is a subset of text error correction. Most of our design choices are tailored to the characteristics of Chinese and the specific requirements of the CSC task.

However, our approach has the potential to be directly applied to some other languages. For example, in Japanese and Korean, we can also categorize errors into phonetic similarities, such as ( $\checkmark$ , *ya*)-( $\checkmark$ , *na*) in Japanese or ( $\stackrel{\frown}{\Rightarrow}$ , *hu*)-( $\stackrel{\blacksquare}{+}$ , *bu*) in Korean, and shape similarities, like ( $\neg$ , *yu*)-( $\neg$ , *e*) in Japanese. For languages using a phonetic writing system, like English, minor adjustments such as adding INSERT, DELETE, and REORDER operations will be sufficient to make it work.

Comparatively, handling complex text errors that involve grammar, semantics, or pragmatics, are more challenging. To tackle these errors, one could design an appropriate distortion model, though it might necessitate the adoption of more intricate rules or the implementation of a model based on neural networks. In our future work, we aim to explore ways that would allow our approach to handle these complex errors.

**Computational Cost** Our approach requires the use of LLMs, which introduces additional computational costs. However, many existing techniques, such as quantization (Frantar et al., 2022; Lin et al., 2024), pruning (Ma et al., 2023; Zhu et al., 2024), distillation (Hsieh et al., 2023), and more efficient framework implementations (Dao, 2023; Yang et al., 2024), can be directly applied to our method to reduce these costs.

# Acknowledgements

First and foremost, we would like to express our deepest gratitude to all anonymous reviewers for their invaluable time and constructive comments on our paper. We would also like to thank Chen Gong, Tong Zhu, Shilin Zhou, and Yu Zhang for their help in polishing our paper.

This work was supported by National Natural Science Foundation of China (Grant No. 62176173 and 62261160648), Alibaba Group through Alibaba Innovative Research Program, and a Project Funded by the Priority Academic Program Development (PAPD) of Jiangsu Higher Education Institutions.

## References

- Jinze Bai, Shuai Bai, Yunfei Chu, Zeyu Cui, Kai Dang, Xiaodong Deng, Yang Fan, Wenbin Ge, Yu Han, Fei Huang, Binyuan Hui, Luo Ji, Mei Li, Junyang Lin, Runji Lin, Dayiheng Liu, Gao Liu, Chengqiang Lu, Keming Lu, Jianxin Ma, Rui Men, Xingzhang Ren, Xuancheng Ren, Chuanqi Tan, Sinan Tan, Jianhong Tu, Peng Wang, Shijie Wang, Wei Wang, Shengguang Wu, Benfeng Xu, Jin Xu, An Yang, Hao Yang, Jian Yang, Shusheng Yang, Yang Yao, Bowen Yu, Hongyi Yuan, Zheng Yuan, Jianwei Zhang, Xingxuan Zhang, Yichang Zhang, Zhenru Zhang, Chang Zhou, Jingren Zhou, Xiaohuan Zhou, and Tianhang Zhu. 2023. Qwen technical report. ArXiv preprint, abs/2309.16609.
- Zuyi Bao, Chen Li, and Rui Wang. 2020. Chunk-based Chinese spelling check with global optimization. In *Proceedings of EMNLP*, pages 2031–2040, Online.
- Hui Bu, Jiayu Du, Xingyu Na, Bengu Wu, and Hao Zheng. 2017. AISHELL-1: an open-source mandarin speech corpus and a speech recognition baseline. In 20th Conference of the Oriental Chapter of the International Coordinating Committee on Speech Databases and Speech I/O Systems and Assessment, O-COCOSDA 2017, Seoul, South Korea, November 1-3, 2017, pages 1–5.
- Zheng Cai, Maosong Cao, Haojiong Chen, Kai Chen, Keyu Chen, Xin Chen, Xun Chen, Zehui Chen, Zhi Chen, Pei Chu, Xiaoyi Dong, Haodong Duan, Qi Fan, Zhaoye Fei, Yang Gao, Jiaye Ge, Chenya Gu, Yuzhe Gu, Tao Gui, Aijia Guo, Qipeng Guo, Conghui He, Yingfan Hu, Ting Huang, Tao Jiang, Penglong Jiao, Zhenjiang Jin, Zhikai Lei, Jiaxing Li, Jingwen Li, Linyang Li, Shuaibin Li, Wei Li, Yining Li, Hongwei Liu, Jiangning Liu, Jiawei Hong, Kaiwen Liu, Kuikun Liu, Xiaoran Liu, Chengqi Lv, Haijun Lv, Kai Lv, Li Ma, Runyuan Ma, Zerun Ma, Wenchang Ning, Linke Ouyang, Jiantao Qiu, Yuan Qu, Fukai Shang, Yunfan Shao, Demin Song, Zifan Song, Zhihao Sui, Peng Sun, Yu Sun, Huanze Tang, Bin Wang, Guoteng Wang, Jiaqi Wang, Jiayu Wang, Rui Wang, Yudong Wang, Ziyi Wang, Xingjian Wei, Qizhen Weng, Fan Wu, Yingtong Xiong, Chao Xu, Ruiliang Xu, Hang Yan, Yirong Yan, Xiaogui Yang, Haochen Ye, Huaiyuan Ying, Jia Yu, Jing Yu, Yuhang Zang, Chuyu Zhang, Li Zhang, Pan Zhang, Peng Zhang, Ruijie Zhang, Shuo Zhang, Songyang Zhang, Wenjian Zhang, Wenwei Zhang, Xingcheng Zhang, Xinyue Zhang, Hui Zhao, Qian Zhao, Xiaomeng Zhao, Fengzhe Zhou, Zaida Zhou, Jingming Zhuo, Yicheng Zou, Xipeng Qiu, Yu Qiao, and Dahua Lin. 2024. Internlm2 technical report. ArXiv preprint, abs/2403.17297.

Xingyi Cheng, Weidi Xu, Kunlong Chen, Shaohua Jiang, Feng Wang, Taifeng Wang, Wei Chu, and Yuan Qi. 2020. SpellGCN: Incorporating phonological and visual similarities into language models for Chinese spelling check. In *Proceedings of ACL*, pages 871–881, Online.

- Tri Dao. 2023. Flashattention-2: Faster attention with better parallelism and work partitioning. *ArXiv* preprint, abs/2307.08691.
- Jacob Devlin, Ming-Wei Chang, Kenton Lee, and Kristina Toutanova. 2019. BERT: Pre-training of deep bidirectional transformers for language understanding. In *Proceedings of NAACL-HLT*, pages 4171–4186, Minneapolis, Minnesota.
- Ming Dong, Yujing Chen, Miao Zhang, Hao Sun, and Tingting He. 2024. Rich semantic knowledge enhanced large language models for few-shot Chinese spell checking. *ArXiv preprint*, abs/2403.08492.
- Elias Frantar, Saleh Ashkboos, Torsten Hoefler, and Dan Alistarh. 2022. GPTQ: accurate post-training quantization for generative pre-trained transformers. *ArXiv preprint*, abs/2210.17323.
- Saibo Geng, Martin Josifoski, Maxime Peyrard, and Robert West. 2023. Grammar-constrained decoding for structured NLP tasks without finetuning. In *Proceedings of EMNLP*, pages 10932–10952, Singapore.
- Cheng-Yu Hsieh, Chun-Liang Li, Chih-kuan Yeh, Hootan Nakhost, Yasuhisa Fujii, Alex Ratner, Ranjay Krishna, Chen-Yu Lee, and Tomas Pfister. 2023. Distilling step-by-step! outperforming larger language models with less training data and smaller model sizes. In *Findings of ACL*, pages 8003–8017, Toronto, Canada.
- Yong Hu, Fandong Meng, and Jie Zhou. 2024. CSCD-NS: a Chinese spelling check dataset for native speakers. In *Proceedings of ACL*, pages 146–159, Bangkok, Thailand.
- Qiang Huang, Peijie Huang, Xinrui Zhang, Weijian Xie, Kaiduo Hong, Bingzhou Chen, and Lei Huang. 2014. Chinese spelling check system based on tri-gram model. In *Proceedings of CIPS-SIGHAN*, pages 173– 178, Wuhan, China.
- Wangjie Jiang, Zhihao Ye, Zijing Ou, Ruihui Zhao, Jianguang Zheng, Yi Liu, Bang Liu, Siheng Li, Yujiu Yang, and Yefeng Zheng. 2022. Mcscset: A specialist-annotated dataset for medical-domain Chinese spelling correction. In *Proceedings of CIKM*, pages 4084–4088.
- Yichong Leng, Xu Tan, Wenjie Liu, Kaitao Song, Rui Wang, Xiang-Yang Li, Tao Qin, Edward Lin, and Tie-Yan Liu. 2023. Softcorrect: Error correction with soft detection for automatic speech recognition. In Thirty-Seventh AAAI Conference on Artificial Intelligence, AAAI 2023, Thirty-Fifth Conference on Innovative Applications of Artificial Intelligence, IAAI 2023, Thirteenth Symposium on Educational Advances in Artificial Intelligence, EAAI 2023, Washington, DC, USA, February 7-14, 2023, pages 13034–13042.
- Yichong Leng, Xu Tan, Rui Wang, Linchen Zhu, Jin Xu, Wenjie Liu, Linquan Liu, Xiang-Yang Li, Tao Qin, Edward Lin, and Tie-Yan Liu. 2021b. FastCorrect 2: Fast error correction on multiple candidates for

automatic speech recognition. In *Proceedings of EMNLP*, pages 4328–4337, Punta Cana, Dominican Republic.

- Yichong Leng, Xu Tan, Linchen Zhu, Jin Xu, Renqian Luo, Linquan Liu, Tao Qin, Xiangyang Li, Edward Lin, and Tie-Yan Liu. 2021a. Fastcorrect: Fast error correction with edit alignment for automatic speech recognition. In *Advances in NeurIPS*, pages 21708– 21719.
- Jiahao Li, Quan Wang, Zhendong Mao, Junbo Guo, Yanyan Yang, and Yongdong Zhang. 2022. Improving Chinese spelling check by character pronunciation prediction: The effects of adaptivity and granularity. In *Proceedings of EMNLP*, pages 4275–4286, Abu Dhabi, United Arab Emirates.
- Kunting Li, Yong Hu, Liang He, Fandong Meng, and Jie Zhou. 2024. C-LLM: learn to check chinese spelling errors character by character. *ArXiv preprint*, abs/2406.16536.
- Xiang Lisa Li, Ari Holtzman, Daniel Fried, Percy Liang, Jason Eisner, Tatsunori Hashimoto, Luke Zettlemoyer, and Mike Lewis. 2023b. Contrastive decoding: Open-ended text generation as optimization. In *Proceedings of ACL*, pages 12286–12312, Toronto, Canada.
- Yinghui Li, Haojing Huang, Shirong Ma, Yong Jiang, Yangning Li, Feng Zhou, Hai-Tao Zheng, and Qingyu Zhou. 2023a. On the (in)effectiveness of large language models for Chinese text correction. *ArXiv preprint*, abs/2307.09007.
- Zihong Liang, Xiaojun Quan, and Qifan Wang. 2023. Disentangled phonetic representation for Chinese spelling correction. In *Proceedings of ACL*, pages 13509–13521, Toronto, Canada.
- Ji Lin, Jiaming Tang, Haotian Tang, Shang Yang, Wei-Ming Chen, Wei-Chen Wang, Guangxuan Xiao, Xingyu Dang, Chuang Gan, and Song Han. 2024. AWQ: activation-aware weight quantization for ondevice LLM compression and acceleration. In *Proceedings of MLSys*.
- Linfeng Liu, Hongqiu Wu, and Hai Zhao. 2024. Chinese spelling correction as rephrasing language model. In *Proceedings of the AAAI*, pages 18662– 18670.
- Shulin Liu, Shengkang Song, Tianchi Yue, Tao Yang, Huihui Cai, TingHao Yu, and Shengli Sun. 2022. CRASpell: A contextual typo robust approach to improve Chinese spelling correction. In *Findings of* ACL, pages 3008–3018, Dublin, Ireland.
- Qi Lv, Ziqiang Cao, Lei Geng, Chunhui Ai, Xu Yan, and Guohong Fu. 2023. General and domain-adaptive Chinese spelling check with error-consistent pretraining. *TALLIP*, 22(5).

- Xinyin Ma, Gongfan Fang, and Xinchao Wang. 2023. Llm-pruner: On the structural pruning of large language models. In *Advances in NeurIPS*, volume 36, pages 21702–21720.
- Sean O'Brien and Mike Lewis. 2023. Contrastive decoding improves reasoning in large language models. *ArXiv preprint*, abs/2309.09117.
- Weijia Shi, Xiaochuang Han, Mike Lewis, Yulia Tsvetkov, Luke Zettlemoyer, and Scott Wen-tau Yih. 2023. Trusting your evidence: Hallucinate less with context-aware decoding. *ArXiv preprint*, abs/2305.14739.
- Yuen-Hsien Tseng, Lung-Hao Lee, Li-Ping Chang, and Hsin-Hsi Chen. 2015. Introduction to SIGHAN 2015 bake-off for Chinese spelling check. In *Proceedings* of SIGHAN, pages 32–37, Beijing, China.
- Bailin Wang, Zi Wang, Xuezhi Wang, Yuan Cao, Rif A. Saurous, and Yoon Kim. 2023. Grammar prompting for domain-specific language generation with large language models. *ArXiv preprint*, abs/2305.19234.
- Dingmin Wang, Yan Song, Jing Li, Jialong Han, and Haisong Zhang. 2018. A hybrid approach to automatic corpus generation for Chinese spelling check. In *Proceedings of EMNLP*, pages 2517–2527, Brussels, Belgium.
- Hongqiu Wu, Shaohua Zhang, Yuchen Zhang, and Hai Zhao. 2023. Rethinking masked language modeling for Chinese spelling correction. In *Proceedings of* ACL, pages 10743–10756, Toronto, Canada.
- Shih-Hung Wu, Chao-Lin Liu, and Lung-Hao Lee. 2013. Chinese spelling check evaluation at SIGHAN bakeoff 2013. In *Proceedings of SIGHAN*, pages 35–42, Nagoya, Japan.
- Weijian Xie, Peijie Huang, Xinrui Zhang, Kaiduo Hong, Qiang Huang, Bingzhou Chen, and Lei Huang. 2015. Chinese spelling check system based on n-gram model. In *Proceedings of SIGHAN*, pages 128–136, Beijing, China.
- Heng-Da Xu, Zhongli Li, Qingyu Zhou, Chao Li, Zizhen Wang, Yunbo Cao, Heyan Huang, and Xian-Ling Mao. 2021. Read, listen, and see: Leveraging multimodal information helps Chinese spell checking. In *Proceedings of ACL-IJCNLP*, pages 716–728, Online.
- Aiyuan Yang, Bin Xiao, Bingning Wang, Borong Zhang, Ce Bian, Chao Yin, Chenxu Lv, Da Pan, Dian Wang, Dong Yan, Fan Yang, Fei Deng, Feng Wang, Feng Liu, Guangwei Ai, Guosheng Dong, Haizhou Zhao, Hang Xu, Haoze Sun, Hongda Zhang, Hui Liu, Jiaming Ji, Jian Xie, Juntao Dai, Kun Fang, Lei Su, Liang Song, Lifeng Liu, Liyun Ru, Luyao Ma, Mang Wang, Mickel Liu, MingAn Lin, Nuolan Nie, Peidong Guo, Ruiyang Sun, Tao Zhang, Tianpeng Li, Tianyu Li, Wei Cheng, Weipeng Chen, Xiangrong Zeng, Xiaochuan Wang, Xiaoxi Chen, Xin Men, Xin Yu, Xuehai Pan, Yanjun Shen, Yiding Wang,

Yiyu Li, Youxin Jiang, Yuchen Gao, Yupeng Zhang, Zenan Zhou, and Zhiying Wu. 2023a. Baichuan 2: Open large-scale language models. *ArXiv preprint*, abs/2309.10305.

- Liner Yang, Xin Liu, Tianxin Liao, Zhenghao Liu, Mengyan Wang, Xuezhi Fang, and Erhong Yang. 2023b. Is Chinese spelling check ready? understanding the correction behavior in real-world scenarios. *AI Open*, 4:183–192.
- Songlin Yang, Bailin Wang, Yu Zhang, Yikang Shen, and Yoon Kim. 2024. Parallelizing linear transformers with the delta rule over sequence length. *ArXiv preprint*, abs/2406.06484.
- Jui-Feng Yeh, Sheng-Feng Li, Mei-Rong Wu, Wen-Yi Chen, and Mao-Chuan Su. 2013. Chinese word spelling correction based on n-gram ranked inverted index list. In *Proceedings of SIGHAN*, pages 43–48, Nagoya, Japan.
- Junjie Yu and Zhenghua Li. 2014. Chinese spelling error detection and correction based on language model, pronunciation, and shape. In *Proceedings of CIPS-SIGHAN*, pages 220–223, Wuhan, China.
- Liang-Chih Yu, Lung-Hao Lee, Yuen-Hsien Tseng, and Hsin-Hsi Chen. 2014. Overview of SIGHAN 2014 bake-off for Chinese spelling check. In *Proceedings* of CIPS-SIGHAN, pages 126–132, Wuhan, China.
- Shaohua Zhang, Haoran Huang, Jicong Liu, and Hang Li. 2020. Spelling error correction with soft-masked BERT. In *Proceedings of ACL*, pages 882–890, Online.
- Chenxi Zhu, Ziqiang Ying, Boyu Zhang, and Feng Mao. 2022. MDCSpell: A multi-task detector-corrector framework for Chinese spelling correction. In *Findings of ACL*, pages 1244–1253, Dublin, Ireland.
- Tong Zhu, Xiaoye Qu, Daize Dong, Jiacheng Ruan, Jingqi Tong, Conghui He, and Yu Cheng. 2024. Llama-moe: Building mixture-of-experts from llama with continual pre-training. *ArXiv preprint*, abs/2406.16554.

## A Special Acknowledgements

We would like to extend our special thanks to all anonymous reviewers for their valuable comments and suggestions.

**Reviewer** gUCq highlighted unclear descriptions and missing experiments, such as the comparison with simpler LMs, in our initial version of the paper. The revisions made in response to these suggestions have significantly improved the quality of our work.

**Reviewer** *B44m* provided strong positive feedback on our work while also identifying missing details in the experimental setup, the absence of results on few-shot settings with GPT-4, and other aspects. Addressing these points made our paper more comprehensive and rigorous.

**Reviewer** *cWnK* raised concerns about the flexibility of introducing new knowledge. This insightful comment motivated us to further explore the topic and provide a simple solution in §5.5.

**Reviewer** *cnvj*, *wY4T*, and *QXDJ* gave our work high evaluations and provided numerous constructive comments and suggestions. Their recognition encourages us to continue refining our paper.

# **B** Implement of Distortion Model

### **B.1** Standard of Transformation Types

**Identical Transformations** An identical distortion occurs when the input character is the same as the correct character.

**Same Pinyin** Characters that share the same pronunciation, disregarding tone, undergo a "Same Pinyin" distortion. Due to the existence of heteronyms in Chinese, such as " $\pi$ "", which can be pronounced in multiple ways including "*hé*", "*hè*", "*huô*", "*huô*", and "*hú*", we classify two characters as undergoing a same pinyin distortion if they share at least one pronunciation. The pypinyin<sup>9</sup> library is utilized to determine character pronunciations, with the ktghz2013 and large\_pinyin from pypinyin-dict<sup>10</sup> providing a more accurate pronunciation for these determinations.

**Similar Pinyin** We categorize distortions as "Similar Pinyin" when two characters have pronunciation that is recognized as similar by predefined rules, which are based on Yang et al. (2023b). For instance, ' $q\vec{i}$ ' and " $j\vec{i}$ ' are considered similar

		(	Cor	rect	ed -	→ Iı	npu	t		
j	$\rightarrow$		q	x	Z.	$\times$	$\times$	$\times$	$\times$	$\times$
q	$\rightarrow$	j		x	$\times$	С	$\times$	$\times$	$\times$	$\times$
х	$\rightarrow$	j	q		$\times$	$\times$	S	$\times$	$\times$	$\times$
z	$\rightarrow$	j	$\times$	$\times$		С	S	zh	$\times$	$\times$
С	$\rightarrow$	$\times$	q	$\times$	Z.		S	$\times$	ch	$\times$
S	$\rightarrow$	$\times$	$\times$	$\times$	Z	С		$\times$	$\times$	sh
zh	$\rightarrow$	$\times$	$\times$	$\times$	Z	$\times$	$\times$		ch	sh
ch	$\rightarrow$	$\times$	$\times$	$\times$	$\times$	С	$\times$	zh		sh
sh	$\rightarrow$	$\times$	$\times$	$\times$	$\times$	$\times$	S	zh	ch	
r	$\rightarrow$		l	$\times$	$\times$	$\times$	$\times$	$\times$	$\times$	
l	$\rightarrow$	r		п	d	t	$\times$	$\times$	$\times$	
п	$\rightarrow$	$\times$	l		d	t	$\times$	$\times$	$\times$	
d	$\rightarrow$	$\times$	l	п		t	b	$\times$	$\times$	
t	$\rightarrow$	$\times$	l	п	d		$\times$	р	$\times$	
b	$\rightarrow$	$\times$	$\times$	$\times$	d	$\times$		р	т	
р	$\rightarrow$	$\times$	$\times$	$\times$	$\times$	t	b		$\times$	
т	$\rightarrow$	$\times$	$\times$	$\times$	$\times$	$\times$	b	р		
g	$\rightarrow$		k	h	$\times$					
k	$\rightarrow$	g		h	$\times$					
h	$\rightarrow$	g	k		f					
f	$\rightarrow$	$\times$	$\times$	h						

Table 9: Consonants with similar pronunciation.

due to the common mispronunciation of the consonant "q" as "j". A list of consonants and vowels considered similar can be found in Tables 9 and 10, respectively.

Similar Shape The similarity in the shape of characters is evaluated by combining their fourcorner code with their radical and component information. For example, the characters "机" and "仇" have the four-corner codes "47910" and "27210", respectively. Given that the last digit primarily serves to distinguish characters with identical preceding digits and that "机" and "饥" share two of these digits, their four-corner code similarity is calculated as  $2 \times \frac{1}{4} = 0.5$ . Considering their radical and component ("木, 几" for "机" and "人, 几" for "仇"), which share the component "几" but differ in radicals, their similarity is  $1 \times \frac{1}{2} = 0.5$ . Thus, the overall similarity is averaged to 0.5. With a similarity threshold set at 0.45, these characters are considered to undergo a similar shape distortion. Furthermore, character pairs where one is a radical or component of the other, such as "机" and "几", are also classified under similar shape distortions.

All non-Chinese characters are only allowed to be transformed into themselves.

<sup>&</sup>lt;sup>9</sup>https://github.com/mozillazg/python-pinyin

<sup>&</sup>lt;sup>10</sup>https://github.com/mozillazg/pypinyin-dict

		Co	rrecte	$ed \rightarrow$	Input		
an	$\rightarrow$		ang	uan	uang	ian	$\times$
ang	$\rightarrow$	an		uan	uang	$\times$	iang
uan	$\rightarrow$	an	ang		uang	ian	$\times$
uang	$\rightarrow$	an	ang	uan		$\times$	iang
ian	$\rightarrow$	an	$\times$	uan	$\times$		iang
iang	$\rightarrow$	$\times$	ang	$\times$	uang	ian	
en	$\rightarrow$		eng	un	$\times$		
eng	$\rightarrow$	en		$\times$	$\times$		
un	$\rightarrow$	en	$\times$		ong		
ong	$\rightarrow$	$\times$	$\times$	un			
in	$\rightarrow$		ing				
ing	$\rightarrow$	in					
0	$\rightarrow$		ио				
ио	$\rightarrow$	0					
ü	$\rightarrow$		и				
и	$\rightarrow$	ü					

Table 10: Vowels with similar pronunciation.

## **B.2** Type Priority

In scenarios where a character can be classified under multiple distortion types, for example, "枕" ( $j\bar{i}$ ) and "玑" ( $j\bar{i}$ ), which can be classified as both having the same pinyin and a similar shape, we prioritize the distortion type according to the following order: 1) Identical; 2) Same Pinyin; 3) Similar Pinyin; 4) Similar Shape; 5) Unrelated.

# **B.3** Using an Inverted Index for Efficient Distortion Model Calculation

During each decoding step, the distortion model calculates the probability of transforming the input sequence  $x_{a:b}$  into a candidate token  $t_i$ :

$$g(x, t_i) = \sum_{r=1}^{k} \log p_{\text{DM}}(c_r \mid x_{l+r}), \qquad (9)$$

where the function  $g(x, t_i)$  must be computed for each candidate token  $t_i$  in the vocabulary  $\mathcal{V}$ , resulting in a huge computational cost.

To address this challenge, we propose the use of an inverted index to reduce the calculation process, by only considering relevant tokens, and ignoring irrelevant tokens. For a token, we can preconstruct indexed entries to represent it, such as <0, ji, SamePinyin>, <1, kou, SimilarPinyin>, and <0, 仇, SimilarShape> for "杭樹" (jī gòu). Upon receiving an input sequence, the index enables rapid retrieval of relevant tokens, thereby limiting probability calculations exclusively to these tokens. As the subset of relevant tokens is substantially smaller than the complete token set, employing an inverted index considerably reduces the computational burden.

#### **B.4 Small Tricks for Distortion Model**

We adopt three small tricks to enhance our distortion model. First, for character pairs commonly misused in everyday writing, such as "约", "地", and "得", we categorize these as "Identical" distortions, allowing the model to correct these errors with lower difficulty.

Second, we found that, although the previously described rules adequately cover most similar relationships between characters, a few exceptions, approximately 0.01% of total character pairs, still persist. To identify these outliers, we leveraged tools from previous studies (Wu et al., 2023; Hu et al., 2024) by incorporating their structure confusion sets and spelling similarity matrices. We classify character pairs found within the structure confusion set or those with a spelling similarity matrix distance of less than 1 as "Other Similar" distortions.

Finally, we have chosen not to entirely exclude unrelated distortions. Instead, we allow each token to possess up to one unrelated character distortion, to which we assign a very low probability  $(\log p_{\text{DM}} = -15).$ 

Employing these tricks has led to marginal yet consistent improvements in our approach's performance.

# **C** Details of Experiments

## C.1 Details of Real-world Test Sets

This section details the test sets used in our study, providing insights into their composition and relevance to real-world Chinese text.

• Sighan series: This series of datasets is one of the most widely used benchmark datasets for Chinese spelling correction (Wu et al., 2013; Yu et al., 2014; Tseng et al., 2015). However, it faces criticism for two main reasons: firstly, it consists of essays written by Chinese learners, which may not accurately represent typical Chinese texts. Secondly, its limited diversity could hinder the evaluation of models' generalization capabilities. Despite these concerns, we include it in our evaluation to allow for comparison with prior studies. However, we utilize the revised version by Yang et al.

Datasets		rS	Sighan	S	CSCD	MCSC	]	ECSpel	1
Subsets	J	713	Y14	Y15	Test	Test	Law	Med	Odw
#Sentence	1,	,000	1,062	1,100	5,000	19,650	500	500	500
<b>Erroneous Sentence Ratio</b>	9′	7.70	56.69	56.18	46.06	50.00	51.00	45.20	52.40
Average Length	74	4.33	50.01	30.64	57.63	10.91	29.74	49.60	40.51
<b>Average Error/Sentence</b>		1.48	0.88	0.78	0.51	0.93	0.78	0.71	0.81
<b>Distortion Type Proportion (%</b>	)								
Identical	9	8.01	98.25	97.45	99.12	91.47	97.38	98.56	98.01
Same Pinyin		1.62	1.30	1.83	0.74	6.60	1.82	1.15	1.55
Similar Pinyin	(	0.28	0.40	0.66	0.13	1.05	0.51	0.19	0.28
Similar Shape	(	0.05	0.01	0.03	0.00	0.39	0.25	0.08	0.13
Unrelated		0.04	0.04	0.02	0.00	0.45	0.04	0.01	0.02
<b>Recall Upper Bound</b>	9′	7.24	97.18	98.71	99.70	90.82	97.65	98.67	98.47
Datasets				Lem	ion			Pseudo	o-Dev
Subsets	Car	Cot	En	c Ga	m Med	New	Nov		
#Sentence	3,410	1,020	6 3,43	34 40	0 2,090	) 5,892	6,000	2,0	00
<b>Erroneous Sentence Ratio</b>	51.09	46.20	0 50.9			3 50.00	50.23	93.	55
Average Length	43.44	40.12	2 39.8	33 32.9	99 39.28	3 25.16	36.24	36.	94
Average Error/Sentence	0.56	0.4	7 0.5	52 0.4	41 0.49	9 0.55	0.57	1.4	42
<b>Distortion Type Proportion (%</b>	6)								
Identical	98.64	98.78	8 98.6	63 98.	73 98.64	4 97.80	98.43	96.	15
Same Pinyin	0.90	0.7	5 0.9	0.3	<u>89</u> 0.94	1.50	0.95	2.	34
		0.25	5 0.2	28 0.2	26 0.27	7 0.51	0.43	0.	78
Similar Pinyin	0.31	0.2.	0.2	-0 0.2	0.2				
Similar Pinyin Similar Shape	0.31 0.02	0.2. 0.0					0.02	0.4	40
C C			70.0	)6 0.0	0.02	2 0.05	0.02	0.4 0.	

Table 11: The statistics of the datasets used in the experiments. **Recall Upper Bound** represents the sentence-level upper bound of the recall under the distortion model that we use in this work.

(2023b), which has manually verified and corrected the errors in the original dataset.

• **CSCD-NS**: A real-world Chinese social media corpus collected and annotated by Hu et al. (2024). It can better represent the variety of texts found in real-world settings and includes a broad spectrum of errors.

• **MCSCSet**: A large-scale corpus from the medical domain, collected and annotated by Jiang et al. (2022). It features numerous errors specific to medical terminology, making it an excellent resource for evaluating models' generalization capabilities in this area.

• **ECSpell**: A small-scale, multi-domain corpus annotated by Lv et al. (2023). It encompasses three domains: legal documents, medical treatments, and official document writing.

• Lemon: The most recent and largest multidomain corpus to date, collected and annotated by Wu et al. (2023). It spans seven domains: law, medicine, encyclopedia, gaming, automotive, contracts, news, and novels. The original dataset also includes sighan 15 as a subset, which we have considered as a part of the Sighan series and excluded from Lemon.

The detailed statistics of these datasets are shown in Table 11.

The recall upper bound in the statistics is obtained by calculating the number of sentences that can potentially be fully corrected out of the total number of sentences in the dataset. A sentence has the potential to be fully corrected if all the distortion types between each pair of source and target characters can be categorized into Identical, Same Pinyin, Similar Pinyin, and Similar Shape.

# C.2 Implementation Details of Prompt-based Method

In this work, we use the prompt-based method to activate the CSC ability of the baseline LLMs. The task-specific instructions are adopted from Li et al. System and User Prompts for baselines

## System Prompt:

你是一个优秀的中文拼写纠错模型,中文拼写纠错模型即更正用户输入句子中的拼写错误。

#### User Prompt:

你需要识别并纠正用户输入的句子中可能的错别字并输出正确的句子,纠正时必须保证改动前后句子必须等长,在纠正错别字的同时尽可能减少对原句子的改动(不添加额外标点符号,不添加额外的字,不删除多余的字)。只输出没有错别字的句子,不要添加任何其他解释或说明。如果句子没有错别字,就直接输出和输入相同的句子。

Figure 4: Prompt templates used in our FSP and ZSP baselines
--

(2023a). The prompt used for the baselines are shown in Figure 4. We disable the sampling mechanism and set the temperature to 0.0 to ensure deterministic decoding. For few-shot prompting methods, where the example selection strategy involves random selection, we conduct three runs and report the average results. The only exception is the GPT4 model, which we run only once due to the high cost of using the model.

# C.3 Few-shot Examples Selection Strategy for Baselines

Li et al. (2023a) proposed three selection strategies for CSC few-shot prompting methods: 1) Random: randomly select m examples; 2) Balanced: randomly select m examples with a balanced distribution of correct and error examples; 3) Similarity: select the m most similar in-context examples for each input sentence using the BM25 and Rouge similarity metrics.

They found that the performance of few-shot prompting depends on the selection of in-context examples. Different selection strategies may lead to distinct results. Among the three strategies, Similarity was found to be the most effective.

However, the Similarity strategy is not always the optimal choice. In preliminary experiments, we observed that this strategy sometimes causes GPT family models to perform worse than the zeroshot prompting method. Upon analyzing the results, we found that GPT models are particularly sensitive to discrepancies in the proportion of erroneous sentences between the few-shot prompting examples and the target data. The examples selected using the Similarity strategy tend to have a similar proportion of erroneous sentences as the dataset used for selection. In our work, we use Pseudo-Dev dataset to select few-shot prompting

Model	Version	Strategy
Baichuan2 13B	Base	Similariy
Qwen1.514B	Base	Balanced
InternLM2 20B	Chat	Similariy
GPT3.5	_	Balanced
GPT4	—	Balanced

Table 12: The model version and examples selection strategy we used for few-shot baseline.

examples, which contains a higher proportion of erroneous sentences (87%-94%) compared to the target data (50%-56%). This discrepancy causes the GPT models to be more aggressive in correcting errors.

To ensure the effectiveness of the few-shot prompting method, we conducted experiments to determine the optimal strategy for each LLM we used. For open-source LLMs, which include both 'Base' and 'Chat' versions, we experimented with both versions and selected the best one for each LLM. The final choice of selection strategy is shown in Table 12.

#### C.4 Pre- & Post-processing for Baselines

In this study, we employ several pre- and postprocessing techniques to mitigate the errors introduced by the limitations of baseline systems. This ensures a fair comparison between our approach and the baselines.

**BERT-based baselines** Most current CSC models utilize BERT as the backbone. However, BERT presents challenges that can degrade performance during evaluation: 1) *Full-width Punctuation:* BERT's tokenization process may normalize full-width punctuation to half-width, leading to numerous unnecessary punctuation replacements. To counter this, we prevent the model from modify-

Datasets		r	Sighar	ıs	ŀ	ECSpe	11				Lemor	ı		
Subsets		Y13	Y14	Y15	Law	Med	Odw	Car	Cot	Enc	Gam	Med	New	Nov
Domain-Spe	cifi	c SOTA	s (Tra	ined o	n in-de	omain	gold-st	tandar	d data	of eac	h data:	set)		
ReaLiSe		70.1	64.0	73.9	38.9	23.1	42.8	32.5	40.1	29.1	12.6	31.8	31.2	20.2
Liu et al. (20	024)	_	_	_	91.2	82.4	83.6	-	_	_	_	_	_	_
Domain-General SOTAs (Trained on about 34M synthetic CSC data)														
Finetuned	BERT	50.6	40.4	51.6	58.5	47.8	65.1	52.0	63.1	45.3	32.8	50.7	56.1	35.8
Softmasked	I BERT	51.6	40.2	51.3	58.5	48.5	65.9	52.3	63.8	44.1	28.3	48.9	55.6	37.7
ReLM		45.8	40.6	55.5	60.4	50.9	66.5	53.3	66.7	47.7	33.7	53.8	58.8	37.1
LLMs (witho	ut CS	C-spec	cific tra	ining)										
	ZSP	26.4	12.0	18.5	37.6	23.0	43.0	15.3	14.9	24.0	12.7	21.6	19.8	14.1
Baichuan2 (13B)	FSP	41.1	23.1	31.3	60.2	50.4	60.0	32.2	45.3	38.9	24.6	39.0	39.7	26.4
(130)	OUR	63.6	54.1	59.6	82.6	78.9	92.0	52.7	62.9	51.9	37.1	60.1	63.9	43.5
	ZSP	41.6	17.4	$\bar{2}\bar{8}.\bar{1}$	53.3	38.9	60.7	$\bar{28.5}$	42.0	33.8	$\bar{20.5}$	35.3	37.3	$\bar{2}\bar{5}.\bar{3}$
Qwen1.5 (14B)	FSP	45.9	25.4	31.6	61.4	49.1	66.5	35.0	47.6	43.4	27.9	38.6	38.7	29.2
(140)	OUR	56.9	48.6	57.6	84.1	73.2	87.4	46.0	59.9	44.6	28.3	52.9	55.8	36.4
	ZSP	42.3	20.9	29.7	47.7	31.9	55.9	29.8	42.6	34.3	21.2	40.0	34.7	$\bar{2}\bar{7}.\bar{2}$
InternLM2 (20B)	FSP	55.9	27.7	32.9	45.9	38.2	65.3	31.3	46.7	37.1	25.4	43.4	37.9	29.3
	OUR	57.8	53.1	60.5	83.9	72.3	91.1	49.7	59.0	48.2	31.8	55.9	63.3	40.5

Table 13: The detailed **sentence** level correction  $F_1$  score.

Datasets		r	Sighar	15	ŀ	ECSpe	11				Lemor	ı		
Subsets		Y13	Y14	Y15	Law	Med	Odw	Car	Cot	Enc	Gam	Med	New	Nov
Domain-Spe	Domain-Specific SOTAs (Trained on in-domain gold-standard data of each dataset)													
ReaLiSe		85.0	76.3	80.9	48.7	34.4	53.0	37.4	42.7	32.9	16.3	33.8	35.1	23.2
Domain-General SOTAs (Trained on about 34M synthetic CSC data)														
Finetuned	BERT	64.3	51.0	57.2	66.3	59.0	69.5	53.0	64.1	46.0	35.6	52.3	57.5	36.3
Softmasked	I BERT	65.6	49.3	57.3	67.2	61.3	70.0	53.6	63.3	45.4	31.6	51.0	57.9	38.5
ReLM		58.6	51.1	61.0	68.3	63.9	73.0	54.4	66.1	48.2	37.5	55.1	60.5	37.1
LLMs (witho	ut CS	C-spec	ific tra	ining)										
	ZSP	29.6	11.2	14.5	20.5	16.6	29.8	7.8	7.4	12.5	4.1	11.9	14.2	10.6
Baichuan2 (13B)	FSP	51.8	29.7	34.0	54.9	52.5	51.8	14.0	35.3	23.0	9.5	29.5	39.0	26.2
(150)	OUR	79.1	66.3	67.3	88.8	86.7	93.8	57.5	64.0	56.5	39.6	61.7	66.2	47.9
	ZSP	48.8	18.9	26.5	53.5	35.4	58.1	27.1	26.8	32.0	12.7	32.1	35.1	21.5
Qwen1.5 (14B)	FSP	51.0	29.5	33.2	63.3	44.4	66.9	22.7	39.8	34.7	14.3	34.9	36.5	28.4
(140)	OUR	75.2	62.8	66.0	88.6	84.5	91.6	52.4	62.9	49.6	34.3	54.6	59.5	42.6
	ZSP	46.0	18.1	$\bar{2}\bar{7}.\bar{3}$	40.5	22.8	49.3	$\bar{2}\bar{4}.\bar{7}$	31.9	29.7	$\bar{1}\bar{2}.\bar{3}$	31.0	29.2	26.6
InternLM2 (20B)	FSP	46.8	25.5	33.4	56.7	40.0	66.3	24.5	34.2	30.4	10.4	40.9	32.9	28.9
(206)	OUR	76.8	65.5	67.8	88.9	83.6	93.8	54.6	62.0	53.1	36.7	57.9	65.9	45.3

Table 14: The detailed **character** level correction  $F_1$  score.

ing the original punctuation; 2) *Special Tokens:* BERT-based models may predict a special '[UNK]' token in some cases, resulting in the removal of the original character. In these instances, we retain the original character when a special token is predicted; 3) *Input Length Limitation:* BERT-based models show limited generalization beyond their maximum training length. We truncate inputs to a

maximum length of 128 characters and concatenate the remaining characters to the output.

LLM baselines The outputs of LLMs sometimes fail to align with evaluation, primarily due to their inadequate instruction-following capability. To address this, we apply specific rules for post-processing: 1) *Redundant Phrases:* We remove redundant phrases such as "修改后的句

Datasets		r	Sighar	ıs	I	ECSpe	11				Lemor	1		
Subsets		Y13	Y14	Y15	Law	Med	Odw	Car	Cot	Enc	Gam	Med	New	Nov
Domain-Spe	cifi	c SOTA	s (Tra	ined o	n in-de	omain	gold-st	andar	d data	ofeac	h datas	set)		
ReaLiSe		13.0	9.6	7.7	10.6	18.6	11.8	20.9	13.4	20.8	22.5	16.5	16.7	22.6
Liu et al. (20	024)	_	—	_	7.4	6.5	2.2	-	_	_	_	—	_	-
Domain-General SOTAs (Trained on about 34M synthetic CSC data)														
Finetuned	BERT	21.7	16.5	12.5	4.9	11.3	2.9	12.3	8.3	13.9	22.5	8.3	9.4	17.3
Softmasked	BERT	13.0	17.6	14.5	6.1	11.7	5.0	12.4	7.1	14.8	20.4	9.6	10.6	16.6
ReLM		4.4	15.0	9.5	7.8	11.0	7.1	12.1	5.6	12.6	20.8	5.7	8.4	17.5
LLMs (witho	ut CS	C-spec	ific tra	ining)	)									
	ZSP	34.8	58.3	54.4	26.9	43.1	21.0	40.6	54.2	35.9	41.6	35.4	41.1	37.6
Baichuan2 (13B)	FSP	21.7	19.4	23.2	7.8	9.1	0.4	8.3	7.4	10.2	20.0	4.6	8.3	7.7
(130)	OUR	8.7	14.1	8.3	4.5	<u>9.9</u>	0.4	5.9	6.9	8.9	19.2	3.9	5.7	13.0
	ZSP	34.8	54.4	34.2	5.7	35.4	2.1	18.5	15.8	13.5	18.4	11.8	14.0	$\bar{20.7}$
Qwen1.5 (14B)	FSP	15.9	30.9	31.7	5.3	11.6	0.8	8.9	12.7	10.1	14.7	9.5	7.8	5.5
(110)	OUR	21.7	19.6	10.2	4.9	11.7	2.9	11.2	6.3	14.8	29.4	5.4	10.1	21.2
	ZSP	65.2	58.0	48.8	26.5	50.7	17.7	28.8	23.7	30.0	30.6	23.0	34.0	24.2
InternLM2 (20B)	FSP	21.7	39.8	33.6	13.9	30.7	2.5	18.2	12.3	18.1	23.7	10.0	22.4	16.1
	OUR	13.0	16.5	8.3	2.5	12.4	0.4	8.5	6.9	12.2	22.5	3.7	6.1	15.1

Table 15: The detailed sentence level false positive rate.

子是: "(*The corrected sentence is:*), identified through common patterns input in the model output; 2) *Redundant Punctuation:* Many sentences in the dataset lack terminal periods, yet some models inappropriately add them. To prevent incorrect evaluations due to this discrepancy, we remove any added terminal period if the original sentence did not have one.

# **D** Details of Evaluation

#### **D.1** Evaluation Metrics

In this work, we use the following metrics to evaluate the performance of our approach and the baselines.

**Sentence-level Correction**  $F_1$  (S-F) S-F consists of two parts: precision (S-P) and recall (S-R):

$$S-F = 2 \times \frac{S-P \times S-R}{S-P+S-R}.$$
 (10)

where S-P represents the proportion of correctly corrected sentences among all sentences modified by the model, and S-R represents the proportion of correctly corrected sentences among all sentences need to be corrected.

A sentence is considered correctly corrected if and only if **all** errors in the sentence are fixed and no new errors are introduced. This strict definition makes the sentence-level  $F_1$  score rigorous, but also makes it vulnerable when the number of evaluation samples is limited, such as ECSpell dataset, which contains only 500 sentences for each subdomain, and lacks of ability to detect subtle differences between models when evaluating on the same dataset, which a sentence contains multiple errors.

**Character-level Correction**  $F_1$  (**C-F**) Different from the sentence-level  $F_1$  score, the characterlevel  $F_1$  score focuses on the correctness of each character in the sentence. Similar to the sentencelevel  $F_1$  score, the character-level  $F_1$  score also consists of two parts: precision (C-P) and recall (C-R). C-P is the proportion of correctly corrected characters among all characters modified by the model, and C-R is the proportion of correctly corrected characters among all characters need to be corrected.

Conventional character-level metrics of CSC are based on point-wise evaluation, which fall short when models insert or delete characters, as they can inaccurately mark all subsequent characters as incorrect due to a single addition or deletion. To overcome this, we implement Levenshtein algorithm to align the model output with the target sentence and calculate the character-level metrics based on the aligned results. This alignment-based method provides a more reasonable evaluation of character-level performance.

Input	商务部前头,11月底完成
Reference	商务部牵头,11月底完成
ReLM	商务部牵头,11月底完成
BC2 13B ZSP	商务部前面,11月底完成
BC2 13B FSP	商务部日前,11月底完成
BC2 13B OUR	商务部牵头, 11月底完成
Input	虎珀酸索莉那新片主要功能是什么
Input Reference	虎珀酸索莉那新片主要功能是什么 琥珀酸索利那新片主要功能是什么
1	琥珀酸索利那新片主要功能是什么 琥珀酸索莉那新片主要功能是什么
Reference	琥珀酸索利那新片主要功能是什么 琥珀酸索 <mark>莉</mark> 那新片主要功能是什么
Reference ReLM BC2 13B ZSP BC2 13B FSP	琥珀酸索利那新片主要功能是什么 琥珀酸索莉那新片主要功能是什么

Table 16: Qualitative examples of our approach and the baselines. Corrections marked in "Blue" are correct, while those in "Red" are incorrect.

Sentence-level False Positive Rate (FPR) Both sentence-level  $F_1$  score and character-level  $F_1$ score overlook the cases where the model introduces unnecessary modifications to a de-facto correct sentence. To fill this gap, sentence-level False Positive Rate (FPR) is proposed to measure the proportion of sentences that are initially correct but modified by the model.

#### **D.2** Evaluation Settings and Conventions

During evaluation, we **remove all whitespaces** and **convert all full-width punctuation to half-width** from the input and output sentences to guarantee a fair comparison.<sup>11</sup>

When evaluating the Lemon dataset, we **ignore** all sentences where the **input and output sentence lengths do not match**, *following the dataset's convention*.

# E More Results

### E.1 Detailed Results

Due to the space limitation, we only present the average results of each dataset in the main text. The detailed results of each dataset are shown in Table 13, Table 14, and Table 15.

#### E.2 Qualitative Examples

We provide two qualitative examples to illustrate the performance of our approach in Table 16.

In the first case ("Led by the Ministry of Commerce, to be completed by the end of November"), the word "奉 头" (*qiāntóu, led by*) is misspelled as "前 头" (*qiántóu, front*) in the input sentence. Both the ZSP and FSP baselines mistakenly put their attention on the character "前" (*front*) and incorrectly correct "前 头" to "日 前" (*a few days ago*) and "前 面" (*front*), respectively. Such corrections are not only implausible but also linguistically awkward. In contrast, the domain-general model ReLM and our approach successfully correct the misspelling.

In the second case ("What are the main functions of Solifenacin Succinate Tablets"), the name of the drug "琥珀酸索利那新片" (Solifenacin Succinate Tablets) is misspelled. To correct the misspelling, the knowledge of the medical domain is required. In this case, the ReLM model fails to correct the misspelling, while the zero-shot prompting baseline and our approach successfully correct it. It is worth noting that the few-shot prompting baseline also fails to correct the misspelling, which indicates that the inclusion of inappropriate examples may lead to worse performance.

## **F** More Discussions

#### F.1 Impact of the Pre-training Data

There are two main factors that differentiate LLMs from simpler LMs: the scale of pre-training data and the model size. The impact of model size on the performance of LLMs has been discussed in §5.1. In this subsection, we aim to investigate the impact of pre-training data on the performance of our approach.

We compare Qwen1.5, a recent LLM family, with GPT2, which also has a causal LM (decoderonly) architecture. The GPT2 model family partially overlaps in model size with the Qwen1.5 model family, but it was trained on a much smaller dataset, CLUECorpusSmall. The CLUECorpusSmall dataset contains only about 5 billion characters and has limited diversity in text sources, including only news, Wikipedia, forums, and comments.

As shown in Table 17, when the model sizes are similar, the Qwen1.5 model family outperforms the GPT2 model family on all three datasets. The largest performance gap is observed on the Lemon-Nov dataset, where a smaller 463M Qwen1.5 model even outperforms a larger 1.5B GPT2 model by 7.1% in the sentence-level correction  $F_1$  score. This is because the Lemon-Nov dataset contains texts from the novel domain, which is not included in the CLUECorpusSmall dataset. These results indicate that the scale and diversity of the pre-

<sup>&</sup>lt;sup>11</sup>BERT-based models often remove whitespaces during tokenization and may convert full-width punctuation to half-width when correcting spelling errors (e.g., ReLM).

System Data Amount		Data	rSighan 15			Lemon Nov			ECSpell Odw		
		S-F <sup>↑</sup>	C-F <sup>↑</sup>	FPR↓	S-F <sup>↑</sup>	$C-F^{\uparrow}$	FPR <sup>↓</sup>	S-F <sup>↑</sup>	$C-F^{\uparrow}$	FPR <sup>↓</sup>	
GPT2	1.5B	Small	56.6	64.4	10.4	26.1	31.8	31.4	82.8	85.8	5.5
Qwen1.5	463M	Large	56.3	63.5	10.0	33.2	40.2	22.2	84.7	89.9	3.8
Qwen1.5	1.8B	Large	58.3	65.3	10.3	35.6	42.3	19.9	90.3	92.8	1.7

Table 17: A brief comparison of the performance of LLMs of different sizes and pre-training data amounts on three datasets.

System	Method		ECSpe		CSCD-NS
System	Methou	Law	Med	Odw	Test
BERT-based	34M-ft	60.4	50.9	66.5	51.0
BERT-Dased	Id-ft	91.2	82.4	83.6	66.2 (73.6)
GPT2 110M	Id-ft	71.2	35.6	53.8	
GFTZTTØM	OUR	66.4	60.0	78.6	_
Baichuan27B	Id-ft	86.0	73.2	82.6	56.4 (64.4)
Balchuanz /B	OUR	82.1	79.7	89.7	62.7

Table 18: The **S-F** of models supervised fine-tuned and those from our approach. Id-ft denotes the model finetuned on the in-domain training data of either ECSpell or CSCD-NS. Scores in parentheses represent the **S-F** of the model, which was pre-trained on 2M carefully crafted synthetic CSC data prior to being fine-tuned on the in-domain training data.

training data are crucial for the performance of our approach.

# F.2 Comparison to the Supervised Fine-tuning Method

In this subsection, we compare our approach with the supervised fine-tuning method.

However, we did not fine-tune the LLMs ourselves, as fine-tuning an LLM on the 34M synthetic CSC data would be extremely time-consuming and computationally expensive. Additionally, the supervised fine-tuning method typically requires careful hyperparameter tuning to achieve the best performance, further increasing the computational cost.

Instead, we leverage the findings from Li et al. (2023a), who fine-tuned the Baichuan27B and GPT2 models on the ECSpell dataset, and Hu et al. (2024), who fine-tuned the Baichuan27B model on the CSCD-NS dataset.

The results are shown in Table 18. Compared to the BERT-based models, the supervised finetuning method is less effective in improving the performance of causal LMs like GPT2 and recent LLMs such as Baichuan2.

Our training-free approach even outperforms the supervised fine-tuning counterpart on the Med and Odw sub-domains of the ECSpell dataset. This

	rSigh	an 15	Lemo	n Nov	ECSpe	ell Odw					
	Dev	True	Dev	True	Dev	True					
Distortion Model: $\log p_{DM}$											
Idt.	-0.04	-0.03	-0.04	-0.02	-0.04	-0.02					
Sa.P.	-3.75	-4.00	-3.75	-4.66	-3.75	-4.17					
Si.P.	-4.85	-5.02	-4.85	-5.45	-4.85	-5.87					
Si.S.	-5.40	-8.63	-5.40	-8.04	-5.40	-6.66					
S-F <sup>↑</sup>	59.8	+0.9	43.2	0.0	89.7	-0.8					
C-F <sup>↑</sup>	68.2	+1.4	47.7	+0.2	93.0	-0.3					
<b>FPR</b> <sup>↓</sup>	8.1	0.0	13.6	+0.3	1.3	0.0					

Table 19: The impact of distortion model on the performance of Baichuan2 7B. "True" denotes that the distortion model is derived from the **true** distortion distribution of each dataset. "Dev" represents the distortion model from the Pseudo-Dev.

phenomenon can be attributed to the characteristics of the ECSpell dataset, which, as pointed out by Wu et al. (2023), contains a high proportion (more than 70%) of error-correction pairs that never appeared in the training data. The supervised fine-tuning method is not effective in handling these unseen error-correction pairs, whereas our approach can still correct them.

# F.3 Influence of Beam Size

During searching the most likely correction sequence, the beam search algorithm is used to avoid the exponential growth of the search space and the local minimum caused by greedy search. Knowing the impact of the beam size on the performance helps researchers to choose a proper beam size to balance the trade-off between the performance and the computational cost. The results are shown in Figure 5. Though the larger beam size consistently leads to better performance, the improvement becomes marginal when the beam size is larger than 6.

# F.4 Effectiveness of the Estimated Distortion Model

The distortion model is a key component in our approach. In this work, we utilize a minimal distortion model and directly estimate the distortion

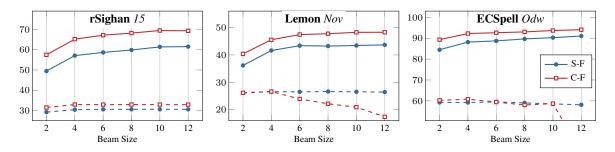


Figure 5: The scores of Baichuan2 7B with different beam sizes. The solid lines represent the results of our approach, and the dashed lines represent the results of the few-shot baseline. We can observe that larger beam sizes may lead to worse C-F scores in few-shot settings.

Sustam		<b>Inference Speed</b> (ms)				
System		per Sent.	per Char.			
ReLM		14.4	0.4			
	ZSP	899.8	22.2			
Baichuan2 13B	FSP	1,057.4	26.1			
	OUR	1,541.0	38.0			

Table 20: The inference speed of different models.

probabilities from the statistics of the Pseudo-Dev dataset. Obviously, this estimation will be different from the true probabilities.

To verify the effectiveness of the estimated distortion model, we conduct experiments comparing the estimated distortion model with the true distortion model. The results are presented in Table 19. The upper part of the table shows the difference between the estimated distortion model and the true distortion model. We can see that the estimated one is quite close to the true one, except for the Similar Shape distortion type. The lower part shows that the difference between the performance is marginal, indicating that the estimated distortion model is sufficient for our approach to achieve a good performance, and has good generalization ability across different datasets.

#### F.5 Inference Speed

We conducted a brief runtime analysis to evaluate the inference speed of our approach. The analysis was performed using a single NVIDIA A100 40GB GPU with an Intel Xeon Gold 6248R (3.00GHz) CPU. The batch size was set to 1 for all models, and other hyperparameters were set to the same values as in the main experiments.

The average inference speed of each model on the ECSpell-Odw dataset is shown in Table 20. Due to the large model size and the autoregressive decoding process, LLMs are significantly slower than the BERT-based ReLM model. Compared to the

~	~	~	~ -		~===	~~~ ~ ^ !					
System	Ctx	. S-F <sup>↑</sup>	C-F <sup>↑</sup>	FPR	¦ CER <sup>↓</sup>	CERR					
No correction		-	-	-	4.83	-					
Domain-Specifi	c SO	ΓAs									
Leng et al. (2021a	a) 🗡	-	-	-	4.16	13.9					
Leng et al. (2021)	<b>X</b> (0	_	_	_	4.11	14.9					
Leng et al. (2023)	X	_	_	_	3.57	26.1					
Domain-General	Domain-General SOTAs										
Finetuned BERT	X	23.7	25.7	5.3	4.39	9.1					
FINELUNEU DERI	1	18.2	19.5	1.8	4.43	8.3					
Softmasked BER	_ X	22.6	25.5	5.4	4.43	8.3					
SOT UNASKED BER	1	19.8	21.4	1.9	4.39	9.1					
D-1 M	X	24.7	27.5	4.7	4.30	11.0					
ReLM	1	17.7	18.6	2.5	4.50	6.8					
LLMs											
Baichuan2 OUR	X	34.8	43.1	3.8	3.68	23.8					
(13B) UUR	1	41.7	51.3	3.0	3.29	31.9					
Owen1.5	X	$\bar{2}\bar{8}.\bar{7}$	37.4	7.1	4.10	15.1					
(14B) OUR	1	38.0	48.5	4.4	3.44	28.8					
InternLM2 our	X	33.8	42.6	4.1	3.70	23.4					
(20B) OUR	1	40.4	51.3	3.0	3.29	31.9					

Table 21: Results of contextual enhanced spelling correction on AISHELL-1 dataset. ✓ denotes the results of models taking 3 preceding sentences as the input prefix. All the preceding context are also predicted by the same ASR model.

ZSP and FSP baselines, our approach is slower  $(1.71 \times \text{ and } 1.45 \times, \text{ respectively})$ , primarily due to our immature implementation of the distortion model, which can be further optimized to improve inference speed.

## F.6 Context as New Knowledge

In Section 5.5, we used a toy example to demonstrate that our approach can introduce new knowledge into the LLM by merely modifying the input prefix. However, in real-world scenarios, it is difficult to automatically extract the key characters as we did in the toy example and ensure they are suitable for the input prefix. Luckily, sentences in real-world contexts are not isolated but are part of a paragraph, and their preceding sentences can provide valuable information for error correction. Thus, we can treat the preceding context as new knowledge and introduce it into the LLM.

Since existing datasets for CSC are composed of isolated sentences, it is impossible to validate the effectiveness of using the preceding context as new knowledge on them. Therefore, we utilize the ASR error correction dataset derived from **AISHELL-1** (Bu et al., 2017), where the sentences are consecutive and part of coherent passages. In this dataset, (Leng et al., 2021a) used an ASR model to transcribe the speech data, introducing spelling errors naturally caused by the ASR system.

In addition to conventional CSC metrics, we also report the **Character Error Rate** (**CER**)<sup>12</sup> and **Character Error Rate Reduction** (**CERR**)<sup>13</sup> to compare with the baseline models (Leng et al., 2021a,b, 2023).

Specifically, we take the three preceding sentences from the source side as the new knowledge:

$$\boldsymbol{k} = \boldsymbol{x}_{-3} \oplus \boldsymbol{x}_{-2} \oplus \boldsymbol{x}_{-1}. \tag{11}$$

where  $x_{-i}$  denotes the *i*-th sentence preceding the current one.

The results in Table 21 clearly show that our method can effectively utilize the preceding context as new knowledge to improve the performance of ASR error correction. Meanwhile, we observe that the BERT-based baselines cannot effectively utilize the preceding context to achieve better performance.

$$CER = \frac{n_{\text{insert}} + n_{\text{delete}} + n_{\text{replace}}}{n_{\text{target}}}.$$

<sup>13</sup>CERR represents the percentage of CER reduction compared to the baseline model:

$$\mathrm{CERR} = 1 - \frac{\mathrm{CER}_{\mathrm{ours}}}{\mathrm{CER}_{\mathrm{baseline}}}$$

<sup>&</sup>lt;sup>12</sup>CER calculates the number of insertions, deletions, and substitutions edits required to transform the predicted sequence into the target sequence: