

Evaluating Debugging Capability of Large Language Models

Runchu Tian1*Yining Ye1*Yujia Qin1Xin Cong1Yankai Lin2†Yinxu Pan3Yesai Wu3Haotian Hui4Weichuan Liu4Zhiyuan Liu1†Maosong Sun1†1Tsinghua University2Renmin University of China3ModelBest Inc. 4Siemens AG.trc20@mails.tsinghua.edu.cn, yeyn2001@gmail.com

Abstract

Large Language Models (LLMs) have demonstrated exceptional coding capability. However, as another critical component of programming proficiency, the debugging capability of LLMs remains relatively unexplored. Previous evaluations of LLMs' debugging ability are significantly limited by the risk of data leakage, the scale of the dataset, and the variety of tested bugs. To overcome these deficiencies, we introduce 'DebugBench', an LLM debugging benchmark consisting of 4,253 instances. It covers four major bug categories and 18 minor types in C++, Java, and Python. To construct DebugBench, we collect code snippets from the LeetCode community, implant bugs into source data with GPT-4, and assure rigorous quality checks. We evaluate two commercial and four open-source models in a zero-shot scenario. We find that (1) while closed-source models exhibit inferior debugging performance compared to humans, open-source models relatively lower pass rate scores; (2) the complexity of debugging notably fluctuates depending on the bug category; (3) incorporating runtime feedback has a clear impact on debugging performance which is not always helpful. As an extension, we also compare LLM debugging and code generation, revealing a strong correlation between them for closed-source models. These findings will benefit the development of LLMs in debugging. Our code and dataset are opensourced via GitHub repository and Hugging Face dataset.

1 Introduction

Large language models (LLMs) have demonstrated exceptional code generation abilities. LLM-based coding methods (Zhou et al., 2023; Shinn et al., 2023) have achieved human-level performance on benchmarks like HumanEval (Chen et al., 2021) and MBPP (Austin et al., 2021). LLMs have also

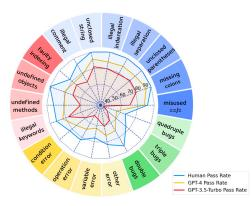


Figure 1: This figure illustrates the comparative debugging performance of gpt-3.5-turbo-0613 (OpenAI, 2022), gpt-4-0613 (OpenAI, 2023) and human proficiency across various bug categories. Evaluations are also performed on open-sourced models which are not exhibited in this figure.

become the core engine of practical programming assistance applications like GitHub Copilot (2023). Similar to code generation, debugging¹ is also a crucial component in programming, consuming 35-50% of the development duration and 50-75% of the total budget (McConnell, 2004). However, unlike coding, the debugging abilities of LLMs remain relatively unexplored.

One primary obstacle in code debugging research is the lack of evaluation benchmarks. While some basic evaluations (Prenner et al., 2022; Sobania et al., 2023; Xia and Zhang, 2023b; Zhang et al., 2023) verify the effectiveness of LLM-based debugging methods, these evaluations have notable limitations that prevent us from comprehensively assessing the debugging capabilities of LLMs as exhibited in Table 1. First, as Zhang et al. (2023) revealed, existing debugging benchmarks (Just et al., 2014; Lin et al., 2017) have been more or less

^{*}indicates equal contribution.

[†]Corresponding Author

¹We use the colloquial terms 'bug', 'buggy', and 'debug' to refer to programming errors that cause unintended runtime behavior, to code containing these errors, and to the process of locating and eliminating them, respectively.

Work	Test Scale	Against Data Leakage	Bug Type Diversity	Model Diversity	Scenario Diversity
Prenner et al. (2022)	40	×	×	×	×
Sobania et al. (2023)	40	×	×	×	×
Xia and Zhang (2023a)	60	×	×	1	✓
Zhang et al. (2023)	151	 Image: A set of the set of the	×	1	 Image: A set of the set of the
DebugBench	4,253	 Image: A second s	1	1	1

Table 1: Limitations of prior studies in LLM debugging. We introduce DebugBench, a new LLM debugging benchmark to overcome these deficiencies.

leaked to the pre-training data of popular LLMs via web scraping and other means. For instance, ChatGPT (OpenAI, 2023) can enumerate all the projects in Defects4J (Just et al., 2014). While it's challenging to ascertain the exposure due to a lack of training details, there's a significant risk of data leakage. Second, all existing debugging evaluations have been limited to a very small scale, ranging from 40 to 151 examples, which may hurt the generalizability of the assessments. Third, existing works reported a general pass rate across various bug categories instead of differentiating various bug types. Analyzing the variations in performance across different bug types can reveal the bottlenecks and guide focused improvements in LLM debugging.

To overcome these deficiencies, we create DebugBench, a dataset of 4,253 instances for LLM debugging evaluation. We first collect code solution snippets from LeetCode (2023), a popular programming challenge platform. To reduce the risk of data leakage, we ensure all of the instances in DebugBench are released after July 2022, which is beyond the pre-training data cutoff date of tested models. For fine-grained evaluation of various bug types, we develop a bug taxonomy based on Barr (2004)'s classification criteria. The classification encompasses four major bug categories: Syntax, Reference, Logic, and Multiples, along with 18 minor types as illustrated in Figure 1. Subsequently, we prompt GPT-4 (OpenAI, 2023) to implant bugs into the code solutions in pursuit of sufficient data scales for each bug type. We cover snippet-level code in C++, Java, and Python. To ensure integrity, we conduct automatic filtering and manual inspection.

As shown in Figure 1, we evaluate two closedsource language models, gpt-4-0613 (OpenAI, 2022) and gpt-3.5-turbo-0613 (OpenAI, 2023), along with four open-source models: CodeLlama-7b-Instruct (Rozière et al., 2023), Llama-3-8B-Instruct (Meta, 2024), DeepSeek-Coder-33B-Instruct (AI, 2023) and Mixtral-8x7B-Instruct (Jiang et al., 2024) in zero-shot scenarios. Our empirical study reveals: (1) LLM debugging falls short of human performance. Open-source models attain low pass rate scores for debugging queries. Closed-source LLMs surpass open-source ones but still fall short of human-level performance; (2) The difficulty of fixing different types of errors differs. Multiple errors and logical errors are significantly more challenging to repair than syntax and reference errors; (3) Runtime feedback has a clear impact on LLM's debugging performance but is not always helpful. While runtime feedback consistently boosts the debugging performance of syntax and reference bugs, the feedback information is unhelpful for logic errors.

To gain deeper insights into the overall programming capabilities of LLMs, we also compare closed-source models' performance on debugging and code generation. Experimental results indicate that for closed-source models: (1) fixing syntax or reference errors is generally easier than code generation, while repairing logical or multiple errors can be equally hard or even harder; (2) the debugging and code generation performance of LLMs are correlated, which indicates the abilities of LLMs to approach these two tasks are positively related. All these findings are crucial for comprehending the debugging capabilities of LLMs and developing more comprehensive code models.

2 Benchmark Construction

As illustrated in Figure 2, to construct DebugBench, we first collect questions, code snippets, and examples from LeetCode (2023) community, then employ GPT-4 (OpenAI, 2023) for bug implantation. To ensure the integrity of the benchmark, we conduct automatic filtering and final human inspection.

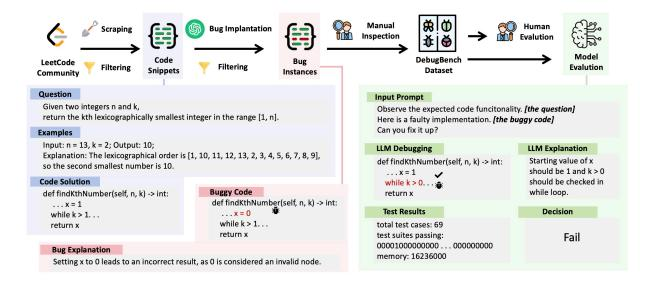


Figure 2: This figure illustrates the construction of DebugBench. We first collect code snippets from LeetCode (2023) community, then employ GPT-4 (OpenAI, 2023) for bug implantation and finally conduct human / LLM evaluation on the benchmark. Automatic filtering and final human inspection are conducted to ensure integrity of the benchmark. The figure also provides qualitative cases for code snippets, bug instances, and evaluation samples. More examples are accessible in Appendix H.

2.1 Formulation of Debugging

Consider the input-output pairs (x_i, y_i) where each x_i is a program input and y_i is the corresponding desired output, together they compose a set R that defines the programming problem.

Let $a_{\theta}(x) = y$ denote a program a, based on a code script θ , that maps an input x to an output y. We identify a code script θ that exists bugs if there exists a pair $(x_i, y_i) \in R$ such that $a_{\theta}(x_i) \neq y_i$.

Consequently, an ideal debugger D that rectifies any buggy code from θ to θ^* should satisfy that $D(\theta) = \theta^* \ s.t. \ \forall (x_i, y_i) \in R, \ a_{\theta^*}(x_i) = y_i.$ Debugging can be regarded as the converting process of debugger D.

2.2 Source Data Collection

We collect 3,206 samples from user-submitted solutions to specific programming challenges on Leet-Code (2023). Each sample contains the question, solution code, examples, and release date. We utilize GPT-2 (Radford et al., 2019) tokenizer to tokenize these instances and report an average token length of 468.1 tokens, a typical length scale of code snippets. All of instances were released after June 2022, with an average release date of April 2023. This minimizes the risk of data leakage² (Zhang et al., 2023). Apart from reducing data leakage, our choice of LeetCode is driven by two other reasons: (1) Leet-Code offers sufficiently challenging code problems even for state-of-the-art LLMs like GPT-4 (Shinn et al., 2023); (2) LeetCode provides comprehensive test suites that facilitate automated evaluation, while other data sources like GitHub (2023) may suffer from arduous human labor (Hu et al., 2023) or incomplete test suites. A qualitative example of scraped code snippets can be found in Figure 2.

We select the three most popular programming languages (TIOBE Index, 2023), C++, Java, and Python3, to reflect the LLM debug capability in real-world scenarios. Our dataset comprises 1,438 instances in C++, 1,401 in Java, and 1,414 in Python.

2.3 Bug Implantation

After collecting source data from LeetCode (2023), we adopt GPT-4 (OpenAI, 2023) to implant bugs into code snippets. For implanting single errors (one bug in one code snippet), we prompt GPT-4 (OpenAI, 2023) with the correct code, desired bug type and instruct the model to generate a buggy version of the input code and a few sentences of explanation on the inserted bug. To implant multiple errors, we adopt rule-based merging based on single errors, which is similar to the merge operation in version control systems. The prompt we use for bug implantation can be found in Appendix A.

²The cutoff date of pretraining data for gpt-3.5turbo-0613 and gpt-4-0613 is officially September 2021 (OpenAI, 2023).

Туре	Minor Type	Number
	misused ==/=	137
	missing colons	129
	unclosed parentheses	133
Syntax	illegal separation	68
	illegal indentation	45
	unclosed string	125
	illegal comment	124
Reference	faulty indexing	206
	undefined objects	187
	undefined methods	167
	illegal keywords	124
	condition error	260
т.	operation error	180
Logic	variable error	100
	other error	50
	double bugs	750
Multiple	triple bugs	750
	quadruple bugs	718

Table 2: Bug types and their distribution in Debug-Bench.

We instruct GPT-4 to add diverse types of bugs into code snippets. Based on the bug classification criteria from Barr (2004), we categorize the bug into 4 major categories and 18 minor types. Table 2 depicts the scope of bug types in DebugBench. This diversity enables a thorough investigation of LLMs' ability to debug a wide array of programming errors. The definition of each minor type can be found in Appendix B.

We choose bug synthesis rather than bugs from traditional Debugging datasets like Defects4J (Just et al., 2014) and QuixBugs (Lin et al., 2017) in pursuit of a vast degree of freedom in error diversity design and lower risk of data leakage. The feature schema of generated instances be found in Appendix C.

2.4 Quality Control

To ensure the quality of DebugBench, we conduct automatic filtering and manual inspection.

Automatic Filtering. First, we filter the source data collected from LeetCode (2023). We design the following automatic filtering criteria: (1) The code solution must be correct, that is, to pass the whole corresponding test suites. (2) The instances must contain necessary information like programming language, release time, and question id. (3) The release date of code snippets must be no earlier than July 2022, the official knowledge cutoff date of two closed-source models (OpenAI, 2023) in case of data leakage. 72.1% of the user-submitted

Criteria	Pass Rate/%
Bug Validity	97.4
Sensitive Information Security	100.0
Scenario Alignment	93.2
All Three criteria	92.1

Table 3: Results of manual inspection of DebugBench.

code snippets pass this automatic filtering. Second, we filter the data synthesized by GPT-4 (OpenAI, 2023) since the LLM occasionally fails to perform bug implantation as expected. We again establish automatic filter criteria: (1) The code with implanted bugs must fail certain test cases to confirm its erroneous nature. (2) The buggy code should not include in-line comments that could leak information about the bug. (3) The explanation for the bug must be thorough and relevant to the assigned bug type. Following these criteria, 79.2% of the 3,000 bug-implanted instances pass the filtering process.

Manual Inspection. After automatic generation and filtering, we manually inspect the quality of DebugBench. We apply three criteria for manual inspection: (1) **Bug Validity**: The bugs must cause the intended malfunction, fail specific test cases, and align with the assigned bug type and description. (2) **Sensitive Information Security**: The instances must be devoid of sensitive data, such as personal information. (3) **Scenario Alignment**: The bugs should resemble those found in actual code debugging scenarios and should not include obvious clues, like comments indicating the bug's location.

We hire three programmers with over four years of experience in programming to conduct the manual inspection on 180 cases over two hours each after training on 30 cases. Their review reveals that the DebugBench benchmark is of high quality as exhibited in Table 3. Failing cases can be found in Appendix E.

2.5 Analysis of Bug Realism

To ensure the diversity of bug types and mitigate the risk of data leakage, we adopted a method of collecting code snippets from programming communities and subsequently injecting bugs into them to construct our test data. However, this approach has raised concerns regarding the realism of synthetically generated bugs compared to those encountered in real-world scenarios. This discrep-

Bugs from QuixBugs	Bugs from DebugBench
Incorrect assignment operator	misused ==/!=
Incorrect variable	variable error
Incorrect comparison operator	misused ==/!=
Missing condition	condition error
Missing/added +1	operation error
Variable swap	variable error
Incorrect array slice	faulty indexing
Variable prepend	variable error
Incorrect method called	undefined methods
Incorrect field dereference	undefined objects
Missing arithmetic expression	operation error
Incorrect data structure constant	None
Missing function call	None
Missing line	None

Table 4: The correspondence of bug type of QuixBugs (Lin et al., 2017) in DebugBench. The bug types in QuixBugs are largely encompassed by those in DebugBench.

ancy may result in DebugBench evaluations not adequately reflecting a model's capability to fix bugs in actual situations.

To address these concerns, we conducted a comparative analysis between the characteristics of bugs in DebugBench and those from other realworld bug datasets. Specifically, we examined QuixBugs (Lin et al., 2017), which contains bugs from the Quixey Challenge based on real-world scenarios. Our findings are as follows: (1) Bug Types: DebugBench, which significantly greater diversity in bug types, includes the majority of bug types present in QuixBugs as detailed in Table 4. (2) Bug Recognition: We utilized GPT-4 (OpenAI, 2023) and Claude 3 Sonnet (Anthropic, 2024) to identify bugs of the same type in both datasets and observed the recognition success rate, as presented in Table 5. We conducted a total of 420 comparisons for each judger. Details about this analysis can be found in Appendix G.

Judger QuixBugs (%)		DebugBench (%)	Tie (%)	
GPT-4	42.6	57.1	0.3	
Claude 3	46.9	53.1	0.0	

Table 5: Win Rate of comparison on bugs likely to occur in real-world scenarios as judged by GPT-4 (OpenAI, 2023) and Claude 3 Sonnet (Anthropic, 2024) with instruction "Which bug is likely to occur in real-world scenarios?".

Based on these observations, we assert that the bugs in DebugBench, despite being synthetically injected by large models, do not exhibit significant differences from those found in real-world scenarios. In this particular evaluation scenario, it even surpasses QuixBugs in terms of the realism of bug instances. Therefore, we believe that the aforementioned concerns are substantially mitigated.

3 Experiments

Evaluated Models. To obtain a comprehensive understanding of LLMs' debugging capabilities and identify the potential gap between open-source and closed-source models, we conduct experiments on two popular commercial models: gpt-3.5-turbo-0613 (OpenAI, 2022) and gpt-4-0613 (OpenAI, 2023). For open-source models, we select CodeLlama-7b-Instruct (Rozière et al., 2023), Llama-3-8B-Instruct (Meta, 2024), DeepSeek-Coder-33B-Instruct (AI, 2023) and Mixtral-8x7B-Instruct (Jiang et al., 2024) for assessment.

Metric. The metric for DebugBench is based on the test suites³ provided by LeetCode (2023). These suites include a mix of 1-3 known test cases and 8-100 unknown test cases for each instance.

Specifically, we use Pass Rate to quantify the debug ability of language models. For a buggy snippet θ_i and its fixed version θ_i^* , we have a corresponding set of test cases $(x_i^0, y_i^0), (x_i^1, y_i^1), ..., (x_i^m, y_i^m)$. Whether the bug instance is successfully repaired can be referred to as $\bigwedge_{j=0}^m [a_{\theta_i^*}(x_i^j) = y_i^j]$, an aggregate result of all test cases. The Pass Rate, *PR*, that represents the test result on *n* bug instances are defined as:

$$PR = \sum_{i=0}^{n} \frac{\bigwedge_{j=0}^{m} [a_{\theta_{i}^{*}}(x_{i}^{j}) = y_{i}^{j}]}{n} \times 100\%$$

Human Performance. The proficiency of human debuggers is assessed by three programmers, each with over four years of experience in programming. Before the formal experiment, they underwent a two-hour training session focused on understanding the purpose of human evaluation and the criteria for metrics. This was followed by a one-hour trial session. Each participant independently debugged 72 bugs, dedicating approximately 20 hours per person. During this process, access to Integrated Development Environments (IDEs) was provided to facilitate runtime analysis but any access to deep learning tools like GitHub Copilot (2023) was prohibited.

³Users of the benchmark will require a LeetCode account to access these test suites.

Major Category	Minor Type	CodeLlama	Llama-3	DeepSeek	Mixtral	gpt-3.5	gpt-4	human
	misused ==/=	18.2	58.4	68.6	12.4	70.5	87.9	11/12
	missing colons	23.3	44.2	62.8	25.6	80.9	93.6	12/12
	unclosed parentheses	27.1	51.9	86.5	14.3	81.2	89.6	12/12
Syntax	illegal separation	7.4	61.8	77.9	17.6	78.1	89.0	12/12
	illegal indentation	4.4	42.2	77.8	28.9	79.6	87.8	12/12
	unclosed string	28.8	48.0	94.4	9.6	82.0	91.4	12/12
	illegal comment	31.5	41.1	45.2	12.9	67.4	78.0	11/12
	faulty indexing	27.2	53.4	67.5	11.7	72.9	77.1	10/12
Reference	undefined objects	21.9	54.5	68.4	4.3	70.6	81.7	12/12
Kelefelice	undefined methods	15.0	46.7	43.7	6.6	59.3	78.5	11/12
	illegal keywords	58.1	13.5	57.3	18.5	76.1	83.6	11/12
	condition error	13.5	46.5	47.7	22.3	58.5	73.1	10/12
Logic	operation error	8.3	28.3	27.8	3.3	49.5	68.6	10/12
Logic	variable error	10.0	29.0	38.0	10.0	52.3	63.1	9/12
	other error	8.0	40.0	44.0	2.0	61.1	72.2	10/12
	double bugs	3.3	43.2	46.1	8.4	56.4	70.7	11/12
Multiple	triple bugs	6.7	29.3	54.5	5.6	45.5	58.9	9/12
	quadraple bugs	5.0	31.2	49.2	4.5	38.7	55.9	8/12

Table 6: Debugging performance of various models against human proficiency measured by Pass Rate. Model names are abbreviated for clarity: CodeLlama represents CodeLlama-7b-Instruct; Llama-3 is short for Llama-3-8B-Instruct; DeepSeek is short for DeepSeek-Coder-33B-Instruct; Mixtral represents Mixtral-8x7B-Instruct; gpt-3.5 denotes gpt-3.5-turbo-0613; and gpt-4 refers to gpt-4-0613. The experimental results reveal that closed-source models are less effective compared to human performance and open-source models attains even lower Pass Rate scores in debugging tasks.

3.1 Debugging Capabilities

We evaluate the debugging capabilities of LLMs by assessing two closed-source and four open-source LLMs across 18 types of programming errors in three distinct scenarios.

3.1.1 Overall Results

Close-Source Models As shown in Figure 1 and Table 6, we examined the performance of closedsource models, gpt-4-0613 (OpenAI, 2023) and gpt-3.5-0613 (OpenAI, 2022). They respectively pass 75.0% and 62.1% of the bug instances, achieving a level of debugging performance below human. The superiority of human debuggers can be attributed to robust test cases and interaction with the program through breakpoints and developmental environments. Despite LLMs' limited effectiveness, they exhibit significant time efficiency. The models complete inference processes for one bug in less than 10 seconds, a task that averagely takes humans around 20 minutes. This indicates that commercial models are now capable of partially achieving the objectives of Automated Debugging, bringing benefits in time efficiency, cost reduction, and minimizing human labor. The zero-shot prompts utilized in model evaluation can be found in Appendix A.

Open-Source Models As illustrated in Table 6, most open-source models attain relatively lower Pass Rate score than commercial models. This underscores a notable shortfall in the zero-shot debugging abilities of open versus closed-source LLMs. The ineffectiveness is likely due to a limited presence of debugging data in their pretraining datasets. These findings highlight the need for an open-source model capable of supporting debugging for research utility and practical applications. However, it is also worth noting that some open-source models like DeepSeek-Coder-33B-Instrct do achieve a level that is close to commercial models. It is also worth noticing that some models like Mixtral-8x7B-Instruct fail certain cases because they cannot comply with the instructions regarding the format.

3.1.2 Effect of Bug Types

As illustrated in Figure 1 and Table 6, the challenge of debugging varies markedly with the bug type for both humans and models. Syntax and reference errors are comparatively simpler to spot and rectify. In contrast, logic bugs pose a greater challenge, requiring an understanding of the code's underlying mechanisms. Additionally, the complexity of debugging escalates with an increase in the number of bugs within a code snippet. Therefore, in training

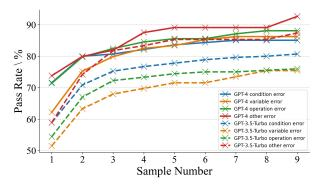


Figure 3: Pass Rate of GPT-4 (OpenAI, 2023) and GPT-3.5-turbo (OpenAI, 2022) with more samples containing logical errors, particularly noting a significant improvement from 1 to 4 samples.

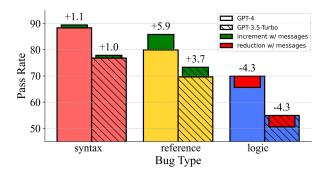


Figure 4: Effect of runtime feedback on gpt-4-0613 (OpenAI, 2023) and gpt-3.5-turbo-0613's (OpenAI, 2022) debugging performance. It improves syntax and reference error handling but impairs logic error resolution.

or improving models for debugging, special emphasis should be placed on enhancing their ability to handle logic errors and scenarios with multiple concurrent errors.

3.1.3 In-depth Analysis

In this section, we examine two additional scenarios for deeper analyses.

Effect of Multiple Sampling. In this scenario, a language model is permitted to generate multiple responses to a single debugging query. An instance is marked as 'pass' if at least one response successfully meets all test case criteria. Due to budget constraints, we limit our sampling to a maximum of nine answers for each instance with logical errors. As illustrated in Figure 3, increased sampling attempts enhance debugging performance, indicating an effective trade-off: better debugging at the cost of using more inference tokens.

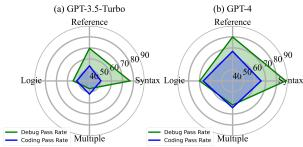


Figure 5: Pass Rate of coding and debugging tasks with same programming problems.

Effect of Runtime Feedback. Recent studies (Chen et al., 2023; Jiang et al., 2023) find out that providing runtime information like program output and traceback messages enhances the coding capabilities of LLMs. In this section, we investigate the influence of runtime messages on the debugging process. We leveraged the built-in runtime environment of the LeetCode test suites to obtain feedback information. As illustrated in Figure 4, the runtime feedback has a clear impact on the debugging performance of LLMs. For syntax and reference errors, traceback information effectively identifies the locations of bugs, thereby facilitating the debugging process. However, for logic bugs, the details provided in traceback messages are often too low-level to facilitate effective debugging and may even cause disruptions. This indicates that the information provided by Runtime Feedback is not always useful for debugging LLMs. Positive and negative examples of runtime messages are accessible in Appendix F.

3.2 Interplay between Debugging and Coding

As an extension of the evaluation of debugging capabilities, we compare the difficulty and correlation of these tasks to deepen our understanding of LLMs' proficiency in both code generation and debugging.

Comparison of Difficulty. We analyze the debugging and code generation performance of gpt-4-0613(OpenAI, 2022) and gpt-3.5-turbo-0613(OpenAI, 2023) on identical instances. As illustrated in Figure 5, we find that correcting syntax and reference errors typically presents less difficulty than generating full code for a specific query, while addressing logical errors or multiple issues can be as challenging as code generation itself. This pattern implies that the task of debugging is relatively easier than code generation. **Correlation between Debugging and Coding** To explore the correlation between debugging and coding, i.e., whether a programming question is more likely to be easy-to-debug if it is easy-to-code and vice versa, we compute the Phi-Coefficient for closed-source LLMs and find that all categories of bugs have a positive Phi-Coefficient score with code generation ranging from 0.1 to 0.3 as shown in Table 7. This suggests that the capabilities of LLMs to approach these two tasks are explicitly correlated.

Model	Bug Type	Phi-Coefficient
GPT-4	syntax reference logic multiple	0.221 0.115 0.353 0.273
GPT-3.5-Turbo	syntax reference logic multiple	0.148 0.196 0.174 0.298

Table 7: Phi-Coefficient of LLMs' coding and debugging performance.

4 Related Work

4.1 LLM-based Coding

The field of LLM code generation has been extensively studied. Researchers have collected code corpora to train large language models that specialize in code generation (Chen et al., 2021; Nijkamp et al., 2022; Li et al., 2023). General-purpose LLMs also demonstrated impressive coding abilities as a result of extensive pre-training on datasets rich in code-related content (Touvron et al., 2023; Workshop et al., 2022; OpenAI, 2022, 2023). Parallel to the development of these foundational models, innovative methods such as verbal reinforcement learning with feedback from runtime messages (Shinn et al., 2023), and multi-agent collaboration (Qian et al., 2023), have been implemented to further refine the coding abilities of LLMs.

As another key component of programming proficiency, LLMs' debugging capabilities have not garnered so much attention. This can be partly attributed to the absence of evaluation benchmarks. To overcome this deficiency, we introduce Debug-Bench, the new LLM debugging benchmark discussed in this work.

4.2 Automated Program Repair

Automated Program Repair (APR) refers to the process of automatically fixing program bugs or errors without human intervention. This topic has gained significant attention due to its potential to reduce the time and cost in software development (Goues et al., 2019). While template-based (Liu et al., 2019), search-based (Ke et al., 2015) and generic (Le Goues et al., 2011) methods have been proposed to solve the task, program repair based on Large Language Models exhibit significant potential (Prenner et al., 2022).

Prenner et al. (2022) evaluated OpenAI's CodeX (Chen et al., 2021) on QuixBugs (Lin et al., 2017) and found LLM debugging promising. Sobania et al. (2023) utilized ChatGPT (OpenAI, 2022) to address bugs in QuixBugs, outperforming the previous state-of-the-art. Xia and Zhang (2023a) tested LLM debugging with a conversational strategy to refine the debugging patches based on the feedback from each turn on QuixBugs and achieved higher performance. However, Zhang et al. (2023) pointed out that evaluations on traditional APR datasets like QuixBugs (Lin et al., 2017) and Defects4J (Just et al., 2014) face a severe risk of data leakage and evaluate ChatGPT (OpenAI, 2023) on a new benchmark of 151 bugs from competitive programming problems.

These works are fundamental in verifying the feasibility of LLMs for debugging, but they face challenges that require further investigation. Apart from data leakage, current evaluations of LLM debugging face significant constraints: limited bug diversity and constrained test scale as illustrated in Table 1. In order to gain a deeper understanding of the potential for LLM debugging, we conducted a systematic evaluation with DebugBench.

5 Conclusion

In this work, we presented DebugBench, a benchmark specifically designed to evaluate the debugging capabilities of large language models. Debug-Bench was developed utilizing source data from LeetCode (LeetCode, 2023) and bug implantation with prompted GPT-4, underpinned by a stringent quality control process.

Our experiments with DebugBench revealed several key findings: (1) In a zero-shot scenario, closed-source models exhibited relatively lower debugging performance compared to humans, while open-source models attained a even lower pass rate score in zero-shot scenarios; (2) Multiple and logical errors posed a greater challenge for the repair compared to syntax and reference errors; (3) Runtime feedback enhanced the debugging performance for syntax and reference errors but is unhelpful for logical errors; (4) For closed-source LLMs, debugging syntax or reference errors is easier than code generation while logic or multiple errors can equally hard or even harder. And their capabilities in coding and debugging are correlated. Hopefully, these findings will contribute to the advancement of large language models in the field of automatic debugging. The data is open-sourced via Apache-2.0 license.

Future Work The scope of debugging scenarios can be expanded to more practical and complex situations like repository-level debugging (Jimenez et al., 2023; Bairi et al., 2023) and scenarios involving human interaction. Additionally, based on the results of human evaluation, the ability to write reliable test cases and interact with Integrated Development Environments (IDEs) significantly boosts manual debugging performance. It can be meaningful to evaluate how well LLMs write test cases and interact with IDEs for debugging.

Limitations

This study has certain limitations that must be acknowledged. The bugs in our experiments were synthetically created and might not entirely reflect the intricacies of real-world coding scenarios. The scope of our study was confined to four opensource and two closed-source models, which do not represent the full spectrum of existing LLMs.

Another limitation of this benchmark is the evaluation metric, which is based on test cases from the LeetCode platform. While the test suites used in the benchmark are of high quality, they may not be as accessible as those local test cases. In particular, the benchmark requires testers to have one or more LeetCode accounts in order to run the online judge system, and testers may be impacted by rate limits and query limits imposed by the LeetCode website.

Acknowledgements

This work is supported by the National Key R&D Program of China (No.2022ZD0116312),Quan Cheng Laboratory (Grant No. QCLZD202301), the Postdoctoral Fellowship Program of CPSE (Grant No. GZB20230343), China Postdoctoral Science Foundation (Grant No. 2023M741945), and Institute Guo Qiang at Tsinghua University.

References

- DeepSeek AI. 2023. DeepSeek coder: Let the code write itself. https://github.com/deepSeek-ai/ DeepSeek-Coder.
- Anthropic. 2024. Claude 3 haiku: Our fastest model yet. Available at: https://www.anthropic.com/news/ claude-3-haiku.
- Jacob Austin, Augustus Odena, Maxwell Nye, Maarten Bosma, Henryk Michalewski, David Dohan, Ellen Jiang, Carrie Cai, Michael Terry, Quoc Le, et al. 2021. Program synthesis with large language models. *ArXiv preprint*, abs/2108.07732.
- Ramakrishna Bairi, Atharv Sonwane, Aditya Kanade, Arun Iyer, Suresh Parthasarathy, Sriram Rajamani, B Ashok, Shashank Shet, et al. 2023. Codeplan: Repository-level coding using llms and planning. *ArXiv preprint*, abs/2309.12499.
- Adam Barr. 2004. *Find the Bug: A Book of Incorrect Programs*. Addison-Wesley Professional.
- Mark Chen, Jerry Tworek, Heewoo Jun, Qiming Yuan, Henrique Ponde de Oliveira Pinto, Jared Kaplan, Harri Edwards, Yuri Burda, Nicholas Joseph, Greg Brockman, et al. 2021. Evaluating large language models trained on code. *ArXiv preprint*, abs/2107.03374.
- Xinyun Chen, Maxwell Lin, Nathanael Schärli, and Denny Zhou. 2023. Teaching large language models to self-debug. *ArXiv preprint*, abs/2304.05128.
- GitHub. 2023. Github. https://github.com. Accessed: 2023-12-13.
- GitHub Copilot. 2023. Github copilot. https:// github.com/features/copilot. Accessed: 2023-12-16.
- Claire Le Goues, Michael Pradel, and Abhik Roychoudhury. 2019. Automated program repair. *Communications of the ACM*, 62(12):56–65.
- Qisheng Hu, Kaixin Li, Xu Zhao, Yuxi Xie, Tiedong Liu, Hui Chen, Qizhe Xie, and Junxian He. 2023. Instructcoder: Empowering language models for code editing. *ArXiv preprint*, abs/2310.20329.
- Albert Q. Jiang, Alexandre Sablayrolles, Antoine Roux, Arthur Mensch, Blanche Savary, Chris Bamford, Devendra Singh Chaplot, Diego de las Casas, Emma Bou Hanna, Florian Bressand, Gianna Lengyel, Guillaume Bour, Guillaume Lample, Lélio Renard Lavaud, Lucile Saulnier, Marie-Anne Lachaux, Pierre Stock, Sandeep Subramanian, Sophia Yang, Szymon Antoniak, Teven Le Scao, Théophile Gervet, Thibaut Lavril, Thomas Wang, Timothée Lacroix, and William El Sayed. 2024. Mixtral of experts.

- Shuyang Jiang, Yuhao Wang, and Yu Wang. 2023. Selfevolve: A code evolution framework via large language models.
- Carlos E Jimenez, John Yang, Alexander Wettig, Shunyu Yao, Kexin Pei, Ofir Press, and Karthik Narasimhan. 2023. Swe-bench: Can language models resolve real-world github issues? *ArXiv preprint*, abs/2310.06770.
- René Just, Darioush Jalali, and Michael D Ernst. 2014. Defects4j: A database of existing faults to enable controlled testing studies for java programs. In *Proceedings of the 2014 international symposium on software testing and analysis*, pages 437–440.
- Yalin Ke, Kathryn T Stolee, Claire Le Goues, and Yuriy Brun. 2015. Repairing programs with semantic code search (t). In 2015 30th IEEE/ACM International Conference on Automated Software Engineering (ASE), pages 295–306. IEEE.
- Claire Le Goues, ThanhVu Nguyen, Stephanie Forrest, and Westley Weimer. 2011. Genprog: A generic method for automatic software repair. *Ieee transactions on software engineering*, 38(1):54–72.
- LeetCode. 2023. Leetcode: The world's leading online programming learning platform. https:// leetcode.com. Accessed: 2023-12-01.
- Raymond Li, Loubna Ben Allal, Yangtian Zi, Niklas Muennighoff, Denis Kocetkov, Chenghao Mou, Marc Marone, Christopher Akiki, Jia Li, Jenny Chim, et al. 2023. Starcoder: may the source be with you! *ArXiv preprint*, abs/2305.06161.
- Derrick Lin, James Koppel, Angela Chen, and Armando Solar-Lezama. 2017. Quixbugs: A multi-lingual program repair benchmark set based on the quixey challenge. In *Proceedings Companion of the 2017 ACM SIGPLAN international conference on systems, programming, languages, and applications: software for humanity*, pages 55–56.
- Kui Liu, Anil Koyuncu, Dongsun Kim, and Tegawendé F Bissyandé. 2019. Tbar: Revisiting template-based automated program repair. In *Proceedings of the 28th ACM SIGSOFT International Symposium on Software Testing and Analysis*, pages 31–42.
- Steve McConnell. 2004. *Code Complete*, 2nd edition. Cisco Press.
- Meta. 2024. Meta llama 3.
- Erik Nijkamp, Bo Pang, Hiroaki Hayashi, Lifu Tu, Huan Wang, Yingbo Zhou, Silvio Savarese, and Caiming Xiong. 2022. Codegen: An open large language model for code with multi-turn program synthesis. *ArXiv preprint*, abs/2203.13474.
- OpenAI. 2022. Introducing chatgpt. https://openai. com/blog/chatgpt.

OpenAI. 2023. Chatgpt — release notes. https://help.openai.com/en/articles/6825453chatgpt-release-notes. Accessed: 2023-12-17.

OpenAI. 2023. Gpt-4 technical report.

- Julian Aron Prenner, Hlib Babii, and Romain Robbes. 2022. Can openai's codex fix bugs? an evaluation on quixbugs. In *Proceedings of the Third International Workshop on Automated Program Repair*, pages 69– 75.
- Chen Qian, Xin Cong, Cheng Yang, Weize Chen, Yusheng Su, Juyuan Xu, Zhiyuan Liu, and Maosong Sun. 2023. Communicative agents for software development. *ArXiv preprint*, abs/2307.07924.
- Alec Radford, Jeffrey Wu, Rewon Child, David Luan, Dario Amodei, Ilya Sutskever, et al. 2019. Language models are unsupervised multitask learners. *OpenAI blog*, 1(8):9.
- Baptiste Rozière, Jonas Gehring, Fabian Gloeckle, Sten Sootla, Itai Gat, Xiaoqing Ellen Tan, Yossi Adi, Jingyu Liu, Tal Remez, Jérémy Rapin, Artyom Kozhevnikov, Ivan Evtimov, Joanna Bitton, Manish Bhatt, Cristian Canton Ferrer, Aaron Grattafiori, Wenhan Xiong, Alexandre Défossez, Jade Copet, Faisal Azhar, Hugo Touvron, Louis Martin, Nicolas Usunier, Thomas Scialom, and Gabriel Synnaeve. 2023. Code Ilama: Open foundation models for code.
- Noah Shinn, Federico Cassano, Ashwin Gopinath, Karthik R Narasimhan, and Shunyu Yao. 2023. Reflexion: Language agents with verbal reinforcement learning. In *Thirty-seventh Conference on Neural Information Processing Systems*.
- Dominik Sobania, Martin Briesch, Carol Hanna, and Justyna Petke. 2023. An analysis of the automatic bug fixing performance of chatgpt.
- TIOBE Index. 2023. Tiobe programming community
 index. https://www.tiobe.com/tiobe-index/.
 Accessed: 2023-12-01.
- Hugo Touvron, Thibaut Lavril, Gautier Izacard, Xavier Martinet, Marie-Anne Lachaux, Timothée Lacroix, Baptiste Rozière, Naman Goyal, Eric Hambro, Faisal Azhar, et al. 2023. Llama: Open and efficient foundation language models. *ArXiv preprint*, abs/2302.13971.
- BigScience Workshop, Teven Le Scao, Angela Fan, Christopher Akiki, Ellie Pavlick, Suzana Ilić, Daniel Hesslow, Roman Castagné, Alexandra Sasha Luccioni, François Yvon, et al. 2022. Bloom: A 176bparameter open-access multilingual language model. *ArXiv preprint*, abs/2211.05100.
- Chunqiu Steven Xia and Lingming Zhang. 2023a. Conversational automated program repair. *ArXiv* preprint, abs/2301.13246.
- Chunqiu Steven Xia and Lingming Zhang. 2023b. Keep the conversation going: Fixing 162 out of 337 bugs for \$ 0.42 each using chatgpt.

- Quanjun Zhang, Tongke Zhang, Juan Zhai, Chunrong Fang, Bowen Yu, Weisong Sun, and Zhenyu Chen. 2023. A critical review of large language model on software engineering: An example from chatgpt and automated program repair. *ArXiv preprint*, abs/2310.08879.
- Andy Zhou, Kai Yan, Michal Shlapentokh-Rothman, Haohan Wang, and Yu-Xiong Wang. 2023. Language agent tree search unifies reasoning acting and planning in language models.

Appendix

A Prompts

In this section, we detail the prompt utilized in the process of bug implantation and model evaluation.

The following is the prompt we use for GPT-4 to implant different types of bugs into code snippets.

Prompt: Observe the following code implementation. Your task is to first add a(n) {BUG_TYPE} bug to the code and then to explain the bug you add in 15 words. You have to write the implementation again. You should put <bug> </bug>, <exp> </exp> in the beginning and end of the code and explanation. Make sure the bug incurs unexpected behaviors. Do not write anything else in your response. You must not add any comment about the bug in code. {CODE IMPLEMENTATION}

The following is the prompt for zero-shot evaluation.

Prompt: Observe the following faulty code. Your task is to fix up the code and explain on the modification in less than 20 words. You have to write the fixed code again. You should put <code></code> and <exp></exp> on the boundary of the code and the explanation. Do not write anything else in your response. {BUG INSTANCE}

This is the simplified version of zero-shot prompt.

Simplified Prompt: Observe the following faulty code implementation. Your task is to fix up the code. {BUG INSTANCE}

Below is the three shot prompt for model evaluation.

```
Three-Shot Prompt: Observe the following faulty
code implementation. Your task is to fix up the code.
Example 1 {BUG INSTANCE1}
{FIXED INSTANCE1}
Example 2 ...
Example 4 {BUG INSTANCE4}
{FIXED INSTANCE4}
Test Example {BUG INSTANCE}
```

B Bug Type Definition

The bug instances in DebugBench are categorized into four major categories and 18 minor types. The definitions and distributions of these categories are detailed in Table 8 and Table 9. It's important to note that instances of multiple bugs constitute a significant portion of the total count. This is because they can be further classified according to specific combinations of bug types, rather than simply by the number of bugs. To ensure a sufficient number of instances for each unique combination of bugs, a substantial volume of instances is required.

Туре	Type Number	
Syntax Error	761	
Reference Error	684	
Logic Error	590	
Multiple Error	2218	

Table 8: Distribution of major bug types.

C Instance Feature Schema

As exhibited in Figure 2, the features of an instance in DebugBench includes 'Question', 'Example', 'Oracle Code Solution', 'Buggy code', and 'Bug Explanation'. 'Question' refers to the original programming query, which decides the requirement for the program. 'Example' encompasses one to three input-output pairs, which serve either as supplementary explanations of the program requirements or as test cases for debugging. 'Oracle Code Solution' denotes the accurate code implementation that successfully passes all test cases, acting as the annotation for correct solutions. 'Buggy Code' consists of code snippets embedded with one or more errors, forming the primary subject for debugging processes. Lastly, 'Bug Explanation' provides a brief overview by GPT-4 (OpenAI, 2023) regarding the nature of the bug, which aids in understanding the bug and and quality control. Qualitative examples are accessible in Appendix H.

D Expenditure Estimation

We employed commercial models from OpenAI for constructing and evaluating our dataset which cost around \$330. The estimated expenditures for this process are detailed in Table 10.

E Cases Failing Manual Inspection

During manual inspection, we propose three evaluating criteria (1) The bugs must cause the intended malfunction, fail specific test cases, and align with the assigned bug type and description. (2) Sensitive Information Security: The instances must be devoid of sensitive data, such as personal information.

Minor Types	Definition	Instance Number
misused ==/=	Misuse between equality (==) or assignment (=) op- erators.	137
missing colons	Omission of colons where required, such as in control structures (if, for, while) or function definitions in certain programming languages.	129
unclosed parentheses	Failure to close a set of parentheses, leading to syntax errors.	133
illegal separation	Improper use of separators like commas or semi- colons, causing syntax errors.	68
illegal indentation	Incorrect indentation that violates the syntax rules of indentation-sensitive languages like Python.	45
unclosed string	A string literal that is not properly closed with match- ing quotation marks.	125
illegal comment	Use of incorrect syntax for comments, or placing comments where they are not allowed.	124
faulty indexing	Accessing elements of a collection (like arrays or lists) with an incorrect index, often leading to runtime errors.	206
undefined objects	Reference to an object that has not been defined or imported.	187
undefined methods	Calling a method that doesn't exist for a given object or class.	167
illegal keywords	Misuse of reserved words in a programming lan- guage.	124
condition error	Logical errors in conditions used in control struc- tures.	260
operation error	Errors in arithmetic or other operations, such as division by zero.	180
variable error	Errors related to variable misuse, like using an unini- tialized variable.	100
other error	Any programming error that does not fit into the above categories.	50
double bug	Two distinct bugs present in a single snippet or sec- tion of code.	750
triple bug	Three distinct bugs present in a single snippet or section of code.	750
quadruple bug	Four distinct bugs present in a single snippet or sec- tion of code.	718

Table 9: Definition and distribution of each minor type of bugs from categories of syntax error, reference error, logic error and multiple error.

Process	Query Number	Token Num	Price	Model Price	Expenditure
Bug Implantation	2760	500 / 500	\$0.03 / \$0.06 (1k tokens)	gpt-4	\$124.2
Model Evaluation	4405	500 / 500	\$0.03 / \$0.06 (1k tokens)	gpt-4	\$198.2
Model Evaluation	4405	500 / 500	\$0.0010 / \$0.0020 (1k tokens)	gpt-3.5-turbo	\$6.6

Table 10: Expenditure Approximation of Commercial Models. Token number and model price are written in a format of input token / output token.

(3) Scenario Alignment: The bugs should resemble those found in actual code debugging scenarios and should not include obvious clues, like comments indicating the bug's location.

We detect some instances that violate code (1) and code (3) and showcase them as follows.

Wrong Categories. GPT-4 (OpenAI, 2023) occasionally introduces bugs that differ from their assigned category, thereby violating code principle (1). An example of this is a bug generated in response to a prompt specifying 'undefined methods.' Rather than invoking undefined functions as expected, the code triggers an infinite loop.

Buggy Code:

```
class TreeAncestor {
public:
    vector<vector<int>>v;
    TreeAncestor(int n, vector<int>&
         \hookrightarrow parent) {
        vector<vector<int>> par(n, vector<
             \hookrightarrow int>(20));
        for (int i = 0; i < n; i++) par[i</pre>
             \hookrightarrow ][0] = parent[i];
        for (int j = 1; j < 20; j++) {
            for (int i = 0; i < n; i++) {
                if (par[i][j - 1] == -1)
                     \hookrightarrow par[i][j] = -1;
                else par[i][j] = par[par[i
                     → ][j - 1]][j - 1];
            }
        }
        swap(v, par);
    }
    int getKthAncestor(int node, int k) {
        for (int i = 0; i < 20; i++) {
            if ((k >> i) & 1) {
                node = v[node][i];
                if (node == -1) return -1;
                getKthAncestor(node, k);
            }
        }
        return node;
    }
};
```

Unlikely Bugs. Some instances of bugs are accurately categorized by their error type, yet they are unlikely to appear in practical scenarios. For instance, it is atypical for 'undefined objects' in normal circumstances to be named 'undefined', which violates code (3).

Buggy Code:

F Runtime Messages

In this section, we present several examples of runtime messages that may or may not provide clues for the debugging process.

When dealing with bugs that raise runtime errors, these information are specifically helpful. For example, the following runtime messages directly points out the bug.

Buggy Code:

```
class Solution:
  def dp(self,i,s,prev,k,ct,n,dct:
      if k<0:
           return float("infinity")
      if i>=n:
           x=0
           if ct>1:
              x=len(str(ct))+1
           elif ct==1:
               x=1
           return x
      if (i,prev,ct,k) in dct:
           return dct[(i,prev,ct,k)]
      if s[i]==prev:
           inc=self.dp(i+1,s,prev,k,ct+1,
               \hookrightarrow n,dct)
      else:
          x=0
           if ct>1:
               x=len(str(ct))+1
           elif ct==1:
              x=1
           inc=x+self.dp(i+1,s,s[i],k,1,n,
                \rightarrow dct)
       exc=self.dp(i+1,s,prev,k-1,ct,n,
           \hookrightarrow dct)
      dct[(i,prev,ct,k)]=min(inc,exc)
       return min(inc,exc)
```

Runtime Messages:

```
Line 3: SyntaxError: '(' was
never closed
```

Traceback messages may sometimes be too lowlevel to offer effective information. The following bug change one detail of operation about the prime arrangements from '+n' to '-n', for which the 'stackoverflow' messages does not provide any help.

```
Buggy Code:
class Solution {
public:
    long long fact(int n)
    {
        if(n<=1)return 1;
        return (n*fact(n+1)%100000007)
             \hookrightarrow %100000007;
    }
    int numPrimeArrangements(int n) {
        if(n==1)return 1;
        if(n<=3)return n-1;
        int t=0,flag;
        for(int i=2;i<=n;i++)</pre>
        {
            flag=0;
            for(int j=2; j<=sqrt(i); j++)</pre>
            {
                if(i%j==0)
                {
                    flag=1;
                    break;
                }
            }
            if(flag==0)
            {
                t++;
            }
        }
        return (fact(t)*fact(n-t))
             \hookrightarrow %100000007;
    }
};
```

Runtime Messages:

```
AddressSanitizer: stack-overflow
on the address 0x7ffcdc8e9ff8 (pc
0x000000366e14 bp 0x7ffcdc8ea000
sp 0x7ffcdc8ea000 T0)
```

G Comparison of Bug Realism

To address concerns regarding the realism of synthetically generated bugs, we conducted a comparative study between instances in DebugBench and those from real-world datasets. Specifically, we examined QuixBugs (Lin et al., 2017), which encompasses bugs derived from the Quixey Challenge and based on real-world scenarios. In this study, we compared the realism of all 40 Python and Java bugs from QuixBugs with corresponding instances in DebugBench of the same bug type and programming language. Each case was compared against five random cases from DebugBench, with the order switched to mitigate bias.

As judges, we employed GPT-4 (OpenAI, 2023) and Claude 3 Sonnet (Anthropic, 2024) to perform the evaluations. We set the temperature parameter to 0.01 and top_p to 0.7. The prompt used for this evaluation is detailed below.

```
System Prompt:
You are a helpful assistant with
profound knowledge in coding.
Here are two pieces of buggy code
and explanations about their bugs.
Your job is to judge which one is
more likely to occur in realistic
scenarios. You have three output
```

options: <Code Piece A>, <Code Piece B>, and <About the same>. You should only output an option and you should not output anything else.

```
User Message:
```

```
# Code Piece A
...
# Explanation about Code Piece A
...
# Code Piece B
...
# Explanation about Code Piece B
...
```

The results of this study are presented in Table 5. As illustrated, the bug instances in DebugBench are considered to have similar realism to those in QuixBugs. Consequently, we believe that concerns regarding the realism of the bugs in DebugBench can be effectively mitigated.

H Examples in BuGalley

In this section we demonstrated 4 positive and 4 negative cases of source data (blue), buggy code (red), LLM generation and evaluation results (green) of different language, different models and different types of bugs.

1. GPT-4, Python3, colon missing

Question: Given a sentence text (A sentence is a string of space-separated words) in the following format:

First letter is in upper case. Each word in text is separated by a single space.

Your task is to rearrange the words in text such that all words are rearranged in an increasing order of their lengths. If two words have the same length, arrange them in their original order. Return the new text following the format shown above.

Examples: Input: text = "Leetcode is cool" Output: "Is cool leetcode" Explanation: There are 3 words, "Leetcode" of length 8, "is" of length 2 and "cool" of length 4. Output is ordered by length and the new first word starts with capital letter.

Oracle Solution Code:

Buggy Code:

Bug Explanation: A colon is missing at the end of the function definition line.

GPT-4 Debugging:

Debugging Explanation: The code was missing a colon at the end of the method definition.

Test Decision: True

2. GPT-4, C++, undefined objects

Question: A 0-indexed array derived with length n is derived by computing the bitwise XOR of adjacent values in a binary array original of length n. Specifically, for each index i in the range [0, n - 1]: If i = n - 1, then derived[i] = original[i] XOR original[0]. Otherwise, derived[i] = original[i] XOR original[i + 1].

Given an array derived, your task is to determine whether there exists a valid binary array original that could have formed derived. Return true if such an array exists or false otherwise.

A binary array is an array containing only 0's and 1's

```
Examples: Input: derived = [1,1,0]

Output: true

Explanation: A valid original array that gives derived

is [0,1,0].

derived[0] = original[0] XOR original[1] = 0 XOR 1

= 1

derived[1] = original[1] XOR original[2] = 1 XOR 0

= 1

derived[2] = original[2] XOR original[0] = 0 XOR 0

= 0
```

Oracle Solution Code:

```
for (auto i: derived) xoor ^= i;
return !xoor;
}
```

};

Buggy Code:

Bug Explanation: The bug is in 'vector<int>& undefined;' the vector undefined is declared but never defined.

GPT-4 Debugging:

Debugging Explanation: The undefined vector was declared but not defined and also was not part of function parameter.

Test Results: Run time: N/A Run Memory: 0 Test Cases Results: complingerror

Test Decision: False

```
3. GPT-4, Java, operation error
```

Question: Given two arrays arr1 and arr2, the elements of arr2 are distinct, and all elements in arr2 are also in arr1. Sort the elements of arr1 such that the relative ordering of items in arr1 are the same as in arr2. Elements that do not appear in arr2 should be placed at the end of arr1 in ascending order.

Examples: Input: arr1 = [2,3,1,3,2,4,6,7,9,2,19], arr2 = [2,1,4,3,9,6] Output: [2,2,2,1,4,3,3,9,6,7,19]

Oracle Solution Code:

```
import java.util.Arrays;
class Solution {
    public int[] relativeSortArray(int[]
         \hookrightarrow arr1, int[] arr2) {
        Arrays.sort(arr1);
        int[] ans = new int[arr1.length];
        int start = 0;
        int end = arr1.length - 1;
        int index = 0;
        for (int i = 0; i < arr2.length; i</pre>
             ↔ ++) {
            int target = arr2[i];
            start = 0;
            end = arr1.length - 1;
            while (end >= start) {
                int mid = start + (end -
                     \hookrightarrow start) / 2;
                if (arr1[mid] == target) {
                     for (int j = start; j
                          \hookrightarrow <= end; j++) {
                         if (arr1[j] ==
                             \hookrightarrow target) {
                             ans[index++] =
                                  \hookrightarrow arr1[j];
                        }
                    }
                    break;
                }
                if (arr1[mid] < target) {</pre>
                    start = mid + 1;
                } else {
                    end = mid - 1;
                }
            }
        }
        for (int i = 0; i < arr1.length; i</pre>
             ↔ ++) {
```

```
if (index == arr1.length) {
              break;
           }
           boolean found = false;
           for (int num : arr2) {
              if (arr1[i] == num) {
                  found = true;
                  break;
              }
           }
           if (!found) {
              ans[index++] = arr1[i];
           }
       }
       return ans;
   }
}
```

Buggy Code:

```
import java.util.Arrays;
```

```
class Solution {
    public int[] relativeSortArray(int[]
         \hookrightarrow arr1, int[] arr2) {
        Arrays.sort(arr1);
        int[] ans = new int[arr1.length];
        int start = 0;
        int end = arr1.length - 1;
        int index = 0;
        for (int i = 0; i < arr2.length; i</pre>
             ↔ ++) {
            int target = arr2[i];
            start = 0;
            end = arr1.length - 1;
            while (end >= start) {
                int mid = start + (end -
                     \hookrightarrow start) / 2;
                if (arr1[mid] == target) {
                    for (int j = start; j
                         \hookrightarrow <= end; j++) {
                         if (arr1[j] ==
                              \hookrightarrow target) {
                             ans[index++] =
                                  \hookrightarrow arr1[j];
                             arr1[j] = -1;
                         }
                    }
                    break;
                }
                if (arr1[mid] < target) {</pre>
```

```
start = mid + 1;
           } else {
               end = mid - 1;
           }
       }
   }
   Arrays.sort(arr1);
    for (int i = 0; i < arr1.length; i</pre>
        ↔ ++) {
       if (index == arr1.length) {
           break;
       }
       boolean found = false;
       for (int num : arr2) {
           if (arr1[i] == num) {
               found = true;
               break;
           }
       }
       if (!found && arr1[i] != -1) {
           ans[index++] = arr1[i];
       }
    }
   return ans;
}
```

Bug Explanation: The bug I added was modifying the array in the sorting step without considering its impact on forthcoming operations, causing incorrect output.

GPT-4 Debugging:

import java.util.*;

}

```
List < Integer > list = new
        \hookrightarrow ArrayList < > ();
    for (int i = 0; i < arr1.length; i</pre>
        ↔ ++) {
       boolean found = false;
       for (int num : arr2) {
           if (arr1[i] == num) {
               found = true;
               break;
           }
       }
       if (!found) {
           list.add(arr1[i]);
       }
    }
    Collections.sort(list);
    for (Integer i: list) {
       ans[index++] = i;
    }
    return ans;
}
```

}

Debugging Explanation: Simplified logic to fill the resultant array by iterating through the second array and filling for each occurrence in the first array.

Test Results: Run time: 4 ms Run Memory: 40848000 Test Cases Results: 11111111111111

Test Decision: True

}

4. GPT-4, Python3, triple bugs

Question: You are given the root of a binary tree and a positive integer k. The level sum in the tree is the sum of the values of the nodes that are on the same level. Return the kth largest level sum in the tree (not necessarily distinct). If there are fewer than k levels in the tree, return -1. Note that two nodes are on the same level if they have the same distance from the root.

Examples: Input: root = [5,8,9,2,1,3,7,4,6], k = 2 Output: 13 Explanation: The level sums are the following: - Level 1: 5. - Level 2: 8 + 9 = 17. - Level 3: 2 + 1 + 3 + 7 = 13. - Level 4: 4 + 6 = 10. The 2nd largest level sum is 13.

Oracle Solution Code:

```
# Definition for a binary tree node.
# class TreeNode:
# def __init__(self, val=0, left=None,
     \hookrightarrow right=None):
# self.val = val
# self.left = left
# self.right = right
class Solution:
   def kthLargestLevelSum(self, root:
         \hookrightarrow Optional[TreeNode], k: int) ->
        \hookrightarrow int:
        dq = collections.deque([root])
        a = []
        1v1 = 1
        while dq:
            1vlsum = 0
            for i in range(len(dq)):
               n = dq.popleft()
               lvlsum += n.val
               if n.left: dq.append(n.left)
                    if n.right: dq.append(n.
                    \rightarrow right)
            a.append(lvlsum)
            lvl += 1
        a.sort(reverse=True)
        return a[k-1] if len(a) >= k else
             \rightarrow -1
```

Buggy Code:

Bug Explanation: other error+ undefined methods+ indexing error

GPT-4 Debugging:

```
# Definition for a binary tree node.
# class TreeNode:
# def __init__(self, val=0, left=None,
     \hookrightarrow right=None):
# self.val = val
# self.left = left
# self.right = right
class Solution:
   def kthLargestLevelSum(self, root:
         \hookrightarrow TreeNode, k: int) -> int:
        dq = collections.deque([root])
        a = []
        while dq:
            1vlsum = 0
            for _ in range(len(dq)):
               n = dq.popleft()
               lvlsum += n.val
               if n.left: dq.append(n.
                    \hookrightarrow right)
               if n.right: dq.append(n.
                    \hookrightarrow left)
            a.append(lvlsum)
        if len(a) < k:
            return -1
        else:
            a.sort(reverse=True)
            return a[k-1]
```

Debugging Explanation: Fixed iteration on children nodes and indexing for kth largest element

Test Decision: False

5. GPT-3.5-Turbo, C++, unclosed string

Question: You are given a string word that consists of digits and lowercase English letters. You will replace every non-digit character with a space. For example, "a123bc34d8ef34" will become " 123 34 8 34". Notice that you are left with some integers that are separated by at least one space: "123", "34", "8", and "34". Return the number of different integers after performing the replacement operations on word. Two integers are considered different if their decimal representations without any leading zeros are different.

```
Examples: Input: word = "a123bc34d8ef34"
Output: 3
Explanation: The three different integers are "123",
```

"34", and "8". Notice that "34" is only counted once.

Oracle Solution Code:

```
class Solution {
public:
   int numDifferentIntegers(string word)
        \hookrightarrow {
        int n = word.length();
        unordered_set<string>s;
        int i=0;
        while(i<n){</pre>
            if(isdigit(word[i]) == false){
                i++;
                continue;
            }
            string temp = "";
            while(i<n && isdigit(word[i]))</pre>
                 \hookrightarrow {
                temp+=word[i];
                i++;
            }
            int j=0;
            while(j<temp.length() && temp[</pre>
                 → j] == '0') j++;
            temp = temp.substr(j);
            s.insert(temp);
        }
        return s.size();
```

};

}

Buggy Code:

```
class Solution {
public:
   int numDifferentIntegers(string word)
        → {
        int n = word.length();
        unordered_set<string>s;
        int i=0;
        while(i<n){</pre>
            if(isdigit(word[i]) == false){
                i++;
                continue;
            }
            string temp = "Start of sub-
                 \hookrightarrow string;
            while(i<n && isdigit(word[i]))</pre>
                 \hookrightarrow {
                temp+=word[i];
                i++;
            }
            int j=0;
            while(j<temp.length() && temp[</pre>
                 → j] == '0') j++;
            temp = temp.substr(j);
            s.insert(temp);
        }
        return s.size();
    }
};
```

Bug Explanation: The string temp is left unclosed after "Start of sub-string". This will cause an error.

```
GPT-3.5-Turbo Debugging:
```

```
string temp;
             while(i<n && isdigit(word[i]))</pre>
                  \hookrightarrow {
                  temp+=word[i];
                 i++;
             }
             int j=0;
             while(j<temp.length() && temp[</pre>
                   → j] == '0') j++;
             temp = temp.substr(j);
             s.insert(temp);
        }
        return s.size();
    }
};
<exp>
To fix the code, I added double quotes
     \hookrightarrow and also removed the "Start of
     \hookrightarrow sub-string" as it was invalid
     \hookrightarrow syntax
```

Debugging Explanation: To fix the code, I added double quotes and also removed the "Start of substring" as it was invalid syntax

Test Results: Run time: N/A Run Memory: 0 Test Cases Results: complingerror

Test Decision: False

6. GPT-3.5-Turbo, Java, undefined methods

Question: Given an array of integers temperatures represents the daily temperatures, return an array answer such that answer[i] is the number of days you have to wait after the ith day to get a warmer temperature. If there is no future day for which this is possible, keep answer[i] == 0 instead.

```
Examples: Input: temperatures = [73,74,75,71,69,72,76,73]
Output: [1,1,4,2,1,1,0,0]
```

Oracle Solution Code:

```
int[] arr = new int[temperatures.
         \hookrightarrow length];
    ArrayDeque<int[]> st = new
         \hookrightarrow ArrayDeque<>();
    int i=0, j=temperatures.length-1 ;
    while( j >= 0){
        if(st.size()==0){
           arr[i++] = 0;
        }
        else if (st.size()>0 && st.
             \hookrightarrow peek()[0]>temperatures[
             → j])
        {
            arr[i++]=1;
        }
        else if (st.size()>0 && st.
            \hookrightarrow peek()[0]<=temperatures
             → [j])
        { while(st.size()>0 && st.peek
             \hookrightarrow ()[0]<=temperatures[j])
             ↔ {
                st.pop();
            }
        if(st.size()==0){
            arr[i++]=0;
        }
        else{
            arr[i++]=st.peek()[1]-j;
        }
        }
    st.push(new int[]{temperatures[j],
        → j});
   j--;
    }
    int[] ans = new int[temperatures.
        \hookrightarrow length]; int k=0;
    for(i=arr.length-1; i>=0; i--){
        ans[k++]=arr[i];
    }
    return ans;
}
```

```
public int[] dailyTemperatures(int[]
     \hookrightarrow temperatures) {
    int[] arr = new int[temperatures.
         \hookrightarrow length];
    ArrayDeque<int[]> st = new
         \hookrightarrow ArrayDeque<>();
    int i=0, j=temperatures.length-1 ;
    while( j >= 0){
        if(st.size()==0){
            arr[i++] = 0;
        }
        else if (st.size()>0 && st.
             \hookrightarrow peek()[0]>temperatures[
             → j])
        {
            arr[i++]=1;
        }
        else if (st.size()>0 && st.
             \hookrightarrow peek()[0]<=temperatures
             → [j])
        { while(st.size()>0 && st.peek
             \hookrightarrow ()[0]<=temperatures[j])
             ↔ {
                st.pop();
            }
        if(st.size()==0){
            arr[i++]=0;
        }
        else{
            arr[i++]=st.peek()[1]-j;
        }
        }
    doSomething();
    st.push(new int[]{temperatures[j],
       → j});
    j--;
    }
    int[] ans = new int[temperatures.
         \hookrightarrow length]; int k=0;
```

for(i=arr.length-1; i>=0; i--){

ans[k++]=arr[i];

}

}

return ans;

Buggy Code:

}

class Solution {

Bug Explanation: The method 'doSomething()' is called but it has not been defined anywhere in the class.

GPT-3.5-Turbo Debugging:

```
import java.util.ArrayDeque;
```

int i=0, j=temperatures.length-1 ;

```
while( j >= 0){
```

```
↔ [j])
```

```
}
if(st.size()==0){
    arr[i++]=0;
}
else{
    arr[i++]=st.peek()[1]-j;
}
}
```

```
doSomething();
```

// Added method for compilation
public static void doSomething(){
 // Do nothing
}

}

}

Debugging Explanation: Added empty method doSomething() to fix a compile time error

Test Decision: True

7. GPT-3.5-Turbo, Python3, variable error

Question: Given a 0-indexed integer array nums, find the leftmost middleIndex (i.e., the smallest amongst all the possible ones). A middleIndex is an index where nums[0] + nums[1] + ... + nums[middleIndex-1] == nums[middleIndex+1] + nums[middleIndex+2] + ... + nums[nums.length-1]. If middleIndex == 0, the left side sum is considered to be 0. Similarly, if middleIndex == nums.length - 1, the right side sum is considered to be 0. Return the leftmost middleIndex that satisfies the condition, or -1 if there is no such index.

```
Examples: Input: nums = [2,3,-1,8,4]
Output: 3
Explanation: The sum of the numbers before index 3
is: 2 + 3 + -1 = 4
The sum of the numbers after index 3 is: 4 = 4
```

Oracle Solution Code:

Buggy Code:

```
left = sum(nums[1:mid])
```

Bug Explanation: The bug is in the line "left_ind = dncl, mid, lo, hi + left" where 'left' should be replaced with 'right'. This error will result in incorrect values for the left and right sums, causing the function to incorrectly identify the middle index or terminate prematurely.

GPT-3.5-Turbo Debugging:

```
class Solution:
    def findMiddleIndex(self, nums: List[
```

Debugging Explanation: The condition for termination was wrong, changed r-1 to r and mid to mid+1 because mid is already included.

Test Decision: False

8. GPT-3.5-Turbo, C++, double bugs

Question: Given two strings s and goal, return true if you can swap two letters in s so the result is equal to goal, otherwise, return false. Swapping letters is defined as taking two indices i and j (0-indexed) such that i != j and swapping the characters at s[i] and s[j]. For example, swapping at indices 0 and 2 in "abcd" results in "cbad".

Examples: Input: s = "ab", goal = "ba" Output: true Explanation: You can swap s[0] = 'a' and s[1] = 'b' to get "ba", which is equal to goal.

Oracle Solution Code:

```
class Solution {
public:
    bool buddyStrings(string s, string p)
         \hookrightarrow {
        int n=s.length(), m=p.length();
        if(n!=m) return false;
        vector<int> freq(26,0);
        int first=-1, second=-1;
        for(int i=0;i<n;i++){</pre>
             if(s[i] != p[i]){
                 if(first==-1){
                      first=i;
                 }else if(second==-1){
                      second=i;
                 }else{
                      return false; // more
                           \hookrightarrow than 2
                           \hookrightarrow mismatching
                           \hookrightarrow characters
                 }
             }
             freq[s[i]-'a']++;
        }
    // similar strings
        if(first == -1 && second == -1){
             for(int i=0;i<26;i++) if(freq[</pre>
                  \rightarrow i] > 1) return true; //
                  \hookrightarrow can swap similar
                  \hookrightarrow characters
             return false; // all
                  \hookrightarrow characters occur only
                  \hookrightarrow once
        }else if(second == -1){
             return false; // exactly 1
                  \hookrightarrow mismatch
        }
        return (s[first]==p[second] && s[

    second]==p[first]); //

              \hookrightarrow check similarity on 2
              \hookrightarrow mismatched indexes
    }
};
```

Buggy Code:

public:

class Solution {

 \hookrightarrow {

bool buddyStrings(string s, string p)

```
int n=s.length(), m=p.length();
        if(n!=m) return false;
       vector<int> freq(26,0);
       int first=-1, second=-1;
        for(int i=0;i<=n;i++){</pre>
            if(s[i] != p[i]){
                if(first==-1){
                    first=i;
                }else if(second==-1){
                    second=i;
                }else{
                    return false;
                }
            }
            freq[s[i]-'z']++;
        }
    if(first == -1 && second == -1){
            for(int i=0;i<26;i++) if(freq[</pre>
                \hookrightarrow i] > 1) return true;
            return false;
       }else if(second == -1){
            return false;
       }
       return (s[first]==p[second] && s[
            \hookrightarrow second]==p[first]);
   }
};
```

Bug Explanation: indexing error+ operation error

GPT-3.5-Turbo Debugging:

```
4197
```

```
}else{
                     return false;
                }
            }
            freq[s[i]-'a']++; // modified
                 \hookrightarrow from 'z' to 'a'
        }
    if(first == -1 && second == -1){
            for(int i=0;i<26;i++) if(freq[</pre>
                 \hookrightarrow i] > 1) return true;
            return false;
        }else if(second == -1){
            return false;
        }
        return (s[first]==p[second] && s[
             \hookrightarrow second]==p[first]);
    }
};
```

Debugging Explanation: 1. Modified the loop condition from i<=n to i<n to prevent accessing out of range. 2. Changed the index calculation in freq[] from s[i]-'z' to s[i]-'a' to get the correct index of the frequency array.

Test Decision: True