RKadiyala at SemEval-2024 Task 8: Black-Box Word-Level Text Boundary Detection in Partially Machine Generated Texts

Ram Mohan Rao Kadiyala

University of Maryland, College Park rkadiyal@terpmail.umd.edu

Abstract

With increasing usage of generative models for text generation and widespread use of machine generated texts in various domains, being able to distinguish between human written and machine generated texts is a significant challenge. While existing models and proprietary systems focus on identifying whether given text is entirely human written or entirely machine generated, only a few systems provide insights at sentence or paragraph level at likelihood of being machine generated at a non reliable accuracy level, working well only for a set of domains and generators. This paper introduces few reliable approaches for the novel task of identifying which part of a given text is machine generated at a word level while comparing results from different approaches and methods. We present a comparison with proprietary systems, performance of our model on unseen domains' and generators' texts. The findings reveal significant improvements in detection accuracy along with comparison on other aspects of detection capabilities. Finally we discuss potential avenues for improvement and implications of our work. The proposed model is also well suited for detecting which parts of a text are machine generated in outputs of Instruct variants of many LLMs.

1 Introduction

With rapid advancements and usage of AI models for text generation, being able to distinguish machine generated texts from human generated texts is gaining importance. While existing models and proprietary systems like GLTR (Gehrmann et al., 2019), ZeroGPT (ZeroGPT), GPTZero (Tian and Cui, 2023), GPTKit (GptKit), Open AI detector, etc.. focus on detecting whether a given text is entirely AI written or entirely human written, there was less advancement in detecting which parts of a given text are AI written in a partially machine generated text. While some of the above

mentioned systems provide insights into which parts of the given text are likely AI generated, these are often found to be unreliable and having an accuracy close or worse than random guessing. There is also a rise in usage of AI to spread fake news and misinformation along with using AI models to modify Wikipedia articles (Vice, 2023). Our proposed model focuses on detecting word level text boundary in partially machine generated texts as part of the SemEval shared task : Multi-generator, Multi-domain, and Multilingual Black-Box Machine-Generated Text Detection(Wang et al., 2024b). This paper also discusses implications of findings, comparisons with different models and approaches, comparison with existing proprietary systems with relevant metrics, other findings regarding AI generated texts. The official submission is DeBERTa-CRF, several other models have been tested for comparison. With new, better, and diverse AI models coming into existence, having a model that can make accurate predictions on unseen domains and unseen generator texts can be useful for practical scenarios.

2 Dataset

Set	Count	Sources	Generators
Train	3649	PeerRead	ChatGPT
Dev	505	PeerRead	ChatGPT
Test	11123	PeerRead	LLaMA2
		OUTFOX	LLaMA2
		OUTFOX	GPT-4

Table 1: Dataset sources and split

The dataset used is part of M4GT-bench Dataset(Wang et al., 2024a) consisting of texts each of which are partially human written and partially machine generated sourced from PeerRead reviews and outfox student essays (Koike et al., 2023) all of which are in English. The genera-

tors used were GPT-4(OpenAI, 2024), ChatGPT, LLaMA2 7/13/70B (Touvron et al., 2023). Table 1 shows the source, generator used and data split of the dataset. The generators were given partially human written essays or partially human written reviews along with problem statements and instructions to complete the text. The proportion of human written content in each of the samples ranged from 0 to 50% in the first part while the rest is machine generated in the training data and varying from 0 to 100% in development and test sets. The length of the texts varied between a single sentence to over 20 with median word count of 212 and mean word count of 248.

3 Baseline

The provided baseline uses finetuned Longformer over 10 epochs. The baseline classifies tokens individually as human or machine generated and then maps the tokens to words to identify the text boundary between machine generated and human written texts. The final predictions are the labels of words after whom the text boundary exists. The detection criteria is first change from 0 to 1 or vice versa. We have tried one more approach by considering the change only if consecutive tokens are the same. The baseline model achieved an MAE of 3.53 on the Development set which consists of same source and generator as the training data. The model had an MAE of 21.535 on the test set which consists of unseen domains and generators.

4 Proposed Model

We have built several models out of which DeBERTa-CRF was used as the official submis-We have finetuned DeBERTa(He et al., sion. 2023), SpanBERT(Joshi et al., 2020), Longformer(Beltagy et al., 2020), Longformer-pos (Longfomer trained only on position embeddings), each of them again along with Conditional Random Fields (CRF)(McCallum, 2012) with different text boundary identification logic by training on just the training dataset and after hyperparameter tuning, the predictions have been made on both development and test sets. CRFs have played a vital role in improving the performance of the models due to their architecture being well suited for pattern recognition in sequential data. The primary metric used was Mean Average Error (MAE) between predicted word index of the text boundaries and the actual text boundary word index. However Mean

Average Relative Error (MARE) too was used for a better understanding which is the ratio of MAE and text lenght in words. Some of the plots and information couldn't be added due to page limits and are available here. ¹ along with the code used. ². a hypothetical example in Figure 1 demonstrates how the model works. The tokens are classified at first and mapped to words. In cases where part of a word is predicted as human and rest as machine (in case of longer words), the word as a whole is classified as machine generated.

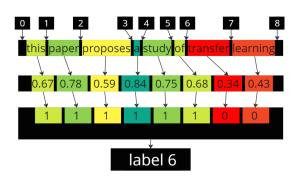


Figure 1: A visual example of working of the model

4.1 Our system

We have used 'deberta-v3-base' along with CRF using Adam(Kingma and Ba, 2017) optimizer over 30 epochs with a learning rate of 2e-5 and a weight decay of 1e-2 to prevent overfitting. other models that have been used are 'Spanbert-basecased', 'Longformer-base-4096', 'Longformerbase-4096-extra.pos.embd.only' which is similar to Longformer but pretrained to preserve and freeze weights from RoBERTa(Liu et al., 2019) and train on only the position embeddings. The large variants of these have also been tested however the base variants have achieved better performance on both the development and testing datasets. predictions have been made on both the development and testing datasets by training on just the training dataset. Two approaches were used when detecting text boundary 1) looking for changes in token predictions i.e from 1 to 0 or 0 to 1. and 2) looking for change to consecutive tokens i.e 1 to 0,0 or 0 to 1,1. Approach 2 achieved better results than approach 1 in all the cases and was used in the official submission.

¹more information available at : https://www. rkadiyala.com/papers

 $^{^2}Code$ available at : https://github.com/1024-m/NAACL-2024-SemEval-TASK-8C

4.2 Results

The results from using different models with the two approaches on the development set and the test set can be seen in Table 2. These models have been trained over 30 epochs and the best results were added among the several attempts with varying hyperparameters. The provided baseline however has been trained on just through approach I over 10 epochs using base variant of Longformer. These models have then been used to make predictions on the test set without further training or changes using the set of hyperparameters that produced the best results for each on the development set. However MAE which is the primary metric of the task doesn't take length of the text into consideration, Hence MARE (Mean Average Relative Error) was also calculated for a better understanding.

5 Comparison with proprietary systems

Some of the proprietary systems built for the purpose of detecting machine generated text provide insights into what parts of the text input is likely machine generated at a sentence / paragraph level. Many of the popular systems like GPTZero, GPTkit, etc.. are found to to less reliable for the task of detecting text boundary in partially machine generated texts. Of the existing models only ZeroGPT was found to produce a reliable level of accuracy. For the purpose of accurate comparison percentage accuracy of classifying each sentence as human / machine generated is used as ZeroGPT does detection at a sentence level.

5.1 Results comparison

Since the comparison is being done at a sentence level, In cases where actual boundary lies inside the sentence, calculation of metrics is done on the remaining sentences, and when actual boundary is at the start of a sentence, all sentences were taken into consideration. With regard to predictions, A sentence prediction is deemed correct only when a sentence that is entirely human written is predicted as completely human written and vice versa. The two metrics used were average sentence accuracy which is average of percentage of sentences correctly calculated in each input text, and overall sentence accuracy which is percentage of sentences in the entire dataset accurately classified. The results on the development and test sets are as shown in Table 3. Since its difficult to do the same on 12000 items of the test set, a small section of

500 random samples were used for comparison and were found to perform similar to the development set with a 15-20 percent lower accuracy than the proposed models. Since ZeroGPT's API doesn't cover sentence level predictions, they have been manually calculated over the development set and can be found here. ³.

6 Conclusion

The metrics from Table 3 demonstrate the proposed model's performance on both seen domain and generator data (dev set) along with unseen domain and unseen generator data (test set), hinting at wider applicability. While there was a drop in accuracy at a word level, there was an increase in sentence level accuracy.

6.1 Strengths and Weaknesses

It was observed that the proprietary systems used for comparison struggled with shorter texts. i.e when the input text has fewer sentences, the predictions were either that the input text is fully human written or fully machine generated leading to comparatively low accuracy.

The average accuracy of sentence level classification for each text length of our model and ZeroGPT can be seen in Figure 2 , Figure 3 respectively. the proposed model overcomes this issue by providing more accurate results even on short text inputs.

The sentence level accuracy did vary considerably while comparing cases where the actual text boundary is at the end of sentence and those where it is mid sentence. The results can be seen in Table 4.

Since the source and generators of texts individually wasn't made available, the comparison between in-domain and out-of-domain texts couldn't be made.

6.2 Possible Improvements

DeBERTa performed better when text boundaries are in the first half of the given text, while Long-former had better performance when the text boundary is in the other half as seen in Figure 4 and Figure 5. In cases where there was a significantly bigger MAE, atleast one of two (DeBERTa and Longformer) had made a very close prediction. There is a possibility that an ensemble of both

³ZeroGPT annotations available at : https://docs.google.com/spreadsheets/d/ 1D0gAZBWQ3G6JtslQwgg9tJiX1WyZt0ajMrr2I9-yfHU/ edit?usp=sharing

$\textbf{Dataset} \rightarrow$	Dev set (Se		een Generator)		Test set (Unseen Generator)			
Model ↓	MAE		MARE		MAE		MARE	
$\mathbf{approach} \rightarrow$	I	II	I	II	I	II	I	II
DeBERTa	3.217	3.174	0.0190	0.0185	22.031	19.347	0.1013	0.1006
DeBERTa-CRF	2.311	2.192	0.0127	0.0124	20.074	18.538	0.0919	0.0906
SpanBERT	6.593	5.918	0.0234	0.0221	28.406	25.229	0.1283	0.1274
SpanBERT-CRF	4.855	4.519	0.0196	0.0191	24.283	20.97	0.1216	0.1209
Longformer	3.52	2.878	0.0168	0.0162	25.985	21.177	0.1285	0.1103
Longformer-CRF	2.782	2.41	0.0142	0.0139	20.941	18.943	0.0964	0.0959
Longformer.pos	3.296	3.075	0.0177	0.0174	23.219	19.502	0.1029	0.1022
Longformer.pos-CRF	2.613	2.406	0.0137	0.0135	20.223	18.542	0.0911	0.0902
Longformer (baseline)	3.53				21.535			

Table 2: Performance of different models and approaches on dev and test sets

Dev set		
Model	Accuracy	Avg. Acc
DeBERTa-CRF	0.9883	0.9848
Longformer.pos-CRF	0.9806	0.9778
ZeroGPT	0.8086	0.7976
Test set		
Model	Accuracy	Avg. Acc
DeBERTa-CRF	0.9969	0.9974
Longformer.pos-CRF	0.9889	0.9901

Table 3: Performance at sentence level across Development and Test Sets

Model ↓	mid sent	end of sent
DeBERTa-CRF	0.9835	0.9972
Longformer.pos-CRF	0.9765	0.9901
ZeroGPT	0.7942	0.8296

Table 4: Performance of models based on text boundary placement: test set (approach 2)

might perform better, as seen in Table 2, on the test set (unseen generators), while DeBERTa had a better MAE, Longformer had the better MARE. Further, the POS tags of the words pre and post text boundary were examined to find out what led to some cases having higher MAE. Though DeBERTa had better performance, when dealing with very long texts, Longformer might be a better choice. Figure 6 and Figure 7 display the count of data samples in train set and median MAE of those in test set for each POS tags combination pre and post split. The cases where the median MAE was higher (i.e 30 or above) had none or very few samples in the training set. Excluding those cases the new MAE was less than half of what it previously was. Adding more data that covers all cases of pre-split

and post-split POS tag words might lead to better results. At a sentence level the accuracy was close to 100 percent excluding the above mentioned samples. Another possible approach worth testing is having a multiplier to the predicted values of each token before classifying as a 0 or 1.

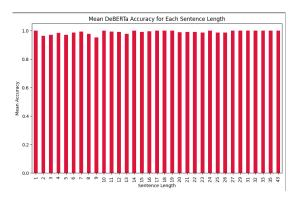


Figure 2: Average sentence accuracy VS number of sentences in test set: DeBERTa-CRF

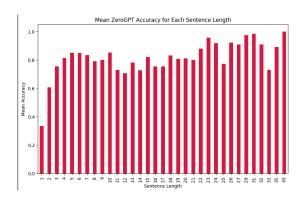


Figure 3: Average sentence accuracy VS number of sentences in test set: ZeroGPT

as seen in Figure 6 and Figure 7, the biggest error cases in pre and post text boundary POS tags were the ones which were not present at all or in

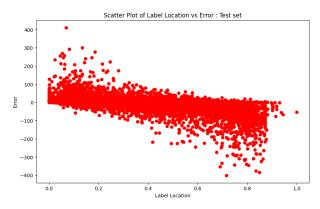


Figure 4: Text boundary location VS MAE in test set: DeBERTa

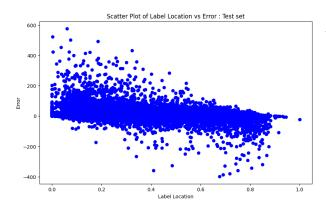


Figure 5: Text boundary location VS MAE in test set : Longformer

very minute amount in the training data, nearly 92 percentage of cases had less than 10 samples to train on and 64 percentage of cases had no samples at all in the training set. A potential solution would be including ample amount of data for all possibilities to cover wider range of texts. This can be done through generating more data by splitting the text at required word boundaries in existing texts and using an LLM to finish the texts.

6.3 Possible Extensions and Applications

The need to detect AI generated content is also prevalent over all languages. While the current model utilizes just English language data, gathering multilingual data and having a multilingual model might also be of great use. With the growth of misinformation and fake news using bots on social media handles(Zellers et al., 2019), being able to detect AI generated texts is of great importance. As most of the texts i.e posts, comments etc.. are shorter in length and difficult to detect, An extension of the current work by training on social media data may yield a good result as demonstrated in Fig-

ure 2 and Figure 3. The dataset mostly consisted of texts which are academic related while there is a need to detect machine generated texts in other fields too. Also, It is worth testing the performance of paraphrased data along with the existing data. Since, usage of additional data was prohibited, data augmentation wasn't used in training the current models. It is likely that having more data to cover the cases of pre and post POS tags that weren't present in the training dataset may improve the performance of the models. Some of the other findings are available in Appendix A.

7 Limitations and potential for misuse

While this novel task of detecting text boundaries in partially machine generated texts achieves a high accuracy where one change from human to machine occurs. Being able to handle the cases of multiple changes from human to machine and vice versa is vital. Since having a completely machine generated text and rewriting a few sentences in between or vice versa isn't covered by this work or other existing models, there is a possibility that detection can be evaded this way. There is also a potential for misuse by learning what features and texts caused errors using the proposed models to create texts that can evade detection. The current study covers only two kinds of LLMs i.e GPT and LLaMa. The performance on other types of LLMs is still to be tested. With wide range of available LLMs, training the models over wider range of LLMs might improve performance. The current work focuses on just English texts, however it can be extended to other languages by replacing DeBERTa with mDeBERTa and training on a multilingual corpus. However not all languages are covered by mDeBERTa, this can be a potential issue when dealing with multilingual texts. Another kind of texts that need to be tested upon is where machine generated portions are generated by different generators, and the cases where it is completely machine generated but by different generators. The current corpus used to trained the models is sourced from academic platforms and academic essays, It is necessary to have models to work over a wide variety of texts including cases where it can be in a casual tone. While the current work only considers the first 512 tokens, the longformer version did achieve the same results on unseen generator texts. It is worth looking into how well chunking would work on the deberta model to process longer texts.

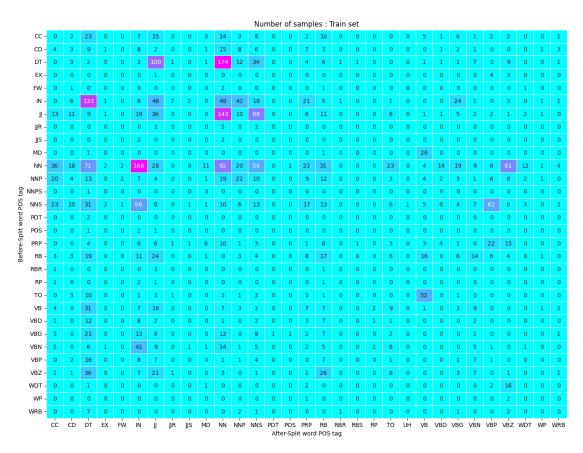


Figure 6: Train set count for each pre and post text boundary POS tag combination

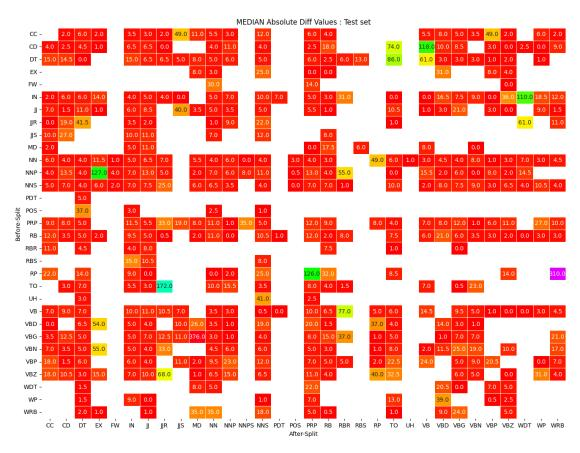


Figure 7: Test set median MAE for each pre and post text boundary POS tag combination

References

Iz Beltagy, Matthew E. Peters, and Arman Cohan. 2020. Longformer: The long-document transformer.

Sebastian Gehrmann, Hendrik Strobelt, and Alexander M. Rush. 2019. GLTR: statistical detection and visualization of generated text. *CoRR*, abs/1906.04043.

GptKit. GPTKit: A Toolkit for Detecting AI Generated Text. https://gptkit.ai/. Accessed: 2024-02-12.

Pengcheng He, Jianfeng Gao, and Weizhu Chen. 2023. Debertav3: Improving deberta using electra-style pretraining with gradient-disentangled embedding sharing.

Mandar Joshi, Danqi Chen, Yinhan Liu, Daniel S Weld, Luke Zettlemoyer, and Omer Levy. 2020. Spanbert: Improving pre-training by representing and predicting spans. In *Transactions of the Association for Computational Linguistics*, volume 8, pages 64–77. MIT Press.

Diederik P. Kingma and Jimmy Ba. 2017. Adam: A method for stochastic optimization.

Ryuto Koike, Masahiro Kaneko, and Naoaki Okazaki. 2023. Outfox: Llm-generated essay detection through in-context learning with adversarially generated examples.

Yinhan Liu, Myle Ott, Naman Goyal, Jingfei Du, Mandar Joshi, Danqi Chen, Omer Levy, Mike Lewis, Luke Zettlemoyer, and Veselin Stoyanov. 2019. Roberta: A robustly optimized bert pretraining approach.

Andrew McCallum. 2012. Efficiently inducing features of conditional random fields.

OpenAI. 2024. Gpt-4 technical report.

Edward Tian and Alexander Cui. 2023. Gptzero: Towards detection of ai-generated text using zero-shot and supervised methods.

Hugo Touvron, Thibaut Lavril, Gautier Izacard, Xavier Martinet, Marie-Anne Lachaux, Timothée Lacroix, Baptiste Rozière, Naman Goyal, Eric Hambro, Faisal Azhar, Aurelien Rodriguez, Armand Joulin, Edouard Grave, and Guillaume Lample. 2023. Llama: Open and efficient foundation language models.

Vice. 2023. AI Is Tearing Wikipedia Apart. https://www.vice.com/en/article/v7bdba/ai-is-tearing-wikipedia-apart. Accessed: 2024-02-12.

Yuxia Wang, Jonibek Mansurov, Petar Ivanov, Jinyan Su, Artem Shelmanov, Akim Tsvigun, Osama Mohanned Afzal, Tarek Mahmoud, Giovanni Puccetti, Thomas Arnold, Alham Fikri Aji, Nizar Habash, Iryna Gurevych, and Preslav Nakov. 2024a. M4gtbench: Evaluation benchmark for black-box machinegenerated text detection.

Yuxia Wang, Jonibek Mansurov, Petar Ivanov, jinyan su, Artem Shelmanov, Akim Tsvigun, Osama Mohammed Afzal, Tarek Mahmoud, Giovanni Puccetti, Thomas Arnold, Chenxi Whitehouse, Alham Fikri Aji, Nizar Habash, Iryna Gurevych, and Preslav Nakov. 2024b. Semeval-2024 task 8: Multidomain, multimodel and multilingual machine-generated text detection. In *Proceedings of the 18th International Workshop on Semantic Evaluation (SemEval-2024)*, pages 2041–2063, Mexico City, Mexico. Association for Computational Linguistics.

Rowan Zellers, Ari Holtzman, Hannah Rashkin, Yonatan Bisk, Ali Farhadi, Franziska Roesner, and Yejin Choi. 2019. Defending against neural fake news. In *Advances in Neural Information Processing Systems*, volume 32. Curran Associates, Inc.

ZeroGPT. Zerogpt: Reliable chat gpt, gpt4 & ai content detector. https://www.zerogpt.com.

A Other Plots and information

Some of the information that couldn't be covered due to page limitations along with details for system replication have been added here.

A.1 POS tag usage: human vs machines

It can be seen from Figure 11, Figure 12 and Figure 10 that machine generated texts had higher share of certain POS tags in the machine generated parts compared to the human written parts. This was observed in all 3 sets, the train and dev had similar distributions as a result of using same generators i.e ChatGPT and the test had a bit of a variation due to multiple different generators i.e LLaMA2 and GPT4. Although the percentile comparison did vary from train, dev and test sets, it was minimal.

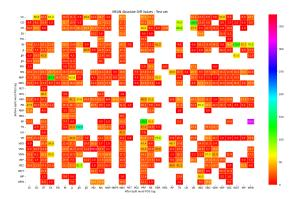


Figure 8: Median MAE based on pre and post text boundary POS tags: DeBERTa-CRF

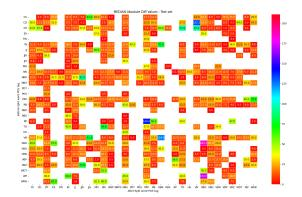


Figure 9: Median MAE based on pre and post text boundary POS tags: Longformer.pos-CRF

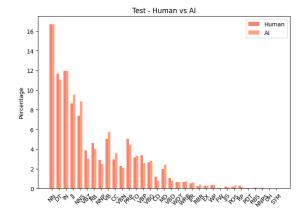


Figure 10: Percentile distribution of each POS tag in test set: human VS machine

A.2 MAE characteristics : DeBERTa vs Longformer

As discussed in the paper , there were some instances where one model performed significantly better than the other as seen in Figure 8 and Figure 9 hinting that an ensemble of both's predictions might yield better results.

B System Description

DeBERTa-CRF was the official submission, longformer.pos-CRF had almost the same performance on the test set. i.e 18.538 and 18.542.

Other models that have been tested but were found to have a big margin of performance with above listed models

Due to time and computational resources limitation, only a part of hyperparameter space was explored.

Official submission model configuration		
Base model	microsoft/deberta-	
	-v3-base	
Finetuning:		
Learning rate	2×10^{-5}	
Weight decay	1×10^{-2}	
CRF Dropout rate	75×10^{-4}	
Max length	512 tokens	
Epochs	30	
Optimizer	Adam	
Preprocessing	No	
Trained on	only train set	
Sentence separation	nltk: '!', '.', '?'	
Hardware	1xV100 GPU 16GB	

Table 5: Official submission system description : DeBERTa-CRF

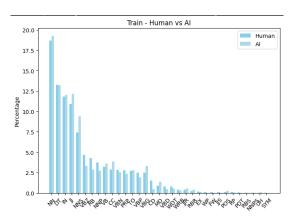


Figure 11: Percentile distribution of each POS tag in train set: human VS machine

Secondary model configuration		
Base model	allenai/longformer-base	
	-4096-extra.pos.embd	
Finetuning:		
Learning rate	2×10^{-5}	
Weight decay	1×10^{-2}	
CRF Dropout rate	1×10^{-2}	
Max length	4096 tokens	
Epochs	30	
Optimizer	Adam	
Preprocessing	No	
Trained on	only train set	
Sentence separation	nltk: '!', '.', '?'	
Hardware	1xV100 GPU 16GB	

Table 6: Unofficial submission system description : Longformer.pos-CRF

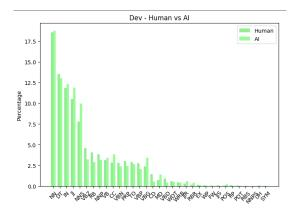


Figure 12: Percentile distribution of each POS tag in dev set : human VS machine

Other models tested
microsoft/deberta-v3-large
microsoft/deberta-v3-small
microsoft/deberta-v3-xsmall
SpanBERT/spanbert-base-cased
SpanBERT/spanbert-large-cased
allenai/longformer-base-4096
allenai/longformer-large-4096
allenai/longformer-large-4096-extra.pos.embd

Table 7: Other models tested as part of the task

C Effect of Text boundary location on performance

The location of text boundaries with respect to length of the text samples are varying over the training and testing set as seen in Figure 13 and Figure 14. Despite training on samples where the text boundaries are in the first half in most of the cases, the models did perform well on the testing set where there is a good amount of samples with text boundaries in later half. This is an area where the proprietary systems struggled.

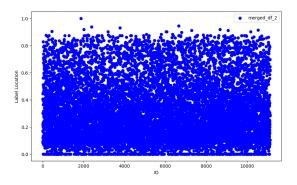


Figure 13: Location of text boundary: testing set

Hyperparameter space explored		
Learning rate	1×10^{-5}	
	2×10^{-5}	
	3×10^{-5}	
Weight decay	1×10^{-2}	
	2×10^{-2}	
	25×10^{-3}	
	5×10^{-2}	
CRF Dropout rates	2×10^{-2}	
	15×10^{-3}	
	1×10^{-2}	
	90×10^{-4}	
	80×10^{-4}	
	75×10^{-4}	
	70×10^{-4}	
	60×10^{-4}	
Max length	512 tokens	
	4096 *longformer	
Epochs	10 to 30	
Optimizers	Adafactor	
	Adam	
Training data	full train set	
	full train+dev set	
	80% train set	

Table 8: Hyperparameters explored on the models

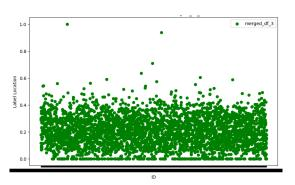


Figure 14: Location of text boundary: training set